

# BROOME COUNTY, NEW YORK

December 31, 2020



#### Products of Our Audit

- > Financial statements
- Single audit
- ➤ Auditor communications letter
- ➤ Management letter
- > Willow Point Nursing Home financial statements
- > Other reports and certifications





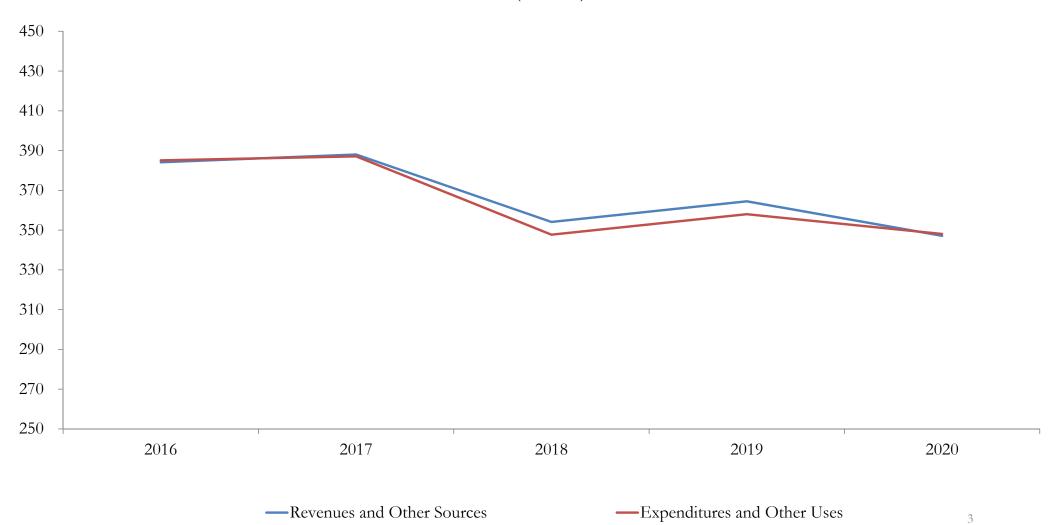
# FINANCIAL STATEMENT UPDATE

December 31, 2020

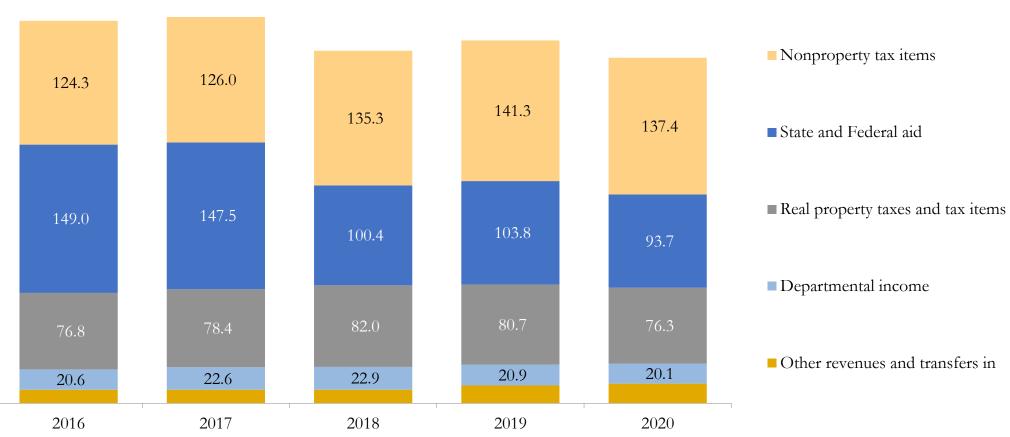
Comparative data source: New York State Office of the State Comptroller



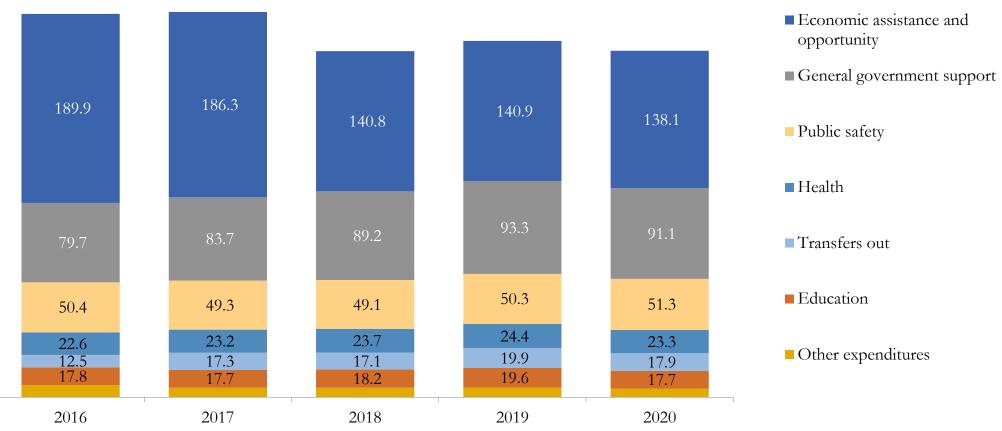
Broome County
General Fund – Revenues and Other Sources vs. Expenditures and Other Uses
(\$ Million)



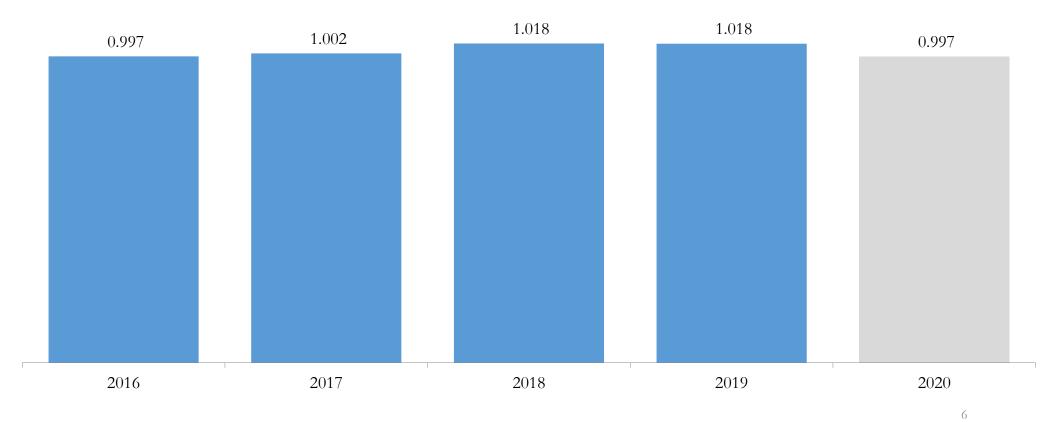
Broome County General Fund – Revenues and Other Sources (\$ Millions)



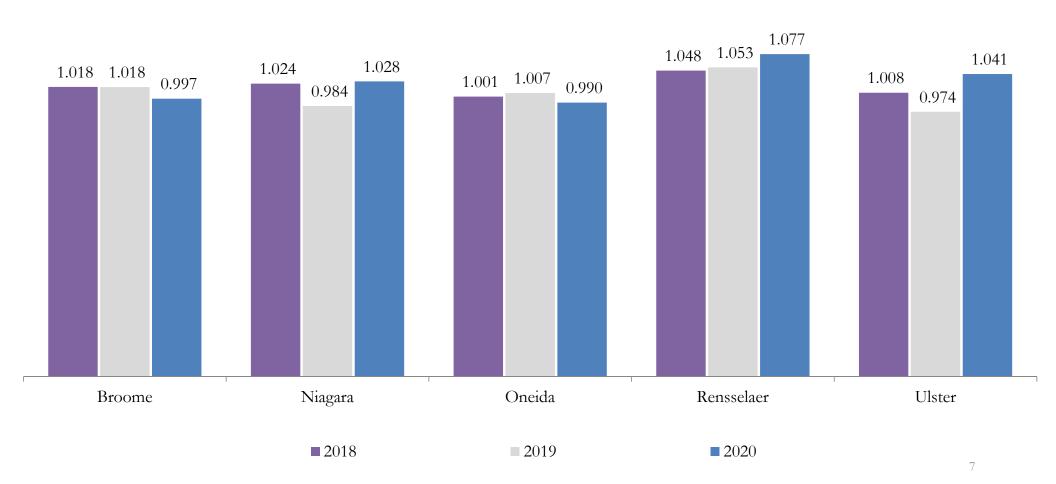
Broome County General Fund – Expenditures and Other Uses (\$ Millions)



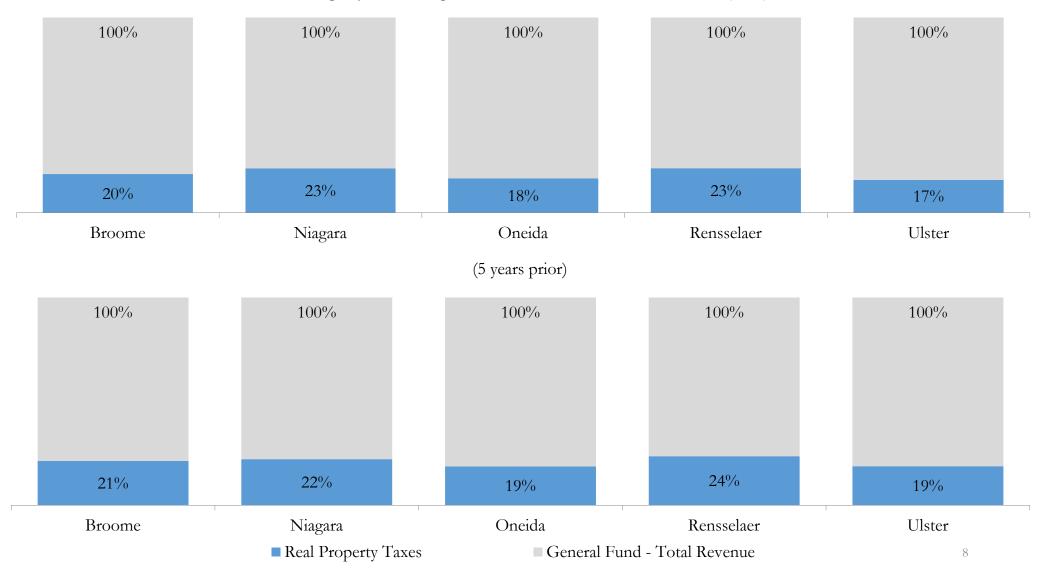
#### Broome County—General Fund Revenues and Transfers In vs. Expenditures and Transfers Out Ratio



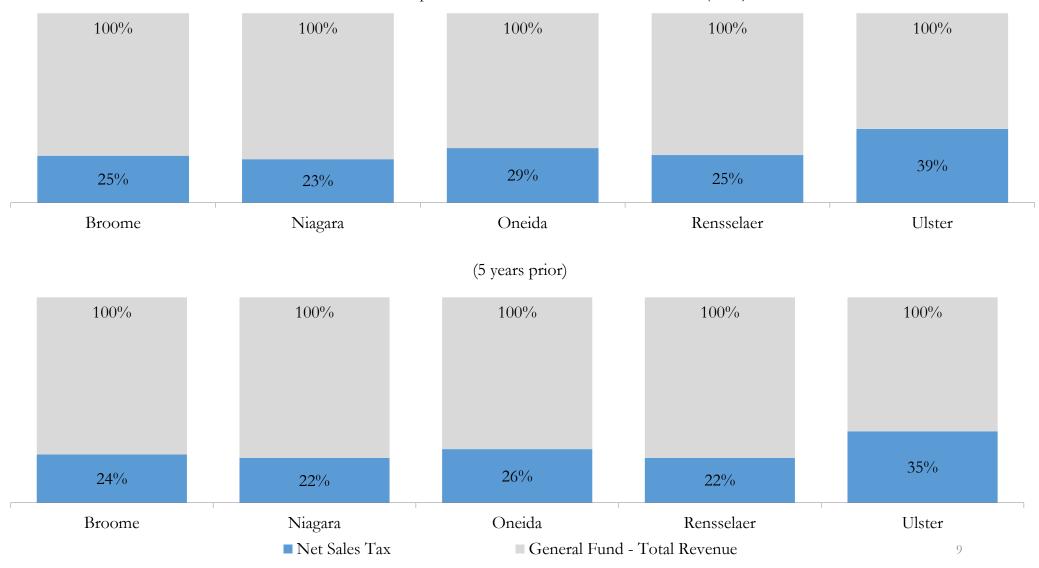
#### General Fund—Revenues and Transfers In vs. Expenditures and Transfers Out Ratio



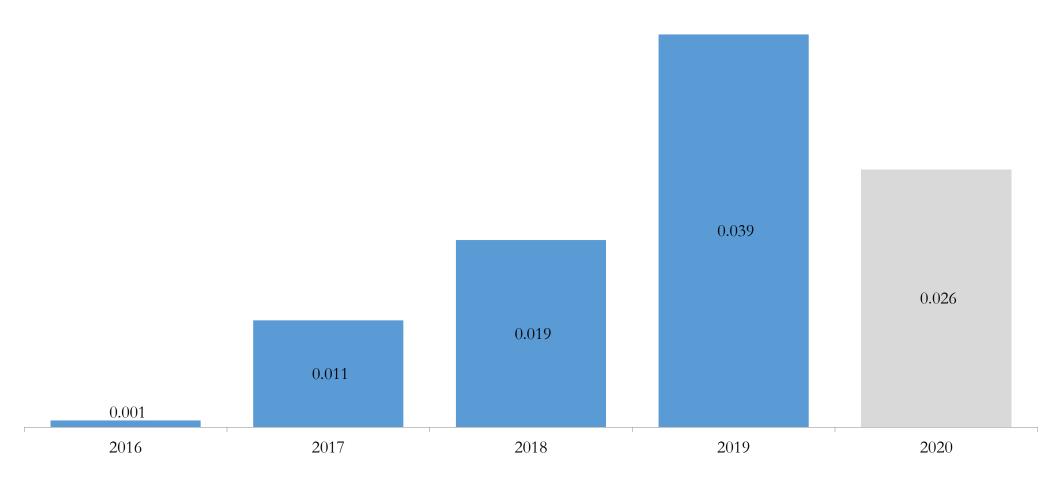
#### Real Property Tax in Proportion to General Fund - Total Revenue (2020)



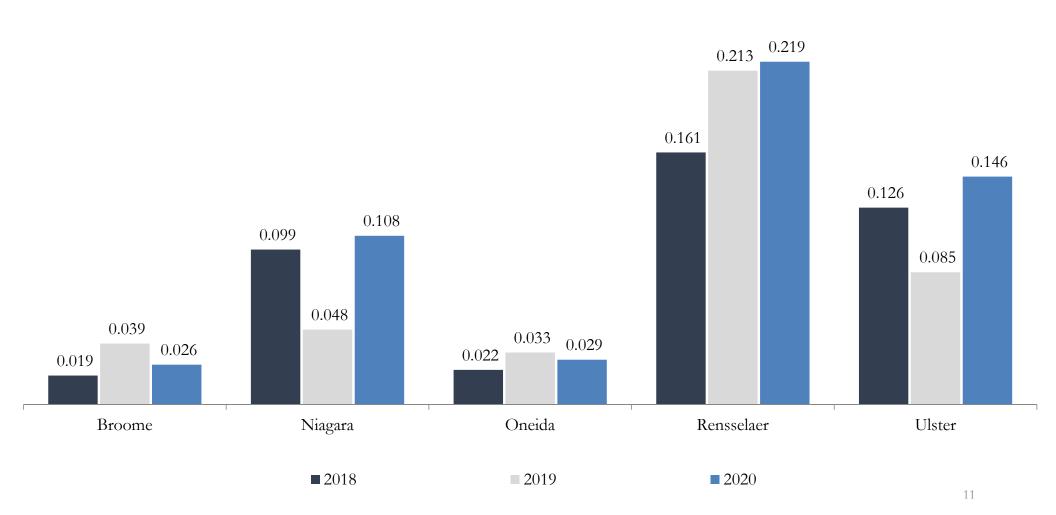
#### Net Sales Tax in Proportion to General Fund - Total Revenue (2020)



Broome County Unassigned General Fund Balance to Total General Fund Expenditures and Transfers Out Ratio



#### Unassigned General Fund Balance to Total General Fund Expenditures and Transfers Out Ratio



- > Department of Transportation
- ➤ Willow Point Nursing Home
- ➤ Solid Waste Management
- > Aviation
- Nonmajor Business-Type activities



	Department of ansportation	Willow Point Nursing Home			Solid Waste Management		Aviation
Current assets	\$ 5,921,166	\$	11,383,137	\$	21,186,208	\$	518,954
Restricted assets	208,217		2,149,639		2,547,391		1,638,776
Capital assets	20,433,838		5,445,962		46,609,297		51,058,575
Deferred outflows	 4,708,491		12,499,814		1,198,659		1,034,971
Total assets and deferred outflows	\$ 31,271,712	\$	31,478,552	\$	71,541,555	\$	54,251,276
Current liabilities	\$ 310,623	\$	8,280,905	\$	815,237	\$	753,510
BANs payable	873,869		1,587,951		8,309,434		1,644,602
Long-term debt	1,426,033		1,159,620		15,275,404		2,678,885
Pension	5,037,940		11,210,496		1,175,707		951,565
OPEB obligation	11,347,919		31,811,244		3,178,272		2,644,379
Other long-term liabilities	3,005,752		3,278,498		13,353,402		410,753
Deferred inflows	4,975,105		15,447,312		1,268,271		1,721,102
Total liabilities and deferred inflows	 26,977,241		72,776,026		43,375,727	_	10,804,796
Net position	\$ 4,294,471	\$	(41,297,474)	\$	28,165,828	\$	43,446,480

		Department of Transportation		Willow Point Nursing		Solid Waste	
	$\frac{1  \mathrm{r}}{1  \mathrm{r}}$			Home	N	1anagement	 Aviation
Current assets	\$	5,921,166	\$	11,383,137	\$	21,186,208	\$ 518,954
Restricted assets		208,217		2,149,639		2,547,391	1,638,776
Capital assets		20,433,838		5,445,962		46,609,297	 51,058,575
Deferred outflows		<del>4,708,491</del>		12,499,814	_	1,198,659	 1,034,971
Total assets and deferred outflows	\$	31,271,712	\$	31,478,552	\$	71,541,555	\$ 54,251,276
Current liabilities	\$	310,623	\$	8,280,905	\$	815,237	\$ 753,510
BANs payable		873,869		1,587,951		8,309,434	1,644,602
Long-term debt		1,426,033		<del>1,159,620</del>		15,275,404	 <del>2,678,885</del>
Pension		<del>5,037,940</del>		<del>11,210,496</del>		1,175,707	 951,565
OPEB obligation		11,347,919		31,811,244		3,178,272	 <del>2,644,379</del>
Other long-term liabilities		<del>3,005,752</del>		3,278,498		13,353,402	 410,753
Deferred inflows		<del>4,975,105</del>		15,447,312		<del>1,268,271</del>	 1,721,102
Total liabilities and deferred inflows		26,977,241		72,776,026		43,375,727	10,804,796
Net position	\$	4,294,471	\$	(41,297,474)	\$	28,165,828	\$ 43,446,480

	Department of Transportation			Willow Point Nursing Home	_ N	Solid Waste Management	Aviation		
Current assets	\$	5,921,166	\$	11,383,137	\$	21,186,208	\$	518,954	
Restricted assets		208,217		2,149,639		2,547,391		1,638,776	
Total assets	\$	6,129,383	\$	13,532,776	\$	23,733,599	\$	2,157,730	
Current liabilities	\$	310,623	\$	8,280,905	\$	815,237	\$	753,510	
BANs payable		873,869		1,587,951		8,309,434		1,644,602	
Total liabilities		1,184,492		9,868,856		9,124,671		2,398,112	
Estimated "fund balance"	\$	4,944,891	\$	3,663,920	\$	14,608,928	\$	(240,382)	

		Willow Point Nursing Home											
	2016			2017	2018			2019	2020				
Current assets	\$	13,034,319	\$	11,579,793	\$	9,590,614	\$	10,004,420	\$	11,383,137			
Restricted assets		943,276		1,725,759		2,779,571		1,979,181		2,149,639			
Capital assets		4,850,155		5,074,730		5,257,435		5,079,182		5,445,962			
Deferred outflows		7,970,429		3,761,192		5,548,991		2,639,665		12,499,814			
Total assets and deferred outflows	\$	26,798,179	\$	22,141,474	\$	23,176,611	\$	19,702,448	\$	31,478,552			
Current liabilities	\$	3,266,334	\$	3,448,214	\$	2,299,450	\$	3,377,618	\$	8,280,905			
BANs payable		1,768,125		2,238,288		2,306,548		2,293,657		1,587,951			
Long-term debt		1,079,421		938,072		1,482,252		1,306,049		1,159,620			
Pension		7,659,265		4,247,433		1,509,367		3,081,680		11,210,496			
OPEB obligation		13,274,478		14,791,021		42,607,961		30,062,642		31,811,244			
Other long-term liabilities		1,552,285		3,191,111		3,964,649		3,260,829		3,278,498			
Deferred inflows		1,248,847		1,037,333		10,808,792		16,635,941		15,447,312			
Total liabilities and deferred inflows		29,848,755		29,891,472		64,979,019		60,018,416		72,776,026			
Net position	\$	(3,050,576)	\$	(7,749,998)	\$	(41,802,408)	\$	(40,315,968)	\$	(41,297,474)			

		Willow Point Nursing Home										
		2016	2017			2018		2019	2020			
Current assets	\$	13,034,319	\$	11,579,793	\$	9,590,614	\$	10,004,420	\$	11,383,137		
Restricted assets		943,276		1,725,759		2,779,571		1,979,181		2,149,639		
Capital assets		<del>4,850,155</del>		5,074,730		<del>5,257,435</del>		5,079,182		<del>5,445,962</del>		
Deferred outflows		<del>7,970,429</del>	_	3,761,192	_	5,548,991	_	<del>2,639,665</del>	_	12,499,814		
Total assets and deferred outflows	\$	26,798,179	\$	22,141,474	\$	23,176,611	\$	19,702,448	\$	31,478,552		
Current liabilities	\$	3,266,334	\$	3,448,214	\$	2,299,450	\$	3,377,618	\$	8,280,905		
BANs payable		1,768,125		2,238,288		2,306,548		2,293,657		1,587,951		
Long-term debt		1,079,421		938,072		1,482,252		1,306,049		<del>1,159,620</del>		
Pension		<del>7,659,265</del>		4,247,433		1,509,367		3,081,680		<del>11,210,496</del>		
OPEB obligation		13,274,478		14,791,021		<del>42,607,961</del>		30,062,642		<del>31,811,244</del>		
Other long-term liabilities		1,552,285		3,191,111		3,964,649		3,260,829		<del>3,278,498</del>		
Deferred inflows		1,248,847		1,037,333		10,808,792		16,635,941		<del>15,447,312</del>		
Total liabilities and deferred inflows		29,848,755		29,891,472		64,979,019		60,018,416		72,776,026		
Net position	\$	(3,050,576)	\$	(7,749,998)	\$	(41,802,408)	\$	(40,315,968)	\$	(41,297,474)		

	Willow Point Nursing Home										
		2016		2017		2018		2019		2020	
Current assets	\$	13,034,319	\$	11,579,793	\$	9,590,614	\$	10,004,420	\$	11,383,137	
Restricted assets		943,276		1,725,759		2,779,571		1,979,181		2,149,639	
Total assets	\$	13,977,595	\$	13,305,552	\$	12,370,185	\$	11,983,601	\$	13,532,776	
Current liabilities	\$	3,266,334	\$	3,448,214	\$	2,299,450	\$	3,377,618	\$	8,280,905	
BANs payable		1,768,125		2,238,288		2,306,548		2,293,657		1,587,951	
Total liabilities		5,034,459		5,686,502		4,605,998		5,671,275		9,868,856	
Estimated "Fund balance"	\$	8,943,136	\$	7,619,050	\$	7,764,187	\$	6,312,326	\$	3,663,920	



Charles Trottier, CPA
Senior Manager
<a href="mailto:ctrottier@dm-llp.com">ctrottier@dm-llp.com</a>
716-565-2299 ext. 7017

