

BROOME COUNTY, NEW YORK

December 31, 2021



Products of Our Audit

- > Financial statements
- Single audit
- ➤ Auditor communications letter
- ➤ Management letter
- > Willow Point Nursing Home financial statements
- > Other reports and certifications



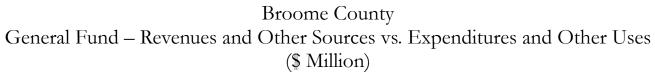


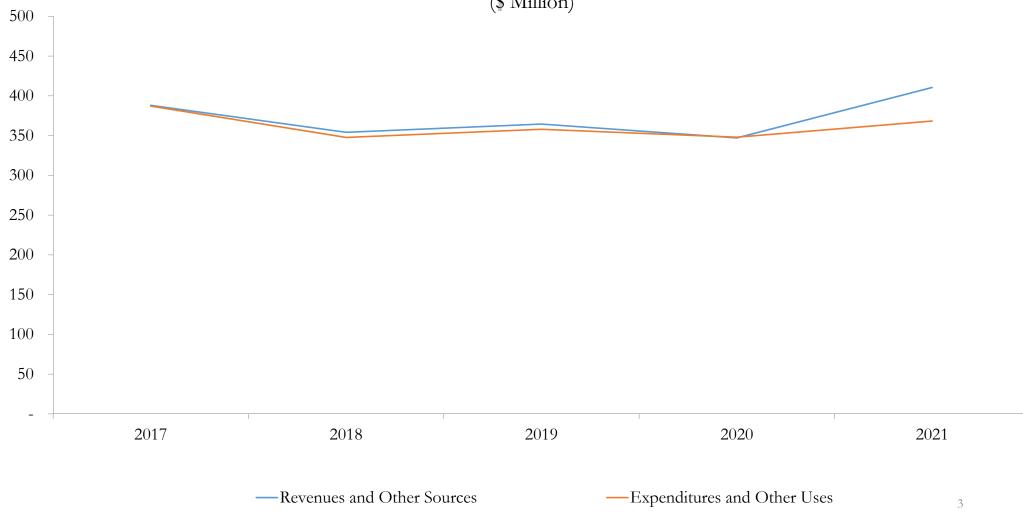
FINANCIAL STATEMENT UPDATE

December 31, 2021

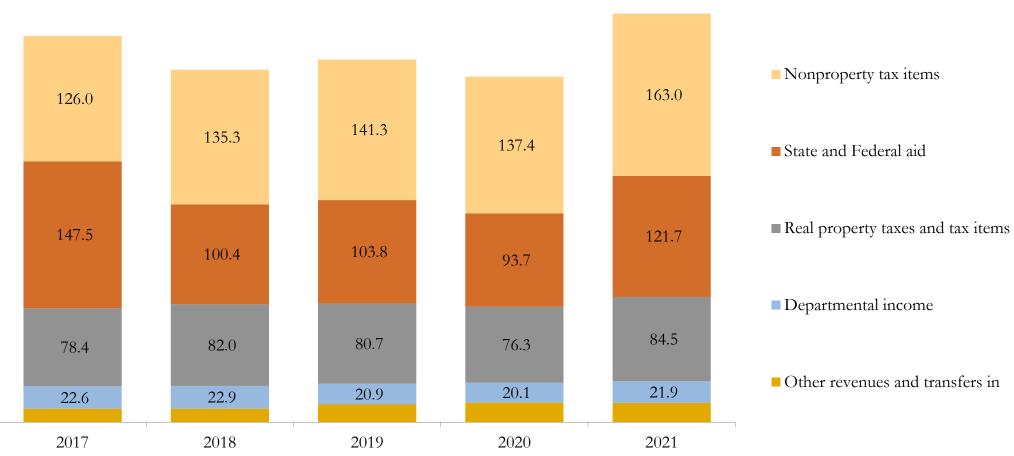
Comparative data source: New York State Office of the State Comptroller



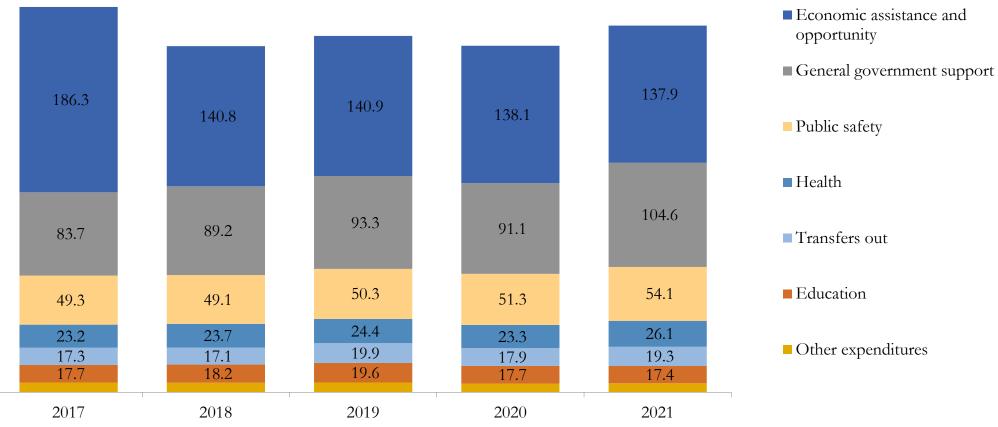




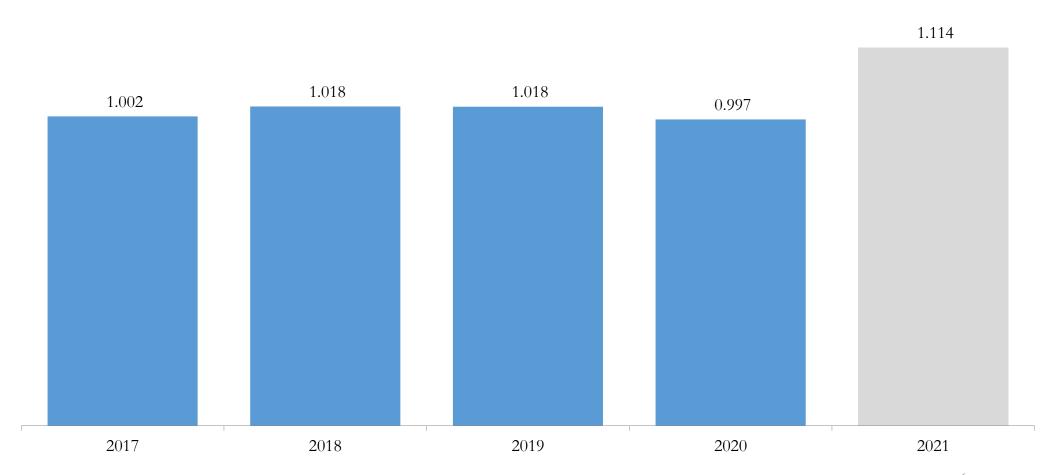
Broome County
General Fund – Revenues and Other Sources (\$ Millions)



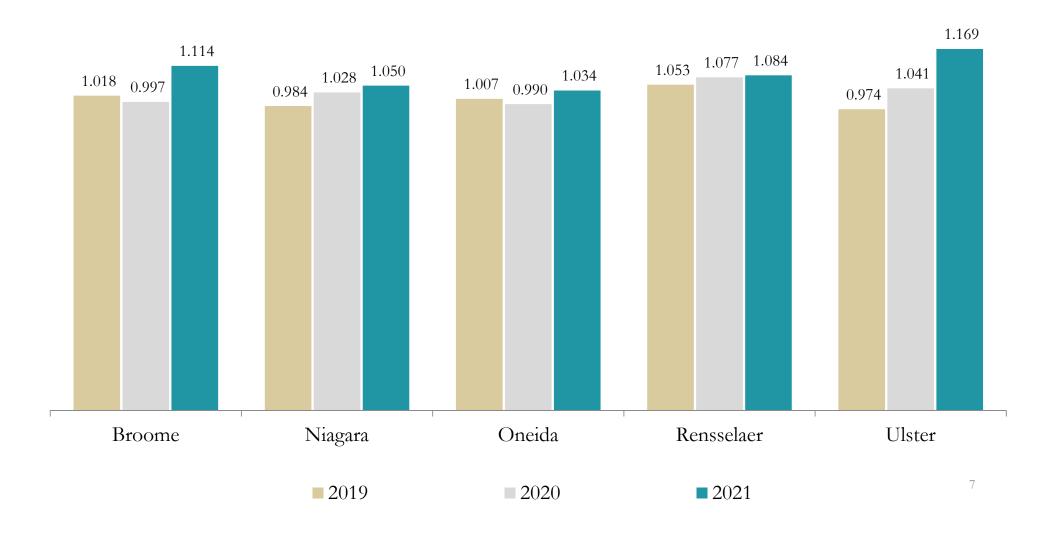
Broome County General Fund – Expenditures and Other Uses (\$ Millions)



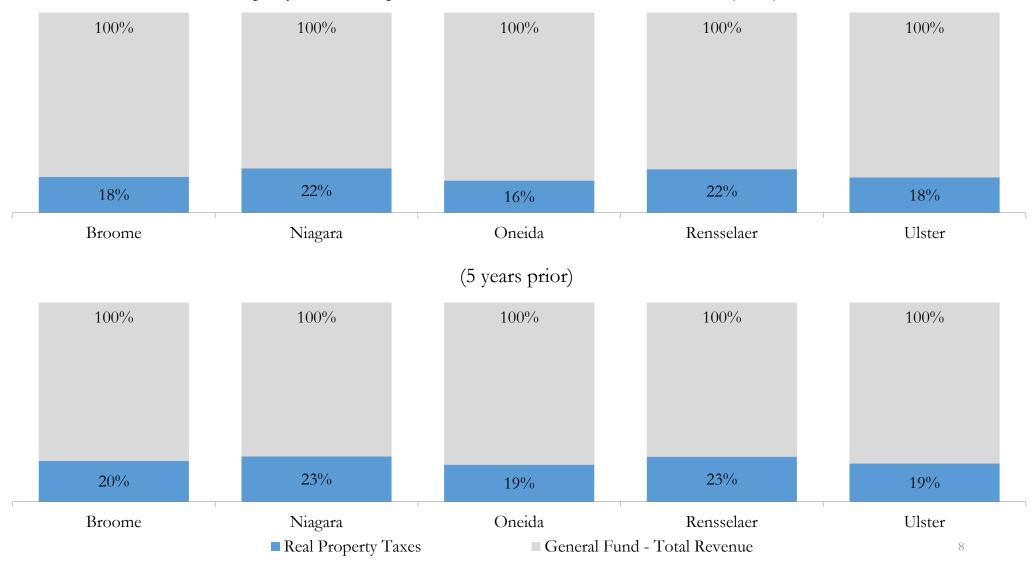
Broome County—General Fund Revenues and Transfers In vs. Expenditures and Transfers Out Ratio



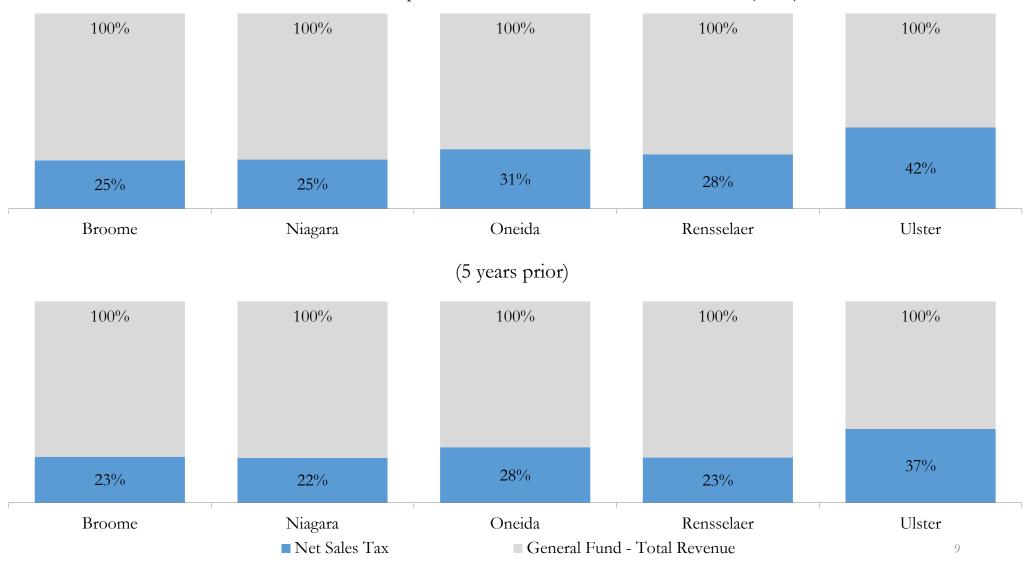
General Fund—Revenues and Transfers In vs. Expenditures and Transfers Out Ratio



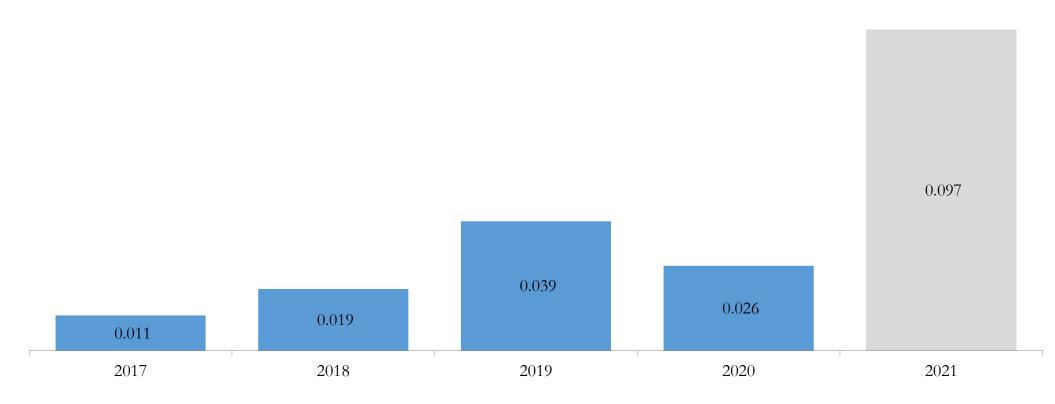
Real Property Tax in Proportion to General Fund - Total Revenue (2021)



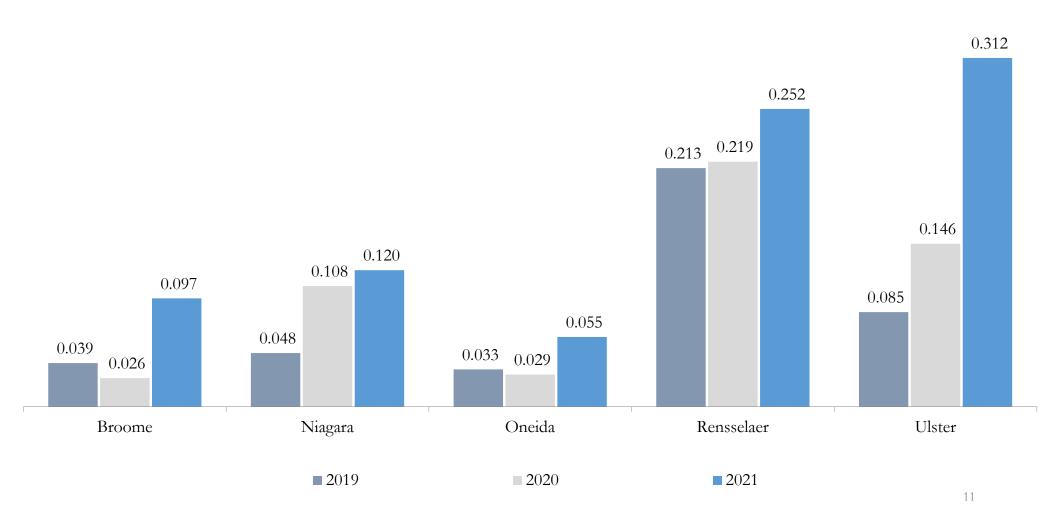
Net Sales Tax in Proportion to General Fund - Total Revenue (2021)



Broome County Unassigned General Fund Balance to Total General Fund Expenditures and Transfers Out Ratio



Unassigned General Fund Balance to Total General Fund Expenditures and Transfers Out Ratio



- > Department of Transportation
- ➤ Willow Point Nursing Home
- ➤ Solid Waste Management
- > Aviation
- ➤ Nonmajor Business-Type activities



	Department of ansportation	V	Willow Point Nursing Home	_ N	Solid Waste Management	Aviation
Current assets	\$ 5,014,610	\$	6,803,147	\$	25,012,961	\$ 1,193,274
Restricted assets	1,472,520		1,435,970		7,145,159	1,000,536
Capital assets	23,767,898		5,596,291		44,081,676	48,303,609
Deferred outflows	 5,135,958		12,555,707		1,332,866	 1,178,267
Total assets and deferred outflows	\$ 35,390,986	\$	26,391,115	\$	77,572,662	\$ 51,675,686
Current liabilities	\$ 388,593	\$	10,194,322	\$	639,828	\$ 415,614
BANs payable	980,299		2,533,520		12,513,848	1,500,523
Long-term debt	1,212,368		1,009,440		14,047,178	2,322,480
Pension	17,830		36,141		4,318	3,620
OPEB obligation	7,164,910		19,624,322		1,864,858	1,749,349
Other long-term liabilities	3,029,577		2,862,505		18,290,756	530,121
Deferred inflows	12,084,804		32,907,304		3,330,371	3,238,772
Total liabilities and deferred inflows	24,878,381		69,167,554		50,691,157	9,760,479
Net position	\$ 10,512,605	\$	(42,776,439)	\$	26,881,505	\$ 41,915,207

	Γ	Department of Transportation		Willow Point Nursing		Solid Waste		
	Tr			Home	N	Ianagement_		Aviation
Current assets	\$	5,014,610	\$	6,803,147	\$	25,012,961	\$	1,193,274
Restricted assets		1,472,520		1,435,970		7,145,159		1,000,536
Capital assets		23,767,898		5,596,291		44,081,676		48,303,609
Deferred outflows		5,135,958	_	12,555,707	_	1,332,866	_	1,178,267
Total assets and deferred outflows	\$	35,390,986	\$	26,391,115	\$	77,572,662	\$	51,675,686
Current liabilities	\$	388,593	\$	10,194,322	\$	639,828	\$	415,614
BANs payable		980,299		2,533,520		12,513,848		1,500,523
Long-term debt		1,212,368		1,009,440		14,047,178		2,322,480
Pension		17,830		36,141		4,318		3,620
OPEB obligation		7,164,910		19,624,322		1,864,858		1,749,349
Other long-term liabilities		3,029,577		2,862,505		18,290,756		530,121
Deferred inflows		12,084,804		32,907,304		3,330,371		3,238,772
Total liabilities and deferred inflows		24,878,381		69,167,554		50,691,157		9,760,479
Net position	\$	10,512,605	\$	(42,776,439)	\$	26,881,505	\$	41,915,207

		Department of Transportation			Solid Waste Management			Aviation
Current assets	\$	5,014,610	\$	6,803,147	\$	25,012,961	\$	1,193,274
Restricted assets		1,472,520		1,435,970		7,145,159		1,000,536
Total assets	\$	6,487,130	\$	8,239,117	\$	32,158,120	\$	2,193,810
Current liabilities	\$	388,593	\$	10,194,322	\$	639,828	\$	415,614
BANs payable		980,299		2,533,520		12,513,848		1,500,523
Total liabilities		1,368,892	_	12,727,842		13,153,676		1,916,137
Estimated "fund balance"	<u>\$</u>	5,118,238	\$	(4,488,725)	\$	19,004,444	\$	277,673

	 Willow Point Nursing Home											
	2017		2018		2019		2020		2021			
Current assets	\$ 11,579,793	\$	9,590,614	\$	10,004,420	\$	11,383,137	\$	6,803,147			
Restricted assets	1,725,759		2,779,571		1,979,181		2,149,639		1,435,970			
Capital assets	5,074,730		5,257,435		5,079,182		5,445,962		5,596,291			
Deferred outflows	 3,761,192		5,548,991		2,639,665		12,499,814		12,555,707			
Total assets and deferred outflows	\$ 22,141,474	\$	23,176,611	\$	19,702,448	\$	31,478,552	\$	26,391,115			
Current liabilities	\$ 3,448,214	\$	2,299,450	\$	3,377,618	\$	8,280,905	\$	10,194,322			
BANs payable	2,238,288		2,306,548		2,293,657		1,587,951		2,533,520			
Long-term debt	938,072		1,482,252		1,306,049		1,159,620		1,009,440			
Pension	4,247,433		1,509,367		3,081,680		11,210,496		36,141			
OPEB obligation	14,791,021		42,607,961		30,062,642		31,811,244		19,624,322			
Other long-term liabilities	3,191,111		3,964,649		3,260,829		3,278,498		2,862,505			
Deferred inflows	1,037,333		10,808,792		16,635,941		15,447,312		32,907,304			
Total liabilities and deferred inflows	 29,891,472		64,979,019		60,018,416		72,776,026		69,167,554			
Net position	\$ (7,749,998)	\$	(41,802,408)	\$	(40,315,968)	\$	(41,297,474)	\$	(42,776,439)			

			Willo	w F	oint Nursing I	Hon	ne		
	 2017		2018		2019		2020		2021
Current assets	\$ 11,579,793	\$	9,590,614	\$	10,004,420	\$	11,383,137	\$	6,803,147
Restricted assets	1,725,759		2,779,571		1,979,181		2,149,639		1,435,970
Capital assets	 5,074,730		5,257,435		5,079,182		5,445,962		5,596,291
Deferred outflows	 3,761,192	_	5,548,991	_	2,639,665	_	12,499,814	_	12,555,707
Total assets and deferred outflows	\$ 22,141,474	\$	23,176,611	\$	19,702,448	\$	31,478,552	\$	26,391,115
Current liabilities	\$ 3,448,214	\$	2,299,450	\$	3,377,618	\$	8,280,905	\$	10,194,322
BANs payable	2,238,288		2,306,548		2,293,657		1,587,951		2,533,520
Long-term debt	 938,072		1,482,252		1,306,049		1,159,620		1,009,440
Pension	 4,247,433		1,509,367		3,081,680		11,210,496		36,141
OPEB obligation	 14,791,021		42,607,961		30,062,642		31,811,244		19,624,322
Other long-term liabilities	 3,191,111		3,964,649		3,260,829		3,278,498		2,862,505
Deferred inflows	 1,037,333		10,808,792		-16,635,941		15,447,312		32,907,304
Total liabilities and deferred inflows	29,891,472		64,979,019		60,018,416		72,776,026		69,167,554
Net position	\$ (7,749,998)	\$	(41,802,408)	\$	(40,315,968)	\$	(41,297,474)	\$	(42,776,439)

	 Willow Point Nursing Home											
	 2017		2018		2019		2020		2021			
Current assets	\$ 11,579,793	\$	9,590,614	\$	10,004,420	\$	11,383,137	\$	6,803,147			
Restricted assets	 1,725,759		2,779,571		1,979,181		2,149,639		1,435,970			
Total assets and deferred outflows	\$ 13,305,552	\$	12,370,185	\$	11,983,601	\$	13,532,776	\$	8,239,117			
Current liabilities	\$ 3,448,214	\$	2,299,450	\$	3,377,618	\$	8,280,905	\$	10,194,322			
BANs payable	 2,238,288		2,306,548		2,293,657		1,587,951		2,533,520			
Total liabilities and deferred inflows	 5,686,502		4,605,998		5,671,275		9,868,856	_	12,727,842			
Estimated "fund balance"	\$ 7,619,050	\$	7,764,187	\$	6,312,326	\$	3,663,920	\$	(4,488,725)			



Charles Trottier, CPA
Senior Manager
ctrottier@dm-llp.com
716-565-2299 ext. 7017



Luke R. Malecki, CPA Partner lmalecki@dm-llp.com 716-565-2299 ext. 7005