
# **Broome County BUDGET** Recommended 2018



# Table of Contents

ltem	Page	ltem	Page
Budget and Appropriations Resolutions	A-1	Public Safety	
Broome County Administration	A-4	Sheriff (Elected Official)	152
Broome County Legislature	A-5	Emergency Services	168
		Probation	183
Budget Message	A-7	Security Services	189
		Stop-DWI	196
Summary by Fund	A -10		
		Health	
Operating Budget			
		Health	204
General Government		Mental Health	234
Legislature (Elected Official)	2	Willow Point Nursing Facility	241
Executive (Elected Official)	10		
County Clerk (Elected Official)	15	Transportation	
District Attorney (Elected Official)	29		
Audit and Control	35	Aviation	276
Central Food & Nutrition Services	44	Highways	
Coroners	51	County Roads	284
Elections	55	Road Machinery	292
Office of Management & Budget	61	Public Transportation	296
Information Technology	69		
Law	80	Economic Assistance & Opportunity	
Personnel	91		
Public Defender	99	Office for Aging	306
Public Works	105	Social Services	312
Fleet Management	120	Veterans' Services	348
Purchasing	126		
Real Property Tax Service	132	Home & Community Services	
Risk & Insurance			
Risk Management	139	Planning and Economic Development	356
Health Insurance	145	Solid Waste Management	362
Workers' Compensation	148		

ltem	Page	<u>ltem</u>		Page
Culture and Recreation		County Fees		
			Arena	513
Floyd L. Maines Veterans' Memorial Arena	372		Forum	514
Forum Performing Arts Theater	378		Parks	515
En-Joie Golf Course	383		En-Joie Golf	516
Parks and Recreation	389		Tax Collection	517
Library	404		County Clerk	518
			Motor Vehicles	520
			Health Department	521
Unallocated Items			Landfill	523
			Office for Aging	524
Special Objects of Expense	414		Planning	525
Debt Service (General Fund)	419		Sheriff	527
Inter-fund Transfers (General Fund)	422		Weights and Measures	528
			Miscellaneous	529
Capital Budget			Greater Binghamton Airport	
			Willow Point Nursing Home	
Capital Budget	427		Dog Shelter	
Summary of Debt	436		Taxicab	
History of Debt Service	438		Civil Service Exams	
Serial Bonds	439		Legislature	
Bond Anticipation Notes	466		Real Property	
Authorized Unissued Debt	470		911 Emergency Services	
Authorized Capital Projects	473		Public Transportation	
Debt Statement Summary	479		Public Defender	
Community College Debt Liability and Payment History	480		Library	
Supplementary Information				
Personnel Changes	493			
Personnel Summary	495			
Financial Summaries	498			
Historical Tax Levies and Rates	507			
Property Tax Levy by Municipality	509			
Property Tax Exemption Summary	511			

#### **RESOLUTION APPROVING THE 2018-2023 CAPITAL IMPROVEMENT PROGRAM**

RESOLVED, that the 2018 Capital Budget and the 2018-2023 Capital Improvement Program as accompanying the tentative budget for 2018, and as corrected and amended, is hereby approved and adopted as the 2018 Capital Budget and the 2018-2023 Capital Improvement Program for the County of Broome, and be it

FURTHER RESOLVED, that the Director of the Office of Management and Budget be and hereby is authorized, empowered, and directed to correct any modifications, changes, additions, and/or typographical errors not effecting the substance of the capital budget and capital program, and that the Director of the Office of Management and Budget is further directed, after making such corrections, to file the same with the Clerk of the County Legislature and to furnish said Clerk with copies thereof for the members of the County Legislature.

COUNTY OF BROOME ) ss.: STATE OF NEW YORK )

I, the undersigned, Clerk of the Legislature of the County of Broome, DO HEREBY CERTIFY that the above is an original resolution of such Legislature duly adopted on the <u>th</u> day of <u>November</u>, 20<u>17</u>, by a majority of the members elected to the Legislature of said County at a regular meeting of said Legislature.

I FURTHER CERTIFY that at the time said resolution was adopted said Legislature was comprised of fifteen members.

IN WITNESS WHEREOF, I have hereunto set my hand and affixed the corporate seal of said Legislature this \_\_\_\_\_ day of \_\_\_\_\_\_, 2017.

Date sent to County Executive \_\_\_\_\_

Approved \_\_\_\_\_

County Executive

Clerk, County Legislature

County of Broome

Date \_\_\_\_\_, 20\_\_\_.

# RESOLUTION MAKING APPROPRIATIONS FOR THE CONDUCT OF THE BROOME COUNTY GOVERNMENT FOR FISCAL YEAR 2018

WHEREAS, this County Legislature, by an accompanying Resolution xxx of 2017, has adopted a budget for fiscal year 2018, now, therefore be it

RESOLVED, that the several amounts specified in such budget under the various categories and the various objects of expense in the 2018 tentative budget under the recommended column, unless a specific change or correction has been made in the same, in which case such change or corrected figure shall apply, shall be the amount appropriated for such items, effective January 1, 2018, and be it

FURTHER RESOLVED, that the fee schedules changing, deleting or establishing certain fees for the purpose of offsetting operating expenses be adopted, and be it

FURTHER RESOLVED, that the Director of the Office of Management and Budget is hereby authorized, empowered and directed to correct any modifications, changes, additions and/or typographical errors not effecting the substance of the budget, and that the Director of the Office of Management and Budget is further directed, after making such corrections, to file same with the Clerk of the County Legislature and to furnish said Clerk with sufficient copies thereof for the members of the County Legislature.

COUNTY OF BROOME ) ss.:

STATE OF NEW YORK )

I FURTHER CERTIFY that at the time said resolution was adopted said Legislature was comprised of fifteen members.

IN WITNESS WHEREOF, I have hereunto set my hand and affixed the corporate seal of said Legislature this \_\_\_\_\_ day of \_\_\_\_\_\_, 2017.

Date sent to County Executive \_\_\_\_\_

Approved \_\_\_\_\_

County Executive

Clerk, County Legislature

County of Broome

Date \_\_\_\_\_, 20\_\_\_\_,

#### RESOLUTION ADOPTING THE BROOME COUNTY BUDGET FOR FISCAL YEAR 2018

RESOLVED, that the tentative budget of the County of Broome, including the County's 2018 Capital Budget, as corrected and amended to \$ xxx,xxx,xxx be and is hereby adopted as the budget for the County of Broome, for the year commencing January 1, 2018 and ending December 31, 2018, and be it

FURTHER RESOLVED, that the Director of the Office of Management and Budget is hereby authorized, empowered, and directed to correct any modifications, changes, additions and/or typographical errors not effecting the substance of the budget and that the Director of the Office of Management and Budget is further directed, after making such corrections, to file same with the Clerk of the County Legislature and to furnish said Clerk with sufficient copies thereof for the members of the County Legislature.

COUNTY OF BROOME ) ss.: STATE OF NEW YORK )

I FURTHER CERTIFY that at the time said resolution was adopted said Legislature was comprised of fifteen members.

IN WITNESS WHEREOF, I have hereunto set my hand and affixed the corporate seal of said Legislature this \_\_\_\_\_ day of \_\_\_\_\_\_, 2017.

Date sent to County Executive \_\_\_\_\_

Approved \_\_\_\_\_

County Executive

Clerk, County Legislature

County of Broome

Date \_\_\_\_\_, 20\_\_\_\_,

## 2017 Broome County Administration

#### County Executive's Office

Jason T. Garnar	County Executive
Kevin M. McMan	us Deputy County Executive
Haley McCrory	Executive Assistant to the County Executive
Colleen Wagner	Executive Assistant to the County Executive
Faith Vavra	Secretary to Deputy County Executive
Kathleen Keefe	Administrative Assistant to the County Executive
Connor Gates	Administrative Assistant to the County Executive

## Office of Management & Budget

Jerome Z. Knebel	Director, Office of Management & Budget
	Deputy Director, Accounting
Sarah E. Kane	Deputy Director, Budget

#### **Elected and Appointed Officials**

Daniel J. Reynolds	Chairman, Legislature
Richard R. Blythe	County Clerk
Stephen K. Cornwell	District Attorney
David E. Harder	Sheriff
Aaron M. Martin	Clerk, Legislature
Alex J. McLaughlin	Comptroller, Audit & Control
Oliver N. Blaise III, Esq.	Commissioner, Elections
Philip Grommet, Esq.	Commissioner, Elections
John C. Prindle, MD	Coroner
Dr. Kevin Drumm President, SU	NY Broome Community College

David W. Hickling Jamie Kelly Sara J. Liu Michael A. Ponticiello Rebecca A. Kaufman Dennis O'Keefe Robert Behnke Lisa S. Wise Thomas H. Behan Frank J. Evangelisti Lorraine S. Wilmot Jay L. Wilber Leslie G. Boulton

Tyler B. West David C. Hamlin Thomas Dellapenna, Jr. Donald Bowersox

Gregory Kilmer Christopher H. Marion Brian J. Vojtisek Ryan LaClair Matthew F. Gawors Christopher H. Marion James Dadamio

## Heads of County Departments

Commissioner, Aviation Director, Office for Aging **Director, Employment & Training Director, Emergency Services** Director, Health Director, Information Technology County Attorney, Law Director, Library **Personnel Officer Director**, Planning **Director**, Probation **Public Defender** Commissioner, Public Works, Parks, **Recreation & Youth Services Director**, Purchasing **Director, Real Property Tax Services Risk Manager, Risk & Insurance** Acting Commissioner of Social Services and Mental Health Commissioner, Public Transportation Coordinator, BC STOP-DWI **Director**, Veterans' Services Administrator, Willow Point Nursing Home **Director, Parks Recreation & Youth Services** Manager, Arena/Forum **Director**, Security

# Broome County Legislature

2017

# **Elected Officials**

# Administrative Staff

Legislative District	Legislator	
1	Stephen J. Flagg	Aaron M. Martin
2	Scott D. Baker	Clerk of the Legislature
3	Kelly F. Wildoner	
4	Daniel D. Reynolds	
5	Daniel J. Reynolds	Carol L. Hall
6	Greg W. Baldwin	Deputy Clerk
7	Matthew J. Pasquale	
8	Jason E. Shaw	
9	Ronald J. Keibel	Robert J. O'Donnell
10	Cindy L. O'Brien	Second Deputy Clerk
11	Ron Heebner	
12	Michael P. Sopchak	
13	Bob Weslar	Christopher P. Dziedzic
14	Mary A. Kaminsky	Legislative Assistant
15	Mark R. Whalen	

This page is intentionally left blank

Budget Message

A copy of the Budget Message can be obtained by contacting the Legislative Clerk at 778-2131 This page is intentionally left blank

# Summary by Fund

# 2014 - 2018

# Summary by Fund 2018 Recommended Budget

	А	ppropriations	E	Estimated		ppropriated		Property
				Revenue	F	und Balance		Tax Support
<u>General Fund</u>		¢400.000.040		6404 047 404	ć		~	(415.050)
General Operating Departments		\$120,832,343		\$121,247,401	Ş	-	\$	(415,058)
Social Services		116,466,365		55,883,443		-		60,582,922
Enterprise Funds		0 5 40 40 3						4 200 074
Aviation		3,569,427		2,289,356		-		1,280,071
Public Transportation		11,893,279		10,931,817		-		961,462
Solid Waste Management		9,157,833		9,193,465		(35,632)		-
Willow Point Nursing Home		30,906,592		30,906,592		-		-
Internal Service Funds								
Central Food and Nutrition		5,307,890		5,307,890		-		-
Fleet Management		1,031,454		1,131,099		(99,645)		-
Health Insurance		51,679,229		47,828,364		3,850,865		-
Risk Management		2,291,803		2,291,803		-		-
Workers Compensation		3,867,077		3,867,077		-		-
Special Revenue Funds								
County Library		1,938,248		835,851		-		1,102,397
Road Machinery		2,610,138		90,157		-		2,519,981
County Road		10,389,820		4,127,467		-		6,262,353
Veterans' Arena		1,748,337		791,819		-		956,518
Enjoie Golf Course		1,050,994		1,054,949		(3,955)		-
Total All Funds		\$374,740,829		\$297,778,550		\$3,711,633		\$73,250,646
Provision for Uncollected Taxes								\$700,000
Total Property Tax Levy						1		\$73,950,646
	A	ppropriations	E	Estimated	А	ppropriated		Property
				Revenue	F	und Balance		Tax Support
2017 Totals		\$369,925,185		\$292,593,171		\$5,414,841		\$72,617,173
2018 Change from 2017 in dollars		4,815,644		5,185,379		(1,703,208)		1,333,473
2018 Change from 2017 as percentage		1.30%		1.77%		-31.45%		1.84%
						Change		Change
		2017		2018		(in Dollars)	(	as Percentage)
Real Property Full Value	\$	9,612,985,607	\$ 9	),714,700,357	\$	101,714,750		1.058%
Full Value Tax Rate		7.55		7.61		0.06		0.770%
Real Property Taxable Value	\$	5,684,578,950	\$5	5,710,025,088	\$	25,446,138		0.448%
Taxable Value Tax Rate		12.77		12.95		0.18		1.382%

## Summary by Fund 2017 Adopted Budget

	Д	ppropriations		Estimated		opropriated		Property
Concred Fund				Revenue	F	und Balance	1	ax Support
<u>General Fund</u> General Operating Departments		\$118,018,270		\$117,011,053		\$2,726,124	ć	(1,718,907)
Social Services		116,765,991		56,282,233		\$2,720,124	Ş	60,483,758
		116,765,991		50,282,255		-		00,485,758
Enterprise Funds		2 722 226		2,501,589				1,221,737
Aviation	•••••	3,723,326				-		1,307,329
Public Transportation		11,942,673		10,635,344		-		1,307,329
Solid Waste Management		9,064,736		9,153,405		(88,669)		-
Willow Point Nursing Home		30,946,298		30,951,399		(5,101)		-
Internal Service Funds				=		(24.626)		
Central Food and Nutrition		5,312,900		5,337,586		(24,686)		-
Fleet Management		1,300,740		1,081,901		218,839		-
Health Insurance		49,445,237		46,848,211		2,597,026		-
Risk Management		2,124,085		2,124,085		-		-
Workers Compensation		3,811,750		3,811,750		-		-
Special Revenue Funds								
County Library		1,975,218		821,657		-		1,153,561
Road Machinery		2,667,684		78,567		-		2,589,117
County Road		10,234,707		4,054,274		-		6,180,433
Veterans' Arena		1,602,312		902,167		-		700,145
Enjoie Golf Course		989,258		997,950		(8,692)		-
Total All Funds		\$369,925,185		\$292,593,171		\$5,414,841		\$71,917,173
Provision for Uncollected Taxes								\$700,000
Total Property Tax Levy						-		\$72,617,173
	Þ	ppropriations		Estimated	А	ppropriated		Property
				Revenue	F	und Balance	-	Fax Support
2016 Totals		\$366,096,584		\$291,672,765		\$2,959,044		\$72,164,775
2017 Change from 2016 in dollars		3,828,601		920,406		2,455,797		452,398
2017 Change from 2016 as percentage		1.05%	)	0.32%		82.99%		0.63%
						Change		Change
		2016		2017		(in Dollars)	(a	s Percentage)
Real Property Full Value	\$	9,762,207,432	Ś	9,612,985,607	Ś	(149,221,825)		-1.529%
Full Value Tax Rate	<b>..</b>	7.39	+	7.55		0.16		2.189%
Real Property Taxable Value	\$	5,654,743,735	Ś	5,684,578,950	\$	29,835,215		0.528%
Taxable Value Tax Rate	<b>Y</b>	12.76	<b>T</b>	12.77	<b>.</b>	0.01		0.099%
		12.70		12.11		0.01		0.00070

## Summary by Fund 2016 Adopted Budget

	Appropriations	Estimated	Appropriated	Property
General Fund	·	Revenue	Fund Balance	Tax Support
General Operating Departments	\$114,486,216	\$116,682,856	-	\$ (2,196,640)
Social Services	116,788,962	56,071,093	-	60,717,869
Enterprise Funds				
Aviation	3,999,826	3,714,440	-	285,386
Public Transportation	12,095,250	10,594,043	_	1,501,207
Solid Waste Management	10,212,894	10,187,954	24,940	-
Willow Point Nursing Home	29,904,762	29,904,762	-	-
Internal Service Funds				
Central Food and Nutrition	4,546,992	4,546,992	-	-
Fleet Management	1,296,653	1,096,204	200,449	-
Health Insurance	49,319,729	46,578,894	2,740,835	-
Risk Management	2,131,655	2,131,655	- -	-
Workers Compensation	3,739,857	3,739,857	-	-
Special Revenue Funds				
County Library	1,997,090	843,529	-	1,153,561
Road Machinery	2,660,859	87,766	-	2,573,093
County Road	10,344,970	3,575,252	-	6,769,718
Veterans' Arena	1,627,104	966,523	-	660,581
Enjoie Golf Course	943,765	950,945	(7,180)	-
Total All Funds	\$366,096,584	\$291,672,765	\$2,959,044	\$71,464,775
Provision for Uncollected Taxes				\$700,000
Total Property Tax Levy			:	\$72,164,775
	Appropriations	Estimated	Appropriated	Property
		Revenue	Fund Balance	Tax Support
2015 Totals	\$365,707,967	\$287,213,703	\$8,361,150	\$70,833,114
2016 Change from 2015 in dollars	388,617	4,459,062	(5,402,106)	1,331,661
2016 Change from 2015 as percentage	0.11%	1.55%	-64.61%	1.88%
			Change	Change
	2015	2016	(in Dollars)	(as Percentage)
Real Property Full Value	\$ 9,527,423,490	\$ 9,762,207,432	\$ 234,783,942	2.464%
Full Value Tax Rate	7.43	7.39	(0.04)	-0.570%
Real Property Taxable Value	\$ 5,639,939,495	\$ 5,654,743,735	\$ 14,804,240	0.262%
Taxable Value Tax Rate	12.56	12.76	0.20	1.613%

# Summary by Fund 2015 Adopted Budget

	Appropriations	Estimated	Appropriated	Property
General Fund		Revenue	Fund Balance	Tax Support
General Operating Departments	\$113,143,553	\$114,813,519	\$4,928,191	\$ (6,598,157)
Social Services	118,148,775	54,777,625	94,920,191	63,371,150
Enterprise Funds	110,140,773	54,777,025	-	03,371,130
Aviation	4,177,563	2 0 2 0 0 0		240 575
Public Transportation		3,927,988	-	249,575
Solid Waste Management	12,689,001	10,746,809	-	1,942,192
0	9,921,006	9,641,359	279,647	-
Willow Point Nursing Home	29,383,948	29,385,948	-	-
Internal Service Funds	A 21C 1.11	4 5 42 220	(226.100)	
Central Food and Nutrition	4,316,141	4,542,339	(226,198)	-
Fleet Management	1,380,653	1,284,750	95,903	-
Health Insurance	49,590,607	46,404,082	3,186,525	-
Risk Management	2,121,261	2,121,261	-	-
Workers Compensation	3,737,422	3,737,422	-	-
Special Revenue Funds				
County Library	1,996,263	811,974	-	1,184,289
Road Machinery	2,663,271	142,986	100,000	2,520,285
County Road	9,805,439	3,061,411	-	6,644,028
Veterans' Arena	1,679,036	859,284	-	819,752
Enjoie Golf Course	952,028	954,946	(2,918)	-
Total All Funds	\$365,707,967	\$287,213,703	\$8,361,150	\$70,133,114
Provision for Uncollected Taxes				\$700,000
<u>Total Property Tax Levy</u>			:	\$70,833,114
	Appropriations	Estimated	Appropriated	Property
		Revenue	Fund Balance	Tax Support
2014 Totals	\$376,066,612	\$300,822,646	\$6,833,743	\$69,110,223
Change from 2014-dollars	(10,358,645)	(13,608,943)	1,527,407	1,722,891
Change from 2014-percentage	-2.75%	-4.52%	22.35%	2.49%
			Change	Change
	2014	2015	(in Dollars)	(as Percentage)
Real Property Full Value	\$ 9,386,690,111	\$ 9,527,423,490	\$ 140,733,379	1.499%
Full Value Tax Rate	7.36	7.43	0.07	0.979%
Real Property Taxable Value	\$ 5,581,341,663	\$ 5,639,939,495	\$ 58,597,832	1.050%
Taxable Value Tax Rate	12.38	12.56	0.18	1.428%

# Summary by Fund 2014 Adopted Budget

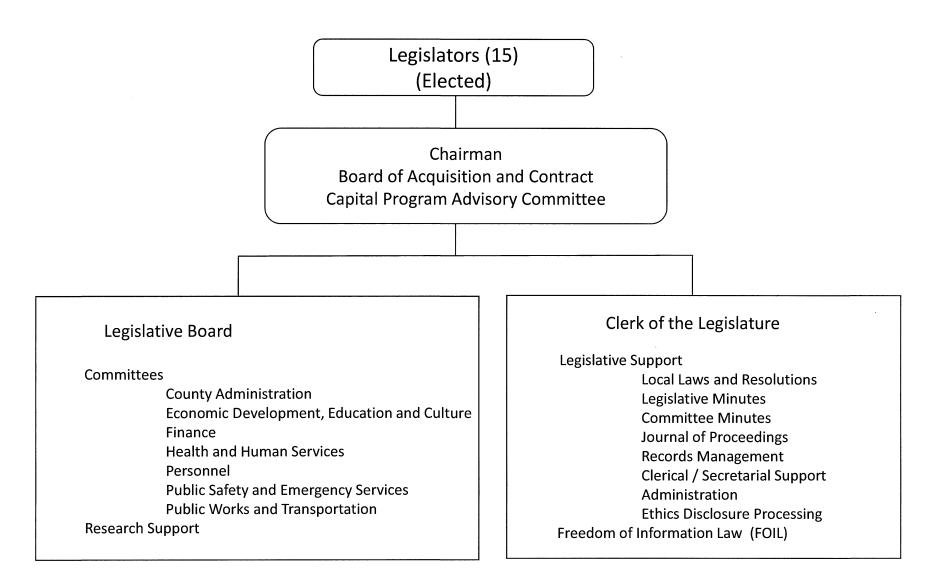
	ļ	Appropriations	Estimated		ppropriated	-	Property
General Fund			 Revenue	1	und Balance		Tax Support
General Operating Departments		\$116,736,531	\$124,154,779		\$2,111,808	Ś	(9,530,056)
Social Services		122,607,819	 56,906,058		-	····	65,701,761
Enterprise Funds							
Aviation	•••••	4,211,592	 3,883,205		-		328,387
Public Transportation		12,573,301	 11,070,622		-		1,502,679
Solid Waste Management		9,994,165	 9,640,546		353,619		-
Willow Point Nursing Home		30,218,439	 30,218,439	•••••	-		-
Internal Service Funds		······	 				
Central Food and Nutrition	•••••	4,786,221	 4,941,173		(154,952)		-
Fleet Management		1,331,497	 1,332,844		(1,347)	••••••	-
Health Insurance		50,229,732	 47,655,117		2,574,615		-
Risk Management		2,116,938	 2,116,938		-		-
Workers Compensation	••••••	3,726,083	 3,726,083		-		-
Special Revenue Funds			 				
County Library		2,149,760	 808,583		150,000		1,191,177
Road Machinery		2,566,302	 37,101		300,000		2,229,201
County Road		10,275,826	 2,732,037		1,500,000		6,043,789
Veterans' Arena		1,597,887	 654,602		-		943,285
Enjoie Golf Course		944,519	 944,519		-		-
Total All Funds		\$376,066,612	 \$300,822,646		\$6,833,743		\$68,410,223
Provision for Uncollected Taxes							\$700,000
<u>Total Property Tax Levy</u>					=		\$69,110,223
		Appropriations	Estimated	Д	ppropriated		Property
			Revenue	F	und Balance	٦	Tax Support
2013 Totals		\$365,838,674	\$292,871,018		\$5,783,336		\$67,906,109
2014 Change from 2013 in dollars		10,227,938	 7,951,628		1,050,407		1,204,114
2014 Change from 2013 as percentage		2.80%	 2.72%		18.16%		1.77%
					Change		Change
		2013	2014		(in Dollars)	(as	Percentage)
Real Property Full Value	\$	9,374,314,876	\$ 9,386,690,111	\$	12,375,235		0.132%
Full Value Tax Rate		7.24	 7.36		0.12		1.639%
Real Property Taxable Value	\$	5,549,707,486	\$ 5,581,341,663	\$	31,634,177		0.570%
Taxable Value Tax Rate		12.24	 12.38	•••••	0.15		1.196%

GENERAL GOVERNMENT

# **General Government**

Department/Division	Page	<b>Department/Division</b>	Page
Legislative Board		Information Technology	
Clerk of the Legislature	2	Information Services	69
Legislature	7	Communication Services	76
Executive		Law	
Executive	10	Law	80
		Law—DSS Legal Unit	86
County Clerk			
Records	15	Personnel	91
Motor Vehicles	21		
Records Management	25	Public Defender	99
District Attorney	29	Public Works	
		Administration	105
Audit and Control		Buildings and Grounds	110
Audit and Control	35	Engineering	115
Weights and Measures	40		
-		Fleet Management	120
Central Foods and Nutrition Services	44		
		Purchasing	126
Coroners	51		
		Real Property Tax Services	132
Elections	55		
		Risk and Insurance	
Office of Management and Budget	61	Risk Management	139
		Health Insurance	145
· · ·		Workers Compensation	148

# Legislature



## Legislature Legislative Clerk

#### **Mission Statement**

The Clerk of the Legislature supervises and coordinates daily activities of the office of the Legislature.

#### **Description**

This office drafts and distributes all legislation to appropriate committees, processes, certifies, and disseminates all legislation, provides minutes of all legislative sessions and all committee meetings, prepares and files the required documentation on all approved local laws with the Secretary of State and provides clerical and secretarial support to the individual Legislators. Prepares, maintains, and distributes the Directory of Federal, State, County, and Municipal Officials and a desk blotter-style quick directory.

The Clerk also serves as the Records Access Officer for Broome County Government, processing Freedom of Information Requests on a continual basis.

Maintains and distributes updates to the county's Charter and Administrative Code.

Provides support to the Agricultural and Farmland Protection Board.

Serves as support staff to the Board of Ethics by maintaining, distributing, collecting and submitting for review by the Board, the annual Financial Disclosure Statement, which nearly 200 County officials are required to complete.

#### 2018 Objectives

- Continue to improve the paperless process by which resolution requests are submitted.
- Continue to improve the paperless process for the distribution of resolution and agendas to County personnel.
- Continue to make the business of the Legislature accessible to the public using the County website and social media.
- Continue to make accessing public records as easy as possible for the public using a well-designed paper form and an on-line submission form.
- Enhance the capabilities of the office and the Legislative Assistant using student interns.
- Continue highlighting the community through initiatives such as the Veterans of Distinction program, the Agricultural Celebration and the Community Art Series.

## 2018 Budget Highlights

In the 2018 budget, this office has restricted expenses wherever possible.

# Legislature 12010001

Clerk			7/5/2017		
		2016	Current	2018	2018
Title of Position	<u>Grade/Unit</u>	<u>Actuals</u>	<u>Authorized</u>	<u>Requested</u>	<u>Recommended</u>
Full-Time Positions					
Clerk of the County Legislature	E Admin	1	1	1	1
Deputy Clerk of the County Legislature	19 Admin	0	1	1	1
Deputy Clerk of the County Legislature	18 Admin	1	0	0	0
Second Deputy Clerk of the County Legislature	15 Admin	0	1	1	1
Second Deputy Clerk of the County Legislature	14 Admin	1	0	0	0
Total Full-Time Positions	-	3	3	3	3
Part-Time Positions					
None					
Total Part-Time Positions	-	0	0	0	0
Total Positions		3	3	3	3
	=				

#### REPORT: BP033

#### BROOME COUNTY GOVERNMENT REVENUE AND APPROPRIATION SUMMARY BY DEPARTMENT AND DIVISION

# FUND: 1010 General Operating DEPT: 12000000 Legislative

DIV: 01 Legislative-Clerk

Account	2016 Actuals	2017 Budget	2017 YTD Actuals As of 08/30/17	2018 Budget Requested	2018 Budget Recommended
0000 Legislative					
0000006 Sale of Prop and Comp for Loss					
5000512 MINOR SALES OTHER	655	600	368	600	600
0000006 Sale of Prop and Comp for Loss Tot	<b>als</b> 655	600	368	600	600
0000007 Misc Interfund Revenues	15	<u>^</u>	<u>_</u>		
5000545 CREDIT CARD REBATES	15	0	2	0	0
0000007 Misc Interfund Revenues Totals	15	0	2	0	0
ev Total for Div: 1201	670	600	370	600	600
<b>0000010 Personnel Service</b> 6001000 SALARIES FULL-TIME 6001002 SALARIES TEMPORARY	165,555 0	172,118 2,500	102,286 0	167,139 0	167,139 0
0000010 Personnel Service Totals	165,555	174,618	102,286	167,139	167,139
0000040 Contractual Expenditures					
6004010 BOOKS AND SUBSCRIPTIONS	339	315	119	339	339
6004011 DUPLICATING AND PRINTING RM SU	1,052	0	0	0	C
6004012 OFFICE SUPPLIES	1,197	2,257	1,605	1,800	1,800
6004100 POSTAGE AND FREIGHT	18	50	0	50	50
6004105 DUES AND MEMBERSHIPS	150	150	150	150	150
6004106 GENERAL OFFICE EXPENSES	1,538	1,750	0	1,500	1,50
6004131 PHOTOGRAPHIC EXPENSES	185	225	225	0	
6004137 ADVERTISING AND PROMOTION EXPE	885	1,200	426	1,200	1,20
6004162 EDUCATION AND TRAINING	710	1,000	450	1,000	1,00
6004196 COPYING MACHINE RENTALS	630	2,100	1,400	2,100	2,10

 6004573 OTHER FEES FOR SERVICES
 2,400
 3,000
 0
 2,500
 2,500

 0000040 Contractual Expenditures Totals
 9,504
 12,647
 4,575
 11,239
 11,239

400

600

200

600

600

0000041 Chargeback Expenses

6004541 STENOGRAPHIC SERVICES

#### REPORT: BP033

#### BROOME COUNTY GOVERNMENT REVENUE AND APPROPRIATION SUMMARY BY DEPARTMENT AND DIVISION

#### FUND: 1010 General Operating DEPT: 12000000 Legislative

DIV: 01 Legislative-Clerk

Account	2016 Actuals	2017 Budget	2017 YTD Actuals As of 08/30/17	2018 Budget Requested	2018 Budget Recommended
6004602 INSURANCE PREMIUM CHARGEBACK	150	150	74	165	165
0000041 Chargeback Expenses Totals	150	150	74	165	165
0000060 Principal on Indebtedness					
6006008 PRINCIPAL ON CAPITAL LEASE	1,181	0	0	0	0
0000060 Principal on Indebtedness Totals	1,181	0	0	0	0
0000070 Interest on Indebtedness					
6007005 INTEREST ON CAPITAL LEASE	289	0	0	0	0
0000070 Interest on Indebtedness Totals	289	0	0	0	0
0000080 Employee Benefits					
6008001 STATE RETIREMENT	30,969	30,609	17,866	30,118	30,118
6008002 SOCIAL SECURITY	12,248	13,358	7,495	12,786	12,786
6008004 WORKERS COMPENSATION	531	530	264	457	457
6008006 LIFE INSURANCE	45	60	30	45	45
6008007 HEALTH INSURANCE	21,392	16,461	15,350	29,851	29,851
6008009 RETIREE HEALTH INSURANCE	15,433	15,432	7,716	15,377	15,377
0000080 Employee Benefits Totals	80,618	76,450	48,721	88,634	88,634
p Total for Div: 1201	257,297	263,865	155,656	267,177	267,177
tal for Div: 12000000	-256,627	-263,265	-155,286	-266,577	-266,577

## Legislature Legislature

#### **Mission Statement**

The Broome County Legislature is the policy-making body and taxing authority of Broome County Government. The Legislature is comprised of 15 elected Legislators each representing a district. Through its power to legislate and approve appropriations, the County Legislature shapes the direction of Broome County Government. The Broome County Charter further defines the duties and powers of the Legislature.

#### **Description**

The county legislature is responsible for the adoption of all local legislation and the levy of property taxes to fund county governmental operations. Other specific powers include the power to make appropriations, incur indebtedness, and adopt an annual budget; to create, alter, combine or abolish positions (job titles) except those units headed by elected officials; to confirm appointments by the County Executive; to adopt the equalization rates for the City of Binghamton and the 16 towns within the County; and to award all contracts for professional services exceeding \$15,000.

The Chair of the Legislature presides at meetings of the county legislature and appoints all standing and ad hoc committees. The Chair is an ex-officio member of every committee. Additionally, the Chair is a member of the Board of Acquisition and Contract (BAC) and several advisory boards pursuant to the provisions of the Broome County Charter. The Chair of the Finance Committee, the Chair of the Public Works and Transportation Committee and the Chair of the Legislature are all members of the Capital Project Advisory Committee.

The Legislative Assistants provide research and support to the Chair, the Committees, and Legislators and facilitates activities and initiatives of the Legislature.

## 2018 Objectives

- Carefully scrutinize all County spending with the specific goal of controlling property taxes.
- Work to create an atmosphere that will promote economic development within the County and region to enhance the County's tax base and employment opportunities.
- Review County Departments and services to determine where administration and other functions can be consolidated.
- Consider all possible opportunities for the most efficient delivery of services, including sharing of resources and services with municipalities.
- Work to improve the quality of life for residents of Broome County.

## 2018 Budget Highlights

In the 2018 budget the Legislature has restricted expenses wherever possible.

Legislature 12020001			- /- /- /- /-		
Board			7/5/2017		
		2016	Current	2018	2018
Title of Position	Grade/Unit	<u>Actuals</u>	<u>Authorized</u>	<b>Requested</b>	<u>Recommended</u>
Full-Time Positions					
Legislative Assistant	23 Admin	0	2	2	2
Legislative Assistant	22 Admin	1	0	0	0
Total Full-Time Positions	S	1	2	2	2
Part-Time Positions					
Chairman*/County Legislator	Elected	1	1	1	1
County Legislator	Elected	14	14	14	14
Total Part-Time Positions	S	15	15	15	15
Total Positions		16	17	17	17

\* Elected by peers

#### REPORT: BP033

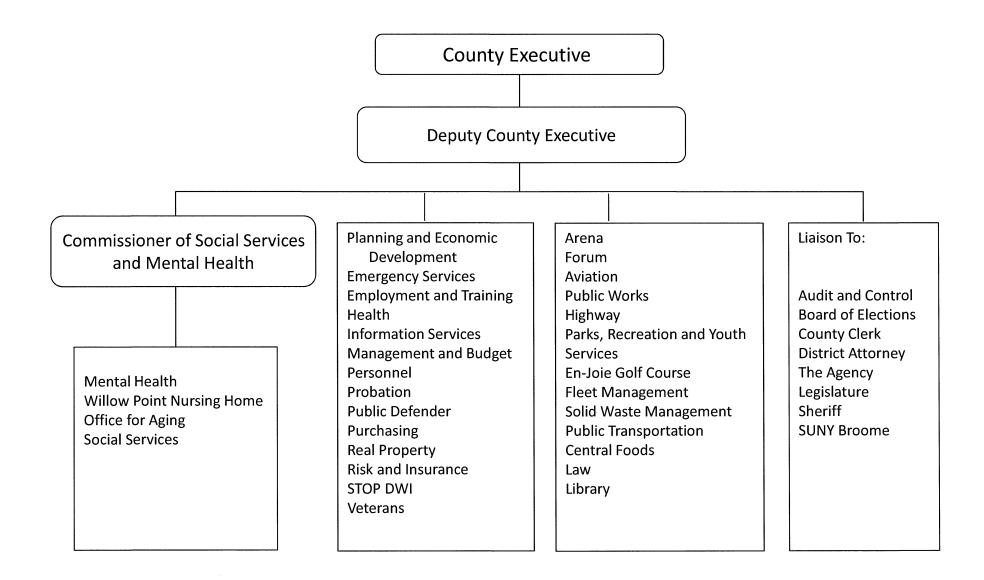
#### BROOME COUNTY GOVERNMENT REVENUE AND APPROPRIATION SUMMARY BY DEPARTMENT AND DIVISION

#### FUND: 1010 General Operating DEPT: 12000000 Legislative

#### DIV: 02 Legislative-Legislature

Account	2016 Actuals	2017 Budget	2017 YTD Actuals As of 08/30/17	2018 Budget Requested	2018 Budget Recommended
0000010 Personnel Service					
6001000 SALARIES FULL-TIME	54,383	113,026	61,109	117,285	117,285
6001001 SALARIES PART-TIME	193,355	195,000	120,000	195,000	195,000
0000010 Personnel Service Totals	247,738	308,026	181,109	312,285	312,285
0000040 Contractual Expenditures					
6004161 TRAVEL HOTEL AND MEALS	0	600	0	600	600
6004162 EDUCATION AND TRAINING	130	600	0	600	600
6004538 LEGAL CHARGES AND FEES	0	50,000	0	50,000	50,000
0000040 Contractual Expenditures Totals	130	51,200	0	51,200	51,200
0000041 Chargeback Expenses					
6004602 INSURANCE PREMIUM CHARGEBACK	449	449	225	490	490
0000041 Chargeback Expenses Totals	449	449	225	490	490
0000080 Employee Benefits					
6008001 STATE RETIREMENT	32,222	41,804	24,553	44,954	44,954
6008002 SOCIAL SECURITY	17,372	23,560	12,517	23,890	23,890
6008004 WORKERS COMPENSATION	1,593	1,589	796	1,371	1,371
6008006 LIFE INSURANCE	222	255	158	255	255
6008007 HEALTH INSURANCE 6008009 RETIREE HEALTH INSURANCE	50,180 93,867	60,422 92,548	43,843 46,933	73,373 96,002	73,373 96,002
0000080 Employee Benefits Totals	195,456	220,178	128,800	239,845	239,845
Total for Div: 1202	443,773	579,853	310,134	603,820	603,820
al for Div: 12000000	-443,773	-579,853	-310,134	-603,820	-603,820
al for Dept: 12000000	-700,400	-843,118	-465,420	-870,397	-870,397

# County Executive



#### **County Executive**

#### **Mission Statement**

To efficiently and effectively manage the operations and capital, operating and grant budgets of all county departments and to provide residents with quality services creating a high quality of life in a cost effective manner.

#### **Description**

The office and duties of the County Executive are established by Article III, Sections 301-312 of the Broome County Charter adopted November 1968. The County Executive is the Chief Executive Officer and administrative head of Broome County government. The County Executive is an elected position serving a four-year term.

The County Executive oversees all County departments. He is also responsible for communicating information regarding county services, programs, activities, and public policy to county employees, the public, and local, state and federal elected officials.

The County Executive is responsible for implementing local laws and resolutions as defined in the Broome County Charter and Code. The County Executive supervises and directs the internal organization and administration of all department and other administrative units. In addition, the County Executive appoints members to various county boards and commissions.

#### 2018 Objectives

To work closely with all levels of government, internal departments and community partners to meet challenges posed by current economic conditions. The Executive's Office will strive to maintain the quality services that residents deserve. All services will continue to be constantly evaluated to ensure they are provided in the most cost effective manner. The administration and department heads are tasked with doing more with less having as little impact to the public as possible.

- To enhance economic development, the Executive's Office will continue to contain property taxes by efficient operations within county government. These efforts will include, but are not limited to
  - Enforcement of strict guidelines and accountability for spending by all county departments.
  - Emphasis of increased efficiency of all departments improving performance and reducing expenses.
  - Monitoring all capital projects for completion and quality.
  - Ensuring current and planned projects fit within the current economic model and are sustainable in the near as well as foreseeable future.
  - Creating and promoting strategies to make the Greater Binghamton Area a viable place for investment.

## 2018 Budget Highlights

A Deputy County Executive position remains unfunded in the 2018 budget.

Executive 05000001			As of 7/5/2017		
		2016	Current	2018	2018
Title of Position	Grade/Unit	<u>Actuals</u>	<u>Authorized</u>	<u>Requested</u>	Recommended
Full-Time Positions					
County Executive	Elected	1	1	1	1
Deputy County Executive*	K Admin	2	2	2	2
Executive Asst. to the County Executive	22 Admin	2	2	2	2
Secretary to Deputy County Executive	14 Admin	1	1	1	1
Administrative Asst. to the County Executive	12 Admin	1	1	1	1
Total Full-Time Position	IS	7	7	7	7
<u>Part-Time Positions</u> None					
Total Part-Time Position	IS	0	0	0	0
Total Positions		7	7	7	7

\*One position unfunded since 2015

#### REPORT: BP032

#### BROOME COUNTY GOVERNMENT REVENUE AND APPROPRIATION SUMMARY BY DEPARTMENT

#### FUND: 1010 General Operating DEPT: 05000000 County Executive

Account	2016 Actuals	2017 Budget	2017 YTD Actuals As of 08/30/17	2018 Budget Requested	2018 Budget Recommended
0000002 Departmental Income					
5000332 INDIRECT COSTS CHARGEBACK	1,548,384	1,571,515	0	1,543,168	1,543,168
5000333 OTHER DEPARTMENTAL CHARGEBACK	0	3,907	0	3,907	3,90
5000340 Int Gov'tl Charges - Excess Bu	1,365,943	0	0	0	
0000002 Departmental Income Total	2,914,327	1,575,422	0	1,547,075	1,547,07
0000007 Misc Interfund Revenues					
5000545 CREDIT CARD REBATES	31	0	0	0	
0000007 Misc Interfund Revenues Total	31	0	0	0	
Totals for Dept: 05000000	2,914,358	1,575,422	0	1,547,075	1,547,07
0000010 Personnel Service 6001000 SALARIES FULL-TIME	373,640	364,141	241,453	362,395	362,39
	373,640 55,428	364,141 62,301	241,453 12,266	362,395 62,972	362,39 62,97
6001000 SALARIES FULL-TIME	•				62,97
6001000 SALARIES FULL-TIME 6001002 SALARIES TEMPORARY	55,428 429,068	62,301	12,266 	62,972 425,367	62,97 425,36
6001000 SALARIES FULL-TIME 6001002 SALARIES TEMPORARY 0000010 Personnel Service Totals	55,428	62,301 426,442 455	12,266 	62,972 425,367 450	62,97 
6001000 SALARIES FULL-TIME 6001002 SALARIES TEMPORARY 0000010 Personnel Service Totals 0000040 Contractual Expenditures	55, 428 429, 068 420 2, 479	62,301 426,442 455 2,000	12,266 	62,972 425,367 450 2,000	62,97 
6001000 SALARIES FULL-TIME 6001002 SALARIES TEMPORARY 0000010 Personnel Service Totals 0000040 Contractual Expenditures 6004010 BOOKS AND SUBSCRIPTIONS 6004012 OFFICE SUPPLIES 6004030 FOOD AND BEVERAGES	55,428 429,068 420 2,479 415	62,301 426,442 455 2,000 500	12,266 	62,972 425,367 450 2,000 400	62,97 
6001000 SALARIES FULL-TIME 6001002 SALARIES TEMPORARY 0000010 Personnel Service Totals 0000040 Contractual Expenditures 6004010 BOOKS AND SUBSCRIPTIONS 6004012 OFFICE SUPPLIES 6004030 FOOD AND BEVERAGES 6004073 SUBSCRIPTIONS	55,428 429,068 420 2,479 415 212	62,301 426,442 455 2,000 500 0	12,266 	62,972 425,367 450 2,000 400 0	62,97 425,36 45 2,00 40
6001000 SALARIES FULL-TIME 6001002 SALARIES TEMPORARY 0000010 Personnel Service Totals 0000040 Contractual Expenditures 6004010 BOOKS AND SUBSCRIPTIONS 6004012 OFFICE SUPPLIES 6004030 FOOD AND BEVERAGES 6004073 SUBSCRIPTIONS 6004100 POSTAGE AND FREIGHT	55,428 429,068 420 2,479 415 212 0	62,301 426,442 455 2,000 500 0 50	12,266 253,719 17 131 107 348 0	62,972 425,367 450 2,000 400 0 50	62,97 425,36 45 2,00 40
6001000 SALARIES FULL-TIME 6001002 SALARIES TEMPORARY 0000010 Personnel Service Totals 0000040 Contractual Expenditures 6004010 BOOKS AND SUBSCRIPTIONS 6004012 OFFICE SUPPLIES 6004013 FOOD AND BEVERAGES 6004073 SUBSCRIPTIONS 6004100 POSTAGE AND FREIGHT 6004106 GENERAL OFFICE EXPENSES	55,428 429,068 420 2,479 415 212 0 256	62,301 426,442 455 2,000 500 0 500 0	12,266 253,719 17 131 107 348 0 0	62,972 425,367 450 2,000 400 0 50 0	62,97 425,36 45 2,00 40
6001000 SALARIES FULL-TIME 6001002 SALARIES TEMPORARY 0000010 Personnel Service Totals 0000040 Contractual Expenditures 6004010 BOOKS AND SUBSCRIPTIONS 6004012 OFFICE SUPPLIES 6004013 FOD AND BEVERAGES 6004073 SUBSCRIPTIONS 6004100 POSTAGE AND FREIGHT 6004106 GENERAL OFFICE EXPENSES 6004137 ADVERTISING AND PROMOTION EXPE	55,428 429,068 420 2,479 415 212 0 256 548	62,301 426,442 455 2,000 500 0 500 0 200	12,266 253,719 17 131 107 348 0 0 112	62,972 425,367 450 2,000 400 0 50 0 200	62,9 425,30 425,00 40 40
6001000 SALARIES FULL-TIME 6001002 SALARIES TEMPORARY 0000010 Personnel Service Totals 0000040 Contractual Expenditures 6004010 BOOKS AND SUBSCRIPTIONS 6004012 OFFICE SUPPLIES 6004030 FOOD AND BEVERAGES 6004030 FOOD AND BEVERAGES 6004100 POSTAGE AND FREIGHT 6004106 GENERAL OFFICE EXPENSES 6004137 ADVERTISING AND PROMOTION EXPE 6004160 MILEAGE AND PARKING-LOCAL	55,428 429,068 420 2,479 415 212 0 256 548 446	62,301 426,442 455 2,000 500 0 500 0 200 600	12,266 253,719 17 131 107 348 0 0 112 0	62,972 425,367 425,367 2,000 400 0 50 0 200 400	62,9 425,30 425,00 40 20 40 40 40
6001000 SALARIES FULL-TIME 6001002 SALARIES TEMPORARY 0000010 Personnel Service Totals 0000040 Contractual Expenditures 6004010 BOOKS AND SUBSCRIPTIONS 6004012 OFFICE SUPPLIES 6004030 FOOD AND BEVERAGES 6004073 SUBSCRIPTIONS 6004100 POSTAGE AND FREIGHT 6004106 GENERAL OFFICE EXPENSES 6004137 ADVERTISING AND PROMOTION EXPE 6004160 MILEAGE AND PARKING-LOCAL 6004161 TRAVEL HOTEL AND MEALS	55,428 429,068 420 2,479 415 212 0 256 548 446 968	62,301 426,442 455 2,000 500 0 200 600 2,000	12,266 253,719 17 131 107 348 0 0 112 0 0 0	62,972 425,367 425,367 2,000 400 0 50 0 200 400 1,425	62,9 425,30 425,00 40 20 40 40 40 40 40 40 40 40 40 40 40 40 40
6001000 SALARIES FULL-TIME 6001002 SALARIES TEMPORARY 0000010 Personnel Service Totals 0000040 Contractual Expenditures 6004010 BOOKS AND SUBSCRIPTIONS 6004012 OFFICE SUPPLIES 6004030 FOOD AND BEVERAGES 6004030 FOOD AND BEVERAGES 6004100 POSTAGE AND FREIGHT 6004106 GENERAL OFFICE EXPENSES 6004137 ADVERTISING AND PROMOTION EXPE 6004160 MILEAGE AND PARKING-LOCAL 6004161 TRAVEL HOTEL AND MEALS 6004162 EDUCATION AND TRAINING	55,428 429,068 420 2,479 415 212 0 256 548 446 968 0	62,301 426,442 455 2,000 500 0 500 0 200 600 2,000 400	12,266 253,719 17 131 107 348 0 0 112 0 0 0 0 0 0 0 0 0 0 0 0 0	62,972 425,367 425,367 2,000 400 0 50 0 200 400 1,425 400	62,9 425,30 425,00 40 40 40 40 41,42 40
6001000 SALARIES FULL-TIME 6001002 SALARIES TEMPORARY 0000010 Personnel Service Totals 0000040 Contractual Expenditures 6004010 BOOKS AND SUBSCRIPTIONS 6004012 OFFICE SUPPLIES 6004030 FOOD AND BEVERAGES 6004073 SUBSCRIPTIONS 6004100 POSTAGE AND FREIGHT 6004106 GENERAL OFFICE EXPENSES 6004137 ADVERTISING AND PROMOTION EXPE 6004160 MILEAGE AND PARKING-LOCAL 6004161 TRAVEL HOTEL AND MEALS	55,428 429,068 420 2,479 415 212 0 256 548 446 968	62,301 426,442 455 2,000 500 0 200 600 2,000	12,266 253,719 17 131 107 348 0 0 112 0 0 0	62,972 425,367 425,367 2,000 400 0 50 0 200 400 1,425	62,9 425,30 425,00 40 20 40 40 40 40 40 40 40 40 40 40 40 40 40

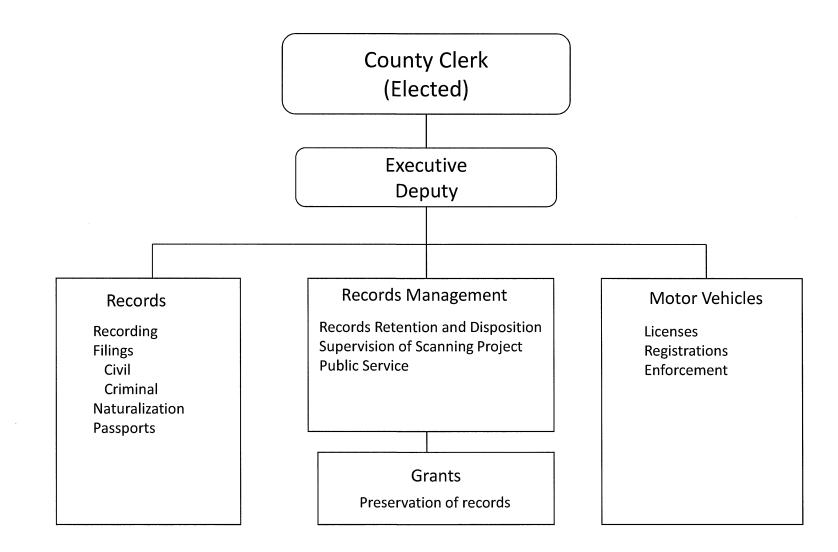
#### REPORT: BP032

#### BROOME COUNTY GOVERNMENT REVENUE AND APPROPRIATION SUMMARY BY DEPARTMENT

#### FUND: 1010 General Operating DEPT: 05000000 County Executive

Account	2016 Actuals	2017 Budget	2017 YTD Actuals As of 08/30/17	2018 Budget Requested	2018 Budget Recommended
0000041 Chargeback Expenses 6004602 INSURANCE PREMIUM CHARGEBACK	352	355	178	392	392
0000041 Chargeback Expenses Totals	352	355	178	392	392
0000060 Principal on Indebtedness					
6006008 PRINCIPAL ON CAPITAL LEASE	1,733	0	0	0	0
0000060 Principal on Indebtedness Totals	1,733	0	0	0	0
0000070 Interest on Indebtedness					
6007005 INTEREST ON CAPITAL LEASE	379	0	0	0	0
0000070 Interest on Indebtedness Totals	379	0	0	0	0
0000080 Employee Benefits					
6008001 STATE RETIREMENT	62,649	62,873	33,119	60,651	60,651
6008002 SOCIAL SECURITY	31,338	32,623	18,840	32,541	32,541
6008004 WORKERS COMPENSATION	2,189	2,159	1,080	1,617	1,617
6008006 LIFE INSURANCE	101	105	71	105	105
6008007 HEALTH INSURANCE	55,002	55,116	22,414	51,967	51,967
6008009 RETIREE HEALTH INSURANCE	94,483	83,875	54,059	111,739	111,739
0000080 Employee Benefits Totals	245,762	236,751	129,583	258,620	258,620
o Totals for Dept: 05000000	684,211	672,853	385,952	692,804	692,804
tal for Dept: 05000000	2,230,147	902,569	-385,952	854,271	854,271

# County Clerk



#### County Clerk Records

#### **Mission Statement**

The County Clerk Office provides services for the efficient filing and recording of documents as required by the constitution and laws of New York State. Organizational mandates are frequently reviewed for relevance, revision or deletion as appropriate according to NYS statute.

The County Clerk Office is a multi-service government agency and acts as an agent for federal, state and local government.

#### **Description**

The County Clerk is an elected position serving a four-year term. The Clerk is also the Chief Clerk of the Supreme Court and as such has the responsibility of filing both civil and criminal records. This office provides the necessary services for the efficient filing and recording of land record documents, lien filing, acceptance of passport applications and naturalization of citizens as required by the State of New York and the federal government and is one of the few in New York State offering records for sale over the internet. The office also collects significant operating revenues for other County departments; court fines for STOP-DWI, mortgage tax for the Office for Aging; and transfer tax for the Veterans Service Agency.

#### 2018 Objectives

Our major objective in 2018 is to continue our program of scanning court records with the goal of making them available online within the same search program used for deeds and mortgages. We will continue to promote increased usage of the e-filing program for certain types of court actions and we will continue to use and promote e-recording for deeds and mortgages.

#### 2018 Budget Highlights

- > The office revenues will continue to exceed expenses.
- The office will continue to work with the New York State Unified Court system to integrate our respective e-filing systems into a seamless unit.
- The office will work with the Office of Court Administration and the local Bar Association to continue the implementation of mandatory e-filing of civil actions.
- The office will explore expansion of the e-recording of deeds and mortgages.
- Our office will continue to work with our Records Management division to reduce and eventually eliminate the filing of certain types of paper records as we move toward complete electronic data storage.
- Continue to provide accurate, efficient services to stakeholders: (local governments, the public, legal/courts, and other departments).

# County Clerk/Records 04010001

			As of		
			7/7/2017		
		2016	Current	2018	2018
<u>Title of Position</u>	Grade/Unit	<u>Actuals</u>	<u>Authorized</u>	<b>Requested</b>	<u>Recommended</u>
Full-Time Positions					
County Clerk	Elected	1	1	1	1
Executive Deputy County Clerk	C Admin	1	1	1	1
Deputy County Clerk	17 Admin	3	3	3	3
Secretary to the County Clerk	14 Admin	1	1	1	1
Senior Index Clerk	9 CSEA	2	2	2	2
Index Clerk	8 CSEA	4	4	4	4
Total Full-Time Position	ons	12	12	12	12
Part-Time Positions					
None	-				-
Total Part-Time Positions		0	0	0	0
Total Positions	-	12	12	12	12

#### REPORT: BP033

#### BROOME COUNTY GOVERNMENT REVENUE AND APPROPRIATION SUMMARY BY DEPARTMENT AND DIVISION

#### FUND: 1010 General Operating DEPT: 04000000 County Clerk DIV: 01 County Clerk- Records

Account	2016 Actuals	2017 Budget	2017 YTD Actuals As of 08/30/17	2018 Budget Requested	2018 Budget Recommended
04000000 County Clerk					
0000002 Departmental Income					
5000104 CLERK FEES	1,149,882	1,132,500	784,456	1,175,498	1,175,498
5000105 XEROX MACHINE	3,961	4,500	1,980	3,000	3,000
5000106 MORTGAGE TAX	400,268	396,711	231,429	380,045	380,045
5000107 MOTOR VEHICLE	74,249	0	0	0	0
5000220 REMOTE ACCESS CHARGE	65,182	62,000	39,745	65,000	65,000
5000426 MISCELLANEOUS	6,542	4,500	2,796	4,623	4,623
0000002 Departmental Income Totals	1,700,084	1,600,211	1,060,406	1,628,166	1,628,166
0000003 Use of Money					
5000451 INTEREST AND EARNINGS	148	150	103	145	145
5000451 INTEREST AND EARNINGS	140	150	105	145	145
0000003 Use of Money Totals	148	150	103	145	145
0000006 Sale of Prop and Comp for Loss 5000518 SALE OF EQUIPMENT 0000006 Sale of Prop and Comp for Loss T	14 otals 14	0	0 0	0	0
0000007 Misc Interfund Revenues 5000545 CREDIT CARD REBATES	74	0	87	0	0
0000007 Misc Interfund Revenues Totals	74	0	87	0	0
Rev Total for Div: 0401	1,700,320	1,600,361	1,060,596	1,628,311	1,628,311
Rev local for biv. 0401	1,700,520	1,000,001	2,000,000	_,,	_,,
0000010 Personnel Service 6001000 SALARIES FULL-TIME	537,116	549,168	336,451	544,491	544,491
COULOGO SALAKIES LOUT-LIME	557,110	545,100	550, 151	011,191	,
0000010 Personnel Service Totals	537,116	549,168	336,451	544,491	544,491
0000040 Contractual Expenditures					
6004010 BOOKS AND SUBSCRIPTIONS	144	275	16	275	275

### BROOME COUNTY GOVERNMENT REVENUE AND APPROPRIATION SUMMARY BY DEPARTMENT AND DIVISION

### FUND: 1010 General Operating DEPT: 04000000 County Clerk DIV: 01 County Clerk- Records

Account	2016 Actuals	2017 Budget	2017 YTD Actuals As of 08/30/17	2018 Budget Requested	2018 Budget Recommended
6004012 OFFICE SUPPLIES	4,394	8,460	4,155	7,500	5,500
6004030 FOOD AND BEVERAGES	206	300	98	300	300
6004041 PHOTOGRAPHIC SUPPLIES	200	2,005	445	594	594
6004056 COMPUTER EQUIPMENT (NON CAPITAL	347	2,005	0	400	400
6004000 POSTAGE AND FREIGHT	544	675	268	400 675	400
6004100 POSTAGE AND FREIGHT 6004105 DUES AND MEMBERSHIPS	534	595	200	595	675 595
6004103 DULS AND MEMBERSHIPS 6004117 BUILDING AND GROUNDS EXPENSES	0	250	594	250	250
6004117 BUILDING AND GROUNDS EXPENSES 6004138 OTHER OPERATIONAL EXPENSES	0	250	0	250	
					0
6004160 MILEAGE AND PARKING-LOCAL	12	100	0	50	50
6004161 TRAVEL HOTEL AND MEALS	777	1,000	540	1,200	1,000
6004196 COPYING MACHINE RENTALS	607	3,900	2,600	3,894	3,894
0000040 Contractual Expenditures Totals	7,790	39,212	8,716	15,733	13,533
0000041 Chargeback Expenses					
6004602 INSURANCE PREMIUM CHARGEBACK	966	966	483	1,045	1,045
6004604 DPW SECURITY CHARGEBACKS	0	10,935	0	13,200	13,200
0000041 Chargeback Expenses Totals	966	11,901	483	14,245	14,245
0000060 Principal on Indebtedness					
6006008 PRINCIPAL ON CAPITAL LEASE	3,110	0	0	0	0
0000060 Principal on Indebtedness Totals	3,110	0	0	0	0
0000070 Interest on Indebtedness					
6007005 INTEREST ON CAPITAL LEASE	423	0	0	0	0
0000070 Interest on Indebtedness Totals	423	0	0	0	0
0000080 Employee Benefits					
6008001 STATE RETIREMENT	84,610	83,130	49,063	85,161	85,161
6008002 SOCIAL SECURITY	38,811	42,011	24,453	41,654	41,654
6008004 WORKERS COMPENSATION	19,657	22,530	11,265	23,220	23,220
6008006 LIFE INSURANCE	178	180	119	180	180
6008007 HEALTH INSURANCE	80,743	85,966	49,232	73,706	73,706
6008009 RETIREE HEALTH INSURANCE	119,472	125,514	62,798	166,052	166,052
6008010 DISABILITY INSURANCE	431	523	322	528	528
6008013 HEALTH INS - RETIRE INCENTIVE	6,379	0	0	0	020

#### BROOME COUNTY GOVERNMENT REVENUE AND APPROPRIATION SUMMARY BY DEPARTMENT AND DIVISION

### FUND: 1010 General Operating DEPT: 04000000 County Clerk DIV: 01 County Clerk- Records

	2016	2017	2017 YTD Actuals	2018 Budget	2018 Budget
Account	Actuals	Budget	As of 08/30/17	Requested	Recommended
0000080 Employee Benefits Totals	350,281	359,854	197,252	390,501	390,501
Exp Total for Div: 0401	899,686	960,135	542,902	964,970	962,770
Total for Div: 04000000	800,634	640,226	517,694	663,341	665,541

County Clerk Motor Vehicles

### **Mission Statement**

The Broome County Department of Motor Vehicles is a multi-service agency committed to acting as a liaison in fulfilling the legal responsibilities of New York State Department of Motor Vehicles and the Federal government, while serving the residents of Broome County in a courteous and timely manner.

### Description

In 2018, the Department of Motor Vehicles will serve the public at two main offices

81 Chenango Street, Binghamton

137 Washington Avenue, Endicott

Our mobile offices in Conklin, Harpursville, Whitney Point and Windsor will remain open.

These offices may be asked to process as many as 700 customers a day, occasionally more!

### 2018 Objectives

Utilize our website more than in the past to educate the public and disseminate information concerning a variety of inquiries.

Serve the public in a courteous and timely manner. With regulations changing continually, we are always working to keep staff up to date

on state and federal regulations to provide consistent and accurate information to the public.

Educate the public on the Enhanced Driver License/Non-Driver ID option.

### 2018 Budget Highlights

- Staff will rotate between offices to enhance coverage and consistency.
- Saturday service will be provided in response to strong local demand.
- Competition from the New York State Department of Motor Vehicles via internet transactions continues to erode our revenue stream without a greater sharing of revenues occurs.
- Work with the New York State Association of County Clerks seeking to pass legislation which would increase our revenue retention allowed by the State of New York.

## County Clerk/Motor Vehicles 04020001

			As of		
		2016	7/7/2017 Current	2018	2018
Title of Position	<u>Grade/Unit</u>	Actuals	Authorized	Requested	Recommended
Full-Time Positions					
Principal Motor Vehicle Clerk	11 CSEA	1	1	1	1
Senior Motor Vehicle Clerk	9 CSEA	3	3	3	3
Motor Vehicle Clerk	8 CSEA	8	8	8	8
Total Full-Time Positio	ns	12	12	12	12
Part-Time Positions					
Motor Vehicle Clerk	8 CSEA	7	7	7	7
Total Part-Time Positio	ns	7	7	7	7
Total Positions	-	19	19	19	19

#### BROOME COUNTY GOVERNMENT REVENUE AND APPROPRIATION SUMMARY BY DEPARTMENT AND DIVISION

#### FUND: 1010 General Operating DEPT: 04000000 County Clerk DIV: 02 County Clerk - Motor Vehicles

2017 2018 2018 2016 2017 YTD Actuals Budget Budget Account Actuals Budget As of 08/30/17 Requested Recommended 0000002 Departmental Income 5000107 MOTOR VEHICLE 2,042,292 2,250,000 1,351,802 2,231,804 2,231,804 5000108 COLLECTION OF SALES TAX 8,365 14,615 15,100 15,100 15,100 0000002 Departmental Income Totals 2,056,907 2,265,100 1.360.167 2,246,904 2,246,904 0000003 Use of Money 5000451 INTEREST AND EARNINGS 64 60 33 60 60 0000003 Use of Money Totals 64 60 33 60 60 Rev Total for Div: 0402 2,056,971 2,265,160 1,360,200 2,246,964 2,246,964 0000010 Personnel Service 6001000 SALARIES FULL-TIME 418,506 428,013 253,438 436,508 436,508 103,423 6001001 SALARIES PART-TIME 100,100 62,827 100,272 100,272 6001003 SALARIES OVERTIME 5,904 7,285 7,190 7,190 4,310 0000010 Personnel Service Totals 527,833 535,398 320,575 543,970 543,970 0000040 Contractual Expenditures 773 772 773 772 772 6004010 BOOKS AND SUBSCRIPTIONS 2,060 6004012 OFFICE SUPPLIES 5,585 5,000 5,000 4,250 250 6004021 BLDG MAINTENANCE SUPPLIES 0 0 250 250 1,041 6004022 FUEL AND HEATING SUPPLIES 0 3,000 3,000 3,000 6004023 BLDG AND GROUNDS SUPPLIES 0 700 0 700 700 3,463 1.033 4,123 0 6004048 MISC OPERATIONAL SUPPLIES 0 876 6004106 GENERAL OFFICE EXPENSES 0 0 1,076 1,076 6004111 BUILDING AND LAND RENTAL 51,216 51,300 44,831 51,300 51,300 2,000 2,000 6004113 WATER AND SEWAGE CHARGES 0 0 0 6004115 ELECTRIC CURRENT 4,496 6,000 1,421 6,000 6,000 684 1,178 555 1,178 1,178 6004117 BUILDING AND GROUNDS EXPENSES 6004138 OTHER OPERATIONAL EXPENSES 0 620 185 3,620 3,620 260 250 0 250 250 6004160 MILEAGE AND PARKING-LOCAL 6004161 TRAVEL HOTEL AND MEALS 86 0 0 0 0 6004196 COPYING MACHINE RENTALS 577 0 577 0 0

#### BROOME COUNTY GOVERNMENT REVENUE AND APPROPRIATION SUMMARY BY DEPARTMENT AND DIVISION

### FUND: 1010 General Operating DEPT: 04000000 County Clerk

DIV: 02 County Clerk - Motor Vehicles

Account	2016 Actuals	2017 Budget	2017 YTD Actuals As of 08/30/17	2018 Budget Requested	2018 Budget Recommended
0000040 Contractual Expenditures Totals	67,140	70,979	55,566	75,146	74,396
0000041 Chargeback Expenses					
6004602 INSURANCE PREMIUM CHARGEBACK	872	869	435	949	949
6004604 DPW SECURITY CHARGEBACKS	21,853	10,936	10,935	13,200	13,200
6004615 GASOLINE CHARGEBACK	539	675	291	900	900
6004616 FLEET SERVICE CHARGEBACK	1,938	2,156	2,156	2,250	2,250
6004619 BUILDING SERVICE CHARGEBACK	17,190	35,000	13,583	37,975	37,975
0000041 Chargeback Expenses Totals	42,392	49,636	27,400	55,274	55,274
0000080 Employee Benefits					
6008001 STATE RETIREMENT	86,405	90,626	49,191	85,333	85,333
6008002 SOCIAL SECURITY	38,294	40,444	23,199	41,613	41,613
6008004 WORKERS COMPENSATION	5,842	6,631	3,166	5,994	5,994
6008006 LIFE INSURANCE	199	195	129	195	195
6008007 HEALTH INSURANCE	100,469	100,771	60,537	100,297	100,297
6008009 RETIREE HEALTH INSURANCE	117,654	132,781	61,318	120,150	120,150
6008010 DISABILITY INSURANCE	1,052	1,132	690	1,146	1,146
6008011 UNEMPLOYMENT INSURANCE	2,130	0	0	0	C
6008013 HEALTH INS - RETIRE INCENTIVE	5,884	0	0	0	C
0000080 Employee Benefits Totals	357,929	372,580	198,230	354,728	354,728
o Total for Div: 0402	995,294	1,028,593	601,771	1,029,118	1,028,368
tal for Div: 0400000	1,061,677	1,236,567	758,429	1,217,846	1,218,596

### County Clerk Records Management

### **Mission Statement**

To systematically effect the efficient administration of Broome County records in accordance with relevant regulations, by carefully balancing value, use, security, and cost.

### Description

The Records Management Division provides practical guidance and expertise to departments in the following capacities

- Determine retention and disposition of records.
- Review of requests for records storage.
- Coordinate all scanning projects for each department's records in the storage facility.
- Ensure compliance with New York State and Federal retention guidelines.

The Records Storage Facility is located at 1 N. Floral Ave, Binghamton. The Facility houses all inactive County records, (approximately 12,500 cubic feet), all original reels of microfilm and CD's, all Information Technology computer back-up, as well as some of the Records management office equipment.

The Records Management office is in the County office building in the County Clerk office. The Records Manager travels to the storage facility daily to retrieve and return county files as requested from various county departments. In addition to the physical storage of all County records, the Records Manager keeps a database with all records activity for all departments that use the storage facility. This technology allows us to locate and retrieve any document for each department as needed.

This database also keeps track of all retention schedules and allows us to pull hundreds of boxes each year that can legally be destroyed.

### 2018 Objectives

- Application for a 2018 Local Government Records Management Improvement Fund grant submitted through Information Technology for shared services of several Towns, the City of Binghamton and Broome County Assessors' services.
- Continue to work with Information Technology to implement a multi-year Capital Improvement Project to scan departmental records into an OnBase Document Management.

Once these records are scanned we will be able to have them legally shredded per the New York State Archives retention guidelines, eventually becoming a paperless system.

### 2018 Budget Highlights

- For 2018, the Records Management Division will continue to be responsible for the safe storage, retrieval and disposition of records per the New York State Archives Retention schedule.
- The Records Manager will continue to review and recommend the most efficient and effective ways to keep our records and will advise all departments during the year of 'best practices.'

## County Clerk/Records Center 04030001

		As of					
<u>Title of Position</u>	<u>Grade/Unit</u>	2016 <u>Actuals</u>	7/7/2017 Current <u>Authorized</u>	2018 <u>Requested</u>	2018 <u>Recommended</u>		
Full-Time Positions							
Records Management Officer	18 Admin	0	1	1	1		
Senior Records Clerk	9 CSEA	1	0	0	0		
Total Full-Time Position	ons	1	1	1	1		
Part-Time Positions None							
Total Part-Time Positions	-	0	0	0	0		
Total Positions	-	1	1	1	1		

#### BROOME COUNTY GOVERNMENT REVENUE AND APPROPRIATION SUMMARY BY DEPARTMENT AND DIVISION

### FUND: 1010 General Operating DEPT: 04000000 County Clerk

DIV: 03 County Clerk- Records Mgmt

Account	2016 Actuals	2017 Budget	2017 YTD Actuals As of 08/30/17	2018 Budget Requested	2018 Budget Recommended
0000010 Personnel Service					
6001000 SALARIES FULL-TIME	39,738	44,438	27,322	47,944	47,944
6001002 SALARIES TEMPORARY	0	0	0	8,987	8,987
0000010 Personnel Service Totals	39,738	44,438	27,322	56,931	56,931
0000040 Contractual Expenditures					
6004012 OFFICE SUPPLIES	56	300	45	300	300
6004020 DPW BLDG SERVICE SUPPLIES	199	0	0	0	0
6004022 FUEL AND HEATING SUPPLIES	7,035	15,000	5,390	11,500	11,500
6004023 BLDG AND GROUNDS SUPPLIES	0	100	0	100	100
6004106 GENERAL OFFICE EXPENSES	2,317	2,000	225	2,000	2,000
6004113 WATER AND SEWAGE CHARGES	381	300	223	300	300
6004115 ELECTRIC CURRENT	15,539	11,500	7,654	11,500	11,500
6004117 BUILDING AND GROUNDS EXPENSES	1,780	6,331	2,583	4,611	4,611
6004160 MILEAGE AND PARKING-LOCAL	330	500	244	500	500
6004161 TRAVEL HOTEL AND MEALS	0	0	20	500	500
6004193 HARDWARE MAINTENANCE	0 0	0	20	1,000	1,000
6004195 HARDWARE RENTAL	0	0	0	1,000	1,000
6004195 HARDWARE RENTALS	994	950	595	924	924
0000040 Contractual Expenditures Totals	28,631	36,981	16,979	34,255	34,255
0000041 Chargeback Expenses					
6004619 BUILDING SERVICE CHARGEBACK	0	10,000	1,231	2,544	2,544
0000041 Chargeback Expenses Totals	0	10,000	1,231	2,544	2,544
0000080 Employee Benefits					
6008001 STATE RETIREMENT	7,483	7,885	4,763	9,604	9,604
6008002 SOCIAL SECURITY	2,868	3,393	1,987	4,356	4,356
6008006 LIFE INSURANCE	15	15	10	15	15
6008007 HEALTH INSURANCE	6,351	6,097	3,811	6,075	6,075
6008009 RETIREE HEALTH INSURANCE	17,284	20,577	10,288	20,503	20,503
6008010 DISABILITY INSURANCE	81	0	0	0	0
6008013 HEALTH INS - RETIRE INCENTIVE	3,292	0	0	0	0

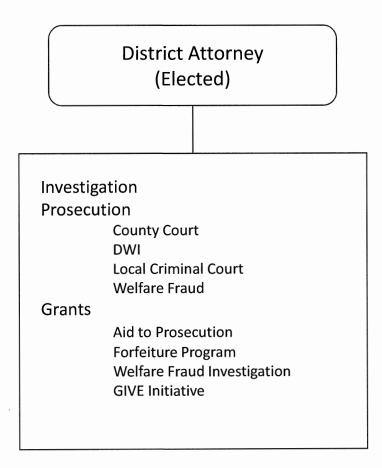
### BROOME COUNTY GOVERNMENT REVENUE AND APPROPRIATION SUMMARY BY DEPARTMENT AND DIVISION

### FUND: 1010 General Operating DEPT: 04000000 County Clerk

DIV: 03 County Clerk- Records Mgmt

Account	2016 Actuals	2017 Budget	2017 YTD Actuals As of 08/30/17	2018 Budget Requested	2018 Budget Recommended
Exp Total for Div: 0403	105,743	129,386	66,391	134,283	134,283
Total for Div: 04000000	-105,743	-129,386	-66,391	-134,283	-134,283
Total for Dept: 04000000	1,756,568	1,747,407	1,209,732	1,746,904	1,749,854

# District Attorney



### District Attorney Mission Statement

Make Broome County Safe Again.

### **Description**

The District Attorney's Office (DAO) has 23 Assistant District Attorney's (ADA's) that prosecute nearly 10,000 criminal, misdemeanor, and violation level offenses annually on behalf of the People of the State of New York and Broome County. The DAO also prosecutes more than 20,000 traffic tickets.

### 2018 Objectives

The DAO will continue to aggressively prosecute crime effectively and efficiently, while also using crime prevention and deterrent programs to reduce future crime.

The record rate of growth in the crime rate in Broome County slowed slightly from 2016 to 2017.

The DAO is currently prosecuting 1,400 felony cases, 4,300 misdemeanor cases, and 700 violation offenses with 22 ADAs.

The 4 full-time and 5 part-time police officers employed by the District Attorney as Investigators have aggressively been investigating criminal complaints which resulted in record number of arrests.

To restore law and order in Broome County, additional ADA's are needed to increase our effectiveness in prosecuting, punishing, deterring, and preventing crime. The aggressive prosecution of cases will continue to result in a reduction of crime.

### **Traffic Diversion Program**

The program generated \$1.2 million dollars in revenue in 2017 and a slight increase is expected for 2018.

This program funds grants that pay the salaries of two ADAs and three Investigators, two traffic diversion assistants, and a criminal law associate.

### **Drug Diversion Programs**

For those charged with a crime, we have increased the number of cases diverted to drug court which will prevent future crimes by helping addicts address their addiction issues and avoid jail and a criminal record.

For those not charged with a crime, we have helped addicts find longterm treatment through Operation SAFE which reduces crime and overdose deaths by getting addicts into treatment and off the street (where they commit crimes to pay for their addiction).

The First Step program provides parents access to free, confidential and reliable drug testing for their children for early detection of addictions.

### 2018 Budget Highlights

- Requested an ADAII to prosecute felony DWI cases.
- > Hire an ADAII to prosecute cases in town and village courts.
- > Hire a Secretary to handle cases in town and village courts.
- Hire ADAII and Legal Secretary to handle cases associated with Raise the Age legislation in family court (July 1-December 31).

District Attorney 06000001		2016	As of 7/5/2017 Current	2018	2018
<u>Title of Position</u>	<u>Grade/Unit</u>		Authorized	Requested	Recommended
Full-Time Positions					
District Attorney	Elected	1	1	1	1
Deputy District Attorney	AT-4	0	1	1	1
Senior Assistant District Attorney	AT-3	6	5	6	6
Assistant District Attorney II *	AT-2	5	5	7	6
Assistant District Attorney I	AT-1	4	4	4	4
Chief Investigator - DA	27 Admin	1	1	1	1
<b>Community Relations Director</b>	25 Admin	0	0	1	1
Administrative Assistant to the DA	22 Admin	1	1	0	0
Investigator - DA	22 Admin	3	3	3	3
Paralegal	15 Admin	1	0	0	0
Secretary to the DA**	14 Admin	1	2	4	4
Secretary	13 CSEA	3	3	3	3
Keyboard Specialist ***	8 CSEA	4	4	3	3
Total Full-Time Positio	ns	30	30	34	33
Part-Time Positions					
Investigator - DA	22 Admin	1	1	1	1
Total Part-Time Positio	ns	1	1	1	1
Total Positions		31	31	35	34

\* One position funded July 1, 2017 for Raise the Age

\*\* One position funded July 1, 2017 for Raise the Age \*\*\* One position abolished in 2018

#### BROOME COUNTY GOVERNMENT REVENUE AND APPROPRIATION SUMMARY BY DEPARTMENT

### FUND: 1010 General Operating DEPT: 06000000 District Attorney

Account	2016 Actuals	2017 Budget	2017 YTD Actuals As of 08/30/17	2018 Budget Requested	2018 Budget Recommended
0000002 Departmental Income					
5000245 FEE FOR TRAFFIC DIVERSION	100,000	100,000	0	100,000	100,000
5000333 OTHER DEPARTMENTAL CHARGEBACK	0	19,500	0	20,000	20,000
5000428 OTHER CHARGES	20,688	20,000	15,456	0	0
0000002 Departmental Income Total	120,688	139,500	15,456	120,000	120,000
0000007 Misc Interfund Revenues					
5000534 TRANSFER FROM INSURANCE RESERV	1,059	0	0	0	0
5000545 CREDIT CARD REBATES	118	0	94	0	0
5000546 Trust Account Inflows	1,601,011	0	0	0	0
0000007 Misc Interfund Revenues Total	1,602,188	0	94	0	0
0000008 State Aid					
5000801 DISTRICT ATTORNEY'S SALARY	72,189	72,189	0	72,189	72,189
5000808 OTHER STATE AID	0	0	0	68,311	68,311
0000008 State Aid Total	72,189	72,189	0	140,500	140,500
v Totals for Dept: 06000000	1,795,065	211,689	15,550	260,500	260,500
0000010 Personnel Service 6001000 SALARIES FULL-TIME	1,891,626	1,912,860	1,133,268	2,125,744	2,060,212
6001000 SALARIES FOLL-TIME 6001001 SALARIES PART-TIME	20,415	24,685	18,618	24,790	24,790
6001001 SALARIES FART-TIME 6001002 SALARIES TEMPORARY	6,224	24,000	10,010	0	0
6001009 OTHER PERSONNEL SERVICES	0	0	497	0	0
0000010 Personnel Service Totals	1,918,265	1,937,545	1,152,383	2,150,534	2,085,002
0000040 Contractual Expenditures					
6004010 BOOKS AND SUBSCRIPTIONS	22,124	28,000	19,148	23,000	23,000
6004012 OFFICE SUPPLIES	11,456	19,148	5,940	3,000	3,000
6004023 BLDG AND GROUNDS SUPPLIES	0	0	944	2,000	2,000
6004030 FOOD AND BEVERAGES	206	0	0	0	0

### 32

### BROOME COUNTY GOVERNMENT REVENUE AND APPROPRIATION SUMMARY BY DEPARTMENT

### FUND: 1010 General Operating DEPT: 06000000 District Attorney

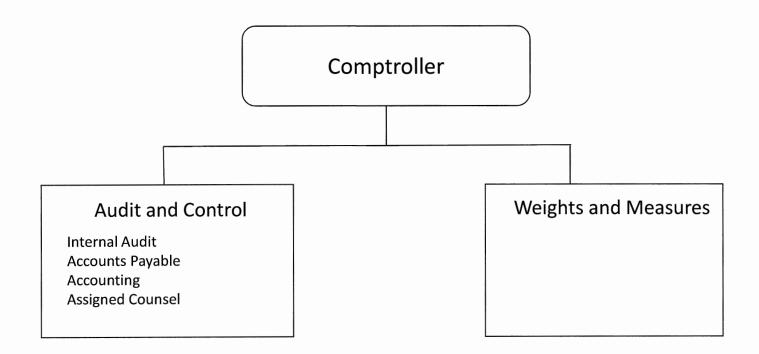
Account	2016 Actuals	2017 Budget	2017 YTD Actuals As of 08/30/17	2018 Budget Requested	2018 Budget Recommended
6004041 PHOTOGRAPHIC SUPPLIES	14	0	0	0	0
6004045 TRAINING AND EDUCATIONAL SUPPL	600	0	0	0	0
6004046 GAS OIL GREASE AND DIESEL FUEL	259	0	0	0	0
6004052 UNIFORMS	0	0	1,816	0	0
6004100 POSTAGE AND FREIGHT	1,020	1,500	848	1,500	1,500
6004105 DUES AND MEMBERSHIPS	1,875	2,275	2,335	3,500	3,500
6004106 GENERAL OFFICE EXPENSES	12,668	13,328	26,425	5,000	5,000
6004131 PHOTOGRAPHIC EXPENSES	109	1,200	1,744	1,200	1,200
6004136 OPERATIONAL EQUIPMENT REPAIRS	1,708	0	0	0	0
6004138 OTHER OPERATIONAL EXPENSES	971	0	0	0	0
6004139 Trust Account Outflows	956,856	0	0	0	0
6004160 MILEAGE AND PARKING-LOCAL	3,849	6,000	2,544	4,500	4,500
6004161 TRAVEL HOTEL AND MEALS	2,388	3,000	2,623	4,500	4,500
6004162 EDUCATION AND TRAINING	948	0	0	0	0
6004164 NON-EMPLOYEE TRAVEL HOTEL & ME	15,927	18,000	5,357	12,000	12,000
6004168 OTHER PERSONNEL EXPENSES	646	0	0	0	0
6004196 COPYING MACHINE RENTALS	4,533	7,300	12,140	21,000	21,000
6004200 PROPERTY LOSS	669	0	0	0	0
6004203 INSURANCE CLAIMS	390	0	0	0	0
6004402 LAB SERVICES	200	2,000	0	0	0
6004536 WITNESS EXPENSES	10,788	50,000	19,879	40,000	40,000
6004537 INVESTIGATIONS EXPENSES	2,648	5,000	6,016	15,000	15,000
6004541 STENOGRAPHIC SERVICES	83,333	75,000	37,714	60,000	60,000
6004542 SPECIAL PROSECUTOR EXPENSE	364,990	150,000	165,506	0	0
0000040 Contractual Expenditures Totals	1,501,175	381,751	310,979	196,200	196,200
0000041 Chargeback Expenses					
6004602 INSURANCE PREMIUM CHARGEBACK	32,166	38,262	19,131	5,159	5,159
6004615 GASOLINE CHARGEBACK	3,550	3,375	1,694	7,875	7,875
6004616 FLEET SERVICE CHARGEBACK	7,752	10,781	10,781	11,250	11,250
6004626 TRANSPORTATION SERVICES CHARGE	12,186	12,360	12,360	22,899	22,899
0000041 Chargeback Expenses Totals	55,654	64,778	43,966	47,183	47,183
0000060 Principal on Indebtedness					
6006008 PRINCIPAL ON CAPITAL LEASE	4,356	0	0	0	0
0000060 Principal on Indebtedness Totals	4,356	0	0	0	0

### BROOME COUNTY GOVERNMENT REVENUE AND APPROPRIATION SUMMARY BY DEPARTMENT

## FUND: 1010 General Operating DEPT: 06000000 District Attorney

Account	2016 Actuals	2017 Budget	2017 YTD Actuals As of 08/30/17	2018 Budget Requested	2018 Budget Recommended
0000070 Interest on Indebtedness					
6007005 INTEREST ON CAPITAL LEASE	159	0	0	0	0
0000070 Interest on Indebtedness Totals	159	0	0	0	0
0000080 Employee Benefits					
6008001 STATE RETIREMENT	300,710	292,931	162,982	305,398	298,373
6008002 SOCIAL SECURITY	136,655	144,202	84,355	162,620	157,607
6008004 WORKERS COMPENSATION	20,984	20,222	10,111	21,115	21,115
6008006 LIFE INSURANCE	438	450	295	495	480
6008007 HEALTH INSURANCE	264,466	270,670	145,715	286,495	276,936
6008009 RETIREE HEALTH INSURANCE	52,407	60,943	30,471	66,799	66,799
6008010 DISABILITY INSURANCE	505	609	348	528	528
6008011 UNEMPLOYMENT INSURANCE	14,707	0	3,279	0	0
6008013 HEALTH INS - RETIRE INCENTIVE	2,363	0	0	0	0
0000080 Employee Benefits Totals	793,235	790,027	437,556	843,450	821,838
0000090 Transfers					
6009002 TRANSFER TO GRANT FUND	266,061	438,503	252,504	510,299	510,299
0000090 Transfers Totals	266,061	438,503	252,504	510,299	510,299
o Totals for Dept: 06000000	4,538,905	3,612,604	2,197,388	3,747,666	3,660,522
p totals for Dept. Vovvvvv	-,000,000	5,012,004	2,197,300	5,141,000	5,000,522
tal for Dept: 06000000	-2,743,840	-3,400,915	-2,181,838	-3,487,166	-3,400,022

# Audit and Control



### Audit and Control Audit and Control

### **Mission Statement**

Provide professional internal auditing services to the County of Broome in accordance with applicable professional standards. Assist the organization in identifying and controlling business risks. To help insure county resources are used in an ethical, effective and efficient manner and that assets are adequately safeguarded. Insure that all county bank accounts are reconciled in a proper and timely manner. Provide the final review and approval of all disbursements of County funds, in a fair, efficient and expeditious manner. To administer and provide oversight relative to the disbursement of funds for the provision of indigent defense services in Broome County (except in cases where such services are provided directly by the Broome County Public Defender's Office).

### Description

The Audit and Control Division of the Department of Audit and Control performs audits of various programs, departments, agencies, reconciles all county bank accounts, pays all county bills, and administers the county assigned counsel program.

### 2018 Objectives

- Administer control self assessment process with county departments, contract agencies, and libraries.
- Provide instructional materials for departments in accounts payable and internal controls.
- Maintain compliance with continuing education and training standards promulgated by the Comptroller General of the United States.
- > Pay all instruments received within one cycle of receipt.
- Reconcile all bank accounts within 30 days of receipt of the bank statement.
- Use internal audit resources to assist the county in identifying and mitigating business risk.

Audit and Control 01010001			As of 7/5/2017		
		2016	Current	2018	2018
Title of Position	Grade/Unit	<u>Actuals</u>	Authorized	Requested	Recommended
Full-Time Positions					
Comptroller	J Admin	1	1	1	1
Secretary to the Comptroller	14 Admin	1	1	1	1
Internal Auditor/Trainee	21/19 CSEA	4	4	4	4
Accountant (County)	16 CSEA	1	1	1	1
Total Full-Time Position	S	7	7	7	7
Part-Time Positions					
Secretary	14 Admin	1	1	1	1
Total Part-Time Position	S	1	1	1	1
Total Positions		8	8	8	8

#### BROOME COUNTY GOVERNMENT REVENUE AND APPROPRIATION SUMMARY BY DEPARTMENT AND DIVISION

#### FUND: 1010 General Operating DEPT: 01000000 Audit and Control DIV: 01 Audit & Control

Account	2016 Actuals	2017 Budget	2017 YTD Actuals As of 08/30/17	2018 Budget Requested	2018 Budget Recommended
1000000 Audit and Control					
0000007 Misc Interfund Revenues					
5000545 CREDIT CARD REBATES	21	0	19	0	0
0000007 Misc Interfund Revenues Totals	21	0	19	0	0
Rev Total for Div: 0101	21	0	19	0	0
0000010 Personnel Service					
6001000 SALARIES FULL-TIME	417,244	440,471	267,974	453,990	453,990
6001000 SALARIES FOLL-TIME 6001001 SALARIES PART-TIME	33,275	33,735	19,975	433,990 33,735	433,990 33,735
	,	,		,	00,,00
0000010 Personnel Service Totals	450,519	474,206	287,949	487,725	487,725
0000040 Contractual Expenditures					
6004010 BOOKS AND SUBSCRIPTIONS	0	400	0	400	400
6004012 OFFICE SUPPLIES	1,832	1,200	259	1,200	1,200
6004073 SUBSCRIPTIONS	455	0	479	0	0
6004100 POSTAGE AND FREIGHT	0	60	0	60	60
6004105 DUES AND MEMBERSHIPS	1,570	790	2,389	790	790
6004160 MILEAGE AND PARKING-LOCAL	436	500	694	500	500
6004161 TRAVEL HOTEL AND MEALS	1,287	0	1,198	0	0
6004162 EDUCATION AND TRAINING	2,176	0	1,690	0	0
6004501 AUDIT FEES	162,950	185,000	156,000	185,000	185,000
6004539 COURT ASSIGNED ATTORNEY-PUBLIC	1,367,551	1,273,392	671,350	1,273,392	1,367,551
6004540 COURT ASSIGNED ATTORNEY-FAMILY	1,298,893	900,000	562,530	900,000	1,298,893
0000040 Contractual Expenditures Totals	2,837,150	2,361,342	1,396,589	2,361,342	2,854,394
0000041 Chargeback Expenses					
6004602 INSURANCE PREMIUM CHARGEBACK	143	143	72	164	164
0000041 Chargeback Expenses Totals	143	143	72	164	164
0000080 Employee Benefits					
6008001 STATE RETIREMENT	70,568	71,438	42,419	74,007	74,007

#### BROOME COUNTY GOVERNMENT REVENUE AND APPROPRIATION SUMMARY BY DEPARTMENT AND DIVISION

#### FUND: 1010 General Operating DEPT: 01000000 Audit and Control DIV: 01 Audit & Control

Account	2016 Actuals	2017 Budget	2017 YTD Actuals As of 08/30/17	2018 Budget Requested	2018 Budget Recommended
6008002 SOCIAL SECURITY	33,012	36,277	21,146	37,312	37,312
6008004 WORKERS COMPENSATION	2,334	3,129	1,565	2,899	2,899
6008006 LIFE INSURANCE	118	120	80	120	120
6008007 HEALTH INSURANCE	59,022	61,492	38,486	61,356	61,356
6008009 RETIREE HEALTH INSURANCE	58,683	58,907	29,342	58,432	58,432
6008010 DISABILITY INSURANCE	381	436	268	441	441
0000080 Employee Benefits Totals	224,118	231,799	133,306	234,567	234,567
p Total for Div: 0101	3,511,930	3,067,490	1,817,916	3,083,798	3,576,850
btal for Div: 01000000	-3,511,909	-3,067,490	-1,817,897	-3,083,798	-3,576,850

### Audit and Control Weights and Measures

### **Mission Statement**

To assure a fair and equitable marketplace for both the buyer and the seller by conducting annual inspections and testing of commercially used weighing and measuring devices. To enforce New York State Agriculture and Markets Law Article 16, the New York State Code of Rules and Regulations 1NYCRR – Parts 220 through 224, and apply the procedures set forth by the National Institute of Standards and Technology.

### **Description**

The Division of Weights and Measures inspects and tests the accuracy and proper operation of commercially used weighing and measuring devices, the accuracy of labeled-by-weight packed in store commodities, and the quality of gasoline and diesel fuel, in accordance with the requirements promulgated by the New York State Department of Agriculture and Markets – Bureau of Weights and Measures.

### 2018 Objectives

- > Continue participation in the State's octane testing program.
- Continue to investigate and resolve all complaints in a timely manner.
- > Perform annual safety training review.
- Insure that all inspections required by law are done on a timely basis.

Audit and Control 01020001 Weights and Measures			As of 7/7/2017		
<u>Title of Position</u>	Grade/Unit	2016 <u>Actuals</u>	Current <u>Authorized</u>	2018 <u>Requested</u>	2018 <u>Recommended</u>
Full-Time Positions					
Director of Weights & Measures	21 Admin	1	1	1	1
Weights & Measures Inspector	15 CSEA	1	1	1	1
Total Full-Time Position	S	2	2	2	2
<u>Part-Time Positions</u> None					
Total Part-Time Position	S	0	0	0	0
Total Positions		2	2	2	2

#### BROOME COUNTY GOVERNMENT REVENUE AND APPROPRIATION SUMMARY BY DEPARTMENT AND DIVISION

### FUND: 1010 General Operating DEPT: 01000000 Audit and Control DIV: 02 Weights & Measures

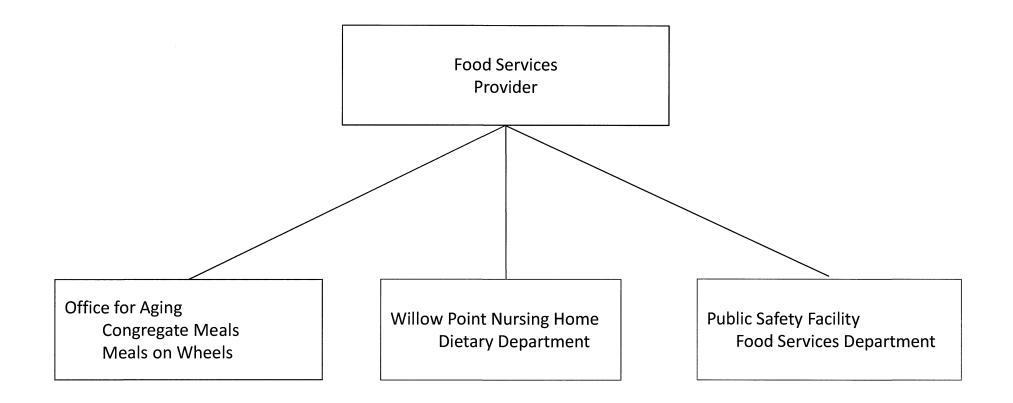
Account	2016 Actuals	2017 Budget	2017 YTD Actuals As of 08/30/17	2018 Budget Requested	2018 Budget Recommended
0000002 Departmental Income	52.460	55.000	00.405	55,000	55,000
5000118 FEES FOR SERVICES	53,460	55,000	28,406	55,000	55,000
0000002 Departmental Income Totals	53,460	55,000	28,406	55,000	55,000
ev Total for Div: 0102	53,460	55,000	28,406	55,000	55,000
0000010 Personnel Service					
6001000 SALARIES FULL-TIME	111,200	112,740	68,455	113,954	113,954
0000010 Personnel Service Totals	111,200	112,740	68,455	113,954	113,954
0000040 Contractual Expenditures					
6004012 OFFICE SUPPLIES	0	0	34	0	0
6004048 MISC OPERATIONAL SUPPLIES	487	900	703	900	900
6004052 UNIFORMS	0	500	0	500	350
6004054 SAFETY SUPPLIES	181	0	80	0	0 265
6004105 DUES AND MEMBERSHIPS	206	265	206 40	265 0	265
6004106 GENERAL OFFICE EXPENSES	-	0	-3,044	0	0
6004138 OTHER OPERATIONAL EXPENSES	-7,645 995	0	-3,044	0	0
6004161 TRAVEL HOTEL AND MEALS 6004162 EDUCATION AND TRAINING	483	0	19	0	0
0000040 Contractual Expenditures Totals	-5,293	1,665	-967	1,665	1,515
0000041 Chargeback Expenses					
6004602 INSURANCE PREMIUM CHARGEBACK	62	62	62	69	69
6004615 GASOLINE CHARGEBACK	1,094	1,575	495	1,575	1,575
6004616 FLEET SERVICE CHARGEBACK	3,876	4,313	4,312	4,500	4,500
0000041 Chargeback Expenses Totals	5,032	5,950	4,869	6,144	6,144
0000080 Employee Benefits					
6008001 STATE RETIREMENT	20,790	20,045	11,934	20,535	20,535
6008002 SOCIAL SECURITY	7,968	8,625	4,901	8,717	8,717

### BROOME COUNTY GOVERNMENT REVENUE AND APPROPRIATION SUMMARY BY DEPARTMENT AND DIVISION

### FUND: 1010 General Operating DEPT: 01000000 Audit and Control DIV: 02 Weights & Measures

Account	2016 Actuals	2017 Budget	2017 YTD Actuals As of 08/30/17	2018 Budget Requested	2018 Budget Recommended
6008006 LIFE INSURANCE	30	30	20	30	30
6008007 HEALTH INSURANCE	22,652	22,558	14,099	22,477	22,477
6008009 RETIREE HEALTH INSURANCE	32,923	32,923	16,461	32,804	32,804
6008010 DISABILITY INSURANCE	79	87	54	88	88
0000080 Employee Benefits Totals	84,442	84,268	47,469	84,651	84,651
p Total for Div: 0102	195,381	204,623	119,826	206,414	206,264
tal for Div: 01000000	-141,921	-149,623	-91,420	-151,414	-151,264
tal for Dept: 01000000	-3,653,830	-3,217,113	-1,909,317	-3,235,212	-3,728,114

# Central Food and Nutrition Services



### **Central Food and Nutrition Services**

### **Mission Statement**

Central Food and Nutrition Services accounts for a contract with a private vendor to provide food services for Office for Aging, Willow Point Nursing Home, and the Broome County Public Safety Facility. Other continuing expenses are included.

### 2018 Objectives

- Reduce costs and assure high level of user acceptance and satisfaction for the Office for Aging, Willow Point Nursing Home, and the Broome County Public Safety Facility.
- The Office for Aging will refine meals to reduce the amount of sodium in food provided and provide healthier food options in keeping with the changing needs and guidelines of the aging population.
- Willow Point Nursing Home administration and staff will meet the changing needs of the residents for meals, snacks, special functions and hydration status, and monitor the cost of these programs.
- The Sheriff Department Corrections administration and medical staff will meet the nutritional needs of the inmates within established guidelines.

### 2018 Budget Highlights

- Food services will be provided in conjunction with the vendor to maximize nutritional value within acceptable cost limits.
- A Food Services Director was transferred to the Willow Point Nursing Home Dietary Division.

Central Food and Nutrition Services 02010001			As of 7/5/2017		
		2016	Current	2018	2018
<u>Title of Position</u>	<u>Grade/Unit</u>	<u>Actuals</u>	<u>Authorized</u>	<u>Requested</u>	<u>Recommended</u>
Full-Time Positions					
Director of Central Food & Nutrition Services*	24 Admin	1	1	0	0
Food Service Director (40) **	20 BAPA	1	1	0	0
Total Full-Time Positions	5	2	2	0	0
Part-Time Positions None					
Total Part-Time Positions	5	0	0	0	0
Total Positions		2	2	0	0

\* One position abolished in 2018 \*\* Transferred to Willow Point Dietary 27050104

### BROOME COUNTY GOVERNMENT REVENUE AND APPROPRIATION SUMMARY BY DEPARTMENT

4,775,662 202,693 -200 4,978,155 85	5,333,562 0 0 5,333,562 100	2,762,145 0 0 2,762,145	5,303,871 0 0 5,303,871	5,303,871 0 0 5,303,871
202,693 -200 4,978,155 85	0 0 5,333,562	0 0 2,762,145	00	0
202,693 -200 4,978,155 85	0 0 5,333,562	0 0 2,762,145	00	0
4,978,155	5,333,562	2,762,145	5,303,871	
85				5,303,871
	100	37		
	100	37		
85		57	100	100
	100	37	100	100
3,482	0	46,801	0	0
al 3,482	0	46,801	0	0
699	0	0	0	0
110	0	0	0	0
39,380	0	0	0	0
30	0	0	0	0
	-	•	0	0
2	0	0	0	0
128,822	0	0	0	0
3,928	3,924	1,130	3,919	3,919
3,928	3,924	1,130	3,919	3,919
				5,307,890
	699 110 39,380 30 88,601 2 128,822 3,928	al       3,482       0         699       0         110       0         39,380       0         30       0         88,601       0         2       0         128,822       0         3,928       3,924         3,928       3,924	al       3,482       0       46,801         699       0       0         110       0       0         39,380       0       0         30       0       0         2       0       0         128,822       0       0         3,928       3,924       1,130         3,928       3,924       1,130	al       3,482       0       46,801       0         699       0       0       0       0         39,380       0       0       0       0         30       0       0       0       0         2       0       0       0       0         128,822       0       0       0       0         3,928       3,924       1,130       3,919         3,928       3,924       1,130       3,919

#### BROOME COUNTY GOVERNMENT REVENUE AND APPROPRIATION SUMMARY BY DEPARTMENT

Account	2016 Actuals	2017 Budget	2017 YTD Actuals As of 08/30/17	2018 Budget Requested	2018 Budget Recommended
0000010 Personnel Service					
6001000 SALARIES FULL-TIME	333,277	136,578	61,173	0	0
6001001 SALARIES PART-TIME	152,306	0	0	0	0
6001002 SALARIES TEMPORARY	26,281	0	0	0	0
6001003 SALARIES OVERTIME	5,638	0	0	0	0
6001009 OTHER PERSONNEL SERVICES	4,700	0	250	0	0
0000010 Personnel Service Totals	522,202	136,578	61,423	0	0
0000040 Contractual Expenditures					
6004012 OFFICE SUPPLIES	459	500	0	0	0
6004022 FUEL AND HEATING SUPPLIES	17,001	9,600	6,975	0	0
6004030 FOOD AND BEVERAGES	513,410	0	744	0	0
6004031 KITCHEN AND DINING ROOM SUPPLI	47,155	20,400	250	0	0
6004048 MISC OPERATIONAL SUPPLIES	15,697	13,000	3,212	0	0
6004054 SAFETY SUPPLIES	212	0	0	0	0
6004113 WATER AND SEWAGE CHARGES	2,337	1,980	777	0	0
6004115 ELECTRIC CURRENT	33,132	9,600	3,407	0	0
6004117 BUILDING AND GROUNDS EXPENSES	13,259	3,032	3,153	0	0
6004120 KITCHEN & DINING ROOM EXPENSES	30,132	12,001	3,343	0	0
6004138 OTHER OPERATIONAL EXPENSES	34	0	296	0	0
6004196 COPYING MACHINE RENTALS	413	0	0	0	0
6004200 PROPERTY LOSS	110	0	0	0	0
6004255 CONTRACTED SERVICES	3,188,020	4,642,400	2,678,988	4,932,446	4,932,446
6004504 OTHER FINANCIAL SERVICES	412	344	104	310	310
6004591 CASH SHORT AND OVER	12	0	0	0	0
0000040 Contractual Expenditures Totals	3,861,795	4,712,857	2,701,249	4,932,756	4,932,756
0000041 Chargeback Expenses					
6004601 INDIRECT COSTS	29,534	103,730	0	81,765	81,765
6004602 INSURANCE PREMIUM CHARGEBACK	6,990	7,887	3,944	5,223	5,223
6004609 DATA PROCESSING CHARGEBACKS	671	0	0	0	0
6004614 OTHER CHARGEBACK EXPENSES	105	188	0	0	0
6004615 GASOLINE CHARGEBACK	5,747	0	0	0	0
6004616 FLEET SERVICE CHARGEBACK	8,646	0	0	0	0
6004619 BUILDING SERVICE CHARGEBACK	27,648	0	0	0	0
6004634 Indirect Costs - Excess of Bud	88,601	0	0	0	0
0000041 Chargeback Expenses Totals	167,942	111,805	3,944	86,988	86,988

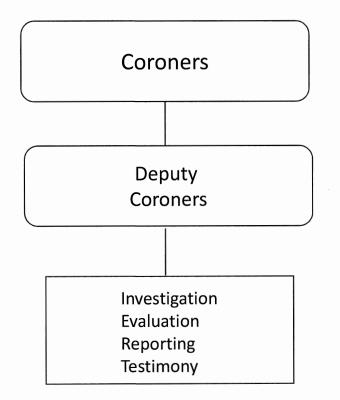
### BROOME COUNTY GOVERNMENT REVENUE AND APPROPRIATION SUMMARY BY DEPARTMENT

Account	2016 Actuals	2017 Budget	2017 YTD Actuals As of 08/30/17	2018 Budget Requested	2018 Budget Recommended
0000042 Depreciation					
6004801 DEPRECIATION - BUILDINGS	64,964	0	-5,414	0	0
6004803 DEPRECIATION - IMPROV O/T BLDG	22,286	0	-1,857	0	0
6004805 DEPRECIATION - MACHINERY & EQU	1,725	0	-181	0	0
0000042 Depreciation Totals	88,975	0	-7,452	0	0
0000060 Principal on Indebtedness					
6006000 PRINCIPAL ON SERIAL BONDS	0	46,521	0	31,633	31,633
0000060 Principal on Indebtedness Totals	0	46,521	0	31,633	31,633
0000070 Interest on Indebtedness					
6007000 INTEREST ON SERIAL BONDS	19,769	17,608	5,391	15,736	15,736
6007001 INTEREST ON BANS	275	, 0	0	0	0
6007005 INTEREST ON CAPITAL LEASE	334	0	0	0	0
- 0000070 Interest on Indebtedness Totals	20,378	17,608	5,391	15,736	15,736
0000080 Employee Benefits					
6008001 STATE RETIREMENT	75,669	24,312	11,018	0	0
6008002 SOCIAL SECURITY	38,067	10,467	4,657	0	0
6008004 WORKERS COMPENSATION	72,109	63,274	34,772	52,011	52,011
6008006 LIFE INSURANCE	192	30	13	. 0	. 0
6008007 HEALTH INSURANCE	68,964	6,097	1,074	0	0
6008008 OPEB - HEALTH INSURANCE	184,890	0	0	0	0
6008009 RETIREE HEALTH INSURANCE	154,492	182,851	92,959	188,266	188,266
6008010 DISABILITY INSURANCE	694	0	0	0	0
6008011 UNEMPLOYMENT INSURANCE	49,229	500	8,271	500	500
0000080 Employee Benefits Totals	644,306	287,531	152,764	240,777	240,777
0000090 Transfers					
6009000 TRANSFER TO GENERAL FUND	2,658	0	0	0	0
6009007 TRANSFER TO INTERNAL SERVICES	2	0	0	0	0
	2,660	0	0	0	0

#### BROOME COUNTY GOVERNMENT REVENUE AND APPROPRIATION SUMMARY BY DEPARTMENT

Account	2016 Actuals	2017 Budget	2017 YTD Actuals As of 08/30/17	2018 Budget Requested	2018 Budget Recommended
Exp Totals for Dept: 02000000	5,308,258	5,312,900	2,917,319	5,307,890	5,307,890
Total for Dept: 02000000	-193,786	24,686	-107,206	0	0

# Coroners



### Coroners

### **Mission Statement**

Investigate unattended deaths, suspected homicide, suicide, medical misadventure or disease of public health significance.

### Description

This department is responsible for the investigation, recovery and transportation of the bodies of deceased in Broome County to the morgue. This includes all deaths caused by violence or unlawful acts, unusual or unexplained death, death in a public institution other than a hospital or nursing home, and death unattended by a doctor. Pathologists are contracted to perform the autopsies. Coroners are duly licensed physicians and provide court testimony concerning the results of their investigations. The Deputy Coroners are duly licensed Nurse Practitioners, who assist the Coroners in the performance of their duties.

Routine administration is done by the Law Department.

### 2018 Objectives

> Maintain current levels of service.

### 2018 Budget Highlights

> Maintain.

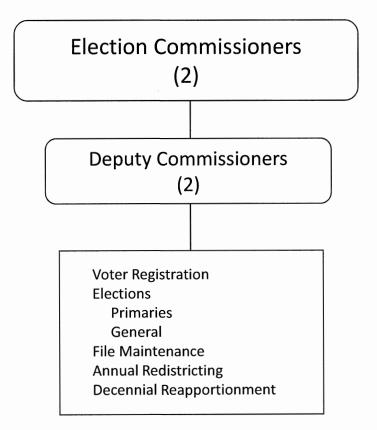
Coroner 03000001 <u>Title of Position</u>		<u>Grade/Unit</u>	2016 <u>Actuals</u>	As of 7/5/2017 Current <u>Authorized</u>	2018 <u>Requested</u>	2018 <u>Recommended</u>
<u>Full-Time Positions</u> None						
	Total Full-Time Positions		0	0	0	0
Part-Time Positions		NA	2	2	2	2
Coroner						
Deputy Coroner		NA	2	2	2	2
	Total Part-Time Positions		4	4	4	4
<b>Total Positions</b>			4	4	4	4

#### BROOME COUNTY GOVERNMENT REVENUE AND APPROPRIATION SUMMARY BY DEPARTMENT AND DIVISION

#### FUND: 1010 General Operating DEPT: 03000000 Coroners DIV: 00 Coroners

Account	2016 Actuals	2017 Budget	2017 YTD Actuals As of 08/30/17	2018 Budget Requested	2018 Budget Recommended
000000 Coroners					
0000010 Personnel Service					
6001001 SALARIES PART-TIME	148,026	148,000	91,077	148,000	148,000
0000010 Personnel Service Totals	148,026	148,000	91,077	148,000	148,000
0000040 Contractual Expenditures					
6004105 DUES AND MEMBERSHIPS	0	200	0	200	200
6004143 TRANSPORTATION SERVICES	74,068	55,000	49,111	80,000	80,000
6004161 TRAVEL HOTEL AND MEALS	-144	500	0	500	50
6004162 EDUCATION AND TRAINING	575	500	0	500	50
6004406 MEDICAL AND HOSPITAL SERVICES	339,750	275,000	158,292	300,000	300,00
0000040 Contractual Expenditures Totals	414,249	331,200	207,403	381,200	381,200
0000080 Employee Benefits					
6008001 STATE RETIREMENT	21,605	20,986	11,964	21,268	21,26
6008002 SOCIAL SECURITY	11,324	11,322	6,967	11,322	11,32
6008004 WORKERS COMPENSATION	441	763	382	755	75
0000080 Employee Benefits Totals	33,370	33,071	19,313	33,345	33,34
Exp Total for Div: 0300	595,645	512,271	317,793	562,545	562,54
Total for Div: 03000000	-595,645	-512,271	-317,793	-562,545	-562,54
Total for Dept: 03000000	-595,645	-512,271	-317,793	-562,545	-562,54

# Elections



## Elections

## **Mission Statement**

To ensure that all eligible County citizens are offered an opportunity to register and vote. Maintain complete and accurate voter information for all registered voters in Broome County. Ensure that the integrity of the balloting process is maintained throughout Broome County. Enforce all provisions of the New York State Election Law. Institute all federal and state HAVA guidelines. Expand efforts in reaching the public through our website, BroomeVotes.com, and through social media outlets such as Facebook and Twitter.

## **Description**

The Board of Elections is responsible for the honest and efficient operation of all national, state, and local elections in Broome County. The Board is established pursuant to Section §3-200 of the New York State Election Law.

## 2018 Objectives

Our objective this year is to continue utilizing technology to reduce paper. We will also continue to educate our staff and technicians to remain current with the many mandatory state changes. We will also work with the community to broaden voter outreach with the BroomeVotes.com website, Facebook and Twitter as well as with our Inspector Coordinators to enlist and retain Inspectors.

## **2018 Budget Highlights**

2018 has the potential for three elections to occur; a Federal primary in June, the State and Local primary in September and the General Election in November. There is a historical voter turnout of 50-60% for a Gubernatorial year.

Elections 07000001			As of 7/5/2017		
		2016	Current	2018	2018
Title of Position	Grade/Unit	<u>Actuals</u>	<u>Authorized</u>	<b>Requested</b>	Recommended
Full-Time Positions					
Deputy Commissioner of Elections	C Admin	2	2	2	2
Election Technology Coordinator	22 Admin	2	2	2	2
Election Operations Assistant	14 CSEA	2	2	2	2
Total Full-Time Positio	ns	6	6	6	6
Part-Time Positions					
Marketing Coordinator	22 Admin	2	0	0	0
Voter Service Specialist	6 CSEA	2	2	2	2
Commissioner of Elections	NA	2	2	2	2
Total Part-Time Positio	ns	6	4	4	4
Total Positions		12	10	10	10

#### BROOME COUNTY GOVERNMENT REVENUE AND APPROPRIATION SUMMARY BY DEPARTMENT

### FUND: 1010 General Operating DEPT: 07000000 Elections

0000002 Departmental Income 5000179 CHARGES FOR SERVICES 0000002 Departmental Income Total	511,567	511,567	511,567		
0000002 Departmental Income Total	511,567		511,507	511,567	535,000
		511,567	511,567	511,567	535,000
0000007 Misc Interfund Revenues 5000545 CREDIT CARD REBATES	21	0	0	0	0
0000007 Misc Interfund Revenues Total	21	0	0	0	0
ev Totals for Dept: 07000000	511,588	511,567	511,567	511,567	535,000
0000010 Personnel Service 6001000 SALARIES FULL-TIME	309,330	320,646	193,805	322,648	322,648
6001000 SALARIES FOLL-TIME 6001001 SALARIES PART-TIME	71,503	88,269	32,535	69,708	61,772
6001002 SALARIES TEMPORARY	204,282	160,000	40,257	207,000	207,000
6001003 SALARIES OVERTIME	8,670	2,500	218	10,000	10,000
0000010 Personnel Service Totals	593,785	571,415	266,815	609,356	601,420
0000020 Equipment and Capital Outlay 6002503 COMPUTER EQUIPMENT	13,000	0	0	0	0
0000020 Equipment and Capital Outlay Totals	13,000	0	0	0	0
0000040 Contractual Expenditures					
6004010 BOOKS AND SUBSCRIPTIONS	0	500	0	500	500
6004011 DUPLICATING AND PRINTING RM SU	142,773	92,000	6,056	127,000	127,000
6004012 OFFICE SUPPLIES	2,402	5,000	330 0	10,000 500	5,000 500
6004023 BLDG AND GROUNDS SUPPLIES	348	500 0	0	500	500
6004056 COMPUTER EQUIPMENT (NON CAPITAL	2,394 40,111	25,000	1,806	32,000	32,000
6004100 POSTAGE AND FREIGHT	40,111	25,000	260	260	260
6004105 DUES AND MEMBERSHIPS	52,080	260	200	280	200
6004106 GENERAL OFFICE EXPENSES 6004117 BUILDING AND GROUNDS EXPENSES	185	1,000	0	1,000	500

### BROOME COUNTY GOVERNMENT REVENUE AND APPROPRIATION SUMMARY BY DEPARTMENT

## FUND: 1010 General Operating DEPT: 07000000 Elections

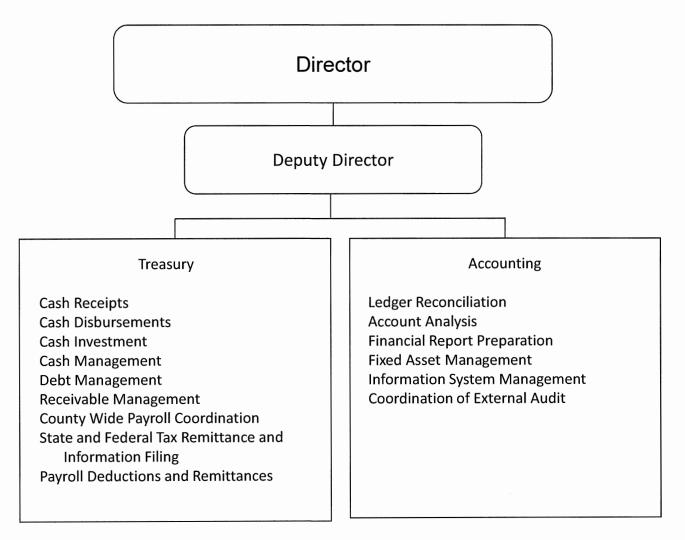
Account	2016 Actuals	2017 Budget	2017 YTD Actuals As of 08/30/17	2018 Budget Requested	2018 Budget Recommended
6004137 ADVERTISING AND PROMOTION EXPE	7,736	6,000	0	8,000	6,000
6004138 OTHER OPERATIONAL EXPENSES	285,907	239,745	2,865	320,000	290,000
6004160 MILEAGE AND PARKING-LOCAL	7,666	5,000	512	8,000	8,000
6004161 TRAVEL HOTEL AND MEALS	2,051	5,000	2,219	5,000	3,000
6004162 EDUCATION AND TRAINING	1,406	5,000	1,185	7,500	5,000
6004192 SOFTWARE MAINTENANCE	9,147	0	0	0	0
6004196 COPYING MACHINE RENTALS	1,591	3,000	1,216	3,000	3,000
- 0000040 Contractual Expenditures Totals	555,797	388,005	16,449	522,760	480,760
0000041 Chargeback Expenses					
6004602 INSURANCE PREMIUM CHARGEBACK	740	1,547	774	1,289	1,289
6004609 DATA PROCESSING CHARGEBACKS	100,075	34,080	0	55,574	55,574
6004615 GASOLINE CHARGEBACK	151	113	43	225	225
6004616 FLEET SERVICE CHARGEBACK	1,938	2,157	2,156	2,250	2,250
- 0000041 Chargeback Expenses Totals	102,904	37,897	2,973	59,338	59,338
0000060 Principal on Indebtedness 6006008 PRINCIPAL ON CAPITAL LEASE	973	0	0	0	0
-					
0000060 Principal on Indebtedness Totals	973	0	0	0	0
0000070 Interest on Indebtedness					
6007005 INTEREST ON CAPITAL LEASE	35	0	0	0	0
0000070 Interest on Indebtedness Totals	35	0	0	0	0
0000080 Employee Benefits					
6008001 STATE RETIREMENT	56,603	50,967	28,396	51,911	51,061
6008002 SOCIAL SECURITY	43,461	29,263	19,541	30,623	30,016
6008004 WORKERS COMPENSATION	24,206	38,126	19,063	88,698	88,698
6008006 LIFE INSURANCE	187	180	104	150	150
6008007 HEALTH INSURANCE	62,717	45,029	33,423	61,919	55 <b>,</b> 791
6008009 RETIREE HEALTH INSURANCE	38,157	38,068	19,205	38,253	38,253
6008010 DISABILITY INSURANCE	305	348	188	352	352
6008011 UNEMPLOYMENT INSURANCE	242	. 0	0	0	0
0000080 Employee Benefits Totals	225,878	201,981	119,920	271,906	264,321

### BROOME COUNTY GOVERNMENT REVENUE AND APPROPRIATION SUMMARY BY DEPARTMENT

### FUND: 1010 General Operating DEPT: 07000000 Elections

Account	2016 Actuals	2017 Budget	2017 YTD Actuals As of 08/30/17	2018 Budget Requested	2018 Budget Recommended
Exp Totals for Dept: 07000000	1,492,372	1,199,298	406,157	1,463,360	1,405,839
Total for Dept: 07000000	-980,784	-687,731	105,410	-951,793	-870,839

# Office of Management and Budget



## Office of Management and Budget

## Mission Statement

The Office of Management and Budget (OMB) was established by Local Law 9 of 2010 which amended Article V of the Broome County Charter. The Finance Department and Office of Budget and Research were combined to form this office in 2011. The Director of the Office of Management and Budget is the Chief Fiscal Officer of the County. Accurate accounting and reporting of County financial operations conforming with governmental Generally Accepted Accounting Principles (GAAP) is a primary departmental function. The Director, as County Treasurer, receives county funds and invests cash to maximize return. The department coordinates and prepares the county's operating, capital, and grant budgets, coordinates the biweekly employee payroll process, and prepares necessary state and federal tax and employment information filings. Tax receivable management is a major responsibility.

## **Description**

The Deputy Director serves under the Director and oversees accounting, treasury and payroll operations and works with budgetary and legislative issues. This position assists the Director with the preparation and control of the county operating, capital, and grant budgets.

Town and County real property tax warrants and bills are prepared annually. Information used in their preparation is gathered from various sources. Legislative resolutions are drafted and submitted for approval to the Broome County Legislature.

Certain agreements between local businesses and the Broome County Industrial Development Agency (The Agency) establish payments in lieu of taxes (PILOT) to be paid by the businesses. The county also bills for and collects city payments in lieu of taxes. The Office of Management and Budget computes the charges based on agreements and prepares billings.

Town tax collector warrants expire in April and school and village collector warrants expire in November. Upon expiration of the warrants, the county becomes the receiver of taxes. Unpaid school and village taxes are returned to the county. These amounts are remitted to the school districts and villages the April following their return.

The department receives and records state and federal reimbursement for grant-in-aid and capital programs, departmental income transmittals, sales tax transmittals, mortgage tax transmittals, and proceeds from the issuance of debt.

Sales tax is received from New York State twice monthly (three times in June and December) and distributed to local municipalities quarterly. Mortgage tax is received from the County Clerk monthly and distributed to local municipalities semi-annually. Mortgage tax reports are completed and filed with New York State.

The department maintains county bank accounts using a pooled cash approach to cash management for amounts not legally required to be segregated. Cash is invested to maximize earnings using alternatives prescribed or regulated by state law.

The department maintains the county accounting ledger and prepares the county financial reports. The Comprehensive Annual Financial Report (CAFR) and the State Comptroller's Annual Update Document (AUD) are prepared in accordance with Generally Accepted Accounting Principles. The department works extensively with external auditors and prepares reports as necessary. Tax forms are mailed quarterly to establishment authorized to levy the county's occupancy tax pursuant to Local Tax Law. Receipts are made and delinquencies pursued with the assistance of the County Attorney's Office.

Sales tax forms for taxes collected by the county are prepared monthly and uploaded to the New York State Department of Taxation and Finance website.

The department coordinates the county payroll function. This includes various reconciliations and software maintenance. Quarterly and annual payroll reports, including W-2s, are prepared and filed with New York State, the Internal Revenue Service and the Social Security Administration.

The department is responsible for the management of county fixed assets, except for Willow Point Nursing Home.

Debt is issued by the department based on cash needs for the county capital program. An Official Statement is prepared and distributed to capital markets to obtain the best interest rate. Arbitrage computations are completed and mandatory filings to the federal government made.

The Community College budget is also submitted for adoption to the Legislature. Spending guidelines for departments are adhered to, and capital projects are monitored to ensure timely completion.

The Director is also the Secretary/Treasurer of the Broome Tobacco Asset Corporation, maintaining the financial records and prepares the Corporation's financial reports.

General County revenue accounts are presented in the department budget.

Public administrator fees and tax search certificate fees directly underwrite the department's activities.

## 2018 Objectives

- Prepare the County Comprehensive Annual Financial Report, federally required Single Audit report, state required Department of Transportation Single Audit Report, and Landfill Financial Assurance Plan.
- > Prepare the annual State Comptroller financial report.
- Maintain the financial records and reports of the Broome Tobacco Asset Securitization Corporation.
- Training and cross-training of financial personnel both internal and external to the department.
- Review and documentation of processes.
- Issuance of debt as necessary, emphasis on capital project management.
- Maximize earnings on county funds.
- Maintain the County financial system to meet financial information and reporting needs.
- Improve efficiency, enhance performance and reduce expenses.
- > Assist departments with financial operations.

# 2018 Budget Highlights

- Continue to be the county center of financial competency and be a resource to county departments including assisting several departments directly with the financial operations in those departments.
- Reorganization of the department will achieve the consolidation of financial and budgeting functions

Office of Management and Budget 45010001			As of 7/5/17		
		2016	Current	2018	2018
Title of Position	<u>Grade/Unit</u>	<u>Actuals</u>	<u>Authorized</u>	<u>Requested</u>	Recommended
Full-Time Positions					
Director of the Office of Management and Budget	K Admin	1	1	1	1
Deputy Director of OMB	G Admin	0	0	- 1	-
Deputy Director of OMB - Accounting*	G Admin	1	1	0	0
Deputy Director of OMB - Budget	F Admin	1	1	0	0
Treasury Manager	26 BAPA	0	0	1	1
Treasury Manager	23 BAPA	1	1	0	0
Senior Financial Analyst	24 BAPA	0	0	1	1
Senior Financial Analyst	21 BAPA	1	1	0	0
Treasury Associate	20 BAPA	0	0	1	1
Treasury Associate	19 BAPA	1	1	0	0
Payroll Supervisor	20 BAPA	0	0	1	1
Payroll Supervisor	18 BAPA	0	1	0	0
Payroll Supervisor	19 CSEA	1	0	0	0
Financial Analyst	19 CSEA	3	3	3	3
Treasury Clerk	14 CSEA	3	3	3	3
Principal Account Clerk **	13 CSEA	1	2	2	2
Total Full-Time Position		14	15	14	14
Part-Time Positions					
None					
Total Part-Time Position	าร	0	0	0	0
Total Positions	-	14	15	14	14

\* One position abolished in 2018

\*\*One position unfunded in 2016 funding restored in 2017

\*\*One position transferred from Public Works, Parks, Recreation & Youth Services in 2017

#### BROOME COUNTY GOVERNMENT REVENUE AND APPROPRIATION SUMMARY BY DEPARTMENT AND DIVISION

## FUND: 1010 General Operating

DEPT: 45000000 Office of Management & Budget

DIV: 01 Office of Management & Budget

Account	2016 Actuals	2017 Budget	2017 YTD Actuals As of 08/30/17	2018 Budget Requested	2018 Budget Recommended
0000 Office of Management & Budget					
0000001 Tax Items					
5000001 REAL PROPERTY TAXES	70,383,392	71,917,173	71,893,170	73,250,646	73,250,646
5000003 PAYMENT IN LIEU OF TAXES	1,055,861	1,044,550	977,956	1,200,000	1,200,000
5000004 INTEREST & PENAL-REAL PROP TAX		4,000,000	2,490,911	3,750,000	3,750,000
5000010 SALES AND USE TAX	77,677,452	77,698,585	40,794,052	79,838,166	79,838,166
0000001 Tax Items Totals	153,434,060	154,660,308	116,156,089	158,038,812	158,038,812
0000002 Departmental Income					
5000101 PUBLIC ADMINISTRATOR FEES	0	10,000	0	0	C
5000102 COMMISSIONER OF FINANCE	80,184	80,000	63,063	91,000	91,000
5000118 FEES FOR SERVICES	404	0	80	0	(
5000188 COMMUNITY COLLEGE CAPITAL COST	770,448	500,000	270,343	520,000	520,000
5000227 TITLE SEARCH FEES	0	0	150	0	
5000327 FINANCE DEPT CHARGEBACKS	1,995	0	0	0	
5000426 MISCELLANEOUS	10,572	0	8	0	
5000431 MISCELLANEOUS	227	0	20	0	(
0000002 Departmental Income Totals	863,830	590,000	333,664	611,000	611,000
0000003 Use of Money					
5000451 INTEREST AND EARNINGS	33,689	20,000	32,560	30,000	30,00
0000003 Use of Money Totals	33,689	20,000	32,560	30,000	30,00
0000005 Fines and Forfeitures					
5000490 FINES & FORFEITED BAIL	-9,750	0	0	0	
5000493 HANDICAPPED PARKING SURCHARGE	-4,561	0	0	0	
0000005 Fines and Forfeitures Totals	-14,311	0	0	0	
0000007 Misc Interfund Revenues					
5000530 REFUNDS OF PRIOR YEARS EXPENDI	51,456	50,000	60,976	50,350	50,35
5000545 CREDIT CARD REBATES	7	0	0	0,000	,
5000550 OTB - DISTRIBUTED EARNINGS	92,514	96,000	51,364	90,000	90,00
0000007 Misc Interfund Revenues Totals	143,977	146,000	112,340	140,350	140,35

٢

### BROOME COUNTY GOVERNMENT REVENUE AND APPROPRIATION SUMMARY BY DEPARTMENT AND DIVISION

## FUND: 1010 General Operating

DEPT: 45000000 Office of Management & Budget

DIV: 01 Office of Management & Budget

Account	2016 Actuals	2017 Budget	2017 YTD Actuals As of 08/30/17	2018 Budget Requested	2018 Budget Recommended
0000008 State Aid					
5000887 COMPASSIONATE CARE ACT	1,711	0	2,678	0	0
5000888 CASINO LICENSING FEES	3,847,610	2,202,641	1,626,181	3,340,000	3,340,000
0000008 State Aid Totals	3,849,321	2,202,641	1,628,859	3,340,000	3,340,000
Nev Total for Div: 4501	158,310,566	157,618,949	118,263,512	162,160,162	162,160,162
0000010 Personnel Service					
6001000 SALARIES FULL-TIME	747,018	849,381	448,155	792 <b>,</b> 853	792 <b>,</b> 853
6001002 SALARIES TEMPORARY	2,546	0	7,039	0	0
6001003 SALARIES OVERTIME	194	0	0	0	0
0000010 Personnel Service Totals	749,758	849,381	455,194	792,853	792,853
0000040 Contractual Expenditures					
6004012 OFFICE SUPPLIES	3,055	3,500	1,172	3,500	3,500
6004100 POSTAGE AND FREIGHT	152	100	103	150	150
6004105 DUES AND MEMBERSHIPS	720	750	730	750	750
6004106 GENERAL OFFICE EXPENSES	310	350	266	350	350
6004196 COPYING MACHINE RENTALS	1,972	2,000	1,335	2,000	2,000
6004538 LEGAL CHARGES AND FEES	0	300	30	50	50
0000040 Contractual Expenditures Totals	6,209	7,000	3,636	6,800	6,800
0000041 Chargeback Expenses					
6004602 INSURANCE PREMIUM CHARGEBACK	398	397	199	446	446
0000041 Chargeback Expenses Totals	398	397	199	446	446
0000080 Employee Benefits					
6008001 STATE RETIREMENT	123,539	143,224	68,419	119,100	119,100
6008002 SOCIAL SECURITY	54,721	64,977	32,899	60,654	60,654
6008004 WORKERS COMPENSATION	3,938	3,874	1,937	3,425	3,425
6008006 LIFE INSURANCE	184	225	134	210	210

### BROOME COUNTY GOVERNMENT REVENUE AND APPROPRIATION SUMMARY BY DEPARTMENT AND DIVISION

## FUND: 1010 General Operating

DEPT: 45000000 Office of Management & Budget

DIV: 01 Office of Management & Budget

Account	2016 Actuals	2017 Budget	2017 YTD Actuals As of 08/30/17	2018 Budget Requested	2018 Budget Recommended
6008007 HEALTH INSURANCE	90,719	117,048	64,259	105,052	105,052
6008009 RETIREE HEALTH INSURANCE 6008010 DISABILITY INSURANCE	27,144 496	26,620 783	13,318 278	26,522 705	26,522 705
0000080 Employee Benefits Totals	300,741	356,751	181,244	315,668	315,668
Exp Total for Div: 4501	1,057,106	1,213,529	640,273	1,115,767	1,115,767
Total for Div: 45000000	157,253,460	156,405,420	117,623,239	161,044,395	161,044,395

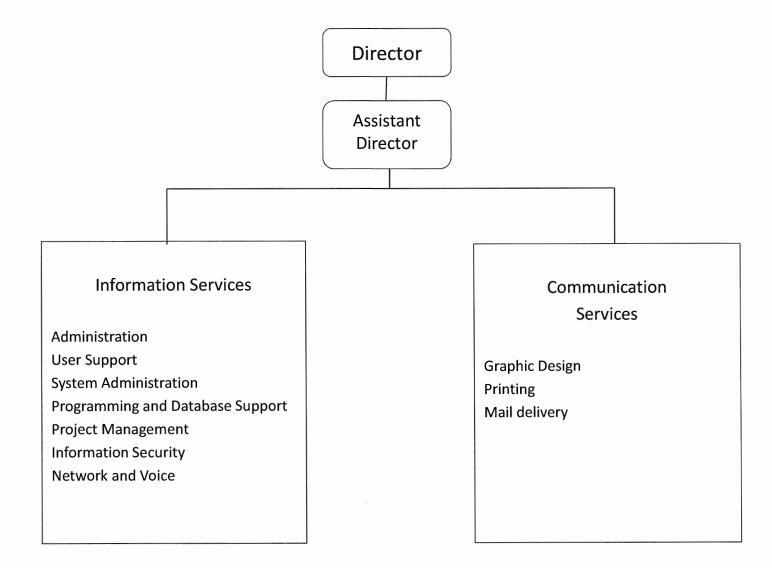
#### BROOME COUNTY GOVERNMENT REVENUE AND APPROPRIATION SUMMARY BY DEPARTMENT AND DIVISION

### FUND: 1010 General Operating DEPT: 45000000 Office of Management & Budget DIV: 02

Account	2016 Actuals	2017 Budget	2017 YTD Actuals As of 08/30/17	2018 Budget Requested	2018 Budget Recommended
0000001 Tax Items 0000001 Tax Items Totals	0	0	0	0	0
0000040 Contractual Expenditures 0000040 Contractual Expenditures Totals	44,174,392	0	-44,174,392	0	0
Total for Div: 45000000 Total for Dept: 45000000	-44,174,392	0	44,174,392	0	0

68

# Information Technology



## Information Technology

## **Mission Statement**

Our mission is to deliver Information Technology, Printing, Graphic, and Mail Services to all County departments designated agencies and various non-profit organizations in a cost-effective, efficient, and professional manner. We strive to build and maintain a secure, reliable, highly available, efficient and flexible infrastructure.

## **Description**

The Division of Information Technology is comprised of two main sections: Information Services (Data, Voice and Video Services) and Communications Services (printing, graphics and mail services areas).

## Information Services:

The Computer Center is comprised of five groups: Administration, Customer Support, Systems Support, Network Support and Programming.

<u>Administration</u> provides overall direction, general administrative, budget related processes, and clerical support for the entire division.

<u>Customer Support</u> staff provides computer user support during regular business hours for all systems and are on-call 24 by 7 supporting critical safety systems. The staff purchases, configures and deploys all new desktop, laptop and mobile equipment and peripherals. <u>System Support</u> staff supports all server and security equipment county-wide. Resolves problems, maintains exiting equipment and installs new servers, appliances, network storage, etc. They prepare specifications for all computer equipment and software, orders-receives-tests-installs new servers, network storage, spam filters, web filters, etc. The staff also plans all enhancements in equipment, as well as assists the Programming staff with related matters.

<u>Programming</u> staff supports and maintains HR, Payroll and Financial systems as well as any custom programming and develops new custom computer programs, performs problem resolutions, conducts feasibility studies, researches new solutions and software packages, and develops user documentation and training materials for new programs.

<u>Communication Services</u> is responsible for providing services such as graphic design, offset and digital printing, color and black/white photocopying, and mail services to all County departments, designated agencies, non-profit organizations, schools, and local governments.

<u>Network Support</u> is responsible for the design, development, implementation and maintenance of Broome County's network, voice, video, and unified communication systems. They design and manage the network infrastructure including routers, switches, firewalls, VPN connections.

They also maintain all data communication lines and wireless data connections between county facilities and many municipalities and non-profit groups. Including, but not limited to hosting and supporting public safety systems used by over 105 other counties, towns and municipalities across the state.

## 2018 Objectives

- Provide a modern technology infrastructure that is secure, sustainable, highly available and resilient by replacing old technology with enterprise level solutions that can be shared among county departments and offer that same infrastructure to local towns and villages where possible as shared services.
- Evaluate existing systems and standardize on as few platforms as is possible.
- Virtualize servers and desktops wherever possible as a means of providing flexibility and reduced costs by sharing resources.
- Continue to update the county network to provide the resiliency and bandwidth needed for the continually expanding data needs in a secure and responsible fashion.

## **2018 Budget Highlights**

- Reduce expensive maintenance on older equipment by replacing aging hardware with new and more energy efficient models. Consolidate network appliances where possible to reduce the amount of equipment needing support.
- Core network equipment that is over ten years old and going end of support will be replaced. We will also be upgrading our virtual desktop and server equipment.
- Our goal is to complete an Information Disaster Recovery plan and document the supported systems in an IT Catalog of Services.

Information Technology 10020001			As of 7/5/2017		
		2016	Current	2018	2018
Title of Position	Grade/Unit	<u>Actuals</u>	<u>Authorized</u>	<b>Requested</b>	<u>Recommended</u>
Full-Time Positions	l Admin	1	1	1	1
Director of Information Services		1	1	1	1
Assistant Director of Information Technology	H Admin	1	1	1	1
Systems Programmer II	26 BAPA	1	1	1	1
Systems Administrator	26 BAPA	1	1	1	1
Telecommunications Manager	25 BAPA	1	1	1	1
Business Analyst	25 BAPA	0	1	1	1
Data Base Analyst	24 BAPA	1	1	1	1
Computer Programmer Analyst	23 BAPA	3	2	2	2
Project Coordinator	23 BAPA	1	1	1	1
Network Specialist	22 BAPA	4	4	4	4
Computer Technician Coordinator	20 BAPA	1	1	1	1
Telecommunications Technician	20 CSEA	1	1	1	1
Data Communications Technician	20 CSEA	0	0	1	0
Senior Computer Hardware Technician	18 CSEA	1	1	1	1
Data Communications Technician	18 CSEA	1	1	0	1
Computer Hardware Technician *	16 CSEA	4	3	3	3
Senior Computer Operator	16 CSEA	2	2	2	2
IT Contract Coordinator	16 CSEA	0	0	1	0
Secretary	13 CSEA	1	1	1	1
IT Contract Coordinator	13 CSEA	0	1	0	1
Senior Account Clerk	9 CSEA	1	0	0	0
Total Full-Time Position		26	25	25	25
	15	20	20	20	20
Part-Time Positions					
Computer Operations Supervisor	20 BAPA	1	1	1	1
Total Part-Time Position	าร	1	1	1	1
Total Positions		27	26	26	26

\*Two positions unfunded since 2014, one abolished in 2017

72

### BROOME COUNTY GOVERNMENT REVENUE AND APPROPRIATION SUMMARY BY DEPARTMENT AND DIVISION

## FUND: 1010 General Operating

## DEPT: 10000000 Information Technology

DIV: 02 IT-Information Services

Account	2016 Actuals	2017 Budget	2017 YTD Actuals As of 08/30/17	2018 Budget Requested	2018 Budget Recommended
0000002 Departmental Income					
5000111 TELEPHONE CHGS - OUTSIDE USERS	19,297	10,204	6,360	8,181	8,181
5000305 DATA PROCESSING SERVICES	1,842,449	2,005,760	1,025,978	2,134,856	2,134,856
5000315 TELEPHONE CHGS - COUNTY OWNED	298,081	300,893	193,595	359,577	359,577
5000426 MISCELLANEOUS	6,984	34,127	6,314	9,362	9,362
0000002 Departmental Income Totals	2,166,811	2,350,984	1,232,247	2,511,976	2,511,976
0000007 Misc Interfund Revenues					
5000545 CREDIT CARD REBATES	434	0	182	400	400
0000007 Misc Interfund Revenues Totals	434	0	182	400	400
ev Total for Div: 1002	2,167,245	2,350,984	1,232,429	2,512,376	2,512,376
0000010 Personnel Service					
6001000 SALARIES FULL-TIME	1,545,365	1,575,786	858,121	1,584,448	1,577,744
6001001 SALARIES PART-TIME	29,849	33,600	21,017	42,002	42,002
6001002 SALARIES TEMPORARY	12,025	10,000	0	10,400	10,400
6001003 SALARIES OVERTIME	390	500	2,976	500	500
6001008 STAND-BY PAY	7,320	7,300	4,500	7,300	7,300
0000010 Personnel Service Totals	1,594,949	1,627,186	886,614	1,644,650	1,637,946
0000020 Equipment and Capital Outlay					
6002503 COMPUTER EQUIPMENT	216,400	110,000	57,191	51,000	51,000
0000020 Equipment and Capital Outlay Totals	216,400	110,000	57,191	51,000	51,000
0000040 Contractual Expenditures					
6004010 BOOKS AND SUBSCRIPTIONS	0	1,200	0	800	800
6004012 OFFICE SUPPLIES	1,810	1,000	286	1,000	1,000
6004020 DPW BLDG SERVICE SUPPLIES	4,483	0	0	0	0
6004048 MISC OPERATIONAL SUPPLIES	16,107	14,910	309	15,020	15,020
6004055 COMPUTER SOFTWARE AND SUPPLIES	688,512	606,978	85,064	464,296	464,296

### BROOME COUNTY GOVERNMENT REVENUE AND APPROPRIATION SUMMARY BY DEPARTMENT AND DIVISION

## FUND: 1010 General Operating

## DEPT: 10000000 Information Technology

## DIV: 02 IT-Information Services

			2017	2018	2018
	2016	2017	YTD Actuals	Budget	Budget
Account	Actuals	Budget	As of 08/30/17	Requested	Recommended
6004056 COMPUTER EQUIPMENT (NON CAPITAL	101,649	251,779	96,579	180,726	180,726
6004082 COMPUTER CENTER SUPPLIES	67,785	25,052	33,353	62,059	62,059
6004100 POSTAGE AND FREIGHT	4,067	1,200	92	1,200	1,200
6004101 TELEPHONE	6,452	64,800	2,362	402,528	402,528
6004102 TELEPHONE EQUIPMENT	332,075	381,480	220,392	27,000	27,000
6004103 TELEPHONE LOCAL CALLS	10,517	10,000	7,605	10,500	10,500
6004104 TELEPHONE LONG DISTANCE	11,006	11,500	7,525	11,000	11,000
6004105 DUES AND MEMBERSHIPS	0	200	50	200	200
6004106 GENERAL OFFICE EXPENSES	0	0	1,385	0	(
6004137 ADVERTISING AND PROMOTION EXPE	0	500	264	500	350
6004138 OTHER OPERATIONAL EXPENSES	1,616	180	12,274	0	(
6004160 MILEAGE AND PARKING-LOCAL	0	800	0	500	500
6004161 TRAVEL HOTEL AND MEALS	200	5,560	100	5,000	5,000
6004162 EDUCATION AND TRAINING	43,278	33,615	19,432	33,615	33,615
6004168 OTHER PERSONNEL EXPENSES	165	150	120	150	150
6004169 DAY TRIP MEAL REIMBURSEMENT	0	1,930	0	1,650	1,650
6004192 SOFTWARE MAINTENANCE	899,000	1,269,138	1,001,522	1,526,270	1,526,27
6004193 HARDWARE MAINTENANCE	371,322	340,456	175,564	293 <b>,</b> 355	293,35
6004194 SOFTWARE RENTAL	0	29,600	5,344	5,344	5,344
6004195 HARDWARE RENTAL	2,370	16,200	0	1,405	1,405
6004196 COPYING MACHINE RENTALS	417	2,000	1,387	1,994	1,994
6004505 CONTRACTED DATA PROCESSING SER	126,777	40,138	92,342	113,422	113,422
6004573 OTHER FEES FOR SERVICES	99 <b>,</b> 551	104,000	46,858	104,000	104,000
000040 Contractual Expenditures Totals	2,789,159	3,214,366	1,810,209	3,263,534	3,263,384
000041 Chargeback Expenses					
6004602 INSURANCE PREMIUM CHARGEBACK	1,613	1,098	549	1,363	1,363
6004610 PERSONNEL SERVICES CHARGEBACKS	82,777	91,967	0	0	(
6004615 GASOLINE CHARGEBACK	1,462	2,475	644	1,350	1,350
6004616 FLEET SERVICE CHARGEBACK	7,752	8,625	8,625	4,500	4,500
6004626 TRANSPORTATION SERVICES CHARGE	0	0	0	14,570	14,57
000041 Chargeback Expenses Totals	93,604	104,165	9,818	21,783	21,78
000060 Principal on Indebtedness					
6006008 PRINCIPAL ON CAPITAL LEASE	95,685	0	0	0	I
0000060 Principal on Indebtedness Totals	95,685	0	0	0	

## BROOME COUNTY GOVERNMENT REVENUE AND APPROPRIATION SUMMARY BY DEPARTMENT AND DIVISION

## FUND: 1010 General Operating

DEPT: 10000000 Information Technology

DIV: 02 IT-Information Services

Account	2016 Actuals	2017 Budget	2017 YTD Actuals As of 08/30/17	2018 Budget Requested	2018 Budget Recommended
0000070 Interest on Indebtedness					
6007005 INTEREST ON CAPITAL LEASE	1,981	0	0	0	0
0000070 Interest on Indebtedness Totals	1,981	0	0	0	0
0000080 Employee Benefits					
6008001 STATE RETIREMENT	247,532	247,214	123,508	234,055	232,847
6008002 SOCIAL SECURITY	116,578	122,916	64,719	121,210	120,697
6008004 WORKERS COMPENSATION	16,958	17,030	8,855	22,480	22,480
6008006 LIFE INSURANCE	357	390	214	360	360
6008007 HEALTH INSURANCE	204,563	198,925	119,901	227,239	227,239
6008009 RETIREE HEALTH INSURANCE	160,656	167,970	95,329	191,009	191,009
6008010 DISABILITY INSURANCE	657	783	411	792	792
6008011 UNEMPLOYMENT INSURANCE	0	0	8,050	0	0
6008013 HEALTH INS - RETIRE INCENTIVE	7,362	0	0	0	0
0000080 Employee Benefits Totals	754,663	755,228	420,987	797,145	795,424
0000090 Transfers					
6009002 TRANSFER TO GRANT FUND	0	0	0	85,275	85,275
0000090 Transfers Totals	0	0	0	85,275	85,275
p Total for Div: 1002	5,546,441	5,810,945	3,184,819	5,863,387	5,854,812
tal for Div: 10000000	-3,379,196	-3,459,961	-1,952,390	-3,351,011	-3,342,436
tal for Dept: 10000000	-3,892,259	-3,993,790	-2,313,710	-3,836,861	-3,828,286

## **Communication Services**

## **Mission Statement**

To deliver printing, graphic and mail services to all county departments, and other designated agencies, in a cost saving, timely and professional manner, while using the latest technology set by the industry standards.

## **Description**

The Communications Division consists of three main functions: graphic design, printing and mail services. The design service uses a variety of software such as InDesign, Illustrator, Photoshop and FreeHand to create a variety of customer driven requests. The printing service consists of a full color copier, a high speed-high volume-black and white copier, one offset printing press, one digital envelop printer and a variety of bindery equipment, along with advanced printing software. The mail service offers pick-up and delivery, sorting and mail processing for all county departments, while using procedures to defray the cost of rising postage.

## 2018 Objectives

- Continue to provide cost saving services to all county departments and organizations while maintaining the highest quality, along with a quick turnaround time, confidentiality and convenience, while keeping our operating costs down.
- Continue to explore new revenue outlets in local government and non-profit organizations in Broome and surrounding Counties.

## 2018 Budget Highlights

- > Replacing the postage meter and graphic artist computer.
- To maintain a balanced budget while advancing toward the use of digital printing technology, reducing the need for printing chemicals while still providing the highest quality and fastest service of print products.

Information Technology 10010001 Communication Services			As of 7/5/2017		
		2016	Current	2018	2018
<u>Title of Position</u>	Grade/Unit	<u>Actuals</u>	<u>Authorized</u>	<u>Requested</u>	Recommended
Full-Time Positions					
Graphic Technician	20 CSEA	1	1	1	1
Senior Offset Duplicating Machine Operator	12 CSEA	1	1	1	1
Offset Duplicating Machine Operator	11 CSEA	1	1	1	1
Courier	9 CSEA	2	2	2	2
Total Full-Time Positions		5	5	5	5
Part-Time Positions					
Offset Duplicating Machine Operator	11 CSEA	1	1	1	1
Total Part-Time Positions		1	1	1	1
Total Positions		6	6	6	6

## BROOME COUNTY GOVERNMENT REVENUE AND APPROPRIATION SUMMARY BY DEPARTMENT AND DIVISION

## FUND: 1010 General Operating

## DEPT: 10000000 Information Technology

DIV: 01 IT-Communication Services

Account	2016 Actuals	2017 Budget	2017 YTD Actuals As of 08/30/17	2018 Budget Requested	2018 Budget Recommended
00000 Information Technology					
0000002 Departmental Income					
5000189 OTHER LOCAL GOVERNMENTS	105,364	99,149	43,210	94,369	94,369
5000307 CENTRAL SERVICES CHARGES	237,969	252,151	132,462	294,618	294,618
5000317 PRINTING CHARGEBACKS	84,328	94,267	55,202	101,518	101,518
5000333 OTHER DEPARTMENTAL CHARGEBACK	6,855	5,373	4,251	8,120	8,120
5000426 MISCELLANEOUS	16,386	5,772	5,835	18,504	18,504
	450,902	456,712	240,960	517,129	517,129
Rev Total for Div: 1001	450,902	456,712	240,960	517,129	517,129
0000010 Personnel Service					
6001000 SALARIES FULL-TIME	209,961	224,507	134,301	227,290	227 <b>,</b> 290
6001001 SALARIES PART-TIME	21,474	20,097	13,019	20,572	20,572
0000010 Personnel Service Totals	231,435	244,604	147,320	247,862	247,862
0000040 Contractual Expenditures					
6004010 BOOKS AND SUBSCRIPTIONS	1,999	1,500	1,999	2,000	2,000
6004011 DUPLICATING AND PRINTING RM SU	14,091	15,000	5,004	14,400	14,400
6004012 OFFICE SUPPLIES	32,767	43,800	23,909	35,000	35,000
6004100 POSTAGE AND FREIGHT	477,402	478,000	297,306	488,000	488,000
6004102 TELEPHONE EQUIPMENT	11,989	0	0	0	0
6004106 GENERAL OFFICE EXPENSES	1,380	1,100	0	2,000	2,000
6004195 HARDWARE RENTAL	-32,443	12,000	4,740	12,000	12,000
6004196 COPYING MACHINE RENTALS	49,877	63,600	42,322	63,600	63,600
6004573 OTHER FEES FOR SERVICES	2,660	0	0	0	0
0000040 Contractual Expenditures Totals	559,722	615,000	375,280	617,000	617,000
0000041 Chargeback Expenses					
6004602 INSURANCE PREMIUM CHARGEBACK	372	253	127	0	0
6004615 GASOLINE CHARGEBACK	587	900	316	2,250	2,250
6004616 FLEET SERVICE CHARGEBACK	1,938	2,156	2,156	6,750	6,750
0000041 Chargeback Expenses Totals	2,897	3,309	2,599	9,000	9,000

### BROOME COUNTY GOVERNMENT REVENUE AND APPROPRIATION SUMMARY BY DEPARTMENT AND DIVISION

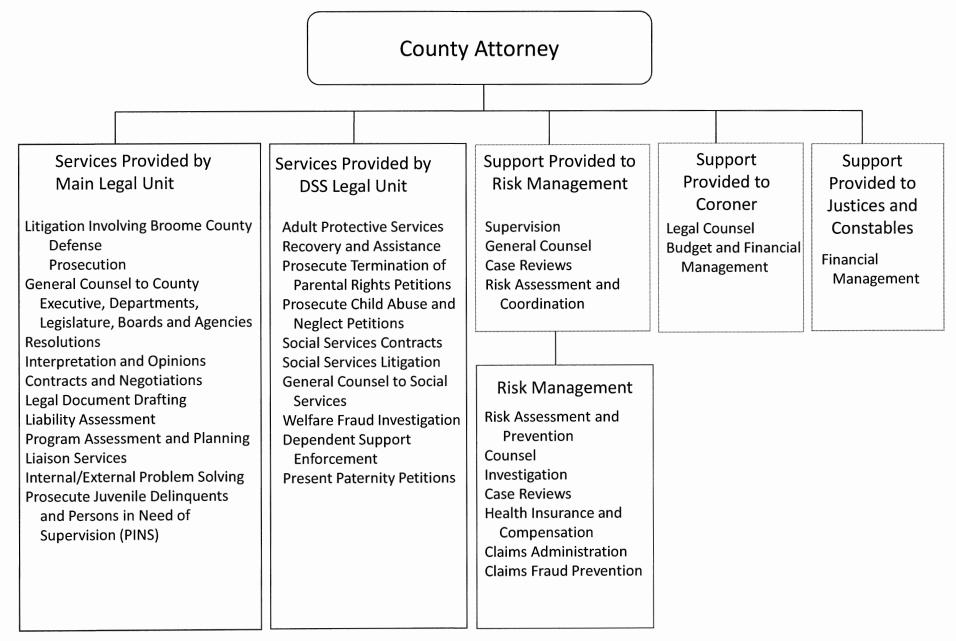
## FUND: 1010 General Operating

DEPT: 10000000 Information Technology

DIV: 01 IT-Communication Services

Account	2016 Actuals	2017 Budget	2017 YTD Actuals As of 08/30/17	2018 Budget Requested	2018 Budget Recommended
0000060 Principal on Indebtedness	40,042	0	0	0	0
6006008 PRINCIPAL ON CAPITAL LEASE		-	-		2000.1.1.0.0.0.1
0000060 Principal on Indebtedness Totals	40,042	0	0	0	0
0000070 Interest on Indebtedness					
6007005 INTEREST ON CAPITAL LEASE	4,036	0	0	0	0
0000070 Interest on Indebtedness Totals	4,036	0	0	0	0
0000080 Employee Benefits					
6008001 STATE RETIREMENT	37,277	37,340	21,742	38,536	38 <b>,</b> 536
6008002 SOCIAL SECURITY	17,095	17,175	10,608	18,961	18,961
6008004 WORKERS COMPENSATION	3,914	4,087	2,044	0	(
6008006 LIFE INSURANCE	72	75	51	75	75
6008007 HEALTH INSURANCE	31,568	29,323	26,516	39,543	39,543
6008009 RETIREE HEALTH INSURANCE	34,307	39,193	15,848	31,562	31,562
6008010 DISABILITY INSURANCE	381	435	272	440	440
6008013 HEALTH INS - RETIRE INCENTIVE	1,219	0	0	0	C
0000080 Employee Benefits Totals	125,833	127,628	77,081	129,117	129,117
o Total for Div: 1001	963,965	990,541	602,280	1,002,979	1,002,979
	-513,063	-533,829	-361,320	-485,850	-485,850

# Law Department



Law County Attorney

# **Mission Statement**

To legally protect and indemnify Broome County Government in deliberations and actions by providing effective legal representation and advice to the County Executive, the Legislature, and all county departments and various boards.

# **Description**

- Draft resolutions, local laws, contracts, and other documents at the request of Broome County departments, boards, officers and employees.
- Defend the County of Broome, its officers and employees in all civil actions commenced against them in local, state, and federal courts and to initiate litigation on behalf of the county to recover money and property due the county.
- Assist county departments in resolving disputes with outside vendors, contractors, and landlords to avoid litigation when possible.
- Represent and advise the Broome County Legislature, the Board of Acquisition and Contract, the Public Library, Broome Community College, the Arena Board and other county legislative and advisory boards.
- Prosecute children who either break the law or need supervision in the name of the county and in the name of the state,
- Prosecute health code violations and illegal dumping cases.
- Represent the county in all administrative hearings and reviews at the local, state, and federal level.
- Represent the Director of Office of Management and Budget in his capacity as public administrator of decedent's estates.
- > Provide formal and informal legal advice to all departments, etc.

Assist the Department of Risk and Insurance in mitigating legal risk faced by the county.

# 2018 Objectives

- Continue our policy of vigorously defending the county and settling litigation only when it is clearly indicated to be in the best interest of the county to do so.
- Continue to assist county administration and legislators in county economic development initiatives.
- Assist county administration and legislators in continuing to deliver services to county residents.
- Assist county administration and legislators in reviewing and revising, when necessary, the Broome County Charter, local laws and resolutions.
- Continue to work with the Departments of Social Services, Probation and Youth Bureau in managing placement and other services for minors in our community.

# 2018 Budget Highlights

- > Maintained current level of services to county departments.
- Address increased case load from adoption of the New York State "Raise the Age" Legislation.

Law 11010001				As of 7/5/2017		
			2016	Current	2018	2018
Title of Position		<u>Grade/Unit</u>	<b>Actuals</b>	<u>Authorized</u>	<b>Requested</b>	<b>Recommended</b>
Full-Time Positions						
County Attorney		AT-6	1	1	1	1
Chief Assistant County	Attorney	AT-4	1	1	1	1
Senior Assistant County	/ Attorney	AT-3	1	1	1	1
Assistant County Attorn	ney II	AT-2	2	2	2	2
Assistant County Attorn	ney*	AT-1	1	1	2	2
Office Manager		16 Admin	1	1	1	1
Paralegal		15 Admin	1	1	1	1
Secretary		14 Admin	2	2	2	2
	Total Full-Time Positions	5	10	10	11	11
Part-time Positions None						
	Total Part-Time Positions	5	0	0	0	0
Total Positions			10	10	11	11

\* One position funded starting September 2018

.

## BROOME COUNTY GOVERNMENT REVENUE AND APPROPRIATION SUMMARY BY DEPARTMENT AND DIVISION

## FUND: 1010 General Operating DEPT: 11000000 Law DIV: 01 Law

Account	2016 Actuals	2017 Budget	2017 YTD Actuals As of 08/30/17	2018 Budget Requested	2018 Budget Recommended
1000000 Law					
0000002 Departmental Income					
5000310 COUNTY ATTORNEY FEES & CHARGES	180,863	257 <b>,</b> 775	82,521	257,775	257 <b>,</b> 775
5000428 OTHER CHARGES	11,541	7,400	15	7,400	7,400
0000002 Departmental Income Totals	192,404	265,175	82,536	265,175	265,175
0000007 Misc Interfund Revenues					
5000545 CREDIT CARD REBATES	19	0	25	0	0
5000546 Trust Account Inflows	6,493	0	0	0	0
0000007 Misc Interfund Revenues Totals	6,512	0	25	0	0
0000008 State Aid					
5000835 STATE AID	0	0	0	23,578	23,578
0000008 State Aid Totals	0	0	0	23,578	23,578
Rev Total for Div: 1101	198,916	265,175	82,561	288,753	288,753
0000010 Personnel Service 6001000 SALARIES FULL-TIME	643,717	660,844	375,944	677,999	677 <b>,</b> 999
0000010 Personnel Service Totals	643,717	660,844	375,944	677,999	677,999
0000040 Contractual Expenditures					
6004010 BOOKS AND SUBSCRIPTIONS	14,682	9,000	7,677	9,000	9,000
6004012 OFFICE SUPPLIES	2,751	3,528	1,104	3,000	3,000
6004100 POSTAGE AND FREIGHT	462	360	186	360	360
6004105 DUES AND MEMBERSHIPS	2,290	2,450	0	2,450	2,450
6004106 GENERAL OFFICE EXPENSES	246	200	178	200	200
6004139 Trust Account Outflows	1,526	0	0	0	(
6004160 MILEAGE AND PARKING-LOCAL	0	25	0	25	25
6004161 TRAVEL HOTEL AND MEALS	1,995	2,000	300	2,000	2,000
6004162 EDUCATION AND TRAINING	1,913	3,000	1,015	3,000	2,000
6004168 OTHER PERSONNEL EXPENSES	0	50	0	50	50

#### BROOME COUNTY GOVERNMENT REVENUE AND APPROPRIATION SUMMARY BY DEPARTMENT AND DIVISION

## FUND: 1010 General Operating DEPT: 11000000 Law DIV: 01 Law

Account	2016 Actuals	2017 Budget	2017 YTD Actuals As of 08/30/17	2018 Budget Requested	2018 Budget Recommended
6004196 COPYING MACHINE RENTALS	720	2,700	1,998	2,700	2,700
6004505 CONTRACTED DATA PROCESSING SER	17,055	17,700	10,194	18,095	18,095
6004534 JUROR FEES AND COURT EXPENSES	2,318	2,500	2,530	2,500	2,500
6004537 INVESTIGATIONS EXPENSES	457	1,000	0	1,000	1,000
6004538 LEGAL CHARGES AND FEES	14,823	100,000	3,028	30,000	25,000
6004541 STENOGRAPHIC SERVICES	4,325	6,000	2,879	6,000	6,000
0000040 Contractual Expenditures Totals	65,563	150,513	31,089	80,380	74,380
0000041 Chargeback Expenses					
6004602 INSURANCE PREMIUM CHARGEBACK	208	208	104	242	242
0000041 Chargeback Expenses Totals	208	208	104	242	242
0000060 Principal on Indebtedness					
6006008 PRINCIPAL ON CAPITAL LEASE	1,454	0	0	0	0
0000060 Principal on Indebtedness Totals	1,454	0	0	0	0
0000070 Interest on Indebtedness					
6007005 INTEREST ON CAPITAL LEASE	490	0	0	0	0
0000070 Interest on Indebtedness Totals	490	0	0	0	0
0000080 Employee Benefits					
6008001 STATE RETIREMENT	110,376	108,510	58,250	105,649	105,649
6008002 SOCIAL SECURITY	46,359	50,555	27,139	51,868	51,868
6008004 WORKERS COMPENSATION	3,381	3,679	1,840	3,589	3,589
6008006 LIFE INSURANCE	150	150	92	165	165 132,634
6008007 HEALTH INSURANCE	137,887 103,639	137,607 109,400	78,350 55,215	132,634 109,974	109,974
6008009 RETIREE HEALTH INSURANCE 6008013 HEALTH INS - RETIRE INCENTIVE	6,790	109,400	0	109,974	109,974
0000080 Employee Benefits Totals	408,582	409,901	220,886	403,879	403,879
Total for Div: 1101	1,120,014	1,221,466	628,023	1,162,500	1,156,500

#### BROOME COUNTY GOVERNMENT REVENUE AND APPROPRIATION SUMMARY BY DEPARTMENT AND DIVISION

## FUND: 1010 General Operating DEPT: 11000000 Law DIV: 01 Law

Account	2016 Actuals	2017 Budget	2017 YTD Actuals As of 08/30/17	2018 Budget Requested	2018 Budget Recommended
Total for Div: 11000000	-921,098	-956,291	-545,462	-873,747	-867,747

# Law DSS Legal Unit

## **Mission Statement**

Provide exemplary legal representation and counsel, to effectively support the many programs administered by the Broome County Department of Social Services.

## **Description**

The function of the Legal Unit is to represent the Department of Social Services effectively in court and administrative hearings, and to advise and furnish legal services in support of the department's many programs.

In representing the department's Child Welfare and Child Support Programs, the Legal Unit is the single highest volume user of Broome County Family Court. In 2016, Legal Unit Family Court appearances totaled 4,786.

The Legal Unit is the legal safeguard for Broome County's abused and neglected children. Complex Family Court cases involving child abuse, child neglect, and foster children accounted for 1,784 attorney appearances.

Revenue producing cases seeking reimbursement for public assistance and Medicaid expenditures accounted for 3,002 court appearances. Legal Unit attorneys also appear in significant appellate and other litigation, particularly litigation involving the department's Medical Assistance and Protective Services for Adults Programs, as well as cases involving permanence for foster children. Each of these cases involves extensive preparation and court time. Despite reorganizations, turnover of department administrative and line staff, and state and federal legislative changes that make recoveries of expenditures more difficult, in addition to its successful Medicaid activities, the Legal Unit continues to be extremely revenue positive. Non-child support collections involving personal injury, property, mortgage, and estate claims for 2016 totaled \$3,620,859, an increase of over \$45,000 from 2015. In 2017, Legal Unit non-child support collections are projected to exceed \$1,590,326. In 2017, child support collections representing recoveries of public assistance expenditures are projected to total an additional \$2.2M. Overall, Legal Unit 2017 collections are anticipated to total over \$3,791,166.

The Legal Unit also successfully has taken a leadership role in revenue producing "special endeavors" for Broome County. For example, Broome County's participation in New York State's Medicaid Provider Fraud Demonstration Project. Over 25 audits of local area providers involving over \$50 million in Medicaid claims were audited. From 2010 through 2012 over \$970,000 in recoveries were obtained through the Legal Unit's Medicaid compliance activities. In 2017, Legal Unit special endeavors resulted in over \$324K in additional revenues for Broome County. The Legal Unit also provides significant support for Broome's exemplary welfare fraud program.

In addition to actual monetary collections to reimburse cash welfare and Medicaid programs, the Legal Unit continued to obtain significant Medicaid cost savings through securing court orders requiring private health insurance to pay for health care, prior to Medicaid funds being expended. Legal Unit third party health insurance reimbursement efforts substantially contribute to over \$20 million annual Medicaid savings. These savings facilitate New York State's ability to ease its Medicaid financial burden on counties.

## 2018 Objectives

- Continue to be revenue positive, through obtaining substantial monetary recoveries to reimburse public assistance and Medicaid expenditures.
- Provide legal counsel to facilitate Social Services' as county's Persons In Need of Supervision (PINS) lead agency, and assure compliance with state mandated juvenile justice reforms, including facilitating legal compliance with juvenile detention reform initiatives to assure Broome County does not exceed New York State's Detention Block Grant funding.
- Maintain compliance with Federal Title IV-E standards, by assuring legally compliant court orders are obtained involving all foster children, thereby facilitating Broome County's continued receipt of substantial federal reimbursement.

DSS Legal Services 7/5/2017 2016 Current 2010 Title of Position Grade/Unit Actuals Authorized Request	8 2018 <u>sted Recommended</u>
Title of Position Grade/Unit Actuals Authorized Posue	sted <u>Recommended</u>
Title of Position <u>Grade/Unit</u> Actuals <u>Authorized</u> <u>Reques</u>	
Full-Time Positions	
Deputy County Attorney AT-5 1 1 1	1
Senior Assistant County AttorneyAT-3222	2
Assistant County Attorney II AT-2 2 4 4	4
Assistant County Attorney AT-1 2 0 0	0
Office Manager 16 Admin 1 1 1	1
Paralegal 15 Admin 1 1 1	1
Secretary 14 Admin 1 2 2	2
Keyboard Specialist9 Admin100	0
Total Full-Time Positions111111	11
Part-Time Positions	
None	-
Total Part-Time Positions000	0
Total Positions 11 11 11	11

### BROOME COUNTY GOVERNMENT REVENUE AND APPROPRIATION SUMMARY BY DEPARTMENT AND DIVISION

## FUND: 1010 General Operating DEPT: 11000000 Law

DIV: 02 Law-DSS Legal Unit

Account	2016 Actuals	2017 Budget	2017 YTD Actuals As of 08/30/17	2018 Budget Requested	2018 Budget Recommended
0000002 Departmental Income 5000313 CHARGEBACKS - D S S	1,116,069	1,098,811	496,869	1,152,368	1,146,031
0000002 Departmental Income Totals	1,116,069	1,098,811	496,869	1,152,368	1,146,031
0000007 Misc Interfund Revenues 5000545 CREDIT CARD REBATES	46	0	17	0	0
0000007 Misc Interfund Revenues Totals	46	0	17	0	0
Rev Total for Div: 1102	1,116,115	1,098,811	496,886	1,152,368	1,146,031
0000010 Personnel Service					
6001000 SALARIES FULL-TIME	731,992	711,887	429,453	731,237	726,195
6001002 SALARIES TEMPORARY	0	0	0	12,008	12,008
0000010 Personnel Service Totals	731,992	711,887	429,453	743,245	738,203
0000040 Contractual Expenditures					
6004010 BOOKS AND SUBSCRIPTIONS	13,959	13,000	9,874	13,000	13,000
6004012 OFFICE SUPPLIES	3,229	7,000	673	7,000	7,000
6004100 POSTAGE AND FREIGHT	381	500	170 480	500 1,600	500 1,600
6004105 DUES AND MEMBERSHIPS	755	1,600	480	200	200
6004106 GENERAL OFFICE EXPENSES 6004137 ADVERTISING AND PROMOTION EXPE	121	500	0	500	500
6004137 ADVERTISING AND PROMOTION EXPE 6004161 TRAVEL HOTEL AND MEALS	2,054	1,700	1,275	1,700	1,700
6004161 TRAVEL HOTEL AND MEANS 6004162 EDUCATION AND TRAINING	1,148	1,000	1,199	1,000	1,000
6004162 EDUCATION AND TRAINING 6004168 OTHER PERSONNEL EXPENSES	60	180	0	180	180
6004536 WITNESS EXPENSES	0	1,500	0	1,500	1,500
6004538 LEGAL CHARGES AND FEES	13,790	12,000	5,133	12,000	12,000
6004541 STENOGRAPHIC SERVICES	0	500	98	500	500
0000040 Contractual Expenditures Totals	35,497	39,680	18,902	39,680	39,680

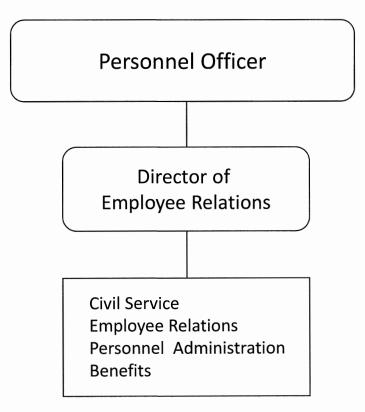
0000041 Chargeback Expenses

#### BROOME COUNTY GOVERNMENT REVENUE AND APPROPRIATION SUMMARY BY DEPARTMENT AND DIVISION

## FUND: 1010 General Operating DEPT: 11000000 Law DIV: 02 Law-DSS Legal Unit

Account	2016 Actuals	2017 Budget	2017 YTD Actuals As of 08/30/17	2018 Budget Requested	2018 Budget Recommended
	208	208	104	242	242
6004602 INSURANCE PREMIUM CHARGEBACK 6004609 DATA PROCESSING CHARGEBACKS	2,080	2,100	104	242	242
6004609 DATA PROCESSING CHARGEBACKS 6004617 DUPLICATING/PRINTING CHARGEBAC	2,080	2,100	433	773	773
6004617 DUPLICATING/PRINTING CHARGEBAC 6004618 OFFICE SUPPLIES CHARGEBACK	3,679	3,200	2,124	3,600	3,600
0000041 Chargeback Expenses Totals	6,123	6,458	2,661	4,615	4,615
0000080 Employee Benefits					
6008001 STATE RETIREMENT	133,991	120,181	70,859	126,292	125,383
6008002 SOCIAL SECURITY	53,188	54,478	30,606	56,859	56,473
6008004 WORKERS COMPENSATION	3,381	3,679	1,840	3,589	3,589
6008006 LIFE INSURANCE	161	165	110	165	165
6008007 HEALTH INSURANCE	128,527	131,259	92,216	147,012	147,012
6008009 RETIREE HEALTH INSURANCE	28,992	31,024	15,512	30,911	30,911
0000080 Employee Benefits Totals	348,240	340,786	211,143	364,828	363,533
o Total for Div: 1102	1,121,852	1,098,811	662,159	1,152,368	1,146,031
tal for Div: 11000000	-5,737	0	-165,273	0	0
tal for Dept: 11000000	-926,835	-956,291	-710,735	-873,747	-867,747

# Department of Personnel



# **Department of Personnel**

### **Mission Statement**

To fairly and equitably administer the provisions of the New York State Civil Service Law and the Broome County Civil Service Rules with respect to the offices and employment in the classified service of 43 Broome County departments and the civil divisions therein, as well as sixteen towns, seven villages, twelve school districts (except Binghamton) the Southern Tier East Regional Board, and the Broome County Soil and Water Conservation District. Labor relations consulting to towns, villages and Binghamton Sewage Treatment Facility is provided as necessary.

The department also administers various human resource functions of county government including employee relations, employee benefits, leaves of absence, record management, recruitment, training, and staff development.

In addition, the department is responsible for the administration of various federal, state and local laws, rules and regulations including the Taylor Law, Fair Labor Standards Act, Affordable Care Act and Family and Medical Leave Act.

### **Description**

The Broome County Department of Personnel is comprised of four functional units as follows:

The Civil Service Administration Unit administers New York State Civil Service Law, and develops and maintains the position classification plan. This unit also administers competitive examinations, certifies payrolls, reviews applicant qualifications, reviews and approves appointments and personnel changes, oversees state mandated roster card maintenance, certifies civil service eligible

lists, develops and maintains county civil service rules, provides advice, counsel and support to appointing authorities in the county, the towns, villages, school districts and special districts, and calculates all lay-offs for the county and the jurisdictions. All civil service functions are mandated by New York State Civil Service Law which forbids charging for any services; however, we can charge exam fees. The state continues to decentralize more exams which is time consuming for our staff. It is the goal of this unit to uphold the standards of merit and fitness in the hiring of all civil service employees, as required by the New York State Constitution. The unit continues to work with Information Technology in automating as much of these processes as possible to provide better service.

The Personnel Administration/Benefits Unit is responsible for the administration of county benefit programs (i.e. health insurance, life insurance, disability insurance, flexible spending accounts and retirement). This unit also administers the central records system (payroll and position control files), unemployment insurance, leaves of absence, is responsible for maintenance and updates of the Personnel Policy and Procedures Manual and Employee Handbook and maintains personnel files and state required roster cards under the guidance of the civil service unit. Other areas of responsibility include monitoring employee performance evaluations, salary and longevity administration, employee assistance program, recruitment, new employee orientation and development and coordination of programs to improve employee productivity and morale such as flu shot programs and coordination of special training requests. Support

is provided to the Director of Employee Relations by developing and producing specialized reports and researching employee histories. The unit ensures compliance with the Family and Medical Leave Act, Affordable Care Act, and COBRA Laws. There is coordination with the New York State Retirement System on special events such as early retirement incentives and seminars. This unit is responsible for the distribution of retirement information from the retirement system to the employees. The unit answers all employee verification requests. It is the goal of this unit to provide information services to the employees, department heads and supervisors of Broome County in an efficient and courteous manner.

The Director of Employee Relations is responsible for negotiating and administering eight collective bargaining agreements. This includes the handling of all grievances, disciplinary matters and improper practices as well as providing advice on topics such as attendance, performance and layoffs. The unit also monitors compliance with and offers guidance on a variety of laws pertaining to the human resource function including the Family and Medical Leave Act, Fair Labor Standards Act and Taylor Law. Issues regarding unemployment benefits, human rights complaints, and Federal Department of Labor and Equal Employment Opportunity Commission complaints are addressed by this unit. The director provides training to supervisors in the areas of discipline and contract administration and attempts to resolve issues in an informal manner. The goal is to work with county and union representatives to prevent potential problems and to resolve problems that do arise. The director seeks outcomes in the best interest of Broome County while also providing a fair and equitable workplace for the employees of Broome County.

In many cases, these outcomes alleviate costly legal expenses from arbitration hearings or other litigation. An example of such was the resolution of contract disputes with the Broome County Sheriff's Law Enforcement Officers Association. Working with union officials the county administration resolved this contract dispute shortly before interest arbitration hearings were to begin. Avoiding the expected long hearing, resolution of the contract disputes resulted in tremendous savings to both the county and union. This continuing cooperative relationship between the county administration and the various employee labor unions has proved to be successful and cost effective to both parties.

Cooperative efforts of county administration and unions have helped avoid costly and time-consuming arbitration hearings. There were no hearings in 2013 and 2014 and one in 2015, which resulted in a favorable decision for the county. There were no hearings in 2016. In late 2017 and 2018 we anticipate some arbitrage hearings taking place unless we avoid them through negotiation with the unions.

Contract negotiations will begin in late 2017 with the Amalgamated Transit Union (ATU) and Broome County Sheriff's Law Enforcement Union whose contracts expire on December 31,2017.

EEOC duties and responsibilities are performed by the Personnel Officer, the Director of Employee Relations and members of the Personnel Administration and Benefits Unit.

The responsibilities of this function include the following:

- Administration of the county affirmative action plan and policies, the Minority/Women's Business Enterprise and disadvantaged Enterprise programs.
- Education and training of department heads, managers, and staff to ensure that the county is compliant with federal and state legislation such as the New York State Human Rights Act, Federal Equal Employment Opportunity laws, the Americans with Disabilities Act (ADA), and New York State disability laws.
- Investigation of alleged discrimination, sexual harassment and non-compliant practices related to equal employment opportunity.
- Analysis of county employment processes including testing, hiring policies, training, promotion, to develop outreach and hiring programs to attract protected class candidates to county employment.
- Outreach activities including participation in public forums focusing on public employment opportunities, the civil service process, and application procedures.
- Consultation with county departments, contractors, and project managers to ensure that the County is in compliance with laws, regulations, and contractual agreements with federal and state funding agencies.

# 2018 Objectives

Continue to provide in-house training and education for county departments in the following areas; General management and supervision skills and defining the impact of Civil Service Law, federal and state labor laws, HIPAA, FMLA, FLSA and collective bargaining agreements on labor relations issues such as employment, discipline, and discharge issues.

Continue to expand automation of processes

- Establishment of certification of eligible candidates electronically for all eligible lists.
- Continue to work with New York State Civil Service to streamline access to exam information.
- Work with Information Technology to allow personnel forms, including benefit options, to be completed on-line.
- Update website and expand on available material.
- Continue the personnel file scanning project with the goal of all files available online in early 2017.

Provide education and training to department staff

- Identify appropriate training to enhance employee skills and improve efficiency.
- Utilize New York State Department of Civil Service, NYSAC, and various human resources associations free or low cost training.
- > Expand training and education for civil service jurisdictions
  - Updates on civil service requirements
- Continue to support the county administration efforts to provide labor relations and human resource support services to municipalities throughout the county.

Continue to support the implementation of the PeopleSoft software, Human Resource upgrade, and paperless human resources efforts and to analyze and streamline departmental procedures to match the new system. Since the inception of the new PeopleSoft program, our efforts have accounted for 15-20% of the HR/Benefits units' time.

# 2018 Budget Highlights

- Civil Service Application Fee is revenue from civil service exam fees and estimated to be \$15,000 in 2018.
- Health Care Administration The Risk and Insurance department is charged for the salary and fringe benefits of the Personnel Assistant position responsible for benefits administration. That revenue shown in Health Care administration is included in the 2018 budget for \$53,747.
- The Risk and Insurance department is charged back for administrative services of the Secretary to the Personnel Officer. This revenue is recorded in Other Departmental Chargeback. The 2018 amount budgeted is \$26,000.
- Reorganization of the department in mid-2016 in anticipation of the retirement of a long-term Personnel Assistant in late 2016 consisted of a realignment of responsibilities with no addition of staff. This has resulted in cross training of staff. Our part-time Clerk assumed the full-time duties of Personnel Assistant and is continuing his orientation to his new duties. This position is involved in all personnel transactions and has a long training period. The Clerk position has not been filled.

Personnel 13000001			As of 7/5/2017		
		2016	Current	2018	2018
Title of Position	<u>Grade/Unit</u>		Authorized	Requested	Recommended
Full-Time Positions					
Personnel Officer	H Admin	1	1	1	1
Director of Employee Relations	E Admin	1	1	1	1
Senior Personnel Associate *	18 Admin	2	2	2	2
Secretary to Personnel Officer	14 Admin	1	1	1	1
Personnel Assistant	11 Admin	4	4	4	4
Benefits Assistant	11 Admin	0	0	0	0
Keyboard Specialist	9 Admin	1	1	1	1
Total Full-Time Position	5	10	10	10	10
Part-Time Positions					
Clerk	7 Admin	1	1	1	1
Total Part-Time Position	5	1	1	1	1
Total Positions		11	11	11	11

\* One position unfunded since 2013. Funding restored in 2016.

#### BROOME COUNTY GOVERNMENT REVENUE AND APPROPRIATION SUMMARY BY DEPARTMENT

#### FUND: 1010 General Operating DEPT: 13000000 Personnel

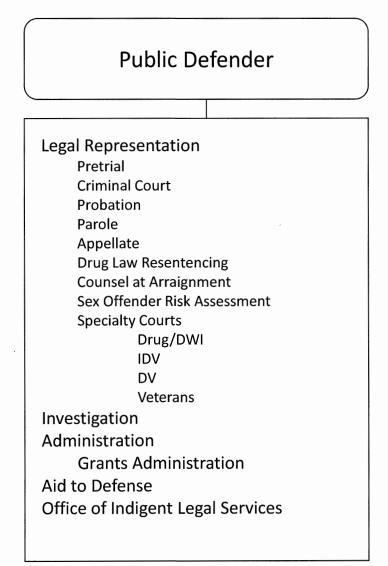
Account	2016 Actuals	2017 Budget	2017 YTD Actuals As of 08/30/17	2018 Budget Requested	2018 Budget Recommended
0000002 Departmental Income					
5000204 CIVIL SERVICE APPLICATION FEE	12,360	15,000	6,215	15,000	15,000
5000301 HEALTH CARE ADMINISTRATION	42,183	49,373	0	53,747	53,747
5000333 OTHER DEPARTMENTAL CHARGEBACK	26,000	26,000	0	26,000	26,000
0000002 Departmental Income Total	80,543	90,373	6,215	94,747	94,747
0000007 Misc Interfund Revenues			<u>^</u>		
5000546 Trust Account Inflows	27,681	0	0	0	0
0000007 Misc Interfund Revenues Total	27,681	0	0	0	C
Totals for Dept: 13000000	108,224	90,373	6,215	94,747	94,747
0000010 Personnel Service					457 000
6001000 SALARIES FULL-TIME	456,004	453,666	272,356	457,203	457,203
6001000 SALARIES FULL-TIME 6001001 SALARIES PART-TIME	12,469	12,374	0	12,241	12,241
6001000 SALARIES FULL-TIME					12,241 4,500
6001000 SALARIES FULL-TIME 6001001 SALARIES PART-TIME 6001002 SALARIES TEMPORARY	12,469 2,930	12,374 4,100	0 1,546	12,241 4,500	457,203 12,241 4,500 1,000 474,944
6001000 SALARIES FULL-TIME 6001001 SALARIES PART-TIME 6001002 SALARIES TEMPORARY 6001003 SALARIES OVERTIME	12,469 2,930 72	12,374 4,100 1,000	0 1,546 0	12,241 4,500 1,000 474,944	12,241 4,500 1,000
6001000 SALARIES FULL-TIME 6001001 SALARIES PART-TIME 6001002 SALARIES TEMPORARY. 6001003 SALARIES OVERTIME 00000010 Personnel Service Totals 00000040 Contractual Expenditures 6004012 OFFICE SUPPLIES	12,469 2,930 72 471,475	12,374 4,100 1,000 471,140	0 1,546 0 273,902 474	12,241 4,500 1,000 474,944	12,241 4,500 1,000 474,944
6001000 SALARIES FULL-TIME 6001001 SALARIES PART-TIME 6001002 SALARIES TEMPORARY. 6001003 SALARIES OVERTIME 0000010 Personnel Service Totals 00000040 Contractual Expenditures 6004012 OFFICE SUPPLIES 6004105 DUES AND MEMBERSHIPS	12,469 2,930 72 471,475 1,212 315	12,374 4,100 1,000 471,140	0 1,546 0 273,902 474 100	12,241 4,500 1,000 474,944 1,250 400	12,241 4,500 1,000 474,944 1,250 400
6001000 SALARIES FULL-TIME 6001001 SALARIES PART-TIME 6001002 SALARIES TEMPORARY. 6001003 SALARIES OVERTIME 0000010 Personnel Service Totals 0000040 Contractual Expenditures 6004012 OFFICE SUPPLIES 6004105 DUES AND MEMBERSHIPS 6004106 GENERAL OFFICE EXPENSES	12,469 2,930 72 471,475 1,212 315 15	12,374 4,100 1,000 471,140 1,500 400 300	0 1,546 0 273,902 474 100 0	12,241 4,500 1,000 474,944 1,250 400 300	12,241 4,500 1,000 474,944 1,250 400 300
6001000 SALARIES FULL-TIME 6001001 SALARIES PART-TIME 6001002 SALARIES TEMPORARY. 6001003 SALARIES OVERTIME 0000010 Personnel Service Totals 0000040 Contractual Expenditures 6004012 OFFICE SUPPLIES 6004105 DUES AND MEMBERSHIPS 6004106 GENERAL OFFICE EXPENSES 6004137 ADVERTISING AND PROMOTION EXPE	12,469 2,930 72 471,475 1,212 315 15 178	12,374 4,100 1,000 471,140 1,500 400 300 150	0 1,546 0 273,902 474 100 0 220	12,241 4,500 1,000 474,944 1,250 400 300 150	12,241 4,500 1,000 474,944 1,250 400 300 150
6001000 SALARIES FULL-TIME 6001001 SALARIES PART-TIME 6001002 SALARIES TEMPORARY. 6001003 SALARIES OVERTIME 0000010 Personnel Service Totals 0000040 Contractual Expenditures 6004012 OFFICE SUPPLIES 6004105 DUES AND MEMBERSHIPS 6004106 GENERAL OFFICE EXPENSES 6004137 ADVERTISING AND PROMOTION EXPE 6004139 Trust Account Outflows	12,469 2,930 72 471,475 1,212 315 15 178 15,341	12,374 4,100 1,000 471,140 1,500 400 300 150 0	0 1,546 0 273,902 474 100 0 220 0	12,241 4,500 1,000 474,944 1,250 400 300 150 0	12,241 4,500 1,000 474,944 1,250 400 300 150
6001000 SALARIES FULL-TIME 6001001 SALARIES PART-TIME 6001002 SALARIES TEMPORARY. 6001003 SALARIES OVERTIME 0000010 Personnel Service Totals 00000010 Personnel Service Totals 6004012 OFFICE SUPPLIES 6004105 DUES AND MEMBERSHIPS 6004105 DUES AND MEMBERSHIPS 6004106 GENERAL OFFICE EXPENSES 6004137 ADVERTISING AND PROMOTION EXPE 6004139 Trust Account Outflows 6004160 MILEAGE AND PARKING-LOCAL	12,469 2,930 72 471,475 1,212 315 15 178 15,341 185	12,374 4,100 1,000 471,140 1,500 400 300 150 0 50	0 1,546 0 273,902 474 100 0 220 0 0	12,241 4,500 1,000 474,944 1,250 400 300 150 0 50	12,241 4,500 1,000 474,944 1,250 400 300 150 (50)
6001000 SALARIES FULL-TIME 6001001 SALARIES PART-TIME 6001002 SALARIES TEMPORARY. 6001003 SALARIES OVERTIME 0000010 Personnel Service Totals 00000010 Personnel Service Totals 6004012 OFFICE SUPPLIES 6004105 DUES AND MEMBERSHIPS 6004105 DUES AND MEMBERSHIPS 6004106 GENERAL OFFICE EXPENSES 6004137 ADVERTISING AND PROMOTION EXPE 6004139 Trust Account Outflows 6004160 MILEAGE AND PARKING-LOCAL 6004161 TRAVEL HOTEL AND MEALS	12,469 2,930 72 471,475 1,212 315 15 178 15,341 185 1,745	12,374 4,100 1,000 471,140 1,500 400 300 150 0 50 2,600	0 1,546 0 273,902 474 100 0 220 0 0 0 540	12,241 4,500 1,000 474,944 1,250 400 300 150 0 50 2,600	12,24 4,500 1,000 474,944 1,256 400 300 156 2,600
6001000 SALARIES FULL-TIME 6001001 SALARIES PART-TIME 6001002 SALARIES TEMPORARY. 6001003 SALARIES OVERTIME 0000010 Personnel Service Totals 0000010 Personnel Service Totals 0000012 OFFICE SUPPLIES 6004105 DUES AND MEMBERSHIPS 6004105 DUES AND MEMBERSHIPS 6004106 GENERAL OFFICE EXPENSES 6004137 ADVERTISING AND PROMOTION EXPE 6004139 Trust Account Outflows 6004160 MILEAGE AND PARKING-LOCAL 6004161 TRAVEL HOTEL AND MEALS 6004162 EDUCATION AND TRAINING	12,469 2,930 72 471,475 1,212 315 15 178 15,341 185 1,745 620	12,374 4,100 1,000 471,140 1,500 400 300 150 0 50 2,600 650	0 1,546 0 273,902 474 100 0 220 0 0	12,241 4,500 1,000 474,944 1,250 400 300 150 0 50	12,24 4,50 1,00 474,94 1,25 40 30 15 5 2,60 65
6001000 SALARIES FULL-TIME 6001001 SALARIES PART-TIME 6001002 SALARIES TEMPORARY. 6001003 SALARIES OVERTIME 0000010 Personnel Service Totals 0000010 Personnel Service Totals 0000010 Personnel Service Totals 0000010 Personnel Service Totals 6004012 OFFICE SUPPLIES 6004105 DUES AND MEMBERSHIPS 6004106 GENERAL OFFICE EXPENSES 6004137 ADVERTISING AND PROMOTION EXPE 6004139 Trust Account Outflows 6004160 MILEAGE AND PARKING-LOCAL 6004161 TRAVEL HOTEL AND MEALS 6004162 EDUCATION AND TRAINING 6004163 MANAGEMENT TRAINING PROGRAM	12,469 2,930 72 471,475 1,212 315 15 178 15,341 185 1,745 620 0	12,374 4,100 1,000 471,140 1,500 400 300 150 0 50 2,600 650 100	0 1,546 0 273,902 474 100 0 220 0 0 0 540 350	12,241 4,500 1,000 474,944 1,250 400 300 150 0 50 2,600 650	12,24 4,500 1,000 474,94 1,250 400 300 155 2,600 655 10
6001000 SALARIES FULL-TIME 6001001 SALARIES PART-TIME 6001002 SALARIES TEMPORARY. 6001003 SALARIES OVERTIME 0000010 Personnel Service Totals 0000010 Personnel Service Training Program 0001010 Personnel Service Totals 0000010 Personnel Service Totals 00010 Personnel	12,469 2,930 72 471,475 1,212 315 15 178 15,341 185 1,745 620 0 0	12,374 4,100 1,000 471,140 1,500 400 300 150 0 50 2,600 650 100 100	0 1,546 0 273,902 474 100 0 220 0 0 0 540 350 0	12,241 4,500 1,000 474,944 1,250 400 300 150 0 50 2,600 650 100	12,241 4,500 1,000 474,944 1,250 400 300 150
6001000 SALARIES FULL-TIME 6001001 SALARIES PART-TIME 6001002 SALARIES TEMPORARY. 6001003 SALARIES OVERTIME 0000010 Personnel Service Totals 0000010 Personnel Service Totals 0000010 Personnel Service Totals 0000010 Personnel Service Totals 6004012 OFFICE SUPPLIES 6004105 DUES AND MEMBERSHIPS 6004106 GENERAL OFFICE EXPENSES 6004137 ADVERTISING AND PROMOTION EXPE 6004139 Trust Account Outflows 6004160 MILEAGE AND PARKING-LOCAL 6004161 TRAVEL HOTEL AND MEALS 6004162 EDUCATION AND TRAINING 6004163 MANAGEMENT TRAINING PROGRAM	12,469 2,930 72 471,475 1,212 315 15 178 15,341 185 1,745 620 0	12,374 4,100 1,000 471,140 1,500 400 300 150 0 50 2,600 650 100	0 1,546 0 273,902 474 100 0 220 0 220 0 0 540 350 0 0 0	12,241 4,500 1,000 474,944 1,250 400 300 150 0 50 2,600 650 100 100	12,241 4,500 1,000 474,944 1,250 400 300 150 ( 50 2,600 650 100

#### BROOME COUNTY GOVERNMENT REVENUE AND APPROPRIATION SUMMARY BY DEPARTMENT

#### FUND: 1010 General Operating DEPT: 13000000 Personnel

Account	2016 Actuals	2017 Budget	2017 YTD Actuals As of 08/30/17	2018 Budget Requested	2018 Budget Recommended
0000040 Contractual Expenditures Totals	19,687	9,800	3,924	11,550	11,550
0000041 Chargeback Expenses					
6004602 INSURANCE PREMIUM CHARGEBACK	358	357	179	412	412
0000041 Chargeback Expenses Totals	358	357	179	412	412
0000060 Principal on Indebtedness		0	0	0	
6006008 PRINCIPAL ON CAPITAL LEASE	842	0	0	0	0
0000060 Principal on Indebtedness Totals	842	0	0	0	C
0000070 Interest on Indebtedness					
6007005 INTEREST ON CAPITAL LEASE	23	0	0	0	C
0000070 Interest on Indebtedness Totals	23	0	0	0	(
0000080 Employee Benefits					
6008001 STATE RETIREMENT	77,819	73,666	41,803	73,881	73,883
6008002 SOCIAL SECURITY	32,684	34,706	18,812	35,912	35,912
6008004 WORKERS COMPENSATION 6008006 LIFE INSURANCE	2,306 152	2,543 150	1,272 100	2,420 150	2,420 150
6008000 HEALTH INSURANCE	133,024	133,725	83,658	139,006	139,006
6008009 RETIREE HEALTH INSURANCE	95,440	104,600	50,808	93,895	93,895
6008011 UNEMPLOYMENT INSURANCE	7	. 0	0	0	, (
6008012 EMPLOYEE TUITION REIMBURSEMENT	14,166	12,000	7,000	12,000	12,000
6008013 HEALTH INS - RETIRE INCENTIVE	4,512	0	0	0	(
0000080 Employee Benefits Totals	360,110	361,390	203,453	357,264	357,264
Totals for Dept: 13000000	852,495	842,687	481,458	844,170	844,170
al for Dept: 13000000	-744,271	-752,314	-475,243	-749,423	-749,423

# Public Defender



# **Public Defender**

# **Mission Statement**

To defend all indigent persons accused of crimes and offenses punishable by jail.

# Description

The Public Defender provides legal representation to all indigent persons accused of crimes or offenses in Broome County. This office acts as defense counsel from arraignment through trial and all stages of appeal for cases ranging from simple violations to homicides. This involves the full range of investigatory, pretrial, and appellate representation required in criminal cases. The office services each of the nineteen Village and Town Justice Courts, the Binghamton City Court, the Broome County Court, and all higher Appellate Courts. Attorneys and Investigators are on call twenty-four hours a day, seven days a week to assist recent arrestees.

# 2018 Objectives

> Ensure sufficient resources to provide effective representation.

### **2018 Budget Highlights**

- Sex Offender Risk Assessments (SORA) remain constant as do their appeals with an increase in SORA modification hearings.
- Problem solving courts (e.g. Drug Court/Veterans Court/DWI Court, IDV Court, DV Court).
- Rockefeller Drug Resentencing Cases.
- Leandra's Law Ignition Interlock Device (IID).
- > Counsel at First Appearance.

Public Defender 14000001			As of 7/5/2017		
		2016	Current	2018	2018
Title of Position	Grade/Unit		Authorized	Requested	Recommended
<u></u>					
Full-Time Positions					
Public Defender	AT-6	1	1	1	1
Chief Assistant Public Defender	AT-4	1	1	1	1
Senior Assistant Public Defender	AT-3	3	3	3	3
Assistant Public Defender II	AT-2	3	3	3	3
Assistant Public Defender I	AT-1	3	3	3	3
Chief Investigator - Public Defender	27 Admin	1	1	1	1
Investigator - Public Defender	21 Admin	1	1	1	1
Secretary	13 CSEA	1	1	1	1
Stenographic Secretary	13 CSEA	1	1	1	1
Intake Specialist	11 CSEA	3	3	3	3
Keyboard Specialist	8 CSEA	2	2	2	2
Receptionist Typist	6 CSEA	1	1	1	1
Total Full-Time Position	S	21	21	21	21
Part-Time Positions					
		0	0	0	0
Total Part-Time Position	S	0	0	0	0
Total Positions		21	21	21	21
			<u> </u>	<u> </u>	<u> </u>

#### BROOME COUNTY GOVERNMENT REVENUE AND APPROPRIATION SUMMARY BY DEPARTMENT

#### FUND: 1010 General Operating DEPT: 14000000 Public Defender

Account	2016 Actuals	2017 Budget	2017 YTD Actuals As of 08/30/17	2018 Budget Requested	2018 Budget Recommended
0000002 Departmental Income					
5000110 PUBLIC DEFENDER SERVICES	1,447	1,750	170	0	0
0000002 Departmental Income Total	1,447	1,750	170	0	0
0000007 Misc Interfund Revenues					
5000534 TRANSFER FROM INSURANCE RESERV	1,679	5,162	5,162	0	0
5000545 CREDIT CARD REBATES	103	0	20	0	C
0000007 Misc Interfund Revenues Total	1,782	5,162	5,182	0	0
0000008 State Aid					
5000802 INDIGENT PAROLEES	13,550	10,000	0	8,000	8,000
5000818 MAJOR OFFENCE PUBLIC DEFENDER	10,729	10,100	20,127	15,000	15,00
0000008 State Aid Total	24,279	20,100	20,127	23,000	23,000
Totals for Dept: 14000000	27,508	27,012	25,479	23,000	23,000
0000010 Personnel Service					
6001000 SALARIES FULL-TIME	1,187,587	1,310,991	721,067	1,290,665	1,290,665
0000010 Personnel Service Totals	1,187,587	1,310,991	721,067	1,290,665	1,290,665
0000040 Contractual Expenditures					
6004010 BOOKS AND SUBSCRIPTIONS	18,238	12,000	14,733	15,000	15,00
6004012 OFFICE SUPPLIES	8,534	11,150	5,416	12,000	12,000
,6004041 PHOTOGRAPHIC SUPPLIES	0	75	0	75	7.
6004046 GAS OIL GREASE AND DIESEL FUEL	0	50	0	50	5
6004100 POSTAGE AND FREIGHT	0	100	28	100	10
6004105 DUES AND MEMBERSHIPS	0	200	0	100	10
6004106 GENERAL OFFICE EXPENSES	7,142	7,000	609	7,500	7,50
6004131 PHOTOGRAPHIC EXPENSES	0	50	0	50	5
6004160 MILEAGE AND PARKING-LOCAL	16,225	14,500	7,238	14,000	14,00
6004161 TRAVEL HOTEL AND MEALS	232	100	0	100	10

#### BROOME COUNTY GOVERNMENT REVENUE AND APPROPRIATION SUMMARY BY DEPARTMENT

#### FUND: 1010 General Operating DEPT: 14000000 Public Defender

Account	2016 Actuals	2017 Budget	2017 YTD Actuals As of 08/30/17	2018 Budget Requested	2018 Budget Recommended
6004162 EDUCATION AND TRAINING	50	700	50	500	500
6004168 OTHER PERSONNEL EXPENSES	0	100	60	180	180
6004169 DAY TRIP MEAL REIMBURSEMENT	0	50	0	50	50
6004196 COPYING MACHINE RENTALS	3,915	5,500	3,163	5,500	5,500
6004200 PROPERTY LOSS	0	4,861	4,861	0	0
6004203 INSURANCE CLAIMS	1,679	302	302	0	0
6004255 CONTRACTED SERVICES	0	12,000	2,450	12,000	12,000
6004536 WITNESS EXPENSES	17,084	12,000	2,247	12,000	11,000
6004538 LEGAL CHARGES AND FEES	1,423	850	2,110	3,000	3,000
6004541 STENOGRAPHIC SERVICES	2,186	1,300	912	3,000	3,000
0000040 Contractual Expenditures Totals	76,708	82,888	44,179	85,205	84,205
0000041 Chargeback Expenses					
6004602 INSURANCE PREMIUM CHARGEBACK	1,485	3,313	1,657	4,554	4,554
6004615 GASOLINE CHARGEBACK	1,493	2,250	421	2,250	2,250
6004616 FLEET SERVICE CHARGEBACK	3,876	4,313	4,312	4,500	4,500
6004626 TRANSPORTATION SERVICES CHARGE	6,142	6,180	6,180	6,142	6,142
0000041 Chargeback Expenses Totals	12,996	16,056	12,570	17,446	17,446
0000060 Principal on Indebtedness					
6006008 PRINCIPAL ON CAPITAL LEASE	1,116	0	0	0	0
0000060 Principal on Indebtedness Totals	1,116	0	0	0	0
0000070 Interest on Indebtedness					
6007005 INTEREST ON CAPITAL LEASE	338	0	0	0	0
0000070 Interest on Indebtedness Totals	338	0	0	0	0
0000080 Employee Benefits					
6008001 STATE RETIREMENT	217,949	218,840	116,577	214,952	214,952
6008002 SOCIAL SECURITY	85,577	100,290	52,330	98,733	98,733
6008004 WORKERS COMPENSATION	7,472	7,909	3,955	8,082	8,082
6008006 LIFE INSURANCE	292	330	180	315	315
6008007 HEALTH INSURANCE	219,513	236,296	115,105	210,222	210,222
6008009 RETIREE HEALTH INSURANCE	23,320	23,321	18,519	39,638	39,638
6008010 DISABILITY INSURANCE	637	697	429	705	705

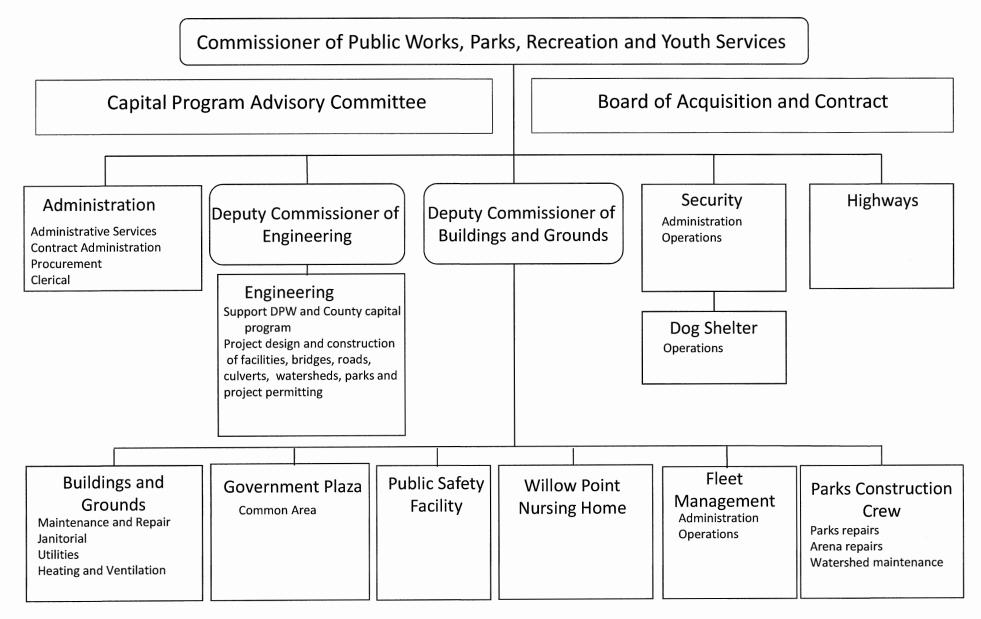
#### BROOME COUNTY GOVERNMENT REVENUE AND APPROPRIATION SUMMARY BY DEPARTMENT

•

FUND: 1010 General Operating DEPT: 14000000 Public Defender

Account	2016 Actuals	2017 Budget	2017 YTD Actuals As of 08/30/17	2018 Budget Requested	2018 Budget Recommended
0000080 Employee Benefits Totals	554,760	587,683	307,095	572,647	572,647
Exp Totals for Dept: 14000000	1,833,505	1,997,618	1,084,911	1,965,963	1,964,963
Total for Dept: 14000000	-1,805,997	-1,970,606	-1,059,432	-1,942,963	-1,941,963

# Public Works, Parks, Recreation and Youth Services



# Public Works, Parks, Recreation and Youth Services Administration

# **Mission Statement**

To provide leadership, management, oversite and support to all divisions within the Public Works, Parks, Recreation and Youth Services Department.

# Description

Provides general administrative functions to other divisions of the department including management and leadership support related to coordination between the department divisions and the executive and legislative branches of the county government. This includes support with capital improvement program planning and implementation, as well as division budgeting and support with general administrative needs.

# 2018 Objectives

- To provide high-quality management of all department divisions with an emphasis on continued first-class service of Public Works functions to both county staff and residents of Broome County.
- To provide effectual and cost-effective guidance and organizational leadership with the primary goal of maintaining and improving the physical attributes of Broome County through good planning and implementation of the county's capital improvement program.

## **2018 Budget Highlights**

To continue to provide the administrative resources and management support necessary for the Department of Public Works, Parks, Recreation and Youth Services to maintain existing levels of service.

Public Works, Parks, Recreation & Youth Services Administration	15010001		As of 7/5/2017		
Title of Position	<u>Grade</u> /	2016 <u>/Unit Actuals</u>	Current <u>Authorized</u>	2018 <u>Requested</u>	2018 <u>Recommended</u>
<u>Full-Time Positions</u> Commissioner of Public Works, Parks, Recreation Principal Account Clerk* To	& Youth Services I Admir 13 CSE Ital Full-Time Positions		1 0 1	1 0 1	1 0 1
<u>Part-Time Positions</u> None To	tal Part-Time Positions	0	0	0	0
Total Positions		2	1	1	1

\*Transferred to the Office of Management and Budget 2017

#### BROOME COUNTY GOVERNMENT REVENUE AND APPROPRIATION SUMMARY BY DEPARTMENT AND DIVISION

#### FUND: 1010 General Operating DEPT: 15000000 Public Works DIV: 01 DPW-Admin

Account	2016 Actuals	2017 Budget	2017 YTD Actuals As of 08/30/17	2018 Budget Requested	2018 Budget Recommended
15000000 Public Works					
0000002 Departmental Income 5000333 OTHER DEPARTMENTAL CHARGEBACK	128,196	129,683	0	64,881	64,881
0000002 Departmental Income Totals	128,196	129,683	0	64,881	64,881
Rev Total for Div: 1501	128,196	129,683	0	64,881	64,881
0000010 Personnel Service 6001000 SALARIES FULL-TIME	147,587	89,599	51,034	89 <b>,</b> 359	89 <b>,</b> 359
0000010 Personnel Service Totals	147,587	89,599	51,034	89,359	89,359
0000040 Contractual Expenditures					
6004012 OFFICE SUPPLIES 6004196 COPYING MACHINE RENTALS	133 1,028	686 1,962	525 1,304	750 1,980	750 1,980
0000040 Contractual Expenditures Totals	1,161	2,648	1,829	2,730	2,730
0000041 Chargeback Expenses 6004602 INSURANCE PREMIUM CHARGEBACK	5,124	6,267	3,134	602	602
0000041 Chargeback Expenses Totals	5,124	6,267	3,134	602	602
0000060 Principal on Indebtedness 6006008 PRINCIPAL ON CAPITAL LEASE	692	0	0	0	0
0000060 Principal on Indebtedness Totals	692	0	0	0	0
0000070 Interest on Indebtedness 6007005 INTEREST ON CAPITAL LEASE	240	0	0	0	0
0000070 Interest on Indebtedness Totals	240	0	0	0	0

108

#### BROOME COUNTY GOVERNMENT REVENUE AND APPROPRIATION SUMMARY BY DEPARTMENT AND DIVISION

#### FUND: 1010 General Operating DEPT: 15000000 Public Works DIV: 01 DPW-Admin

Account	2016 Actuals	2017 Budget	2017 YTD Actuals As of 08/30/17	2018 Budget Requested	2018 Budget Recommended
0000080 Employee Benefits					
6008001 STATE RETIREMENT	23,429	15,931	8,815	16,103	16,103
6008002 SOCIAL SECURITY	10,859	6,854	3,699	6,836	6,836
6008004 WORKERS COMPENSATION	665	745	373	492	492
6008006 LIFE INSURANCE	29	15	9	15	15
6008007 HEALTH INSURANCE	20,536	16,461	9,602	16,402	16,402
6008009 RETIREE HEALTH INSURANCE	42,869	42,869	29,665	59,116	59 <b>,</b> 116
6008010 DISABILITY INSURANCE	79	0	0	0	0
0000080 Employee Benefits Totals	98,466	82,875	52,163	98,964	98,964
• Total for Div: 1501	253,270	181,389	108,160	191,655	191,655
al for Div: 15000000	-125,074	-51,706	-108,160	-126,774	-126,774

# Public Works, Parks, Recreation and Youth Services Buildings and Grounds

# **Mission Statement**

Provide a diverse range of efficient and cost-effective high-quality services, which will ensure uninterrupted facility utilization while providing an atmosphere of professionalism to both internal and external customers.

# **Description**

Provide primary maintenance operations to the Court House complex, the fleet garage, George Harvey Justice Building, Edwin L. Crawford County Office Building, public safety facility, dog shelter, and Intermodal.

Provide secondary maintenance operations to the Binghamton Regional Airport Library, Arena, Forum, Health Department, Public Transportation, Social Services, Department of Motor Vehicles, and Willow Point Nursing Home.

Provide primary maintenance operations of the Governmental Plaza under the tripartite agreement.

# 2018 Objectives

- Provide a pleasant, safe, and healthy environment for Broome County employees and external customers.
- To minimize risk to county employees and residents from natural and man-made disasters.
- > To maximize facility assets by minimizing equipment failure.

# 2018 Budget Highlights

- Maintain physical betterments of county in a cost-effective manner.
- > Assist other department divisions utilizing part-time labor.

Public Works,Parks, Recreation & Youth Services 15020 Buildings & Grounds	101	2016	As of 7/5/2017 Current	2018	2018
<u>Title of Position</u>	<u>Grade/Unit</u>		Authorized	Requested	Recommended
Full-Time Positions					
Deputy Commissioner of Public Works, Parks, Recreation					
& Youth Services/Buildings & Grounds	F Admin	1	1	1	1
Facilities Manager	22 BAPA	4	4	4	4
Park Operations Manager	AFSCME	1	1	1	1
Electrician	AFSCME	2	2	2	2
Senior Maintenance Mechanic	AFSCME	10	10	10	10
Stationary Engineer	AFSCME	2	2	2	2
Construction Worker	AFSCME	3	3	3	3
HVAC Systems Technician III*	AFSCME	5	4	4	4
Custodial Supervisor	AFSCME	1	1	1	1
Custodial Worker	AFSCME	13	13	13	13
	II-Time Positions	42	41	41	41
Part-Time Positions					
None					
Total Pa	t-Time Positions	0	0	0	0
Total Positions		42	41	41	41

\* One position unfunded since 2014 abolished in 2017

#### BROOME COUNTY GOVERNMENT REVENUE AND APPROPRIATION SUMMARY BY DEPARTMENT AND DIVISION

#### FUND: 1010 General Operating DEPT: 15000000 Public Works

#### DIV: 02 DPW-Bldgs/Grounds

Account	2016 Actuals	2017 Budget	2017 YTD Actuals As of 08/30/17	2018 Budget Requested	2018 Budget Recommended
0000002 Departmental Income					
5000186 REIMBURSEMENT - GOVERNMENT PLA	156,358	158,000	166,752	162,016	162,016
5000302 BUILDING SERVICE CHARGEBACKS	366,002	486,620	146,074	478,660	478,660
5000312 RENTAL CHARGEBACKS	60,430	108,774	0	51,102	51,102
5000440 CHARGEBACK OF SERVICES PROVIDE	0	0	55	0	0
0000002 Departmental Income Totals	582,790	753,394	312,881	691,778	691,778
0000006 Sale of Prop and Comp for Loss					
5000510 SALE OF SCRAP & EXCESS MATERIA	11,168	5,000	3,013	9,000	9,000
0000006 Sale of Prop and Comp for Loss Tot	als 11,168	5,000	3,013	9,000	9,000
0000007 Misc Interfund Revenues					
5000533 UNCLASSIFIED REVENUES	1,500	0	26	2,000	2,000
5000534 TRANSFER FROM INSURANCE RESERV	5,313	4,348	4,757	2,000	2,000
5000545 CREDIT CARD REBATES	234	0	105	0	0
0000007 Misc Interfund Revenues Totals	7,047	4,348	4,888	2,000	2,000
0000008 State Aid					
5000808 OTHER STATE AID	0	0	29,064	0	0
5000809 STATE AID - COURT FACILITIES	395,040	400,000	437,766	430,000	430,000
0000008 State Aid Totals	395,040	400,000	466,830	430,000	430,000
Total for Div: 1502	996,045	1,162,742	787,612	1,132,778	1,132,778
Total for Div: 1502	996,045	1,162,/42	/8/,612	1,132,778	1,132,77
0000010 Personnel Service					
6001000 SALARIES FULL-TIME	1,946,606	1,928,837	1,159,459	1,964,903	1,964,903
6001002 SALARIES TEMPORARY	300,303	284,510	165,706	289,123	289,123
6001003 SALARIES OVERTIME	56,994	65,000	40,268	65,000	65,000
6001004 SALARIES SHIFT DIFFERENTIAL	5,285	4,000	3,016	4,000	4,000
6001006 OUT OF TITLE PAY	5,169	3,000	2,545	3,000	3,000
6001008 STAND-BY PAY	1,295	1,000	570	1,000	1,000

#### BROOME COUNTY GOVERNMENT REVENUE AND APPROPRIATION SUMMARY BY DEPARTMENT AND DIVISION

#### FUND: 1010 General Operating DEPT: 15000000 Public Works

#### DIV: 02 DPW-Bldgs/Grounds

Account	2016 Actuals	2017 Budget	2017 YTD Actuals As of 08/30/17	2018 Budget Requested	2018 Budget Recommended
6001009 OTHER PERSONNEL SERVICES	9,650	9,750	10,875	9,750	9,750
0000010 Personnel Service Totals	2,325,302	2,296,097	1,382,439	2,336,776	2,336,776
0000040 Contractual Expenditures					
6004005 SNOW REMOVAL MATERIALS & SUPPL	3,702	1,000	6,694	7,500	7,500
6004010 BOOKS AND SUBSCRIPTIONS	457	400	330	400	400
6004012 OFFICE SUPPLIES	3,232	500	2,484	1,100	1,100
6004020 DPW BLDG SERVICE SUPPLIES	2,119	0	. 0	, 0	, 0
6004021 BLDG MAINTENANCE SUPPLIES	80,572	96,000	53,420	84,000	84,000
6004022 FUEL AND HEATING SUPPLIES	325,545	319,000	185,464	326,000	326,000
6004023 BLDG AND GROUNDS SUPPLIES	71,691	103,322	35,367	94,000	94,000
6004040 MOTOR EQUIPMENT SUPPLIES	0	1,000	0	1,000	1,000
6004045 TRAINING AND EDUCATIONAL SUPPL	156	0	0	. 0	. 0
6004046 GAS OIL GREASE AND DIESEL FUEL	10,233	6,000	1,800	6,000	6,000
6004047 TIRES AND TUBES	510	500	0	500	500
6004048 MISC OPERATIONAL SUPPLIES	63,208	41,632	41,252	52,500	47,500
6004052 UNIFORMS	1,951	1,500	1,450	1,500	1,500
6004054 SAFETY SUPPLIES	6,349	7,700	4,082	7,500	7,500
6004055 COMPUTER SOFTWARE AND SUPPLIES	277	0	0	. 0	. 0
6004056 COMPUTER EQUIPMENT (NON CAPITAL	1,072	0	0	0	0
6004100 POSTAGE AND FREIGHT	733	100	97	100	100
6004105 DUES AND MEMBERSHIPS	0	0	99	10	10
6004112 BLDG GROUNDS AND EQUIP REPAIR	85,971	85,000	5,782	73,000	73,000
6004113 WATER AND SEWAGE CHARGES	246,898	223,800	187,711	324,000	279,000
6004115 ELECTRIC CURRENT	681,092	601,500	436,530	605,000	605,000
6004117 BUILDING AND GROUNDS EXPENSES	230,360	240,000	168,800	240,000	240,000
6004138 OTHER OPERATIONAL EXPENSES	84,212	91,600	48,312	77,000	72,000
6004161 TRAVEL HOTEL AND MEALS	. 0	3,000	1,721	3,000	3,000
6004162 EDUCATION AND TRAINING	666	6,000	. 75	6,000	6,000
6004196 COPYING MACHINE RENTALS	229	500	436	500	500
6004200 PROPERTY LOSS	2,846	4,348	4,726	0	0
6004203 INSURANCE CLAIMS	2,467	0	31	0	0
6004572 ENGINEERING AND ARCHITECTURAL	1,210	0	0	3,500	3,500
0000040 Contractual Expenditures Totals	1,907,758	1,834,402	1,186,663	1,914,110	1,859,110
0000041 Chargeback Expenses					
6004602 INSURANCE PREMIUM CHARGEBACK	51,232	45,734	26,996	24,989	24,989
6004602 INSORANCE FREMIOM CHARGEBACK 6004604 DPW SECURITY CHARGEBACKS	98,501	100,425	50,213	100,484	100,484
6004605 COUNTY ATTORNEY CHARGEBACKS	5,740	100,423	0	100,484	100,484

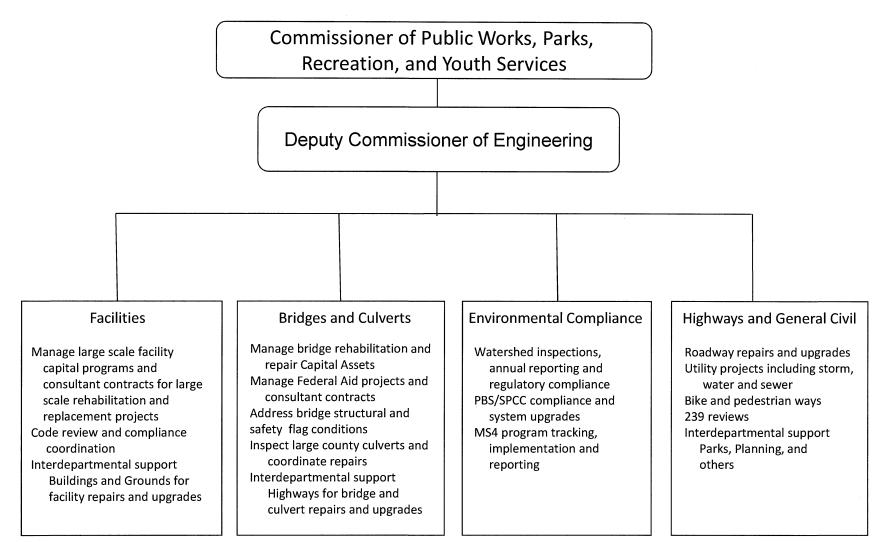
#### BROOME COUNTY GOVERNMENT REVENUE AND APPROPRIATION SUMMARY BY DEPARTMENT AND DIVISION

# FUND: 1010 General Operating DEPT: 15000000 Public Works

#### DIV: 02 DPW-Bldgs/Grounds

6,500 56,475 60,374 20,000 68,000 357,508 341,135 175,289 59,365 615 427,528 344,081 0	7,695 14,819 60,374 20,457 68,000 248,554 209,667 100,146 29,683 403 269,312 170,394	8,500 37,800 65,250 20,000 91,025 348,048 346,273 178,188 79,516 615 429,359	8,500 37,800 65,250 20,000 91,025 348,048 346,273 178,188 79,516 615 429,359
56,475 60,374 20,000 68,000 357,508 341,135 175,289 59,365 615 427,528 344,081	14,819 60,374 20,457 68,000 248,554 209,667 100,146 29,683 403 269,312	37,800 65,250 20,000 91,025 348,048 346,273 178,188 79,516 615 429,359	37,800 65,250 20,000 91,025 348,048 346,273 178,188 79,516 615
60,374 20,000 68,000 357,508 341,135 175,289 59,365 615 427,528 344,081	60, 374 20, 457 68, 000 248, 554 209, 667 100, 146 29, 683 403 269, 312	65,250 20,000 91,025 348,048 346,273 178,188 79,516 615 429,359	65,250 20,000 91,025 348,048 346,273 178,188 79,516 615
20,000 68,000 357,508 341,135 175,289 59,365 615 427,528 344,081	20,457 68,000 248,554 209,667 100,146 29,683 403 269,312	20,000 91,025 348,048 346,273 178,188 79,516 615 429,359	20,000 91,025 348,048 346,273 178,188 79,516 615
68,000 357,508 341,135 175,289 59,365 615 427,528 344,081	68,000 248,554 209,667 100,146 29,683 403 269,312	91,025 348,048 346,273 178,188 79,516 615 429,359	91,025 348,048 346,273 178,188 79,516 615
357,508 341,135 175,289 59,365 615 427,528 344,081	209,667 100,146 29,683 403 269,312	348,048 346,273 178,188 79,516 615 429,359	348,048 346,273 178,188 79,516 615
341,135 175,289 59,365 615 427,528 344,081	209,667 100,146 29,683 403 269,312	346,273 178,188 79,516 615 429,359	346,273 178,188 79,516 615
175,289 59,365 615 427,528 344,081	100,146 29,683 403 269,312	178,188 79,516 615 429,359	178,188 79,516 615
175,289 59,365 615 427,528 344,081	100,146 29,683 403 269,312	178,188 79,516 615 429,359	178,188 79,516 615
59,365 615 427,528 344,081	29,683 403 269,312	79,516 615 429,359	79,516 615
615 427,528 344,081	403 269,312	615 429,359	615
427,528 344,081	269,312	429,359	
344,081	,		429,359
	170.394		
0		336,912	336,912
0	1,798	0	0
0	0	0	0
348,013	781,403	1,370,863	1,370,863
836,020	3,599,059	5,969,797	5,914,797
	.348,013 ,836,020		

# Engineering



Public Works, Parks, Recreation and Youth Services Engineering

## **Mission Statement**

To provide quality engineering design, support, and project management services required to maintain county infrastructure including roadways, bridges, culverts, parks, and county buildings and facilities; to provide technical support to other Public Works divisions and county departments; and to serve the residents of Broome County.

# Description

As a primary unit of the Broome County Department of Public Works, with a principal goal of providing quality engineering services in support of maintaining and upgrading the County's infrastructure (parks, bridges, culverts, roadways, and buildings/facilities). The division accomplishes this mission as follows:

- Implementation and management of projects assigned by the Commissioner of Public Works in conjunction with the Capital Improvement Program identified and approved by the County Legislature;
- Taking the lead in maintenance, repair, and rehabilitation projects related to county bridges and large culverts including design and construction monitoring of bridge and culvert repairs to address structural flags and/or deficiencies;
- Providing engineering support to other units within Public Works as well as to other Departments within the Broome County Government;
- Providing a myriad of other infrastructure and County-wide program management and support functions such as annual

monitoring and inspection of the county's dams/watersheds, and petroleum bulk storage facilities, and managing and overseeing the county's MS4 program and ADA compliance program.

### 2018 Objectives

The Engineering Division is committed to furnishing engineering services to Broome County in an efficient and cost-effective manner. We strive for engineering excellence and professional staff development. Our long-range objectives include:

- To deliver cost effective service that is timely and responsive to all county-wide departmental and public needs within the limits of the resources available.
- To work in unison with all county departments regarding their maintenance needs and capital improvement programs and to assist in their efforts to develop infrastructure inventory and repair and upgrade plans.
- To advance the development of a multi-functional engineering division with a multi-disciplined staff, and to promote high technical standards, encourage leadership, and foster career development among existing staff.
- To advance the goal of mapping all county infrastructure using GPS, and to create a geographical information system catalog of this information for use by the DPW.

## 2018 Budget Highlights

To maintain current levels of engineering service to the County within the existing financial constraints and limited resources.

Public Works, Parks, Recreation & Youth Services 15030001 Engineering			As of 7/5/2017		2010
Title of Position	<u>Grade/Unit</u>	2016 <u>Actuals</u>	Current <u>Authorized</u>	2018 <u>Requested</u>	2018 <u>Recommended</u>
<u>Full-Time Positions</u> Deputy Commissioner of Public Works,Parks, Recreation					
& Youth Services/Engineering*	H Admin	1	1	1	1
Engineer III**	28 BAPA	2	2	2	2
Engineer II	24 CSEA	3	3	4	4
Engineer I ***	21 CSEA	3	3	2	2
Assistant Engineer	17 CSEA	2	2	2	2
Total Full-Time Positions		11	11	11	11
Part-Time Positions None					
Total Part-Time Positions		0	0	0	0
Total Positions		11	11	11	11

\* One position unfunded on 2018
\*\* One position unfunded in 2018

\*\*\* Two unfunded since 2011, one position funded in 2018

#### BROOME COUNTY GOVERNMENT REVENUE AND APPROPRIATION SUMMARY BY DEPARTMENT AND DIVISION

#### FUND: 1010 General Operating DEPT: 15000000 Public Works

#### DIV: 03 DPW-Engineering

Account	2016 Actuals	2017 Budget	2017 YTD Actuals As of 08/30/17	2018 Budget Requested	2018 Budget Recommended
0000007 Misc Interfund Revenues					
5000545 CREDIT CARD REBATES	32	0	0	0	0
0000007 Misc Interfund Revenues Totals	32	0	0	0	0
0000009 Federal Aid					
5000922 OTHER FEDERAL AID	0	48,000	0	45,000	45,000
0000009 Federal Aid Totals	0	48,000	0	45,000	45,000
v Total for Div: 1503	32	48,000	0	45,000	45,000
0000010 Personnel Service					
6001000 SALARIES FULL-TIME	615,615	639,428	283,156	575,792	526,796
6001002 SALARIES TEMPORARY	12,455	9,555	12,797	29,925	10,525
6001003 SALARIES OVERTIME	5,205	6,750	2,556	6,750	6,75
	633,275	655,733	298,509	612,467	544,07

0000040 Contractual Expenditures					
6004010 BOOKS AND SUBSCRIPTIONS	302	600	0	500	500
6004011 DUPLICATING AND PRINTING RM SU	324	500	0	500	500
6004012 OFFICE SUPPLIES	684	1,200	508	1,000	1,000
6004042 ENGINEERING SUPPLIES	1,070	2,600	135	2,600	2,600
6004054 SAFETY SUPPLIES	596	1,000	584	1,000	1,000
6004100 POSTAGE AND FREIGHT	0	100	0	100	100
6004105 DUES AND MEMBERSHIPS	340	200	0	200	200
6004137 ADVERTISING AND PROMOTION EXPE	1,099	1,000	1,148	1,200	1,200
6004138 OTHER OPERATIONAL EXPENSES	0	500	1,567	500	500
6004162 EDUCATION AND TRAINING	935	2,200	75	2,200	2,200
6004196 COPYING MACHINE RENTALS	0	1,320	690	1,380	1,380
0000040 Contractual Expenditures Totals	5,350	11,220	4,707	11,180	11,180

#### 0000041 Chargeback Expenses

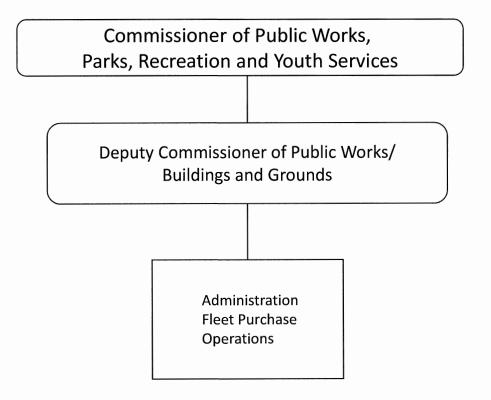
#### BROOME COUNTY GOVERNMENT REVENUE AND APPROPRIATION SUMMARY BY DEPARTMENT AND DIVISION

# FUND: 1010 General Operating DEPT: 15000000 Public Works

#### DIV: 03 DPW-Engineering

Account	2016 Actuals	2017 Budget	2017 YTD Actuals As of 08/30/17	2018 Budget Requested	2018 Budget Recommended
6004615 GASOLINE CHARGEBACK 6004616 FLEET SERVICE CHARGEBACK	3,129 7,752	8,100 8,625	1,224 8,625	6,750 9,000	6,750 9,000
0000041 Chargeback Expenses Totals	10,881	16,725	9,849	15,750	15,750
0000060 Principal on Indebtedness 6006008 PRINCIPAL ON CAPITAL LEASE	707	0	0	0	0
0000060 Principal on Indebtedness Totals		0	0	0	0
-				-	-
0000070 Interest on Indebtedness	244	0	0	<u>,</u>	
6007005 INTEREST ON CAPITAL LEASE	344	0	0	0	0
0000070 Interest on Indebtedness Totals	344	0	0	0	0
0000080 Employee Benefits					
6008001 STATE RETIREMENT	111,072	109,594	47,800	92,179	86,926
6008002 SOCIAL SECURITY	45,211	50,163	21,141	40,854	37,106
6008004 WORKERS COMPENSATION	3,959	4,146	2,073	3,416	3,416
6008006 LIFE INSURANCE	130	135	71	135	120
6008007 HEALTH INSURANCE	114,122	118,183	55,827	106,452	96,893
6008009 RETIREE HEALTH INSURANCE	188,159	189,972	103,266	205,672	205,672
6008010 DISABILITY INSURANCE 6008013 HEALTH INS - RETIRE INCENTIVE	472 1,219	523 0	322 0	704 0	616 0
0000080 Employee Benefits Totals	464,344	472,716	230,500	449,412	430,749
• Total for Div: 1503	1,114,901	1,156,394	543,565	1,088,809	1,001,750
al for Div: 1500000	-1,114,869	-1,108,394	-543,565	-1,043,809	-956,750
al for Dept: 15000000	-6,187,750	-5,833,378	-3,463,172	-6,007,602	-5,865,543

# Fleet Management



# Public Works, Parks, Recreation and Youth Services Fleet Management

# **Mission Statement**

The Fleet Management division's mission is to provide and maintain a fleet of vehicles that will meet the needs of the individual departments with safety, efficiency, and ease of operation.

# **Description**

Maintain the fleet vehicles from purchase to disposal. Vehicles are purchased per state contract prices and are serviced and inspected for safety. Vehicles are disposed of when replacement funds become available through the capital improvement program.

# 2018 Objectives

- To continue to provide service to vehicles at a cost less than \$.55 per mile.
- > To develop a newer more fuel-efficient fleet.
- To continue to purchase new vehicles to meet criteria on alternatively fueled vehicles.
- > To reduce the incident ratio on repairs to vehicles.

# 2018 Budget Highlights

- > Maintain a fleet of safe vehicles cost effectively.
- > Purchase fuel efficient vehicles to contain costs.

Public Works, Parks, Recreation & Youth Serv Fleet Management	ices 09000001			As of 7/5/2017		
Title of Position		<u>Grade/Unit</u>	2016 <u>Actuals</u>	Current <u>Authorized</u>	2018 <u>Requested</u>	2018 <u>Recommended</u>
Full-Time Positions						
Automotive Mechanic	Total Full-Time Positions	13 CSEA	3	3	3	33
Part-Time Positions			5	5		J
None	Total Part-Time Positions		0	0	0	0
Total Positions			3	3	3	3

#### BROOME COUNTY GOVERNMENT REVENUE AND APPROPRIATION SUMMARY BY DEPARTMENT

#### FUND: 2070 Fleet Operating DEPT: 09000000 Fleet Management

Account	2016 Actuals	2017 Budget	2017 YTD Actuals As of 08/30/17	2018 Budget Requested	2018 Budget Recommended
0000002 Departmental Income					
5000189 OTHER LOCAL GOVERNMENTS	22,861	26,325	14,470	31,050	31,050
5000229 BCC CHARGES	11,933	15,750	5,353	13,500	13,500
5000303 CHARGES FOR USE OF COUNTY CAR	221,962	231,083	231,083	266,986	266,986
5000304 CHARGES FOR GAS	249,384	381,600	132,742	369,450	369,450
5000326 CHARGEBACKS-MOTOR VEH SERVICE	383,040	424,778	424,775	447,750	447,750
0000002 Departmental Income Total	889,180	1,079,536	808,423	1,128,736	1,128,736
0000003 Use of Money					
5000451 INTEREST AND EARNINGS	253	290	169	290	290
0000003 Use of Money Total	253	290	169	290	290
0000006 Sale of Prop and Comp for Loss					
5000510 SALE OF SCRAP & EXCESS MATERIA	304	0	0	0	0
5000518 SALE OF EQUIPMENT	20,205	0	0	0	0
0000006 Sale of Prop and Comp for Loss Tot	al 20,509	0	0	0	0
0000007 Misc Interfund Revenues					
5000532 PREMIUM & ACCRUED INT ON OBLIG	9,696	0	3,307	0	0
5000534 TRANSFER FROM INSURANCE RESERV	23,261	0	165	0	0
5000565 TRANSFER FROM INTERNAL SERVICE	2	0	0	0	0
5000570 EARNINGS ON TEMPORARY INVESTME	40	0	0	0	0
0000007 Misc Interfund Revenues Total	32,999	0	3,472	0	0
0000009 Federal Aid					
5000952 ARRA DEBT REIMBURSEMENT	2,078	2,075	598	2,073	2,073
0000009 Federal Aid Total	2,078	2,075	598	2,073	2,073
	945,019	1,081,901	812,662	1,131,099	1,131,099

#### BROOME COUNTY GOVERNMENT REVENUE AND APPROPRIATION SUMMARY BY DEPARTMENT

#### FUND: 2070 Fleet Operating DEPT: 09000000 Fleet Management

Account	2016 Actuals	2017 Budget	2017 YTD Actuals As of 08/30/17	2018 Budget Requested	2018 Budget Recommended
0000010 Personnel Service					
6001000 SALARIES FULL-TIME	134,983	136,564	72,070	139,761	139,761
6001003 SALARIES OVERTIME	2,140	4,000	1,767	2,000	2,000
6001006 OUT OF TITLE PAY	190	300	71	300	300
0000010 Personnel Service Totals	137,313	140,864	73,908	142,061	142,061
0000040 Contractual Expenditures					
6004012 OFFICE SUPPLIES	110	100	57	100	100
6004040 MOTOR EQUIPMENT SUPPLIES	58,326	75,000	42,943	60,000	60,000
6004046 GAS OIL GREASE AND DIESEL FUEL	295,478	427,500	190,391	414,000	414,000
6004047 TIRES AND TUBES	43,804	40,000	16,626	40,000	40,00
6004048 MISC OPERATIONAL SUPPLIES	3,166	1,000	336	1,000	1,00
6004054 SAFETY SUPPLIES	0	1,000	0	1,000	1,00
6004117 BUILDING AND GROUNDS EXPENSES	250	500	0	500	50
6004130 MOTOR EQUIP REPAIRS AND MAINT	4,506	25,000	5,269	10,000	10,00
6004138 OTHER OPERATIONAL EXPENSES	12,162	12,886	4,699	10,000	10,00
6004504 OTHER FINANCIAL SERVICES	433	182	55	164	16
0000040 Contractual Expenditures Totals	418,235	583,168	260,376	536,764	536,764
0000041 Chargeback Expenses					
6004601 INDIRECT COSTS	27,897	28,727	0	27,089	27,089
6004602 INSURANCE PREMIUM CHARGEBACK	1,049	1,191	596	1,287	1,28
6004606 TELEPHONE BILLING ACCOUNT	456	1,002	305	1,053	1,05
6004609 DATA PROCESSING CHARGEBACKS	4,660	8,241	4,121	14,761	14,76
6004615 GASOLINE CHARGEBACK	1,146	4,500	684	4,275	4,27
	35,208	43,661	5,706	48,465	48,46
0000042 Depreciation					
6004804 DEPRECIATION - MOTOR VEHICLES	320,159	0	26,083	0	
6004805 DEPRECIATION - MACHINERY & EQU	3,181	0	0	0	
0000042 Depreciation Totals	323,340	0	26,083	0	(
0000060 Principal on Indebtedness					
6006000 PRINCIPAL ON SERIAL BONDS	0	107,938	0	16,732	16,73
6006001 PRINCIPAL ON BANS	0	312,317	0	181,667	181,66

#### BROOME COUNTY GOVERNMENT REVENUE AND APPROPRIATION SUMMARY BY DEPARTMENT

#### FUND: 2070 Fleet Operating DEPT: 09000000 Fleet Management

Account	2016 Actuals	2017 Budget	2017 YTD Actuals As of 08/30/17	2018 Budget Requested	2018 Budget Recommended
0000060 Principal on Indebtedness Totals	0	420,255	0	198,399	198,399
0000070 Interest on Indebtedness 6007000 INTEREST ON SERIAL BONDS	16,628	10,980	3,813	8,324	8,324
6007000 INTEREST ON SERIAL BONDS 6007001 INTEREST ON BANS	11,697	11,847	4,057	7,000	7,000
0007001 INTEREDT ON DAME	11,000	11,010	,,,	.,	.,
0000070 Interest on Indebtedness Totals	28,325	22,827	7,870	15,324	15,324
0000080 Employee Benefits					
6008001 STATE RETIREMENT	24,920	25,010	14,880	25,563	25,563
6008002 SOCIAL SECURITY	9,852	10,761	5,248	10,852	10,852
6008004 WORKERS COMPENSATION	3,213	2,717	1,359	1,287	1,287
6008006 LIFE INSURANCE	45	45	30	45	45
6008007 HEALTH INSURANCE	28,711	28,655	17,910	28,552	28,552
6008008 OPEB - HEALTH INSURANCE	36,985	0	0	0	0
6008009 RETIREE HEALTH INSURANCE	23,968	23,016	11,984	23,881	23,881
6008010 DISABILITY INSURANCE	236	261	161	261	261
0000080 Employee Benefits Totals	127,930	90,465	51,572	90,441	90,441
o Totals for Dept: 09000000	1,070,351	1,301,240	425,515	1,031,454	1,031,454
	-125,332	-219,339	387,147	99,645	99,645

# Purchasing

Director of Purchasing

Procurement Board of Acquisition and Contract Support Letter contracts Multi-municipal contract development Annual Surplus Auction Bid and Request For Proposal specification development General Contract Administration Supervision and Implementation of the Competitive Bid Process Procurement Card Program

## Purchasing

## **Mission Statement**

To provide quality service through effective teamwork and communication with county departments, political subdivisions, state agencies and vendors in a commitment to obtain the desired goods and services at the lowest possible cost in a professional, ethical, responsive, and timely manner and in accordance with county and state municipal laws.

## **Description**

The Division of Purchasing is responsible, in whole or part for:

- The cost-efficient procurement of over 20 million dollars of supplies, materials, equipment, and services for Broome County Government.
- Processing of letter contracts and all Board of Acquisition and Contract (BAC) requests, processing approximately 5,000 purchase orders.
- Supervision of the procurement card program; copier and MFP machine lease and maintenance programs, toner cartridge contract and maintenance supply contract.
- General contract administration including issuance of notices of default.
- Being the lead agency for the maintenance contracts including, janitorial supplies, office supplies, vending services, and equipment contracts.
- Supervision and implementation of the competitive bidding process.
- Review and preparation of specifications.

- > Establishment of purchasing standards.
- Publication of legal notices and content on county website
- Maintain county website for bid notice publication and specifications (BidNet - Empire State Purchasing Group)
- Supplier relations, department relations, personnel training and reporting.
- The relocation, scrapping or selling of obsolete or surplus equipment and vehicles through the bidding process or annual auction (open to the political subdivisions) which generates revenue for all participants.

Although not mandated, the Division of Purchasing allows the political subdivisions and any New York State county to participate in purchase contracts. The legislation in Albany passed into law the provision for "piggybacking" on service contracts between counties and municipalities.

Providing these contracts has eliminated wasteful bidding or shopping, duplication of time, effort, administration costs, advertising expenses, etc. and has resulted in lower prices generated by the combined larger volume.

The Division of Purchasing provides these contracts at no cost to the political subdivisions. However, there are considerable county costs associated with this service: personnel, printing, copier, office supplies, telephone, and postage.

## 2018 Objectives

- Work with BidNet Empire State Purchasing Group's eprocurement system to post county bid notices, specifications, proposals, and quotes. This system has generated an increase in exposure of our solicitations for prospective bidders and has promoted greater competition. Bid results are also posted to this site.
- Promote the usage of the procurement card within Broome County departments. This will reduce the small dollar amount purchase orders and the use of petty cash. This is a more efficient and less time-consuming way to make small or immediate need purchases and travel expenses.
- Ensure procurement card and travel card controls are being upheld based on New York State Purchasing guidelines, County law, policies and procedures.
- Expand the annual auction to include even more towns, villages and county departments. Explore increased use of live on-line bidding with in person bidding.
- Provide on-site purchasing assistance for all departments on the rules and regulations governing the purchasing of goods and services in accordance with General Municipal Law sections 103 and 104.
- Decrease the number of scanners, inkjet printers, printers, and copy and fax machines in use throughout the County departments. The cost to Broome County for leases, maintenance, supplies, equipment and energy could be greatly reduced by implementing the use of multi-function machines.
- Train and advise department fiscal personnel in the PeopleSoft system and purchasing more broadly.

### 2018 Budget Highlights

- Investigate potential for on-line surplus auctions.
- Investigate potential for on-line submission of bids and proposals.
- Increase competition among bidders through vendor outreach programs, vendor workshops, MWBE workshops, and Disabled Veterans workshops.

Purchasing 16000001		2016	As of 7/5/2017	2010	2010
Title of Position	<u>Grade/Unit</u>	2016 <u>Actuals</u>	Current <u>Authorized</u>	2018 <u>Requested</u>	2018 <u>Recommended</u>
Full-Time Positions					
Director of Purchasing	F Admin	1	1	1	1
Senior Buyer	15 BAPA	1	1	1	1
Buyer	14 CSEA	1	1	1	1
Total Full-Time Positions	5	3	3	3	3
Part-Time Positions None					
Total Part-Time Positions	5	0	0	0	0
Total Positions		3	3	3	3

#### BROOME COUNTY GOVERNMENT REVENUE AND APPROPRIATION SUMMARY BY DEPARTMENT

#### FUND: 1010 General Operating DEPT: 16000000 Purchasing

Account	2016 Actuals	2017 Budget	2017 YTD Actuals As of 08/30/17	2018 Budget Requested	2018 Budget Recommended
0000006 Sale of Prop and Comp for Loss 5000518 SALE OF EQUIPMENT	776	0	0	0	0
- 0000006 Sale of Prop and Comp for Loss Tot	al 776	0	0	0	0
0000007 Misc Interfund Revenues 5000545 CREDIT CARD REBATES	33	0	3	0	0
0000007 Misc Interfund Revenues Total	33	0	3	0	0
ev Totals for Dept: 16000000	809	0	3	0	0

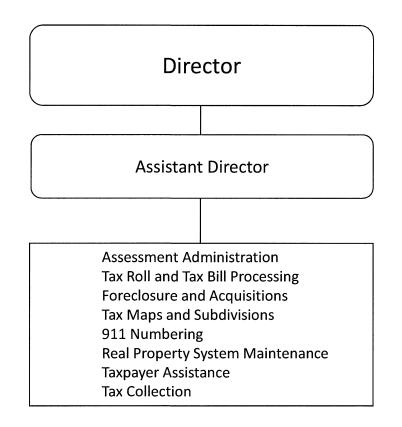
0000010 Personnel Service					
6001000 SALARIES FULL-TIME	154,468	149,224	91,115	152,075	152,075
6001002 SALARIES TEMPORARY	12,610	13,140	7,539	13,140	13,140
0000010 Personnel Service Totals	167,078	162,364	98,654	165,215	165,215
0000040 Contractual Expenditures					
6004010 BOOKS AND SUBSCRIPTIONS	55	40	0	40	4 C
6004012 OFFICE SUPPLIES	861	800	244	800	800
6004023 BLDG AND GROUNDS SUPPLIES	244	0	0	0	C
6004100 POSTAGE AND FREIGHT	0	0	11	0	C
6004105 DUES AND MEMBERSHIPS	240	180	150	180	180
6004106 GENERAL OFFICE EXPENSES	75	110	0	110	110
6004137 ADVERTISING AND PROMOTION EXPE	798	1,500	632	1,500	1,000
6004138 OTHER OPERATIONAL EXPENSES	110	465	0	465	465
6004161 TRAVEL HOTEL AND MEALS	944	350	332	700	700
6004162 EDUCATION AND TRAINING	300	350	0	700	700
6004196 COPYING MACHINE RENTALS	1,497	1,668	992	1,668	1,668
0000040 Contractual Expenditures Totals	5,124	5,463	2,361	6,163	5,663

#### BROOME COUNTY GOVERNMENT REVENUE AND APPROPRIATION SUMMARY BY DEPARTMENT

#### FUND: 1010 General Operating DEPT: 16000000 Furchasing

Account	2016 Actuals	2017 Budget	2017 YTD Actuals As of 08/30/17	2018 Budget Requested	2018 Budget Recommended
0000041 Chargeback Expenses Totals	143	144	144	159	159
0000080 Employee Benefits					
6008001 STATE RETIREMENT	25,236	28,032	11,418	19,959	19,959
6008002 SOCIAL SECURITY	11,644	12,462	6,931	12,640	12,640
6008004 WORKERS COMPENSATION	887	897	449	511	511
6008006 LIFE INSURANCE	45	45	30	45	45
6008007 HEALTH INSURANCE	33,778	36,057	18,996	32,975	32,975
6008009 RETIREE HEALTH INSURANCE	54,591	59,010	29,513	58,794	58,794
6008010 DISABILITY INSURANCE	28	87	54	88	88
6008013 HEALTH INS - RETIRE INCENTIVE	4,435	0	0	0	0
0000080 Employee Benefits Totals	130,644	136,590	67,391	125,012	125,012
p Totals for Dept: 16000000	302,989	304,561	168,550	296,549	296,049
tal for Dept: 16000000	-302,180	-304,561	-168,547	-296,549	-296,049

# Real Property Tax Services



## **Real Property Tax Services**

### **Mission Statement**

Real Property Tax Services Department is mandated by New York State Real Property Tax Law, Section 1530, and is primarily responsible for coordination of assessment administration in the towns, villages and city. Under the Broome County Charter the agency also has tax enforcement and property recording duties. The department operates with authority under the New York State Real Property Tax Laws and County Charter. Additionally, Section 1184 establishes procedures to collect taxes through an installment program, which the department administers. School taxes are collected for the Binghamton City School, Sunrise Terrace, Chenango Valley, Chenango Forks, Deposit, Johnson City, Maine-Endwell, Susquehanna Valley, Union-Endicott, and Whitney Point school districts. Property taxes are also collected for the City of Binghamton and the towns of Binghamton, Conklin, Dickinson, Fenton, Kirkwood, Nanticoke, and Union.

## **Description**

Assessment Administration includes the production of assessor field books, tentative and final assessment rolls, annual assessors' reports, annual exemption reports, computation of utility, special franchise, state land and railroad assessments for sixteen Towns, the City of Binghamton and seven Villages, maintenance of ownership records, assessors training and support, Board of Assessment review training, and tax error investigations for twenty-four County municipalities. Tax Roll and Bill Processing includes tax corrections and refunds, special district relevies, tax roll balancing, collector input, tax rolls and bills for sixteen Towns, the City of Binghamton, six villages, nineteen school districts, and four hundred fifty special districts.

Foreclosure includes title searches, legal notices, mailings, court appearances, financing accounting, property inspections, tax sale auctions, and other enforcement duties, on the 86,000 properties in the county handling on the average 800 properties per year.

Taxpayer Assistance includes helping taxpayers with assessment issues, correcting errors in property tax bills, tax map problems, tax foreclosures and general assessment administration questions.

Tax Map includes map changes by deeds including splits, combinations, filing of subdivisions, error investigations, corrections, issuing of maps to sixteen Towns, the City of Binghamton, seven Villages, and sales of maps to the public.

County Foreclosure including Social Services, title searches, preparation of legal papers, vouchers, tax searches, appraisals, court appearances, and record follow-up.

Tax Collection includes collecting, posting, daily deposit preparation, performing warrant adjustments, sending escrow receipts, assisting taxpayer and escrow companies, resolving problems and reconciliation of property tax warrants. Installment Program includes the necessary research, implementation, collections, record-keeping, and statistical analysis to administer over 750 agreements including interacting with taxpayers both in the program and requesting to enter an agreement.

Property Management includes collection of rents, repairs to maintain the present condition of properties, and resolving tenant issues.

## 2018 Objectives

- Continue to assist all municipalities within Broome County with their assessment and tax collection goals. Real Property will continue to offer the service of tax collection for any municipality in the county.
- The assessment community will continue to be updated with the most current county and state legislation as it applies to the assessors.
- Enhance a tax collection software program which will handle both current and delinquent tax collection along with other functions necessary for accurate tax collection.

## 2018 Budget Highlights

- The Real Property Tax Services Department will continue to ensure that residents can pay taxes on-line with the convenience of using a credit or debit card along with e-check.
- The auction process has been restructured to include resale of the foreclosed properties in a timelier fashion along with reducing the amount of maintenance performed on the

properties. These changes will equate to increased revenue for the Real Property Tax Services Department.

- Internal restructuring within the department will enable the department to operate in a more efficient manner.
- In September 2017, the department began collecting school taxes for the Maine-Endwell Central School District and Union-Endicott Central School District.

## Real Property Tax Services 17000001

			As of		
		2016	7/5/2017	2018	2018
Title of Position	<u>Grade/Unit</u>	<u>Actuals</u>	<u>Authorized</u>	<u>Requested</u>	<b>Recommended</b>
Full-Time Positions					
Director of Real Property Tax Services III	H Admin	1	1	1	1
Assistant Director of Real Property Tax Services	20 Admin	1	1	1	1
County Receiver of Taxes	19 BAPA	1	1	1	1
Tax Map Technician	18 CSEA	1	1	1	1
Real Property Appraiser	18 CSEA	1	1	1	1
Real Property Tax Services Specialist	16 CSEA	1	1	1	1
Real Property Tax Service Assistant	14 CSEA	1	1	1	1
Title Searcher	14 CSEA	1	1	1	1
Senior Clerk	8 CSEA	2	2	2	2
Total Full-Time Positio	ns –	10	10	10	10
Part Time Positions					
Part-Time Positions					
None Total Part-Time Positio		0	0	0	0
Total Part-Time Positio	115	U	U	U	0
Total Positions	_	10	10	10	10

#### BROOME COUNTY GOVERNMENT REVENUE AND APPROPRIATION SUMMARY BY DEPARTMENT

#### FUND: 1010 General Operating DEPT: 17000000 Real Property Tax Services

Account	2016 Actuals	2017 Budget	2017 YTD Actuals As of 08/30/17	2018 Budget Requested	2018 Budget Recommended
0000001 Tax Items					
5000002 GAIN FROM SALE-TAX ACQ PROPERT 5000005 DEFAULTS ON INSTALLMENTS	1,072,043 1,000	1,100,000	547,106 0	1,100,000	1,100,000
0000001 Tax Items Total	1,073,043	1,100,000	547,106	1,100,000	1,100,000
0000002 Departmental Income					
5000185 DATA PROCESSING TAX SERVICES	145,676	137,000	33,988	150,000	150,000
5000187 REIMBURSEMENT - ANIMAL SHELTER	1,713	0	0	0	0
5000227 TITLE SEARCH FEES	104,077	245,000	-280,500	300,000	300,000
5000426 MISCELLANEOUS	5,680	8,000	2,451	4,000	4,000
5000441 TAX COLLECTION FEES	199,882	185,000	127,456	187,000	187,000
0000002 Departmental Income Total	457,028	575,000	-116,605	641,000	641,000
000003 Use of Money					
5000451 INTEREST AND EARNINGS	3,440	8,000	2,741	6,000	6,000
5000460 RENTAL OF REAL PROPERTY INDIVI	47,645	50,000	75,247	50,000	50,000
0000003 Use of Money Total	51,085	58,000	77,988	56,000	56,000
0000005 Fines and Forfeitures					
5000500 FORFEITURE OF DEPOSITS	18,060	5,000	2,618	5,000	5,000
0000005 Fines and Forfeitures Total	18,060	5,000	2,618	5,000	5,000
0000006 Sale of Prop and Comp for Loss	17 000	0	5,000	0	0
5000517 SALES OF REAL PROPERTY	17,000	0	5,000	0	0
0000006 Sale of Prop and Comp for Loss To	tal 17,000	0	5,000	0	0
0000008 State Aid					
5000803 PROPERTY TAX ADMINISTRATION	42,604	43,000	4,796	40,000	40,000
0000008 State Aid Total	42,604	43,000	4,796	40,000	40,000

#### BROOME COUNTY GOVERNMENT REVENUE AND APPROPRIATION SUMMARY BY DEPARTMENT

#### FUND: 1010 General Operating DEPT: 17000000 Real Property Tax Services

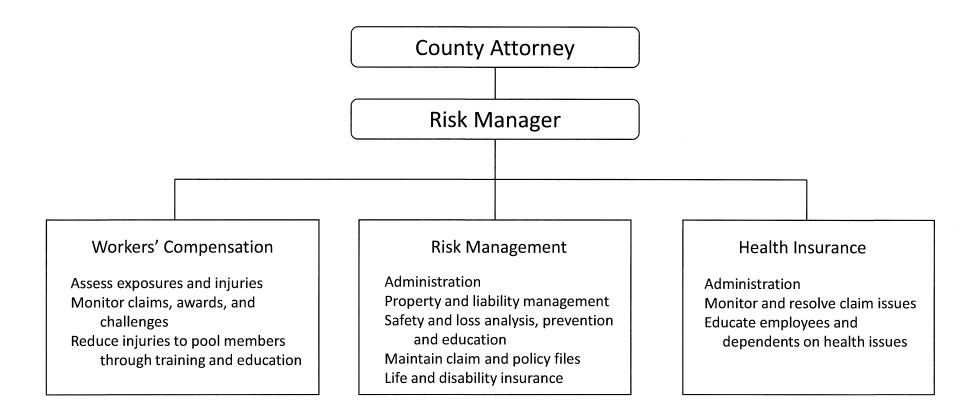
Account	2016 Actuals	2017 Budget	2017 YTD Actuals As of 08/30/17	2018 Budget Requested	2018 Budget Recommended
Rev Totals for Dept: 17000000	1,658,820	1,781,000	520,903	1,842,000	1,842,000
0000010 Personnel Service					
6001000 SALARIES FULL-TIME	465,635	505,704	286,935	514,984	514,984
6001002 SALARIES TEMPORARY	56,413	34,564	25,606	38,754	38,754
0000010 Personnel Service Totals	522,048	540,268	312,541	553,738	553,738
0000040 Contractual Expenditures					
6004010 BOOKS AND SUBSCRIPTIONS	0	500	0	500	500
6004012 OFFICE SUPPLIES	5,356	5,500	2,520	5,500	4,000
6004100 POSTAGE AND FREIGHT	520	520	496	580	580
6004105 DUES AND MEMBERSHIPS	240	1,500	330	1,500	1,000
6004106 GENERAL OFFICE EXPENSES	702	5,500	3,199	5,500	4,000
6004111 BUILDING AND LAND RENTAL	0	1,500	0	0	0
6004137 ADVERTISING AND PROMOTION EXPE	11,406	10,000	2,724	10,000	10,000
6004138 OTHER OPERATIONAL EXPENSES	10	0	0	0	0
6004160 MILEAGE AND PARKING-LOCAL	1,369	2,500	579	2,500	1,000
6004161 TRAVEL HOTEL AND MEALS	39	0	0	0	0
6004162 EDUCATION AND TRAINING	1,160	1,000	0	1,000	1,000
6004192 SOFTWARE MAINTENANCE	0	0	28,100	0	0
6004196 COPYING MACHINE RENTALS	1,565	3,000	2,137	3,000	2,500
6004584 TAX ACQUIRED PROPERTY EXPENSES	31,850	45,000	21,199	45,000	35,000
0000040 Contractual Expenditures Totals	54,217	76,520	61,284	75,080	59,580
0000041 Chargeback Expenses					
6004602 INSURANCE PREMIUM CHARGEBACK	13,218	16,444	8,222	12,789	12,789
6004619 BUILDING SERVICE CHARGEBACK	0	3,000	0	3,000	3,000
0000041 Chargeback Expenses Totals	13,218	19,444	8,222	15,789	15,789
0000060 Principal on Indebtedness					
6006008 PRINCIPAL ON CAPITAL LEASE	6,784	0	0	0	0
0000060 Principal on Indebtedness Totals	6,784	0	0	0	0

#### BROOME COUNTY GOVERNMENT REVENUE AND APPROPRIATION SUMMARY BY DEPARTMENT

#### FUND: 1010 General Operating DEPT: 17000000 Real Property Tax Services

Account	2016 Actuals	2017 Budget	2017 YTD Actuals As of 08/30/17	2018 Budget Requested	2018 Budget Recommended
0000070 Interest on Indebtedness					
6007005 INTEREST ON CAPITAL LEASE	212	0	0	0	0
0000070 Interest on Indebtedness Totals	212	0	0	0	0
0000080 Employee Benefits					
6008001 STATE RETIREMENT	86,154	83,220	48,199	86,098	86,098
6008002 SOCIAL SECURITY	37,728	38,592	22 <b>,</b> 567	39,399	39,399
6008004 WORKERS COMPENSATION	23,386	24,904	12,455	24,923	24,923
6008006 LIFE INSURANCE	149	150	94	150	150
6008007 HEALTH INSURANCE	95,160	91,523	56,877	99,661	99,661
6008009 RETIREE HEALTH INSURANCE	110,468	123,506	47,480	92,661	92,661
6008010 DISABILITY INSURANCE	505	697	322	617	617
6008011 UNEMPLOYMENT INSURANCE	2,118	0	7,060	0	0
6008013 HEALTH INS - RETIRE INCENTIVE	4,382	0	0	0	0
0000080 Employee Benefits Totals	360,050	362,592	195,054	343,509	343,509
o Totals for Dept: 17000000	956,529	998,824	577,101	988,116	972,616
	702,291	782,176	-56,198	853,884	869,384

# Risk and Insurance



## Risk and Insurance Risk Management

## **Mission Statement**

To maintain an effective program of identifying, controlling, and financing risks to the county.

### **Description**

The Office of Risk and Insurance, as part of the Law Department, is responsible for risk identification through inspections and review of operations, risk control through enforcement of code and regulatory requirements and recommendations for risk containment, risk financing through commercial, funded, or unfunded programs, transferring risk to vendors by requiring and reviewing vendor insurance, and claim investigation to aid in claim denial, settlement, or defense.

The County has been self-insured since 1979 when the Risk Management Office was established by Local Law 16.

## 2018 Objectives

Implement strategies to reduce the total cost of risk.

## **2018 Budget Highlights**

Continuing budget to provide necessary resources.

Risk & Insurance 18010001, 18020001, 18030001 Risk Management			As of 7/5/2017		
		2016	Current	2018	2018
Title of Position	<u>Grade/Unit</u>	<u>Actuals</u>	<u>Authorized</u>	<b>Requested</b>	<u>Recommended</u>
Full-Time Positions					
Manager of Risk and Insurance	H Admin	1	1	1	1
Workers' Compensation Analyst	22 Admin	1	1	1	1
Claims Manager	22 Admin	1	1	1	1
Safety Specialist	22 Admin	1	1	1	1
Health Insurance Analyst	22 Admin	0	0	1	1
Health Insurance Analyst	18 Admin	1	1	0	0
Senior Account Clerk	10 Admin	1	1	1	1
Total Full-Time Position	S	6	6	6	6
Part-Time Positions None					
Total Part-Time Position	S	0	0	0	0
Total Positions		6	6	6	6

#### BROOME COUNTY GOVERNMENT REVENUE AND APPROPRIATION SUMMARY BY DEPARTMENT

## FUND: 2090 Self Insurance Operating DEPT: 18000000 Risk and Insurance

5000301 HEALH CARE ADMINISTRATION       121,724       128,307       0       136,610       1         5000306 INSURANCE CHARGEBACK       998,460       1,006,688       424,333       1,164,610       1,1         5000306 INSURANCE CHARGEBACK       998,444       104,502       66,721       104,822       1         5000406 ACTIVE EMPLOYEE CONTRIBUTION       110,944       123,851       82,281       126,770       1         0000002 Departmental Income Total       1,575,097       1,664,661       678,403       1,827,541       1,4         0000003 Use of Money       5000451 INTEREST AND EARNINGS       2,344       2,200       1,454       2,200         0000003 Use of Money       5000520 INSURANCE RECOVERIES       26,959       40,000       7,797       40,000         0000006 Sale of Prop and Comp for Loss       5000530 REFUNDS OF PRIOR YEARS EXPENDI       75,000       0       434,148       0         5000530 REFUNDS OF PRIOR YEARS EXPENDI       75,000       0       417,224       0       422,062       422,062         v Totals for Dept: 18000000       1,679,400       2,124,085       1,121,802       2,291,803       2,5         6001000 SALARIES FULL-TIME       334,942       340,761       183,956       350,693       5         600100	Account	2016 Actuals	2017 Budget	2017 YTD Actuals As of 08/30/17	2018 Budget Requested	2018 Budget Recommended
S000229 ECC CHARGES         65,482         105,068         105,068         97,850           S000300 WORKERS COMP ADMINISTRATION         190,043         196,245         0         196,879         1           S000301 HEALTH CARE ADMINISTRATION         121,724         128,307         0         136,610         1           S000301 HEALTH CARE ADMINISTRATION         88,444         104,502         66,721         104,822         1           S000002 Departmental Income         Total         1,575,097         1,664,661         678,403         1,827,541         1,4           0000003 Use of Money         5000451 INTEREST AND EARNINGS         2,344         2,200         1,454         2,200           0000003 Use of Money         Total         2,344         2,200         1,454         2,200           0000003 Use of Money         Total         2,344         2,200         1,454         2,200           0000003 Use of Money         Total         2,959         40,000         7,797         40,000           0000004 Sale of Prop and Comp for Loss         Total 26,959         40,000         7,797         40,000           0000007 Misc Interfund Revenues         Total 26,959         40,000         7,797         40,000           0000007 Misc Interfund Revenues	0000002 Departmental Income					
5000301 HEALTH CARE ADMINISTRATION       121,724       128,307       0       136,610       1         5000306 INSURANCE CHARGEBACK       998,460       1,006,688       424,333       1,164,610       1,1         5000306 COUNTY CONTRIBUTION       88,444       104,502       66,721       104,822       1         5000406 ACTIVE EMPLOYEE CONTRIBUTION       110,944       123,851       82,281       126,770       1         0000002 Departmental Income Total       1,575,097       1,664,661       678,403       1,827,541       1,4         0000003 Use of Money       5000451 INTEREST AND EARNINGS       2,344       2,200       1,454       2,200         0000003 Use of Money       Total       2,344       2,200       1,454       2,200         0000003 Use of Money       Total       2,344       2,200       1,454       2,200         0000003 Use of Money       Total       2,344       2,200       1,454       2,200         0000003 Use of Money       Total       2,344       2,200       1,454       2,200         0000003 Use of Money       Total       2,959       40,000       7,797       40,000         00000006 Sale of Prop and Comp for Loss       Total 26,959       40,000       7,797       40,000 <td>-</td> <td>65,482</td> <td>105,068</td> <td>105,068</td> <td>97,850</td> <td>97,850</td>	-	65,482	105,068	105,068	97,850	97,850
S000306 INSURANCE CHARGEBACK       998,460       1,006,688       424,333       1,164,610       1,1         S000320 COUNTY CONTRIBUTION       88,444       104,502       66,721       104,822       1         S000002 Departmental Income Total       1,575,097       1,664,661       678,403       1,827,541       1,4         0000003 Use of Money       5000451 INTEREST AND EARNINGS       2,344       2,200       1,454       2,200         0000003 Use of Money       Total       2,344       2,200       1,454       2,200         0000003 Use of Money       Total       2,344       2,200       1,454       2,200         0000006 Sale of Prop and Comp for Loss       5000520 INSURANCE RECOVERIES       26,959       40,000       7,797       40,000         0000006 Sale of Prop and Comp for Loss       Total 26,959       40,000       7,797       40,000         0000007 Misc Interfund Revenues       5000530 REFUNDS OF PRIOR YEARS EXPENDI       75,000       0       434,148       0         5000534 TRANSFER FROM INSURANCE RESERV       0       417,224       0       422,062       4         0000007 Misc Interfund Revenues       Total       75,000       417,224       434,148       422,062       4         v Totals for Dept: 18000000       1,	5000300 WORKERS COMP ADMINISTRATION	190,043	196,245	0	196,879	196,879
5000320 COUNTY CONTRIBUTION         88,444         104,502         66,721         104,822         125,770         1           5000406 ACTIVE EMPLOYEE CONTRIBUTION         110,944         123,851         82,281         126,770         1           0000002 Departmental Income Total         1,575,097         1,664,661         678,403         1,827,541         1,4           0000003 Use of Money         5000451 INTEREST AND EARNINGS         2,344         2,200         1,454         2,200           0000003 Use of Money         Total         2,344         2,200         1,454         2,200           0000003 Use of Money         Total         2,344         2,200         1,454         2,200           0000006 Sale of Prop and Comp for Loss         5000520 INSURANCE RECOVERIES         26,959         40,000         7,797         40,000           0000007 Misc Interfund Revenues         5000536 REFUNDS OF PRIOR YEARS EXPENDI         75,000         0         434,148         0         422,062           0000007 Misc Interfund Revenues         Total         75,000         0         417,224         0         422,062         422,062           // Totals for Dept: 18000000         1,679,400         2,124,085         1,121,802         2,291,803         2,1           00000010 Person	5000301 HEALTH CARE ADMINISTRATION	121,724	128,307	0	136,610	136,610
5000406 ACTIVE EMPLOYEE CONTRIBUTION         110,944         123,851         82,281         126,770         1           0000002 Departmental Income Total         1,575,097         1,664,661         678,403         1,827,541         1,4           0000003 Use of Money         5000451 INTEREST AND EARNINGS         2,344         2,200         1,454         2,200           0000003 Use of Money         5000451 INTEREST AND EARNINGS         2,344         2,200         1,454         2,200           0000006 Sale of Prop and Comp for Loss         5000520 INSURANCE RECOVERIES         26,959         40,000         7,797         40,000           0000006 Sale of Prop and Comp for Loss         Total         26,959         40,000         7,797         40,000           0000007 Misc Interfund Revenues         5000530 REFUNDS OF PRIOR YEARS EXPENDI         75,000         0         434,148         0           50000534 TRANSFER FROM INSURANCE RESERV         0         417,224         0         422,062         4           votosi34 TRANSFER FROM INSURANCE RESERV         0         2,124,085         1,121,802         2,291,803         2,2           votosi34 TRANSFER FROM INSURANCE RESERV         0         2,124,085         1,121,802         2,291,803         2,2           votosi34 FRANSFER FULL TIME         3	5000306 INSURANCE CHARGEBACK	998,460	1,006,688	424,333	1,164,610	1,164,610
0000002 Departmental Income Total         1,575,097         1,664,661         678,403         1,827,541         1,66           0000003 Use of Money 5000451 INTEREST AND EARNINGS         2,344         2,200         1,454         2,200           0000003 Use of Money Total         2,344         2,200         1,454         2,200           0000006 Sale of Prop and Comp for Loss 5000520 INSURANCE RECOVERIES         26,959         40,000         7,797         40,000           0000006 Sale of Prop and Comp for Loss 5000530 REFUNDS OF PRIOR YEARS EXPENDI 5000534 TRANSFER FROM INSURANCE RESERV         0         434,148         0           0000007 Misc Interfund Revenues 5000534 TRANSFER FROM INSURANCE RESERV         0         417,224         0         422,062           0000007 Misc Interfund Revenues 50000534 TRANSFER FROM INSURANCE RESERV         0         417,224         0         422,062           0000007 Misc Interfund Revenues 5000007 Misc Interfund Revenues Total         75,000         417,224         434,148         422,062           0         0         2,124,085         1,121,802         2,291,803         2,334,942           0000010 Personnel Service 6001000 SALARIES FUDL-TIME         334,942         340,761         183,956         350,693         350,693	5000320 COUNTY CONTRIBUTION	88,444	104,502	66,721	104,822	104,822
0000003 Use of Money 5000451 INTEREST AND EARNINGS         2,344         2,200         1,454         2,200           0000003 Use of Money Total         2,344         2,200         1,454         2,200           0000006 Sale of Prop and Comp for Loss 5000520 INSURANCE RECOVERIES         26,959         40,000         7,797         40,000           0000006 Sale of Prop and Comp for Loss 5000503 Hisc Interfund Revenues         26,959         40,000         7,797         40,000           0000007 Misc Interfund Revenues         0         417,224         0         422,062         422,062           0000007 Misc Interfund Revenues Total         75,000         0         417,224         0         422,062         422,062           0000007 Misc Interfund Revenues Total         75,000         2,124,085         1,121,802         2,291,803         2,23           0000007 Misc Interfund Revenues Total         76,000         2,124,085         1,121,802         2,291,803         2,3           0000000 Salaries for Dept: 18000000         1,679,400         2,124,085         1,121,802         2,291,803         2,3           0000010 Personnel Service         334,942         340,761         183,956         350,693         350,693         350,693         350,693         350,693         350,693         350,693         3	5000406 ACTIVE EMPLOYEE CONTRIBUTION	110,944	123,851	82,281	126,770	126,770
5000451 INTEREST AND EARNINGS       2,344       2,200       1,454       2,200         0000003 Use of Money Total       2,344       2,200       1,454       2,200         0000006 Sale of Prop and Comp for Loss       5000520 INSURANCE RECOVERIES       26,959       40,000       7,797       40,000         0000006 Sale of Prop and Comp for Loss       Total 26,959       40,000       7,797       40,000         0000007 Misc Interfund Revenues       5000530 REFUNDS OF PRIOR YEARS EXPENDI       75,000       0       434,148       0         50005034 TRANSFER FROM INSURANCE RESERV       0       417,224       0       422,062       422,062         0000007 Misc Interfund Revenues       Total       75,000       417,224       434,148       422,062       422,062         0000007 Misc Interfund Revenues       Total       75,000       417,224       434,148       422,062       422,062         7       Totals for Dept: 18000000       1,679,400       2,124,085       1,121,802       2,291,803       2,2         0000010 Fersonnel Service       334,942       340,761       183,956       350,693       350,693       350,693       350,693       350,693       350,693       350,693       350,693       350,693       350,693       350,693       350,693		1,575,097	1,664,661	678,403	1,827,541	1,827,541
0000003 Use of Money Total         2,344         2,200         1,454         2,200           0000006 Sale of Prop and Comp for Loss 5000520 INSURANCE RECOVERIES         26,959         40,000         7,797         40,000           0000006 Sale of Prop and Comp for Loss 5000530 REFUNDS OF PRIOR VEARS EXPENDI 5000530 REFUNDS OF PRIOR VEARS EXPENDI 5000534 TRANSFER FROM INSURANCE RESERV         0         434,148         0           0000007 Misc Interfund Revenues 5000534 TRANSFER FROM INSURANCE RESERV         0         417,224         0         422,062           0000007 Misc Interfund Revenues 5000503 TREFUNDS OF PRIOR VEARS EXPENDI 5000534 TRANSFER FROM INSURANCE RESERV         0         417,224         0         422,062           0000007 Misc Interfund Revenues Total         75,000         417,224         434,148         422,062         434,148         422,062           0         1,679,400         2,124,085         1,121,802         2,291,803         2,334,342         340,761         183,956         350,693	0000003 Use of Money					
0000006 Sale of Prop and Comp for Loss 5000520 INSURANCE RECOVERIES       26,959       40,000       7,797       40,000         0000006 Sale of Prop and Comp for Loss Total 26,959       40,000       7,797       40,000         0000007 Misc Interfund Revenues       5000530 REFUNDS OF PRIOR YEARS EXPENDI       75,000       0       434,148       0         5000530 REFUNDS OF PRIOR YEARS EXPENDI       75,000       0       434,148       0         50000534 TRANSFER FROM INSURANCE RESERV       0       417,224       0       422,062         0000007 Misc Interfund Revenues Total       75,000       417,224       434,148       422,062         0000007 Misc Interfund Revenues Total       75,000       2,124,085       1,121,802       2,291,803       2,291         0000010 Personnel Service       6001000 SALARIES FULL-TIME       334,942       340,761       183,956       350,693 <t< td=""><td>5000451 INTEREST AND EARNINGS</td><td>2,344</td><td>2,200</td><td>1,454</td><td>2,200</td><td>2,200</td></t<>	5000451 INTEREST AND EARNINGS	2,344	2,200	1,454	2,200	2,200
5000520 INSURANCE RECOVERIES       26,959       40,000       7,797       40,000         0000006 Sale of Prop and Comp for Loss Total 26,959       40,000       7,797       40,000         0000007 Misc Interfund Revenues       5000530 REFUNDS OF PRIOR YEARS EXPENDI       75,000       0       434,148       0         5000530 REFUNDS OF PRIOR YEARS EXPENDI       75,000       0       417,224       0       422,062         0000007 Misc Interfund Revenues       Total       75,000       417,224       434,148       422,062         0000007 Misc Interfund Revenues Total       75,000       417,224       434,148       422,062       422,062         00000007 Misc Interfund Revenues Total       75,000       2,124,085       1,121,802       2,291,803       2,3         v Totals for Dept: 18000000       1,679,400       2,124,085       1,121,802       2,291,803       2,3         0000010 Personnel Service       334,942       340,761       183,956       350,693       3         6001000 SALARIES FULL-TIME       334,942       340,761       183,956       350,693       3         6001002 SALARIES TEMPORARY       7,878       11,477       0       0       0	0000003 Use of Money Total	2,344	2,200	1,454	2,200	2,200
0000006 Sale of Prop and Comp for Loss Total 26,959         40,000         7,797         40,000           0000007 Misc Interfund Revenues         5000530 REFUNDS OF PRIOR YEARS EXPENDI 75,000         0         434,148         0           5000534 TRANSFER FROM INSURANCE RESERV         0         417,224         0         422,062         4           0000007 Misc Interfund Revenues Total         75,000         417,224         0         422,062         4           0000007 Misc Interfund Revenues Total         75,000         417,224         434,148         422,062         4           0000000 Misc Interfund Revenues Total         75,000         2,124,085         1,121,802         2,291,803         2,3           v Totals for Dept: 18000000         1,679,400         2,124,085         1,121,802         2,291,803         2,3           0000010 Personnel Service         6001000 SALARIES FULL-TIME         334,942         340,761         183,956         350,693         3           6001002 SALARIES TEMPORARY         7,878         11,477         0         0         0	• •					
0000007 Misc Interfund Revenues         5000530 REFUNDS OF PRIOR YEARS EXPENDI       75,000       0       434,148       0         5000534 TRANSFER FROM INSURANCE RESERV       0       417,224       0       422,062       4         0000007 Misc Interfund Revenues       Total       75,000       417,224       434,148       422,062       4         0000007 Misc Interfund Revenues       Total       75,000       417,224       434,148       422,062       4         7 Totals for Dept:       18000000       1,679,400       2,124,085       1,121,802       2,291,803       2,2         0000010 Personnel Service       6001000 SALARIES FULL-TIME       334,942       340,761       183,956       350,693	5000520 INSURANCE RECOVERIES	26,959	40,000	1,191	40,000	40,000
5000530 REFUNDS OF PRIOR YEARS EXPENDI       75,000       0       434,148       0         5000534 TRANSFER FROM INSURANCE RESERV       0       417,224       0       422,062       422,062         0000007 Misc Interfund Revenues Total       75,000       417,224       434,148       422,062       434,148         r Totals for Dept:       18000000       1,679,400       2,124,085       1,121,802       2,291,803       2,24         00000010 Personnel Service       6001000 SALARIES FULL-TIME       334,942       340,761       183,956       350,693       3	0000006 Sale of Prop and Comp for Loss Tot	al 26,959	40,000	7,797	40,000	40,000
50005534 TRANSFER FROM INSURANCE RESERV       0       417,224       0       422,062       422,062         0000007 Misc Interfund Revenues Total       75,000       417,224       434,148       422,062       422,062         v Totals for Dept: 18000000       1,679,400       2,124,085       1,121,802       2,291,803       2,2         0000010 Personnel Service       6001000 SALARIES FULL-TIME       334,942       340,761       183,956       350,693<	0000007 Misc Interfund Revenues					
00000007 Misc Interfund Revenues Total       75,000       417,224       434,148       422,062         v Totals for Dept: 18000000       1,679,400       2,124,085       1,121,802       2,291,803       2,2         00000010 Personnel Service       6001000 SALARIES FULL-TIME       334,942       340,761       183,956       350,693 <td< td=""><td>5000530 REFUNDS OF PRIOR YEARS EXPENDI</td><td>,</td><td>-</td><td></td><td>-</td><td>0</td></td<>	5000530 REFUNDS OF PRIOR YEARS EXPENDI	,	-		-	0
Totals for Dept: 18000000       1,679,400       2,124,085       1,121,802       2,291,803       2,2         0000010 Personnel Service       6001000 SALARIES FULL-TIME       334,942       340,761       183,956       350,693       350,6	5000534 TRANSFER FROM INSURANCE RESERV	0	417,224	0	422,062	422,062
0000010 Personnel Service         334,942         340,761         183,956         350,693         350,6	0000007 Misc Interfund Revenues Total	75,000	417,224	434,148	422,062	422,062
0000010 Personnel Service           6001000 SALARIES FULL-TIME         334,942         340,761         183,956         350,693		1 679 400	2 124 085	1 121 802	2 291 803	2,291,803
6001000 SALARIES FULL-TIME         334,942         340,761         183,956         350,693         350,693           6001002 SALARIES TEMPORARY         7,878         11,477         0         0	Totals for Dept: 18000000	1,679,400	2,124,085	1,121,802	2,291,803	2,291,8
6001002 SALARIES TEMPORARY         7,878         11,477         0         0		224 042		102.056	250 (02	250 (0
				,	•	350,69
2000010 Developed Repuise Totale 342,920 352,238 183,956 350,693	6001002 SALAKIES TEMPORARI	1,010	11, 1//	0		
UUUUUU Personnet Service Totals 342,020 332,230 103,930 330,093	0000010 Personnel Service Totals	342,820	352,238	183,956	350,693	350,693

#### BROOME COUNTY GOVERNMENT REVENUE AND APPROPRIATION SUMMARY BY DEPARTMENT

## FUND: 2090 Self Insurance Operating DEPT: 18000000 Risk and Insurance

Account	2016 Actuals	2017 Budget	2017 YTD Actuals As of 08/30/17	2018 Budget Requested	2018 Budget Recommended
000040 Contractual Expenditures					
6004010 BOOKS AND SUBSCRIPTIONS	0	400	0	400	400
6004012 OFFICE SUPPLIES	596	1,000	391	1,000	1,000
6004045 TRAINING AND EDUCATIONAL SUPPL	5	500	0	500	500
6004054 SAFETY SUPPLIES	160	2,000	0	2,000	2,000
6004105 DUES AND MEMBERSHIPS	0	350	0	350	350
6004106 GENERAL OFFICE EXPENSES	174	250	0	250	250
6004137 ADVERTISING AND PROMOTION EXPE	16	0	0	0	(
6004160 MILEAGE AND PARKING-LOCAL	173	100	0	100	100
6004162 EDUCATION AND TRAINING	920	400	265	400	400
6004169 DAY TRIP MEAL REIMBURSEMENT	122	68	40	68	68
6004196 COPYING MACHINE RENTALS	1,212	1,200	747	950	950
6004200 PROPERTY LOSS	206,100	260,746	57,937	260,746	260,746
6004201 INSURANCE PREMIUMS	243,322	347,704	7,439	348,587	348,587
6004203 INSURANCE CLAIMS	1,057,688	385,746	71,865	550,000	550,000
6004204 COMPENSATION CLAIMS	2,269	10,000	0	10,000	10,000
6004402 LAB SERVICES	10,920	15,000	10,937	15,000	15,000
6004573 OTHER FEES FOR SERVICES	10,620	50,000	7,072	50,000	50,000
6004597 DISABILITY INSURANCE PREMIUMS	219,577	210,000	134,539	213,860	213,860
000040 Contractual Expenditures Totals	1,753,874	1,285,464	291,232	1,454,211	1,454,211
000041 Chargeback Expenses					
6004601 INDIRECT COSTS	218,205	180,998	0	179,223	179,223
6004602 INSURANCE PREMIUM CHARGEBACK	170	170	170	189	189
6004605 COUNTY ATTORNEY CHARGEBACKS	2,390	6,125	928	6,125	6,125
6004606 TELEPHONE BILLING ACCOUNT	4,225	2,338	2,093	4,200	4,200
6004609 DATA PROCESSING CHARGEBACKS	15,269	21,435	10,718	21,352	21,35
6004610 PERSONNEL SERVICES CHARGEBACKS	26,000	26,000	0	26,000	26,000
6004614 OTHER CHARGEBACK EXPENSES	23	66	56	60	60
6004617 DUPLICATING/PRINTING CHARGEBAC	964	1,604	969	1,562	1,56
6004618 OFFICE SUPPLIES CHARGEBACK	6,583	6,911	3,042	8,002	8,002
000041 Chargeback Expenses Totals	273,829	245,647	17,976	246,713	246,713

#### BROOME COUNTY GOVERNMENT REVENUE AND APPROPRIATION SUMMARY BY DEPARTMENT

## FUND: 2090 Self Insurance Operating DEPT: 18000000 Risk and Insurance

Account	2016 Actuals	2017 Budget	2017 YTD Actuals As of 08/30/17	2018 Budget Requested	2018 Budget Recommended
6008008 OPEB - HEALTH INSURANCE 6008009 RETIREE HEALTH INSURANCE 0000080 Employee Benefits Totals	19,371 65,663 245,445	0 73,390 240,736	0 36,695 134,036	0 73,126	0 73,126
xp Totals for Dept: 18000000	2,615,968	2,124,085	627,200	2,291,803	2,291,803
Cotal for Dept: 18000000	-936,568	0	494,602	0	0

Risk and Insurance Health Insurance

## **Mission Statement**

Provide a cost-effective alternative to commercial health insurance for eligible current and former county employees.

## **Description**

The health insurance fund, established by Resolution 81-298, is an Internal Services Fund providing health claims administration including in-patient and out-patient medical treatment, and prescription drug coverage.

## 2018 Objectives

Continue exploring cost savings through increased administrative efficiency.

## 2018 Budget Highlights

> Continuing budget considering financial constraints.

#### BROOME COUNTY GOVERNMENT REVENUE AND APPROPRIATION SUMMARY BY DEPARTMENT

## FUND: 2080 Health Insurance Operating DEPT: 18000000 Risk and Insurance

27       8,677,080         18       28,784,541         96       4,094,334         75       2,126,095         40       207,061         67       2,000         77       0         00       43,891,111	17,968,603 2,648,669 1,409,585 121,377 8,627	8,847,728 28,433,538 3,946,865 2,371,532 194,601	8,847,728 28,433,538 3,946,865 2,371,532
18         28,784,541           96         4,094,334           75         2,126,095           40         207,061           67         2,000           77         0	17,968,603 2,648,669 1,409,585 121,377 8,627	28,433,538 3,946,865 2,371,532 194,601	28,433,538 3,946,865 2,371,532
96 4,094,334 75 2,126,095 40 207,061 67 2,000 77 0	2,648,669 1,409,585 121,377 8,627	3,946,865 2,371,532 194,601	3,946,865 2,371,532
75 2,126,095 40 207,061 67 2,000 77 0	1,409,585 121,377 8,627	2,371,532 194,601	2,371,532
40         207,061           67         2,000           77         0	121,377 8,627	194,601	
67 2,000 77 0	8,627		
67 2,000 77 0	8,627		194,601
77 0		2,000	2,000
42 001 111		0	0
43,891,111	27,511,487	43,796,264	43,796,264
67 7,100	3,860	7,100	7,100
67 7,100	3,860	7,100	7,100
78 0 99 2,100,000 13 0	1,620,109	0 2,675,000 0	( 2,675,000 (
90 2,100,000	1,766,881	2,675,000	2,675,000
13 850,000	486,546	1,350,000	1,350,000
850,000	486,546	1,350,000	1,350,000
46.848.211	29,768,774	47,828,364	47,828,364
	67       7,100         78       0         99       2,100,000         13       0         90       2,100,000         13       850,000         13       850,000	67       7,100       3,860         78       0       146,771         99       2,100,000       1,620,109         13       0       1         90       2,100,000       1,766,881         13       850,000       486,546         13       850,000       486,546	67 $7,100$ $3,860$ $7,100$ $78$ 0       146,771       0 $99$ $2,100,000$ $1,620,109$ $2,675,000$ $13$ 0       1       0 $990$ $2,100,000$ $1,766,881$ $2,675,000$ $13$ $850,000$ $486,546$ $1,350,000$ $13$ $850,000$ $486,546$ $1,350,000$

#### BROOME COUNTY GOVERNMENT REVENUE AND APPROPRIATION SUMMARY BY DEPARTMENT

## FUND: 2080 Health Insurance Operating DEPT: 18000000 Risk and Insurance

Account	2016 Actuals	2017 Budget	2017 YTD Actuals As of 08/30/17	2018 Budget Requested	2018 Budget Recommended
6004150 CASE ASSESSMENT	246,161	246,161	143,594	246,161	246,161
6004161 TRAVEL HOTEL AND MEALS	1,320	1,500	0	1,500	1,500
6004207 PRESCRIPTION DRUGS	15,758,921	16,458,426	10,869,710	17,370,076	17,370,076
6004208 MEDICAL CARE	8,415,240	8,901,997	5,982,054	8,975,129	8,975,129
6004209 HOSPITAL CARE	12,158,759	12,647,257	8,498,511	12,751,158	12,751,158
6004211 PART C PREMIUMS	1,632,233	1,763,628	1,160,510	2,708,400	2,708,400
6004257 SERVICES TO PARTICIPANTS	7,431,864	7,633,444	4,811,968	7,854,668	7,854,668
6004403 MEDICARE CREDITS	6,464	6,178	3 <b>,</b> 775	5,491	5,491
6004503 ACTUARY CONSULTANT	12,443	100,000	0	100,000	100,000
6004507 ACA PCORI FEE	6,656	6,975	6,739	6,975	6 <b>,</b> 975
6004508 ACA REINSURANCE FEE	81,465	0	-20,466	0	0
6004569 CLAIMS ADMINISTRATION	1,410,003	1,412,494	753,193	1,385,728	1,385,728
6004573 OTHER FEES FOR SERVICES	44,631	49,248	28,728	49,248	49,248
0000040 Contractual Expenditures Totals	47,206,981	49,228,557	32,238,636	51,455,783	51,455,783
0000041 Chargeback Expenses					
6004605 COUNTY ATTORNEY CHARGEBACKS	3,731	35,000	1,345	35,000	35,000
6004610 PERSONNEL SERVICES CHARGEBACKS	163,907	177,680	0	184,446	184,446
6004614 OTHER CHARGEBACK EXPENSES	4,000	4,000	0	4,000	4,000
0000041 Chargeback Expenses Totals	171,638	216,680	1,345	223,446	223,446
Totals for Dept: 18000000	47,378,619	49,445,237	32,239,981	51,679,229	51,679,229
al for Dept: 18000000	-469,049	-2,597,026	-2,471,207	-3,850,865	-3,850,865

Risk and Insurance Workers' Compensation

## **Mission Statement**

To provide a professionally managed workers' compensation program for Broome County and participating municipalities in accordance with Local Laws 1 of 1956 and 10 of 1974.

## Description

- Provides claims administration and pays all workers' compensation indemnity and medical claims as well as state assessments.
- Processes all requests for coverage under the 207-C General Municipal Law, arranges hearings, and reviews determinations when appropriate.
- Processes claims for the county as well as fourteen participating municipalities. Cost for the county and participating municipalities are levied by legislative resolution.
- It is accounted for as an Internal Service Fund and was established in 1956 by Local Law 1 of 1956.

## 2018 Objectives

Review of safety program including prevention and post accident review. Monitor departments closely for chronic injuries or dramatic increases in injuries. Increase use of vocational rehabilitation services to assist permanently injured employees in returning to gainful employment.

- Utilize newly implemented medical treatment guidelines and aggressive nurse case management to provide the appropriate medical care to claimants and control costs.
- Keep current on proposed legislation that may have a financial impact on our program.
- Continue to avoid penalties through timely filing of electronic forms

## 2018 Budget Highlights

- Workers' Compensation average weekly wage changes annually which can result in an increase in the maximum benefit.
- Electronic filing of forms will continue to be closely monitored in pursuant of 100% timely filing by working with plan participants. This will require a quicker response time from employees, supervisors, Broome County and the third-party administrator.
- The Workers' Compensation Board is working on a medical bill portal, which will allow for electronic filing by physicians and medical providers for all services provided to a workers' compensation claimant. The work impact that this will have on Broome County or our third-party administrator is not yet known, but the full implementation is planned for the end 2017.

#### BROOME COUNTY GOVERNMENT REVENUE AND APPROPRIATION SUMMARY BY DEPARTMENT

## FUND: 2100 Workers Comp Operating DEPT: 18000000 Risk and Insurance

Account	2016 Actuals	2017 Budget	2017 YTD Actuals As of 08/30/17	2018 Budget Requested	2018 Budget Recommended
0000002 Departmental Income					
5000229 BCC CHARGES	285,789	305,638	305,638	287,269	287,269
5000300 WORKERS COMP ADMINISTRATION	25,241	19,000	0	19,000	19,000
5000320 COUNTY CONTRIBUTION	2,510,327	2,561,202	1,022,579	2,625,155	2,625,155
5000334 WORKERS COMPENSATION - OTHER G	100,965	95 <b>,</b> 000	0	95,000	95 <b>,</b> 000
5000405 PARTICIPANTS ASSESSMENTS	613,443	614,010	614,008	623,553	623,553
0000002 Departmental Income Total	3,535,765	3,594,850	1,942,225	3,649,977	3,649,977
0000003 Use of Money			1 607	0.100	0.100
5000451 INTEREST AND EARNINGS	2,205	1,900	1,627	2,100	2,100
0000003 Use of Money Total	2,205	1,900	1,627	2,100	2,100
0000007 Misc Interfund Revenues					
5000530 REFUNDS OF PRIOR YEARS EXPENDI	214,206	215,000	127,446	215,000	215,000
0000007 Misc Interfund Revenues Total	214,206	215,000	127,446	215,000	215,000
7 Totals for Dept: 18000000	3,752,176	3,811,750	2,071,298	3,867,077	3,867,077
0000040 Contractual Expenditures					
6004010 BOOKS AND SUBSCRIPTIONS	86	210	93	210	210
6004012 OFFICE SUPPLIES	0	200	0	200	200
6004041 PHOTOGRAPHIC SUPPLIES	0	100	0	100	100
6004048 MISC OPERATIONAL SUPPLIES	87	250	64	250	250
6004054 SAFETY SUPPLIES	0	335	0	335	335
6004100 POSTAGE AND FREIGHT	0	75	0	75	75
6004105 DUES AND MEMBERSHIPS	55	55	55	55	55
6004106 GENERAL OFFICE EXPENSES	0	250	0	250	250
6004150 CASE ASSESSMENT	38,300	40,215	23,459	41,421	41,421
6004161 TRAVEL HOTEL AND MEALS	569	940	0	940	940
6004204 COMPENSATION CLAIMS	1,127,162	1,315,000	813,089	1,315,000	1,315,000
6004205 MEDICAL CARE AND TREATMENT-COM	759,232	925,000	495,082	925,000	925,000
6004206 STATE WORKERS COMP ASSESSMENT	320,006	475,000	247,372	475,000	475,000
6004210 SETTLEMENT PAYMENTS	354,025	175,000	125,000	175,000	175,000

#### BROOME COUNTY GOVERNMENT REVENUE AND APPROPRIATION SUMMARY BY DEPARTMENT

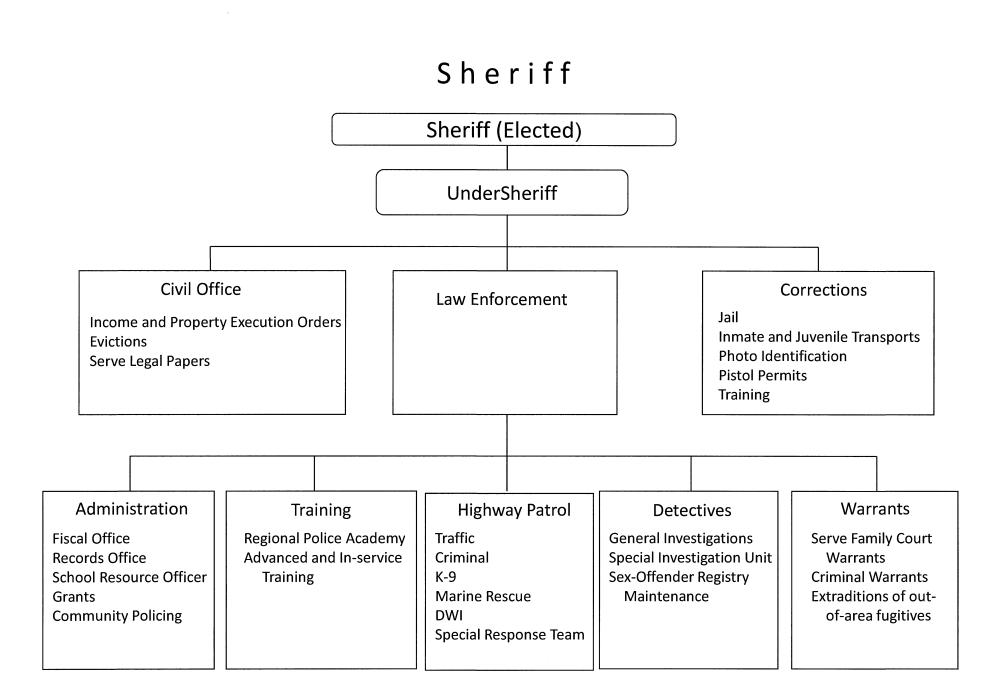
## FUND: 2100 Workers Comp Operating DEPT: 18000000 Risk and Insurance

Account	2016 Actuals	2017 Budget	2017 YTD Actuals As of 08/30/17	2018 Budget Requested	2018 Budget Recommended
6004538 LEGAL CHARGES AND FEES	27,165	33,000	14,520	33,000	33,000
6004569 CLAIMS ADMINISTRATION	92,000	92,000	69,000	96,000	96,000
6004573 OTHER FEES FOR SERVICES	3,612	40,862	0	50,862	50,862
6004582 JUDGEMENTS AND CLAIMS	365,112	450,000	6,693	450,000	450,000
6004595 TRANSFER TO RESERVE	0	51,191	0	90,000	90,000
0000040 Contractual Expenditures Totals	3,087,411	3,599,683	1,794,427	3,653,698	3,653,698
0000041 Chargeback Expenses					
6004601 INDIRECT COSTS	5,000	5,000	0	5,000	5,000
6004610 PERSONNEL SERVICES CHARGEBACKS	190,043	196,245	0	196,879	196,879
6004614 OTHER CHARGEBACK EXPENSES	8,835	10,822	2,838	11,500	11,500
0000041 Chargeback Expenses Totals	203,878	212,067	2,838	213,379	213,379
0000080 Employee Benefits					
6008005 WORKERS COMP LT LIABILITY	-43,671	0	0	0	0
0000080 Employee Benefits Totals	-43,671	0	0	0	0
Totals for Dept: 18000000	3,247,618	3,811,750	1,797,265	3,867,077	3,867,077
al for Dept: 18000000	504,558	0	274,033	0	0

**PUBLIC SAFETY** 

## **Public Safety**

Department/Division	Page
Sheriff	
Corrections	152
Law Enforcement	160
Emergency Services	
Operations	168
911—Emergency Services	174
Emergency Medical Training	179
Probation	
Probation	183
Security	189
Stop-DWI	196



Sheriff Corrections

## Mission Statement

The Corrections Division is required to comply with New York State Correction Law, Title IX of Executive Law Part 7000 (New York State COC Minimum Standards) and New York State Sheriff's Association Accreditation Standards. The Corrections Division shall operate in compliance with applicable Federal laws and both Federal and New York State case law.

- > Operate a cost effective and staff efficient correctional facility.
- Maintain safe and secure conditions for staff, civilian personnel and inmates.
- Maintain a humane correctional environment by providing programs and services to criminal offenders.
- Securely, safely and humanely keep all prisoners committed to the custody of the Sheriff, and to offer those offenders opportunities for self-improvement.
- > Comply with federal and state laws which govern our facility.
- Demonstrate the highest level of ethical and professional standards in our operations by holding ourselves accountable to the public.
- Work in cooperation with law enforcement agencies, governmental entities and members of the community.

## **Description**

The Corrections Division operates the Broome County Sheriff's Correctional Facility located at 155 Lt. VanWinkle Dr., Binghamton, NY. Inmate supervision is accomplished through "direct supervision" management requiring Corrections Officers to constantly intermingle with offenders. This management concept has resulted in lower costs to the County in terms of vandalism, injuries and other factors associated with jail operations.

The Correctional Facility underwent an expansion project during 2016, increasing the facility capacity to 600 beds and providing a modernized medical unit.

## 2018 Objectives

- Continue to increase effectiveness of the Corrections Division through Federal and New York State case law.
- > Continue the use of double celling to control costs.
- Use of newly-constructed cell space to generate revenue by housing prisoners for the United States Marshals Service, United States Immigration and Customs Enforcement and other New York State counties.
- Continued tracking of New York State reimbursement and compliance with law regarding the reimbursements and removal from County custody of State-Ready inmates.
- Continue internal programs to impact local criminal recidivism while maintaining current budgetary spending.
- Work with area medical service providers to implement a costeffective opioid treatment plan option for released inmates.

## 2018 Budget Highlights

- Maintain current spending trend, while continuing to generate revenue to offset operational cost.
- Continue to work with New York State Office of Mental Health, looking for ways to improve our efficiencies with mentally ill inmates who need hospitalizations.

Increase staffing levels to the necessary state-mandated levels now that the new medical unit and dormitory are operational. This will ensure compliance with state regulations, reduce overtime usage, and improve the quality of life for our corrections officers.

Sheriff/Corrections 23010003			As of		
			07/05/2017		
		2016	Current	2018	2018
Title of Position	Grade/Unit	<u>Actuals</u>	<u>Authorized</u>	<u>Requested</u>	<b>Recommended</b>
Full-Time Positions					
Corrections Major	28 BAPA	1	1	1	1
Corrections Captain	26 BAPA	1	1	1	1
Corrections Lieutenant	AFSCME	5	8	8	8
Corrections Sergeant	AFSCME	16	17	17	17
Corrections Officer *	AFSCME	151	151	158	155
Inmate Records Clerk	10 CSEA	1	1	1	1
Keyboard Specialist	8 CSEA	2	2	2	2
Clerk	6 CSEA	1	1	1	1
Laundry Worker	6 CSEA	1	1	1	1
Library Clerk	5 CSEA	1	1	1	1
Total Full-Time	e Positions —	180	184	191	188
Part-Time Positions					
Chaplain	NA	2	2	2	2
Total Part-Time		2	2	2	2
		2	2	-	-
Total Positions	_	182	186	193	190

\* One position unfunded since 2012, 10 additional positions for jail expansion approved in 2016

\* Two additional positions beginning September 2018 to meet minimum staffing requirements as a result of 2016 jail expansion.

\* Two additional positions beginning September 2018 to meet anticipated increased juvenile transports due to 'Raise the Age' legislation.

#### BROOME COUNTY GOVERNMENT REVENUE AND APPROPRIATION SUMMARY BY DEPARTMENT AND DIVISION

#### FUND: 1010 General Operating DEPT: 23000000 Sheriff DIV: 01 Sheriff-Corrections

Account	2016 Actuals	2017 Budget	2017 YTD Actuals As of 08/30/17	2018 Budget Requested	2018 Budget Recommended
000 Sheriff					
0000002 Departmental Income					
5000113 SHERIFF FEES	240	0	0	0	0
5000114 SHERIFF ID FEES	6,804	7,000	5,941	7,000	7,000
5000208 RESTITUTION/REPARATION SURCHAR	6,272	6,500	5,809	8,000	8,000
5000323 OTHER LOCAL GOVERNMENTS	31,195	110,000	74,460	140,000	140,000
5000333 OTHER DEPARTMENTAL CHARGEBACK	52,174	50,000	27,202	50,000	50,000
0000002 Departmental Income Totals	96,685	173,500	113,412	205,000	205,000
0000004 LIcenses and Permits					
5000480 PISTOL PERMITS	63,571	72,000	25,260	43,000	43,000
0000004 LIcenses and Permits Totals	63,571	72,000	25,260	43,000	43,000
0000007 Misc Interfund Revenues					
5000530 REFUNDS OF PRIOR YEARS EXPENDI	0	0	57,288	0	0
5000534 TRANSFER FROM INSURANCE RESERV	122,250	26,127	32,601	0	0
5000545 CREDIT CARD REBATES	220	0	0	0	0
5000546 Trust Account Inflows	255,846	0	0	0	0
0000007 Misc Interfund Revenues Totals	378,316	26,127	89,889	0	0
0000008 State Aid					
5000816 FELONY PRISONERS	25,855	8,000	17,241	27,000	27,000
0000008 State Aid Totals	25,855	8,000	17,241	27,000	27,000
0000009 Federal Aid					
5000922 OTHER FEDERAL AID	51,800	50,000	36,200	50,000	50,000
5000948 U. S. MARSHALL JAIL FACILITY	123,621	250,785	175,902	364,000	364,000
0000009 Federal Aid Totals	175,421	300,785	212,102	414,000	414,000
v Total for Div: 2301	739,848	580,412	457,904	689,000	689,000

#### BROOME COUNTY GOVERNMENT REVENUE AND APPROPRIATION SUMMARY BY DEPARTMENT AND DIVISION

#### FUND: 1010 General Operating DEPT: 2300000 Sheriff DIV: 01 Sheriff-Corrections

Account	2016 Actuals	2017 Budget	2017 YTD Actuals As of 08/30/17	2018 Budget Requested	2018 Budget Recommended
0000010 Personnel Service					
6001000 SALARIES FULL-TIME	10,330,075	11,281,560	6,726,419	11,651,565	11,412,887
6001001 SALARIES PART-TIME	11,998	27,175	8,172	27,072	27,072
6001002 SALARIES TEMPORARY	28,670	29,786	22,387	30,674	30,674
6001003 SALARIES OVERTIME	1,600,706	1,801,617	1,391,291	2,125,000	2,125,000
6001004 SALARIES SHIFT DIFFERENTIAL	152,597	172,492	108,569	182,556	182,556
6001005 DISABILITY 207C	153,660	96,435	83,824	131,000	121,000
6001008 STAND-BY PAY	573	0	40	0	. 0
6001009 OTHER PERSONNEL SERVICES	30,133	36,800	600	38,400	38,400
6001012 HOLIDAY OVERTIME PAY	565,100	606,523	324,889	652,380	652,380
0000010 Personnel Service Totals	12,873,512	14,052,388	8,666,191	14,838,647	14,589,969
0000040 Contractual Expenditures					
6004010 BOOKS AND SUBSCRIPTIONS	732	500	150	800	800
6004012 OFFICE SUPPLIES	19,876	20,000	10,479	20,000	19,000
6004021 BLDG MAINTENANCE SUPPLIES	3,321	7,500	3,003	7,500	7,500
6004023 BLDG AND GROUNDS SUPPLIES	42,440	30,000	24,496	30,000	30,000
6004032 HSLD LAUNDRY & CLEANING SUPPLI	48,322	60,000	31,679	60,000	60,000
6004033 CLOTHING AND INMATE SUPPLIES	85,314	70,000	30,708	70,000	70,000
6004041 PHOTOGRAPHIC SUPPLIES	7,329	3,500	6,315	2,000	2,000
6004044 QUARTERMASTER SUPPLIES	22,436	17,500	4,244	17,500	17,500
6004045 TRAINING AND EDUCATIONAL SUPPL	4,694	37,116	26,759	35,000	30,000
6004046 GAS OIL GREASE AND DIESEL FUEL	2,034	2,000	1,138	2,400	2,400
6004048 MISC OPERATIONAL SUPPLIES	12,993	15,000	12,472	17,500	17,500
6004053 RECREATIONAL AND ACTIVITY SUPP	0	200	0	200	200
6004055 COMPUTER SOFTWARE AND SUPPLIES	40	0	40	0	0
6004056 COMPUTER EQUIPMENT(NON CAPITAL	475	0	0	0	0
6004061 ENVIRONMENTAL HEALTH SUPPLIES	0	1,000	0	1,000	1,000
6004062 MEDICAL LAB & CLINIC SUPPLIES	5,358	5,500	2,647	5,500	5,500
6004100 POSTAGE AND FREIGHT	83	150	0	100	100
6004105 DUES AND MEMBERSHIPS	3,090	3,450	0	3,450	3,450
6004106 GENERAL OFFICE EXPENSES	416	600	455	850	850
6004117 BUILDING AND GROUNDS EXPENSES	34,908	48,428	23,806	32,560	32,560
6004121 LAUNDRY AND DRY CLEANING EXPEN	14,947	14,200	7,221	16,000	16,000
6004123 MEDICAL HOSPITAL AND LAB EXPEN	26,089	4,700	107	4,200	4,200
6004124 INMATE EXPENSE-OTHER FACILITIE	0	307,317	117,317	120,000	120,000
6004125 RELIGIOUS EXPENSES	79,460	79,460	48,650	83,400	83,400
6004131 PHOTOGRAPHIC EXPENSES	0	100	0	100	100
6004136 OPERATIONAL EQUIPMENT REPAIRS	3,101	4,000	1,940	4,000	4,000
6004138 OTHER OPERATIONAL EXPENSES	6,822	11,000	0	11,000	10,000
6004139 Trust Account Outflows	52,491	0	0	0	0

#### BROOME COUNTY GOVERNMENT REVENUE AND APPROPRIATION SUMMARY BY DEPARTMENT AND DIVISION

#### FUND: 1010 General Operating DEPT: 23000000 Sheriff DIV: 01 Sheriff-Corrections

Account	2016 Actuals	2017 Budget	2017 YTD Actuals As of 08/30/17	2018 Budget Requested	2018 Budget Recommended
6004161 TRAVEL HOTEL AND MEALS	1,136	2,500	3,124	2,500	2,500
6004162 EDUCATION AND TRAINING	815	2,000	938	2,000	2,000
6004164 NON-EMPLOYEE TRAVEL HOTEL & ME	514	0	0	, 0	0
6004165 ADVISORY BD/TRUSTEES EXPENSES	1,956	1,100	391	1,000	1,000
6004168 OTHER PERSONNEL EXPENSES	588	350	320	350	350
6004169 DAY TRIP MEAL REIMBURSEMENT	6,422	5,875	4,384	6,400	6,400
6004192 SOFTWARE MAINTENANCE	5,042	0	. 0	. 0	0
6004196 COPYING MACHINE RENTALS	4,504	8,676	6,501	10,188	10,188
6004200 PROPERTY LOSS	111,781	20,869	31,071	0	0
6004203 INSURANCE CLAIMS	10,469	1,452	1,530	ů 0	0
6004402 LAB SERVICES	10,109	500	1,000	500	500
6004406 MEDICAL AND HOSPITAL SERVICES	291,117	581,166	170,214	585,453	485,453
6004411 PHYSICIAN SERVICES	11,131	14,000	6,575	9,820	9,820
6004411 OTHER HEALTH AND MEDICAL SERVI	3,655,282	4,006,204	1,870,259	3,831,397	3,806,397
6004573 OTHER FEES FOR SERVICES	246	3,000	106	2,000	2,000
6004593 OTHER GOVERNMENTS PAYMENTS	442,737	505,587	75,280	499,000	499,000
0000040 Contractual Expenditures Totals	5,020,511	5,896,500	2,524,319	5,495,668	5,363,668
0000041 Chargeback Expenses					
6004609 DATA PROCESSING CHARGEBACKS	25,000	25,000	12,500	25,000	25,000
6004614 OTHER CHARGEBACK EXPENSES	38,851	58,035	6,444	59 <b>,</b> 935	59 <b>,</b> 935
6004625 FOOD SERVICE CHARGEBACKS	1,464,160	1,492,350	823,256	1,439,381	1,439,381
0000041 Chargeback Expenses Totals	1,528,011	1,575,385	842,200	1,524,316	1,524,316
0000060 Principal on Indebtedness 6006008 PRINCIPAL ON CAPITAL LEASE	3,689	0	0	0	0
0000060 Principal on Indebtedness Totals	3,689	0	0	0	0
0000070 Interest on Indebtedness					
6007005 INTEREST ON CAPITAL LEASE	560	0	0	0	0
0000070 Interest on Indebtedness Totals	560	0	0	0	0
0000080 Employee Benefits					
	2,427,019	2,567,704	1,479,284	2,646,721	2,616,720
6008001 STATE RETIREMENT	2,42/,019	2,007,704	1,4/2,204	2,040,721	2,010,720

#### BROOME COUNTY GOVERNMENT REVENUE AND APPROPRIATION SUMMARY BY DEPARTMENT AND DIVISION

#### FUND: 1010 General Operating DEPT: 23000000 Sheriff DIV: 01 Sheriff-Corrections

Account	2016 Actuals	2017 Budget	2017 YTD Actuals As of 08/30/17	2018 Budget Requested	2018 Budget Recommended
6008004 WORKERS COMPENSATION	377,497	416,484	208,242	413,496	413,496
6008006 LIFE INSURANCE	2,504	2,745	1,801	2,880	2,795
6008007 HEALTH INSURANCE	1,999,926	2,158,801	1,280,551	2,130,599	2,076,430
6008009 RETIREE HEALTH INSURANCE	771,956	755,255	427,563	893,760	893,760
6008010 DISABILITY INSURANCE	18,139	24,322	14,586	25,920	25,138
6008013 HEALTH INS - RETIRE INCENTIVE	16,201	0	0	0	0
0000080 Employee Benefits Totals	6,544,826	7,008,506	4,040,159	7,248,505	7,145,212
0000090 Transfers					
6009002 TRANSFER TO GRANT FUND	9,656	9,458	2,458	26,825	26,825
0000090 Transfers Totals	9,656	9,458	2,458	26,825	26,825
• Total for Div: 2301	25,980,765	28,542,237	16,075,327	29,133,961	28,649,990
al for Div: 23000000	-25,240,917	-27,961,825	-15,617,423	-28,444,961	-27,960,990

## Sheriff Law Enforcement includes: Administration Highway Patrol Training Detectives Unit Civil Division

### **Mission Statement**

It is the mission of the Office of the Sheriff to:

- Enforce, fairly and impartially, all duly constituted laws of the State of New York and the County of Broome.
- Investigate, identify, apprehend and assist in the prosecution of offenders using modern police methods and technologies.
- Respond quickly, efficiently and professionally to all reported crimes, emergencies, disasters and any other situation required by the public.
- Offer all employees the ability to improve their performance and experience through professional training while providing the public opportunities of involvement and education.
- Promulgate a safe work environment within the confines of the nature of the work.
- Cooperate with surrounding police and correctional agencies in training and enforcement to create an improved criminal justice system.
- Cooperate with all county agencies to improve the County and community while providing services at a cost-effective level.

## **Description**

<u>The Administrative Division</u> enforces Broome County's policies and procedures governing intake and distribution of funds on behalf of the Sheriff's Office, including all purchasing, accounts payable, and payroll operations for the department. Inmate and commissary records are maintained. The records area processes and maintains records of all incidents and accidents.

<u>The Highway Patrol Division</u> is responsible 24 hours a day for patrolling 350 miles of county roads, 1,008 miles of state highways and 927 miles of town roads. Patrol is the primary law enforcement for 52% of the residents of Broome County. It serves as the primary backup for five municipal agencies within Broome County.

A vital component of the Highway Patrol Division is the <u>Community</u> <u>Policing</u> function, which provides the following services:

School Resource Officer (SRO): During the school year, serves as active SRO to both Chenango Valley and Maine-Endwell Schools - consisting of 8 different buildings spread out in different townships. Typically, the SRO spends 4-6 hours a day within any of the schools and / or in the school zone, and will often conduct traffic in the school zone and follow buses. While in the schools, the SRO will leave for BCSO and 911 calls if available. The SRO teaches various classes upon request (drug education, bullying, law and government classes), and will assist at other school districts upon request (for complaints as well as education). The SRO spends an equal amount of time in the various buildings of the district which they are assigned. Community Outreach

Assist with any new or existing neighborhood watch groups. Assist with any recruitment (patrol, corrections, civil). Assist with social media including Facebook, Twitter,

SnapChat, and Youtube.

Police Traffic Services

Coordinate speed trailer locations, analyze the data from these trailers and provide to Highway Patrol.

Manage the Police Traffic Services and Motorcycle Safety Grants through the Governor's Traffic Safety Committee.

<u>The Detective Division</u> is responsible for the investigation of crimes as well as matters that cannot be effectively investigated by the Patrol Division members due to their complexity. It is responsible for initiation of investigations pertaining to narcotics trafficking and vice related crimes. Detectives interview suspects, witnesses and informants with the objective of developing information on reported or suspected criminal activity. Detectives are also responsible for the preparation and submission of case reports for prosecution. Detectives work closely with the Broome County District Attorney's Office as well as local, state and federal agencies to solve crimes and apprehend offenders. The division is also responsible for the management and execution of arrest warrants issued by Broome County Supreme Court, Family Court, and local criminal courts throughout the county and the extradition of prisoners from other states.

<u>The Training Division</u> operates the Broome County Sheriff's Law Enforcement Academy which provides for all State mandated and inservice training within the Broome County Sheriff's Office. The Academy also serves as the central training point for Zone 6, which encompasses 40 police agencies in a seven-county region. Training conducted at the Academy includes: firearms, defensive tactics, instructor development, breath test operator, radar operator, supervisor school, basic corrections and recruit schools, in-service schools and seminars on numerous topics. The Academy is dedicated to maintaining the highest level of training available to the law enforcement officers that serve our community.

<u>The Civil Division</u> is mandated to serve and execute all decisions handed down by the courts including, but not limited to, Sheriff's sales, income and property executions, evictions, summons and complaints, subpoenas, orders of seizure, warrants, temporary orders of protection and personal services for juvenile neglect and abuse.

The Civil Division serves all types of civil process, family court orders and civil arrests, temporary orders of protection, and maintains computerized records of all actions taken for mandated reporting to the appropriate court. The Civil Division also enforces New York State laws as they apply to the Civil Practice Law and Rules, Family Court Act, and Real Property Law.

## 2018 Objectives

## Administration

Maintain current services

## **Highway Patrol**

Continue providing effective Law Enforcement services to the residents of Broome County

## **Detectives Division**

- Maintain current services
- Maintain the Sex Offender Registry and management system
- Conduct special operations and investigations related to illegal firearms possession, prostitution, illicit and illegal narcotics and alcoholic and beverage control laws of the State of New York

## **Training Division**

- Increase the number of Law Enforcement Agencies who utilize the Broome County Law Enforcement Academy for all phases of their employee training.
- Increase the number of seminars and in-service training schools that are offered at no cost to the Academy.

## **Civil Division**

- Continue budget from 2017.
- Implement major software upgrade integrated with the Law Enforcement Records Management System.

## 2018 Budget Highlights

## Administration

Maintain current level of services.

## **Highway Patrol**

Maintain current level of services.

## **Detective Division**

Maintain current level of services.

## Training

- Upgrade training aides
- Maintain current level of services.

## **Civil Division**

Maintain current level of services.

Sheriff/Civil	23020103				
Sheriff/Detectives	23020203				
Sheriff/Highway	23020303				
Sheriff/Administation	23020403		As of		
Sheriff/Training	23020503		07/05/2017		
		2016	Current	2018	2018
Title of Position	<u>Grade/Unit</u>	<u>Actuals</u>	<u>Authorized</u>	<u>Requested</u>	<u>Recommended</u>
Full-Time Positions					
Sheriff	Elected	1	1	1	1
Undersheriff	G Admin	1	1	1 1	1
Deputy Sheriff Captain	28 BAPA	1	1	1	1
Chief Civil Deputy	26 Admin	1	1	1	1
Civil Deputy	19 Admin	1	1	1	1
Deputy Sheriff/Civil	19 Admin 19 Admin	1	1	1	1
Secretary to Sheriff	14 Admin	1	1	1	1
Fiscal Manager	17 BAPA	1	1	1	1
Deputy Sheriff Lieutenant	BCSLEOA	1	1	1	1
Deputy Sheriff Detective Sergeant	BCSLEOA	2	2	2	2
Deputy Sheriff Sergeant	BCSLEOA	2 7	7	2 7	7
Deputy Sheriff Detective	BCSLEOA	10	, 10	, 10	10
Deputy Sheriff	BCSLEOA	30	30	35	30
Principal Account Clerk	13 CSEA	1	1	1	1
Senior Account Clerk Typist	9 CSEA	1	1	1	1
Keyboard Specialist	8 CSEA	5	5	5	5
Total Full-Time Position		65	65	70	65
	5	05	05	70	05
Part-Time Positions					
Keyboard Specialist	8 CSEA	0	0	1	1
Evidence Technician	14 CSEA	0	1	1	1
Total Part-Time Position	s	0	1	2	2
				70	
Total Positions	=	65	66	72	67

### BROOME COUNTY GOVERNMENT REVENUE AND APPROPRIATION SUMMARY BY DEPARTMENT AND DIVISION

### FUND: 1010 General Operating DEPT: 23000000 Sheriff

Account	2016 Actuals	2017 Budget	2017 YTD Actuals As of 08/30/17	2018 Budget Requested	201: Budge Recommended
0000002 Departmental Income					
5000113 SHERIFF FEES	429,379	461,200	257,690	418,500	418,50
5000114 SHERIFF ID FEES	7,396	0	0	. 0	
5000115 RECORD MONEY	2,198	1,950	1,716	2,300	2,30
5000117 OTHER PUB SAFETY DEPT INCOME	5,494	5,400	3,757	5,700	5,70
5000333 OTHER DEPARTMENTAL CHARGEBACK	21,788	26,915	8,413	25,099	25,09
5000426 MISCELLANEOUS	40	0	1	0	
0000002 Departmental Income Totals	466,295	495,465	271,577	451,599	451,59
0000006 Sale of Prop and Comp for Loss					
5000518 SALE OF EQUIPMENT	22,257	7,500	0	10,000	10,00
0000006 Sale of Prop and Comp for Loss To	tals 22,257	7,500	0	10,000	10,00
0000007 Misc Interfund Revenues					
5000530 REFUNDS OF PRIOR YEARS EXPENDI	1,825	0	1,255	1,500	1,50
5000545 CREDIT CARD REBATES	2,124	500	869	500	50
5000546 Trust Account Inflows	56,049	0	0	0	
0000007 Misc Interfund Revenues Totals	59,998	500	2,124	2,000	2,00
Total for Div: 2302	548,550	503,465	273,701	463,599	463,59
0000010 Personnel Service					
6001000 SALARIES FULL-TIME	4,322,486	4,313,645	2,537,199	4,515,719	4,262,42
6001001 SALARIES PART-TIME	0	0	0	30,552	30,55
6001002 SALARIES TEMPORARY	62,596	30,778	64,223	19,387	19,38
	215 000	361,413	163,136	365,705	334,40
6001003 SALARIES OVERTIME	315,808				F.C. 0.7
6001003 SALARIES OVERTIME 6001004 SALARIES SHIFT DIFFERENTIAL	48,682	52,195	33,414	56,875	56 <b>,</b> 87
6001003 SALARIES OVERTIME	48,682 14,827	10,000	0	56,875 46,320	56,87 46,32
6001003 SALARIES OVERTIME 6001004 SALARIES SHIFT DIFFERENTIAL	48,682 14,827 556	10,000 0	0 462	46,320 0	46,32
6001003 SALARIES OVERTIME 6001004 SALARIES SHIFT DIFFERENTIAL 6001005 DISABILITY 207C	48,682 14,827	10,000	0	46,320	46,32
6001003 SALARIES OVERTIME 6001004 SALARIES SHIFT DIFFERENTIAL 6001005 DISABILITY 207C 6001006 OUT OF TITLE PAY	48,682 14,827 556	10,000 0	0 462	46,320 0	46,32

### BROOME COUNTY GOVERNMENT REVENUE AND APPROPRIATION SUMMARY BY DEPARTMENT AND DIVISION

### FUND: 1010 General Operating DEPT: 23000000 Sheriff

Account	2016 Actuals	2017 Budget	2017 YTD Actuals As of 08/30/17	2018 Budget Requested	2018 Budget Recommended
0000010 Personnel Service Totals	4,867,499	4,874,206	2,838,160	5,145,013	4,860,423
0000040 Contractual Expenditures					
6004010 BOOKS AND SUBSCRIPTIONS	2,956	3,935	2,480	3,655	3,505
6004012 OFFICE SUPPLIES	16,623	20,100	10,692	20,700	20,700
6004044 QUARTERMASTER SUPPLIES	48,749	85,028	45,572	131,533	105,533
6004045 TRAINING AND EDUCATIONAL SUPPL	29,309	42,523	19,947	36,878	33,878
6004046 GAS OIL GREASE AND DIESEL FUEL	1,857	4,500	746	3,000	3,000
6004048 MISC OPERATIONAL SUPPLIES	35,272	36,135	16,880	34,750	34,750
6004050 ANIMAL FOOD	. 83	. 0	, 0	0	0
6004053 RECREATIONAL AND ACTIVITY SUPP	5,965	6,000	4,500	6,000	6,000
6004100 POSTAGE AND FREIGHT	10,044	14,920	7,188	13,120	13,120
6004105 DUES AND MEMBERSHIPS	3,872	4,231	874	4,392	4,392
6004106 GENERAL OFFICE EXPENSES	851	610	475	1,000	1,000
6004113 WATER AND SEWAGE CHARGES	236	310	80	240	240
6004114 HEATING AND AIR COND PLANT EXP	904	1,800	1,034	1,800	1,300
6004115 ELECTRIC CURRENT	4,765	4,720	2,983	5,200	5,200
6004121 LAUNDRY AND DRY CLEANING EXPEN	5,376	4,700	2,302	4,700	4,700
6004123 MEDICAL HOSPITAL AND LAB EXPEN	810	250	0	600	600
6004126 RECREATIONAL AND ACTIVITY EXPE	850	850	800	900	900
6004136 OPERATIONAL EQUIPMENT REPAIRS	3,629	5,500	325	5,900	5,900
6004137 ADVERTISING AND PROMOTION EXPE	471	200	17	400	400
6004138 OTHER OPERATIONAL EXPENSES	6,637	6,500	2,434	11,622	9,622
6004139 Trust Account Outflows	30,389	0	0	0	(
6004160 MILEAGE AND PARKING-LOCAL	0	50	0	50	50
6004161 TRAVEL HOTEL AND MEALS	29,962	15,525	11,700	19,665	16,940
6004162 EDUCATION AND TRAINING	7,813	10,760	8,820	14,240	14,240
6004164 NON-EMPLOYEE TRAVEL HOTEL & ME	30,229	21,200	11,592	23,200	21,200
6004165 ADVISORY BD/TRUSTEES EXPENSES	740	700	1,304	1,600	1,000
6004168 OTHER PERSONNEL EXPENSES	637	375	301	150	150
6004169 DAY TRIP MEAL REIMBURSEMENT	560	1,400	654	1,175	1,175
6004196 COPYING MACHINE RENTALS	6,470	10,980	7,982	10,986	10,986
6004402 LAB SERVICES	1,225	525	455	1,575	1,575
6004406 MEDICAL AND HOSPITAL SERVICES	0	0	0	250	250
6004411 PHYSICIAN SERVICES	0	0	0	250	250
6004537 INVESTIGATIONS EXPENSES	4,236	3,000	925	3,000	3,000
6004568 VETERINARIAN SERVICES	5,125	3,000	375	3,000	3,000
6004573 OTHER FEES FOR SERVICES	0	2,000	974	2,000	2,000
0000040 Contractual Expenditures Totals	296,645	312,327	164,411	367,531	330,556

### BROOME COUNTY GOVERNMENT REVENUE AND APPROPRIATION SUMMARY BY DEPARTMENT AND DIVISION

### FUND: 1010 General Operating DEPT: 23000000 Sheriff

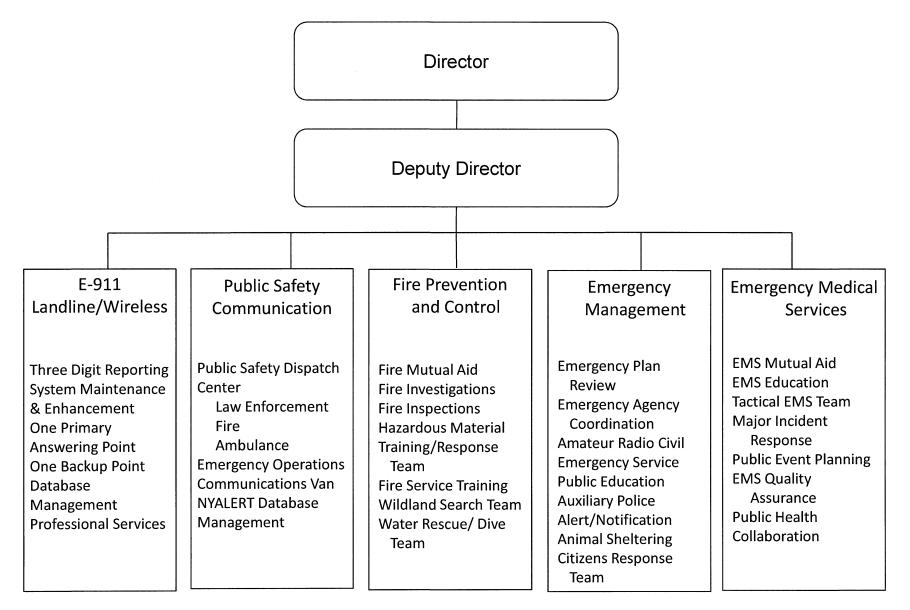
Account	2016 Actuals	2017 Budget	2017 YTD Actuals As of 08/30/17	2018 Budget Requested	2018 Budget Recommended
0000041 Chargeback Expenses					
6004602 INSURANCE PREMIUM CHARGEBACK	130,857	168,385	84,193	220,475	220,475
6004603 FOOD SERVICE CHARGEBACK SPECIA	142	0	291	0	0
6004606 TELEPHONE BILLING ACCOUNT	10,526	21,125	7,211	15,000	15,000
6004609 DATA PROCESSING CHARGEBACKS	25,000	25,000	12,500	25,000	25,000
6004615 GASOLINE CHARGEBACK	143,111	202,500	74,734	202,500	202,500
6004616 FLEET SERVICE CHARGEBACK	141,474	157,405	157,405	164,250	164,250
6004625 FOOD SERVICE CHARGEBACKS	108	0	0	0	0
0000041 Chargeback Expenses Totals	451,218	574,415	336,334	627,225	627,225
0000060 Principal on Indebtedness	2 (22	0	0	0	0
6006008 PRINCIPAL ON CAPITAL LEASE	3,690	0	0	0	U
0000060 Principal on Indebtedness Totals	3,690	0	0	0	C
0000070 Interest on Indebtedness					
6007005 INTEREST ON CAPITAL LEASE	1,060	0	0	0	C
0000070 Interest on Indebtedness Totals	1,060	0	0	0	C
0000080 Employee Benefits					
6008001 STATE RETIREMENT	1,332,893	1,242,317	667,853	1,343,731	1,286,536
6008002 SOCIAL SECURITY	357,585	376,021	209,006	393,565	374,190
6008004 WORKERS COMPENSATION	143,676	145,718	72,861	141,505	141,505
6008006 LIFE INSURANCE	970	975	641	1,050	975
6008007 HEALTH INSURANCE	810,269	823,145	469,665	798,874	751,079
6008009 RETIREE HEALTH INSURANCE	674,596	675,625	367,651	717,012	717,012
6008010 DISABILITY INSURANCE	526	609	366	616	616
6008013 HEALTH INS - RETIRE INCENTIVE	11,919	0	0	0	(
0000080 Employee Benefits Totals	3,332,434	3,264,410	1,788,043	3,396,353	3,271,91
• Total for Div: 2302	8,952,546	9,025,358	5,126,948	9,536,122	9,090,11
al for Div: 23000000	-8,403,996	-8,521,893	-4,853,247	-9,072,523	-8,626,51

### BROOME COUNTY GOVERNMENT REVENUE AND APPROPRIATION SUMMARY BY DEPARTMENT AND DIVISION

## FUND: 1010 General Operating DEPT: 23000000 Sheriff

			2017	2018	2018
	2016	2017	YTD Actuals	Budget	Budget
Account	Actuals	Budget	As of 08/30/17	Requested	Recommended
Total for Dept: 23000000	-33,644,913	-36,483,718	-20,470,670	-37,517,484	-36,587,508

# Emergency Services



Emergency Services OES - Operations

## **Mission Statement**

To provide planning, training, resources, response, warning, coordination, and information through communications to the public, elected officials, and public safety agencies, to assist them in preparing for, and mitigating, emergencies and disasters, which affect the residents of Broome County.

## **Description**

The Office of Emergency Services is comprised of four divisions: Communications, Emergency Management, Emergency Medical Services, and Fire Prevention and Control.

Communications administers the Broome County Emergency 911 Dispatch Center and assists local agencies in planning for future communications needs. Provides command post communications support at incidents and planned events. Maintain a database for the NYALERT emergency public notification system.

Emergency Management conducts hazard vulnerability studies and maps hazards. Provide disaster planning and assistance for preparedness, response, and recovery. Coordinate alerts and warnings for river flooding, chemical spills, and response during emergencies. Administer the Animal Response Team, and Community Emergency Response Team.

Emergency Medical Services administers New York State certified emergency medical training programs. Plans delivery of adequate emergency medical services. Administers mutual aid plan among ambulance services and coordinates medical disaster planning, and medic SWAT team.

Fire Prevention and Control administers and implements county fire mutual aid plan, county arson plan, county fire investigations, local New York State fire training program, county hazardous materials response team, county water rescue dive team, and county wild land search and rescue team. Conducts fire code enforcement inspections on county facilities and certain special events.

## 2018 Objectives

- Maintain services at present delivery level or higher without significant increase in budget amounts.
- Continue management of emergency public notification system (NY Alert), review and update comprehensive emergency management plan. Design, plan and carry out required drills and exercises to test emergency plans and improve performance.
- Train, equip and recruit members for the seven volunteer teams in Emergency Services (Animal Response Team, Community Emergency Response Team, Wildland Search Team, and Tactical EMS, Technical Rescue (Rope/Dive), Hazardous Materials Team, and Critical Incident Stress Management Team).
- RFP to begin build out of replacement and additional tower sites to improve emergency communications as part of larger project to overhaul and replace the public safety communications system countywide.
- Implement findings of the Hillcrest GSA Depot internal review and prioritize funding to exit the site in the next two years, while maintaining functional space for Emergency Services response vehicles and equipment.

## 2018 Budget Highlights

- Continue to upgrade and replace equipment in the public safety communications system.
- > Maintain critical services.
- > Requested two Emergency Services Dispatcher positions.
- > Prioritize exit of Hillcrest Depot to Wayne Street building.

Emergency Services 20010003 Operations			As of 7/5/2017		
Title of Position	<u>Grade/Unit</u>	2016 <u>Actuals</u>	Current <u>Authorized</u>	2018 <u>Requested</u>	2018 <u>Recommended</u>
Full-Time Positions					
Director of Emergency Services	E Admin	1	1	1	1
Communications Supervisor*	24 Admin	0	1	1	1
Fire Coordinator	22 Admin	1	1	1	1
Senior Emergency Services Dispatcher	18 BAPA	4	4	4	4
Emergency Services Dispatcher II	14 CSEA	38	38	39	38
Emergency Services Dispatcher I	12 CSEA ∫	1	1	1	1
Senior Account Clerk	9 CSEA	<u>I</u>	1	1	1
Total Full-Time Positions	5	45	46	47	46
Part-Time Positions None					
Total Part-Time Positions	5	0	0	0	0
Total Positions		45	46	47	46

\*Transferred from 20020003 Emergency Services 911 in 2017

### BROOME COUNTY GOVERNMENT REVENUE AND APPROPRIATION SUMMARY BY DEPARTMENT AND DIVISION

## FUND: 1010 General Operating

## DEPT: 20000000 Emergency Services

DIV: 01 Emergency Services- Emergency Mgmt

Account	2016 Actuals	2017 Budget	2017 YTD Actuals As of 08/30/17	2018 Budget Requested	2018 Budget Recommended
20000000 Emergency Services					
0000002 Departmental Income					
5000189 OTHER LOCAL GOVERNMENTS	32,308	15,000	25,149	41,900	41,900
5000426 MISCELLANEOUS	14,812	0	0	0	0
0000002 Departmental Income Totals	47,120	15,000	25,149	41,900	41,900
0000007 Misc Interfund Revenues					
5000530 REFUNDS OF PRIOR YEARS EXPENDI	0	0	706	0	0
5000534 TRANSFER FROM INSURANCE RESERV	0	138	138	0	0
5000545 CREDIT CARD REBATES	668	0	270	0	0
5000546 Trust Account Inflows	2,883	0	0	0	0
0000007 Misc Interfund Revenues Totals	3,551	138	1,114	0	0
Rev Total for Div: 2001	50,671	15,138	26,263	41,900	41,900
0000010 Personnel Service					
6001000 SALARIES FULL-TIME	2,120,658	2,229,844	1,354,952	2,293,424	2,260,613
6001002 SALARIES TEMPORARY	296,879	290,665	206,431	305,458	290,458
6001003 SALARIES OVERTIME	151,952	180,326	122,852	242,147	177,147
6001004 SALARIES SHIFT DIFFERENTIAL	31,932	34,032	17,816	34,032	34,032
6001006 OUT OF TITLE PAY	2,729	3,000	2,316	3,000	3,000
6001008 STAND-BY PAY	12,291	18,100	8,889	14,000	14,000
0000010 Personnel Service Totals	2,616,441	2,755,967	1,713,256	2,892,061	2,779,250
0000040 Contractual Expenditures					
6004010 BOOKS AND SUBSCRIPTIONS	1,092	1,400	486	2,900	2,400
6004012 OFFICE SUPPLIES	2,630	3,200	441	3,842	2,842
6004022 FUEL AND HEATING SUPPLIES	0	0	0	8,000	8,000
6004041 PHOTOGRAPHIC SUPPLIES	0	5,000	341	5,000	5,000
6004043 ARSON INVESTIGATION SUPPLIES	1,680	4,421	2,218	6 <b>,</b> 735	6,735
6004046 GAS OIL GREASE AND DIESEL FUEL	10	0	85	0	0
6004048 MISC OPERATIONAL SUPPLIES	463	1,793	0	2,068	1,868
6004056 COMPUTER EQUIPMENT(NON CAPITAL	15,389	0	0	0	0
6004101 TELEPHONE	-5,183	0	0	0	0

### BROOME COUNTY GOVERNMENT REVENUE AND APPROPRIATION SUMMARY BY DEPARTMENT AND DIVISION

## FUND: 1010 General Operating

DEPT: 20000000 Emergency Services

DIV: 01 Emergency Services- Emergency Mgmt

Account	2016 Actuals	2017 Budget	2017 YTD Actuals As of 08/30/17	2018 Budget Requested	2018 Budget Recommended
6004105 DUES AND MEMBERSHIPS	430	805	685	920	920
6004106 GENERAL OFFICE EXPENSES	159	3,885	0	3,885	1,385
6004115 ELECTRIC CURRENT	0	0	576	17,000	17,000
6004138 OTHER OPERATIONAL EXPENSES	6,460	7,700	4,038	12,200	10,000
6004160 MILEAGE AND PARKING-LOCAL	637	1,600	689	1,600	1,000
6004161 TRAVEL HOTEL AND MEALS	960	1,400	847	1,400	1,400
6004162 EDUCATION AND TRAINING	1,493	3,100	532	3,100	2,000
6004200 PROPERTY LOSS	0	138	138	0	,
0000040 Contractual Expenditures Totals	26,220	34,442	11,076	68,650	60,550
0000041 Chargeback Expenses					
6004602 INSURANCE PREMIUM CHARGEBACK	4,063	4,489	2,245	4,226	4,22
6004615 GASOLINE CHARGEBACK	5,620	9,000	3,998	11,250	11,25
6004616 FLEET SERVICE CHARGEBACK	15,504	19,406	19,406	20,250	20,25
0000041 Chargeback Expenses Totals	25,187	32,895	25,649	35,726	35,72
0000080 Employee Benefits					
6008001 STATE RETIREMENT	424,793	429,007	258,836	508,837	446,93
6008002 SOCIAL SECURITY	193,189	205,495	124,567	217,247	214,61
6008004 WORKERS COMPENSATION	21,496	23,697	11,849	39,408	39,40
6008006 LIFE INSURANCE	639	675	449	1,110	1,09
6008007 HEALTH INSURANCE	383,602	423,228	264,862	427,888	418,32
6008009 RETIREE HEALTH INSURANCE	53,549	48,469	30,331	60,443	60,44
6008010 DISABILITY INSURANCE	2,914	3,397	1,947	5,901	5,90
6008011 UNEMPLOYMENT INSURANCE	0	0	1,720	0	
0000080 Employee Benefits Totals	1,080,182	1,133,968	694,561	1,260,834	1,186,73
o Total for Div: 2001	3,748,030	3,957,272	2,444,542	4,257,271	4,062,25
al for Div: 2000000	-3,697,359	-3,942,134	-2,418,279	-4,215,371	-4,020,35

## Emergency Services E-911

## **Mission Statement**

To provide for a universal 911 emergency telephone reporting system within Broome County. To provide, within the confines of revenue produced through the 911 surcharge, a communications system and enhancements to public safety agencies in the county with the 911 system.

## **Description**

The 911 system is funded through the 911 telephone bill surcharge and the E-911 wireless surcharge. These surcharges provide revenue for the operation and maintenance of the system and enables enhancement of the communications system.

## 2018 Objectives

- > Request proposals for Phase II based on Phase I completion.
- Expand mobile computer terminals to rest of law enforcement, all EMS, and some fire vehicles.
- > Cover recurring expenses with in the 911 center
- Implement CAD to Voice software, building efficiencies within the 911 center.

## 2018 Budget Highlights

- > Increase revenue by collecting pre-paid wireless surcharge.
- Maintain services to public safety agencies and the public who relies on this critical service.
- Improve communications systems to enhance first responder safety and to provide needed interoperability between agencies.
- > Improve efficiency in the communications system.

Emergency Services 20020 911	0003		2016	As of 7/5/2017	2010	2010
Title of Position		Grade/Unit	2016 <u>Actuals</u>	Current <u>Authorized</u>	2018 <u>Requested</u>	2018 <u>Recommended</u>
Full-Time Positions						
Senior Emergency Services	s Dispatcher	18 BAPA	2	2	3	3
Communications Supervis	or*	24 Admin	1	0	0	0
	Total Full-Time Positions	-	3	2	3	3
<u>Part-Time Positions</u> None						
	Total Part-Time Positions	-	0	0	0	0
Total Positions		-	3	2	3	3

\*Transferred to Operations 20010003 in 2017

### BROOME COUNTY GOVERNMENT REVENUE AND APPROPRIATION SUMMARY BY DEPARTMENT AND DIVISION

### FUND: 1010 General Operating

DEPT: 20000000 Emergency Services

DIV: 02 Emergency Svcs-911 Comm

Account	2016 Actuals	2017 Budget	2017 YTD Actuals As of 08/30/17	2018 Budget Requested	2018 Budget Recommended
0000007 Misc Interfund Revenues					
5000535 911 SURCHARGE - LANDLINE	300,845	300,000	162,934	296,881	296,881
5000561 TRANSFER FROM RESERVE FUND	0	73,000	73,000	0	0
0000007 Misc Interfund Revenues Totals	300,845	373,000	235,934	296,881	296,881
Rev Total for Div: 2002	300,845	373,000	235,934	296,881	296,881
0000010 Personnel Service					
6001000 SALARIES FULL-TIME	193,347	125,938	65,379	169,198	169,198
6001003 SALARIES OVERTIME	868	0	9,228	0	0
6001004 SALARIES SHIFT DIFFERENTIAL	107	0	763	0	0
6001008 STAND-BY PAY	790	0	1,145	0	0
0000010 Personnel Service Totals	195,112	125,938	76,515	169,198	169,198
0000040 Contractual Expenditures					
6004138 OTHER OPERATIONAL EXPENSES	0	180,811	62,624	35,356	35,356
0000040 Contractual Expenditures Totals	0	180,811	62,624	35,356	35,356
0000080 Employee Benefits					
6008001 STATE RETIREMENT	35,928	22,392	13,309	30,489	30,489
6008002 SOCIAL SECURITY	13,855	9,635	5,418	12,943	12,943
6008006 LIFE INSURANCE	42	30	18	45	45
6008007 HEALTH INSURANCE	46,269	34,194	18,525	48,850	48,850
0000080 Employee Benefits Totals	96,094	66,251	37,270	92,327	92,327
Exp Total for Div: 2002	291,206	373,000	176,409	296,881	296,881
Total for Div: 20000000	9,639	0	59,525	0	0

### BROOME COUNTY GOVERNMENT REVENUE AND APPROPRIATION SUMMARY BY DEPARTMENT AND DIVISION

### FUND: 1010 General Operating

DEPT: 20000000 Emergency Services

DIV: 03 Emergency Services-911 Wireless

Account	2016 Actuals	2017 Budget	2017 YTD Actuals As of 08/30/17	2018 Budget Requested	2018 Budget Recommended
O000007 Misc Interfund Revenues 5000541 911 SURCHARGE - WIRELESS	392,059	376,403	231,068	478,311	467,311
Socosti Sii Sokemkel wikeles	392,039	370,103	201,000	470,511	407,511
0000007 Misc Interfund Revenues Totals	392,059	376,403	231,068	478,311	467,311
ev Total for Div: 2003	392,059	376,403	231,068	478,311	467,311
0000040 Contractual Expenditures					
6004010 BOOKS AND SUBSCRIPTIONS	0	305	0	305	305
6004012 OFFICE SUPPLIES	9,113	22,540	2,602	20,420	10,420
6004043 ARSON INVESTIGATION SUPPLIES	823	0	0	0	(
6004045 TRAINING AND EDUCATIONAL SUPPL	271	600	0	600	60
6004046 GAS OIL GREASE AND DIESEL FUEL	88	1,700	560	1,700	1,70
6004048 MISC OPERATIONAL SUPPLIES	3,864	6,225	1,223	6,050	5,05
6004101 TELEPHONE	49,948	10,000	137	10,000	10,000
6004105 DUES AND MEMBERSHIPS	184	300	0	700	70
6004106 GENERAL OFFICE EXPENSES	1,355	1,500	1,093	1,500	1,50
6004115 ELECTRIC CURRENT	0	0	318	0	
6004138 OTHER OPERATIONAL EXPENSES	242,561	154,471	124,461	276,205	276,20
6004160 MILEAGE AND PARKING-LOCAL	478	0	0	0	
6004161 TRAVEL HOTEL AND MEALS	7,286	13,212	2,469	13,212	13,21
6004162 EDUCATION AND TRAINING	4,894	11,736	7,640	16,536	16,53
6004196 COPYING MACHINE RENTALS	5,100	8,400	5,333	7,400	7,40
0000040 Contractual Expenditures Totals	325,965	230,989	145,836	354,628	343,628
0000041 Chargeback Expenses					
6004609 DATA PROCESSING CHARGEBACKS	0	87,939	43,970	63,683	63,683
6004621 BUILDING AND LAND RENTAL CHARG	15,000	15,000	0	15,000	15,000
0000041 Chargeback Expenses Totals	15,000	102,939	43,970	78,683	78,683
0000060 Principal on Indebtedness					
6006008 PRINCIPAL ON CAPITAL LEASE	2,225	0	0	0	C
0000060 Principal on Indebtedness Totals	2,225	0	0	0	(

### BROOME COUNTY GOVERNMENT REVENUE AND APPROPRIATION SUMMARY BY DEPARTMENT AND DIVISION

### FUND: 1010 General Operating

DEPT: 20000000 Emergency Services

DIV: 03 Emergency Services-911 Wireless

Account	2016 Actuals	2017 Budget	2017 YTD Actuals As of 08/30/17	2018 Budget Requested	2018 Budget Recommended
0000070 Interest on Indebtedness 6007005 INTEREST ON CAPITAL LEASE	766	0	0	0	0
0000070 Interest on Indebtedness Totals	766	0	0	0	0
0000090 Transfers 6009002 TRANSFER TO GRANT FUND	45,000	45,000	45,000	45,000	45,000
0000090 Transfers Totals	45,000	45,000	45,000	45,000	45,000
ap Total for Div: 2003	388,956	378,928	234,806	478,311	467,311
tal for Div: 2000000	3,103	-2,525	-3,738	0	0

## EMERGENCY SERVICES Emergency Medical Training

## **Mission Statement**

To develop and administer a comprehensive program of education, coordination, and operational assistance to Emergency Medical Services agencies in Broome County, to assure a cohesive and effective EMS system throughout Broome County.

## **Description**

Provides education and training for members of EMS agencies throughout Broome County by operating as an official New York State EMS course sponsoring agency, offering programs at the Certified First Responder, Emergency Medical Technician, and Advanced Emergency Medical Technician-Critical Care levels. In addition, the EMS Division provides and assists in the provision of continuing education programs for in-service EMS personnel.

Provides operational assistance and support to EMS agencies, including a 24-hour emergency response capability for assistance and coordination at the scenes of major emergencies, specialized resources such as an Emergency Medical Support trailer for response to multiple casualty incidents, and a specialized team of "tactical" EMS personnel to support law enforcement SWAT operations.

Serves as liaison and point-of-contact between the County's EMS System, and entities such as public health, law enforcement, school districts, and the private sector, for emergency planning and response matters (such as those directed toward disasters, pandemics, and terrorism).

Coordinates response by EMS agencies, developing and administering plans for Mutual Aid, Mass Casualty Incident Response, and Hazardous Materials emergencies. The Division works to assure the efficient deployment of EMS resources, such as Advanced Life Support services, and helps to oversee the provision of Emergency Medical Dispatch and pre-arrival life- support instructions to callers.

## 2018 Objectives

To sustain and reinforce the Emergency Medical Services System of Broome County through the provision of highquality original and refresher education leading to certification and recertification at the CFR, EMT and AEMT levels, including collaborative programs with Broome Community College, Binghamton University, United Health Services, and Lourdes Hospital. These programs will function as a reliable and readily-accessible source of training for those individuals who are already members/employees of volunteer and career EMS agencies, as well as a means for recruiting new individuals into the field, and thus into these agencies.

To continue to foster the retention of experienced EMS personnel in Broome County through the provision and both "traditional" (classroom and testing-based) means of EMS provider recertification, as well as Continuing Medical Education (CME)-based pathways. This includes not only the provision of dedicated "CME core content" courses, but of access to all our courses to those who seek CME opportunities for recertification purposes.

## **2018 Budget Highlights**

It will be necessary to increase rates of reimbursement for "entry-level" EMS instructors, in response to the state's increase in the minimum wage. In addition, the highest-level instructors have not seen an increase in many years, which is affecting their morale and threatening their retention. Therefore, a modest increase is also requested for them. We anticipate continued high enrollment rates, particularly in our original EMT courses, largely because of our ongoing relationship with both the University and the Community College. Revenues gained from these students contribute greatly to our ability to continue offering these courses in a variety of scheduling formats, which in turn makes them available to more community members who are interested in attending.

## Emergency Services 20040003

....

Emergency Medical Training			As of 7/5/2017		
		2016	Current	2018	2018
Title of Position	<u>Grade/Unit</u>	<u>Actuals</u>	<u>Authorized</u>	<u>Requested</u>	Recommended
Full-Time Positions					
Emergency Medical Services Coordinator	22 Admin	1	1	1	1
Keyboard Specialist	8 CSEA	1	1	1	1
Total Full-Time Positions		2	2	2	2
Part-Time Positions					
Emergency Medical Services Officer	11 CSEA	1	1	1	1
Total Part-Time Positions		1	1	1	1
Total Positions		3	3	3	3

### BROOME COUNTY GOVERNMENT REVENUE AND APPROPRIATION SUMMARY BY DEPARTMENT AND DIVISION

### FUND: 1010 General Operating

DEPT: 20000000 Emergency Services

DIV: 04 EMS - Emergency Medical Training

Account	2016 Actuals	2017 Budget	2017 YTD Actuals As of 08/30/17	2018 Budget Requested	2018 Budget Recommended
0000002 Departmental Income					
5000112 STUDENT TUITION, PT DAY	82,740	104,695	41,650	109,335	109,335
5000193 SALE OF TRAINING BOOKS	1,711	2,885	210	2,885	2,885
0000002 Departmental Income Totals	84,451	107,580	41,860	112,220	112,220
0000008 State Aid					
5000823 VOLUNTEER TRAINING	57,770	78,885	51,840	78,885	78,885
0000008 State Aid Totals	57,770	78,885	51,840	78,885	78,885
Rev Total for Div: 2004	142,221	186,465	93,700	191,105	191,105
0000010 Personnel Service 6001000 SALARIES FULL-TIME 6001001 SALARIES PART-TIME 6001003 SALARIES OVERTIME	93,637 18,012 0	94,837 17,999 0	56,515 11,076 2,088	95,639 18,430 0	95,639 18,430 0
0000010 Personnel Service Totals	111,649	112,836	69,679	114,069	114,069
0000040 Contractual Expenditures					
6004010 BOOKS AND SUBSCRIPTIONS	0	100	0	100	100
6004012 OFFICE SUPPLIES	2,961	3,000	996	3,000	3,000
6004045 TRAINING AND EDUCATIONAL SUPPL	5,604	13,135	3,163	12,635	12,635
6004048 MISC OPERATIONAL SUPPLIES	0	0	0	500 0	500
6004055 COMPUTER SOFTWARE AND SUPPLIES 6004075 ELECTRONIC ACCESS MATERIALS	250 0	0	140	0	0
6004075 ELECTRONIC ACCESS MATERIALS 6004100 POSTAGE AND FREIGHT	66	150	49	150	150
6004105 DUES AND MEMBERSHIPS	178	90	49	90	90
6004105 DUES AND MEMBERSHIPS 6004136 OPERATIONAL EQUIPMENT REPAIRS	1/0	300	0	300	300
6004150 OPERATIONAL EQUIPMENT REPAIRS 6004160 MILEAGE AND PARKING-LOCAL	0	173	0	161	161
6004161 TRAVEL HOTEL AND MEALS	747	600	0	600	600
6004162 EDUCATION AND TRAINING	899	560	0	780	780
6004570 INSTRUCTOR SERVICES	80,964	91,049	47,432	97,163	94,000
0000040 Contractual Expenditures Totals	91,669	109,157	51,780	115,479	112,316

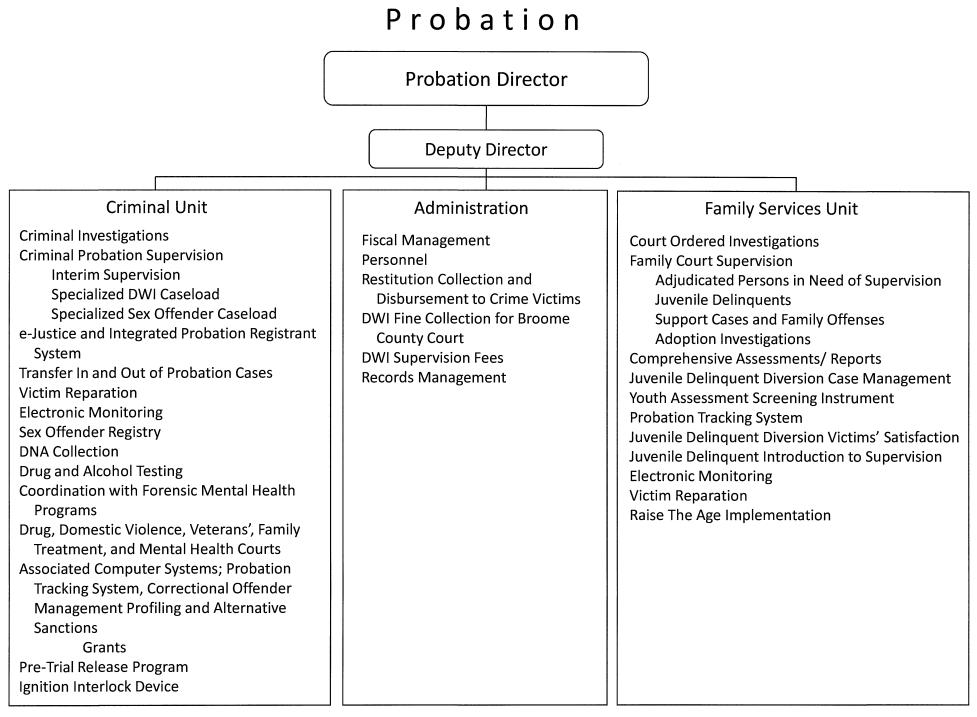
### BROOME COUNTY GOVERNMENT REVENUE AND APPROPRIATION SUMMARY BY DEPARTMENT AND DIVISION

## FUND: 1010 General Operating

DEPT: 20000000 Emergency Services

DIV: 04 EMS - Emergency Medical Training

Account	2016 Actuals	2017 Budget	2017 YTD Actuals As of 08/30/17	2018 Budget Requested	2018 Budget Recommended
0000041 Chargeback Expenses					
6004614 OTHER CHARGEBACK EXPENSES	473	604	1,190	1,320	1,320
0000041 Chargeback Expenses Totals	473	604	1,190	1,320	1,320
0000080 Employee Benefits					
6008001 STATE RETIREMENT	20,265	19,501	11,766	19,973	19,973
6008002 SOCIAL SECURITY	7,896	8,632	4,873	8,726	8,726
6008006 LIFE INSURANCE	36	45	25	45	45
6008007 HEALTH INSURANCE	32,637	37,922	21,845	37,786	37,786
6008010 DISABILITY INSURANCE	108	174	79	176	176
0000080 Employee Benefits Totals	60,942	66,274	38,588	66,706	66,706
p Total for Div: 2004	264,733	288,871	161,237	297,574	294,411
tal for Div: 20000000	-122,512	-102,406	-67,537	-106,469	-103,306
tal for Dept: 2000000	-3,807,129	-4,047,065	-2,430,029	-4,321,840	-4,123,664



## Probation

## **Mission Statement**

The Broome County Probation Department is dedicated to the reducing crime and delinquency and facilitating the rehabilitation of offenders of the law. This is accomplished through investigation, supervision, and diversion of cases that have violated laws of the Family Court Act, the Penal Law, Vehicle and Traffic Law and other laws of the State of New York. This department works closely with the courts, police agencies, treatment agencies, and other human service agencies in Broome County to rehabilitate offenders. The Probation Department has a primary obligation to the community to return offenders to the courts when they do not abide by the court's sentence and conditions of probation.

## **Description**

The Criminal Division supervises all adults (age 16 and above) placed on probation by the criminal courts in Broome County. This division provides pre-sentence/pre-plea investigations as ordered by the courts in Broome County, regardless of disposition. The Criminal Division also provides pre-trial release services as an alternative to incarceration, and thus decreases potential jail days.

The Family Services Division provides pre-dispositional investigations for the Family Courts Persons In Need of Supervision (PINS) complaints, juvenile delinquency (JD) complaints, supervision for all adjudicated PINS and JD cases and provide JD Diversion services. Probation works closely with Social Services, the Youth Bureau, law enforcement and the County Attorney Department to provide needed services to our youth. The goal is to divert youth from entering Family Court, and avoid costly detention and out of home placements.

## 2018 Objectives

- Attempt to manage caseloads with increasingly serious and violent offenders being placed on probation. The number of JD and adult offenders placed on probation continues to increase and therefore caseload sizes grow. Many causes such as serious substance abuse, mental illness, and general aggressive tendencies make for a more volatile probationer. More offenders are anticipated to be sentenced to probation and an additional Family Court Judge adds to the number of cases.
- To manage un-funded New York State mandates, including DNA specimen collection, Sex Offender Registration, and Youth Assessment Screening Instrument and Correctional Offender Management Profiling and Alternative Sanctions. Probation is also involved with Drug Court, Domestic Violence Court, Veteran's Court and Family Court.
- To continue to use and expand electronic monitoring as an alternative to costly detention and incarceration for juvenile and adults, as we have combined these units in the budget. Courts have been placing more offenders on probation with the added condition of electronic monitoring.
- To continue to work with the STOP-DWI program to change the behavior of the DWI offender.

## 2018 Budget Highlights

- Requesting the addition of one Probation Officer staff to comply with the New York State Raise the Age Law and deal with our ever-increasing caseloads.
- It is anticipated that New York State aid reimbursement rate for eligible probation expenses will remain flat.

Probation 21010003			As of 7/5/2017		
		2016	Current	2018	2018
Title of Position	Grade/Unit	<u>Actuals</u>	<u>Authorized</u>	<u>Requested</u>	Recommended
Full-Time Positions					
Probation Director III	G Admin	1	1	1	1
Deputy Probation Director III	D Admin	1	1	1	1
Probation Supervisor*	21 BAPA	4	5	5	5
Senior Probation Officer**	19 CSEA	6	6	6	6
Probation Officer/Trainee***	17/16 CSEA	24	24	25	25
Principal Account Clerk	13 CSEA	1	1	1	1
Secretary	13 CSEA	1	1	1	1
Keyboard Specialist	8 CSEA	3	3	3	3
Account Clerk	7 CSEA	2	2	2	2
Total Full-Time Positions	5	43	44	45	45
Part-Time Positions					
None					
Total Part-Time Positions	5	0	0	0	0
Total Positions		43	44	45	45

\* One position transferred from Family Services Unit in 2016

\*\* Three positions transferred from Family Services Unit in 2016

\*\*\*Five positions transferred from Family Services Unit in 2016

\*\*\*One postion funded for 50% of year in 2018

### BROOME COUNTY GOVERNMENT REVENUE AND APPROPRIATION SUMMARY BY DEPARTMENT

### FUND: 1010 General Operating DEPT: 21000000 Probation

Account	2016 Actuals	2017 Budget	2017 YTD Actuals As of 08/30/17	2018 Budget Requested	2018 Budget Recommended
0000002 Departmental Income					
5000208 RESTITUTION/REPARATION SURCHAR 5000333 OTHER DEPARTMENTAL CHARGEBACK	15,244 50,219	18,516 34,565	8,393 12,351	16,777 25,000	16,777 25,000
0000002 Departmental Income Total	65,463	53,081	20,744	41,777	41,777
0000007 Misc Interfund Revenues					
5000545 CREDIT CARD REBATES 5000565 TRANSFER FROM INTERNAL SERVICE	42 2,658	0 0	65 0	0 0	0 0
0000007 Misc Interfund Revenues Total	2,700	0	65	0	0
0000008 State Aid					
5000814 PROBATION SERVICES 5000835 STATE AID	432,321 0	432,321 0	-108,080 0	432,321 27,838	432,321 27,838
0000008 State Aid Total	432,321	432,321	-108,080	460,159	460,159
0000009 Federal Aid 5000946 FEDERAL AID - OTHER	13,455	14,183	4,229	8,458	8,458
JUUU940 FEDERAL AID - OTHER	13,433				
0000009 Federal Aid Total	13,455	14,183	4,229	8,458	8,458
v Totals for Dept: 21000000	513,939	499,585	-83,042	510,394	510,394
0000010 Personnel Service 6001000 SALARIES FULL-TIME	2,114,214	2,231,109	1,289,471	2,262,564	2,262,564
0000010 Personnel Service Totals	2,114,214	2,231,109	1,289,471	2,262,564	2,262,564
0000020 Equipment and Capital Outlay 6002710 CAPITAL OUTLAY - IPC	2,658	0	0	0	0
0000020 Equipment and Capital Outlay Tota	ls 2,658	0	0	0	0

### BROOME COUNTY GOVERNMENT REVENUE AND APPROPRIATION SUMMARY BY DEPARTMENT

### FUND: 1010 General Operating DEPT: 21000000 Probation

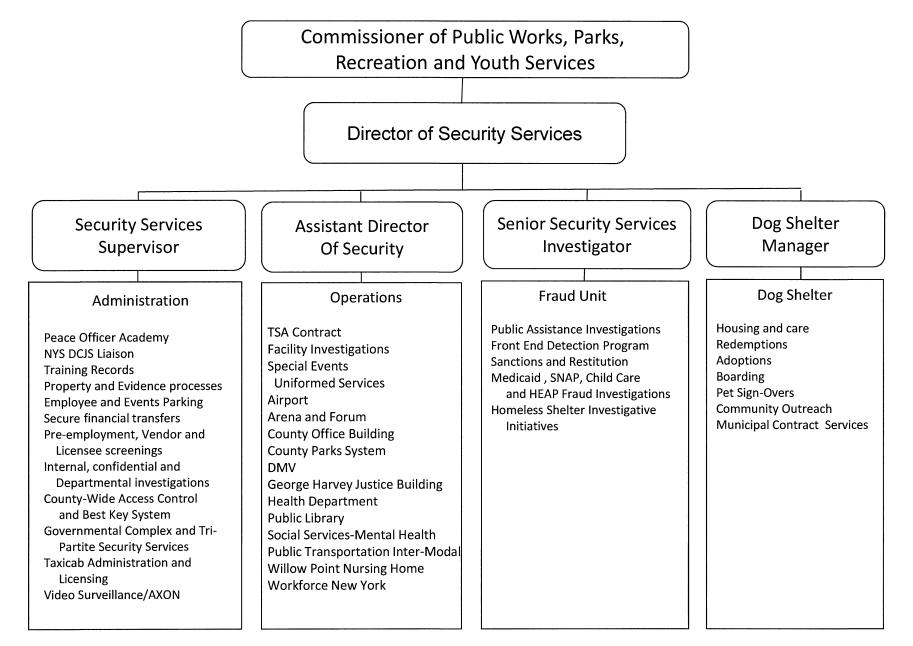
79       6,830         0       75         11       18,757         10       750         15       300         0       200         0       300         12       65,000         19       5,000         19       5,000         19       60	0 0 750 0 0 1,167 23,568 638	5,000 75 15,000 750 1,700 200 300 65,000	4,000 75 15,000 750 1,700 200 300
0         75           11         18,757           50         750           55         300           0         200           0         300           52         65,000           59         5,000           8         6,000	0 0 750 0 0 1,167 23,568 638	75 15,000 750 1,700 200 300 65,000	75 15,000 750 1,700 200
0         75           11         18,757           50         750           55         300           0         200           0         300           52         65,000           59         5,000           8         6,000	0 0 750 0 0 1,167 23,568 638	75 15,000 750 1,700 200 300 65,000	75 15,000 750 1,700 200
11         18,757           50         750           55         300           0         200           0         300           52         65,000           59         5,000           8         6,000	0 750 0 1,167 23,568 638	15,000 750 1,700 200 300 65,000	15,000 750 1,700 200
0         750           35         300           0         200           0         300           2         65,000           9         5,000           8         6,000	750 0 1,167 23,568 638	750 1,700 200 300 65,000	750 1,700 200
35         300           0         200           0         300           2         65,000           59         5,000           8         6,000	0 0 1,167 23,568 638	1,700 200 300 65,000	1,700 200
0 200 0 300 2 65,000 9 5,000 8 6,000	0 1,167 23,568 638	200 300 65,000	200
0 300 02 65,000 59 5,000 88 6,000	1,167 23,568 638	300 65,000	
2 65,000 69 5,000 8 6,000	23,568	65,000	300
5,000 8 6,000	638		
.8 6,000			55 <b>,</b> 000
		5,000	3,000
.0 700	5,210	6,000	6,000
100	15	700	700
6 300	40	300	300
9 7,900	3,936	7,900	7,900
4,000	2,126	4,000	4,000
116,112	40,325	111,925	98,925
7 20,285	10,143	15,662	15,662
		,	0
			0
0 0			0
5 2,700	1,194	2,925	2,925
		9,000	9,000
	. 0	0	, 0
	0	0	0
	12,360	12,348	12,348
4 43,970	32,322	39,935	39,935
	1     4,000       30     116,112       30     116,112       116,112     0       116,112     0       116,112     0       100     0       110,112     0       110,112     0       100     0       110,112     0       110,112     0       110,112     0       110,112     0       110,112     0       110,112     0       111,112     0       112,112     12,360	01     4,000     2,126       30     116,112     40,325       17     20,285     10,143       91     0     0       30     0     0       30     0     0       30     0     0       30     0     0       30     0     0       30     0     0       30     0     0       30     0     0       30     0     0       45     2,700     1,194       52     8,625     8,625       23     0     0       34     0     0       42     12,360     12,360	01     4,000     2,126     4,000       30     116,112     40,325     111,925       17     20,285     10,143     15,662       91     0     0     0       30     0     0     0       30     0     0     0       30     0     0     0       91     0     0     0       92     0     0     0       93     0     0     0       95     2,700     1,194     2,925       92     8,625     8,625     9,000       93     0     0     0       94     0     0     0       912     12,360     12,360     12,348

### BROOME COUNTY GOVERNMENT REVENUE AND APPROPRIATION SUMMARY BY DEPARTMENT

### FUND: 1010 General Operating DEPT: 21000000 Probation

Account	2016 Actuals	2017 Budget	2017 YTD Actuals As of 08/30/17	2018 Budget Requested	2018 Budget Recommended
6008013 HEALTH INS - RETIRE INCENTIVE	12,233	0	0	0	0
0000080 Employee Benefits Totals	1,410,341	1,449,790	779,199	1,490,674	1,490,674
0000090 Transfers 6009002 TRANSFER TO GRANT FUND	109,150	108,898	62,870	114,656	114,656
0000090 Transfers Totals	109,150	108,898	62,870	114,656	114,656
p Totals for Dept: 21000000	3,858,197	3,949,879	2,204,187	4,019,754	4,006,754
tal for Dept: 21000000	-3,344,258	-3,450,294	-2,287,229	-3,509,360	-3,496,360

# Security Services



## **Mission Statement**

Maintain a safe and orderly atmosphere upon County properties and elsewhere by rendering assistance, encouraging compliance, and providing enforcement as necessary. Protect the County facilities and assets from damage and loss. Provide services as required, which are best provided by a security organization, to enhance governmental operations and reduce liability. Provide specific functions as may be required.

## **Description**

The Division consists of four units, which are responsible for unique and separate services. Administrative Services include maintenance and operation of the County ID Card System, Pre-Employment Screening Project, Access Control System, parking lots, evidence retention, lost and found property, security records, and equipment and training. Security Operations include Uniformed Security Services at County facilities such as the Departments of Social Services, Health, Mental Health, Airport, Arena, Forum, Parks, County Office Building, Landfill, Willow Point Nursing Home. The Case Integrity Unit conducts welfare fraud and internal investigations for the Department of Social Services. The Broome County Dog Shelter provides contracted dog shelter services for eleven towns and the City of Binghamton.

## 2018 Objectives

- Maintain a professional and safe environment for employees and visitors within County facilities through an effective and efficient deployment of Security personnel and resources.
- Continue investigative efforts in pursuing recipient fraud in the Social Services benefit programs with a focus on Front End Detection System (FEDS), Safety Net and emergency housing programs.
- Transition Welfare Fraud investigative records to the Law Enforcement Records Management System (LERMS) to increase efficiency, and capability.
- Continue administrative and enforcement of taxi cab regulations, evaluate for enhancements, and integrate with UBER/LYFT.
- Enhance fundraising efforts at the Dog Shelter through community outreach marketing efforts.

## **2018 Budget Highlights**

- Continuation of Public Assistance fraud efforts resulting in cost avoidance savings to Department of Social Services.
- Maintain a safe, family friendly environment for visitors to the Broome County Parks, Floyd L. Maines Veterans Arena, Forum, and numerous special events.
- Renovated the Dog Shelter interior spaces to more efficiently and effectively serve the visitors to the facility.
- Implement GovPayNet services at the Security Office and the Dog Shelter as a convenience for customers.

Public Works, Parks, Recreation & Youth S Security/Dog Shelter	Services 22000203,22000103		2016	As of 7/5/2017 Current	2018	2018
Title of Position		Grade/Unit	<u>Actuals</u>	<u>Authorized</u>	<b>Requested</b>	<u>Recommended</u>
Full-Time Positions						
Director of Security		F Admin	1	1	1	1
Assistant Director of Security		23 Admin	1	1	1	1
Supervising Fraud Investigator *		23 BAPA	1	1	1	1
Security Supervisor		18 BAPA	6	6	6	6
Dog Shelter Manager		17 BAPA	1	1	1	1
Senior Security Svcs Investigator		20 CSEA	1	1	1	1
Security Services Investigator		17 CSEA	6	6	6	6
Senior Social Services Examiner		13 CSEA	1	1	1	1
Security Officer II **		12 CSEA	18	16	16	16
Social Services Examiner		11 CSEA	1	1	1	1
Senior Kennel Person		9 CSEA	1	1	1	1
Keyboard Specialist		8 CSEA	1	1	1	1
Kennel Person		7 CSEA	1	· 1	1	1
Security Officer I		7 CSEA	1	1	1	1
	Total Full-Time Positions	5	41	39	39	39
<u>Part-Time Positions</u> None						
NONE	Total Part-Time Positions	5	0	0	0	0
Total Positions			41	39	39	39
* One position unfunded since 2012						

\* One position unfunded since 2013
\*\* Two positions unfunded since 2012, abolished in 2017

### BROOME COUNTY GOVERNMENT REVENUE AND APPROPRIATION SUMMARY BY DEPARTMENT

### FUND: 1010 General Operating DEPT: 22000000 Security

Account	2016 Actuals	2017 Budget	2017 YTD Actuals As of 08/30/17	2018 Budget Requested	2018 Budget Recommended
0000002 Departmental Income					
5000187 REIMBURSEMENT - ANIMAL SHELTER	258,285	185,286	59,200	177,536	177,536
5000217 EVENTS - BASEMENT PARKING	42,160	40,000	26,614	50,000	50,000
5000226 SHELTER REVENUE	91,710	115,000	64,252	115,000	115,000
5000230 SECURITY SERVICES - OUTSIDE US	11,325	43,982	4,307	15,000	15,000
5000242 TAXI CAB INSPECTIONS	4,860	5,000	2,850	5,000	5,000
5000308 SECURITY SERVICES	1,936,700	2,025,161	972,070	2,075,131	2,075,131
5000333 OTHER DEPARTMENTAL CHARGEBACK	24,530	23,329	973	23,329	23,329
0000002 Departmental Income Total	2,369,570	2,437,758	1,130,266	2,460,996	2,460,996
0000003 Use of Money					
5000451 INTEREST AND EARNINGS	217	100	139	100	100
5000463 PARKING LOT	1,430	2,000	1,420	2,000	2,000
5000464 PARKING PLAZA	55,570	58,000	43,890	58,000	58,000
0000003 Use of Money Total	57,217	60,100	45,449	60,100	60,100
0000004 LIcenses and Permits					
5000482 TAXI CAB LICENSES	58,715	55,500	36,085	55,500	55,500
0000004 LIcenses and Permits Total	58,715	55,500	36,085	55,500	55,500
0000006 Sale of Prop and Comp for Loss					
5000518 SALE OF EQUIPMENT	669	0	0	0	0
0000006 Sale of Prop and Comp for Loss To	tal 669	0	0	0	0
0000007 Misc Interfund Revenues					
5000533 UNCLASSIFIED REVENUES	20,194	30,000	16,931	30,000	30,000
5000534 TRANSFER FROM INSURANCE RESERV	1,799	0	0	0	0
5000536 PAYMENTS PENALTIES	40	0	0	0	0
5000545 CREDIT CARD REBATES	182	0	58	0	0
5000546 Trust Account Inflows	104,124	0	0	0	0
5000561 TRANSFER FROM RESERVE FUND	0	70,441	70,441	79 <b>,</b> 989	68,489
0000007 Misc Interfund Revenues Total	126,339	100,441	87,430	109,989	98,489

### BROOME COUNTY GOVERNMENT REVENUE AND APPROPRIATION SUMMARY BY DEPARTMENT

### FUND: 1010 General Operating DEPT: 22000000 Security

Account	2016 Actuals	2017 Budget	2017 YTD Actuals As of 08/30/17	2018 Budget Requested	2018 Budget Recommended
<b>0000009 Federal Aid</b> 5000907 PUBLIC SAFETY GRANTS - FEDERAL	73,645	80,000	22,440	72,000	72,000
0000009 Federal Aid Total	73,645	80,000	22,440	72,000	72,000
Rev Totals for Dept: 22000000	2,686,155	2,733,799	1,321,670	2,758,585	2,747,085
0000010 Personnel Service 6001000 SALARIES FULL-TIME	1,577,423	1,753,766	934,915	1,700,311	1,700,311
6001002 SALARIES TEMPORARY	426,742	461,814	332,447	487,814	482,814
6001003 SALARIES OVERTIME	115,210	91,000	67,642	91,000	91,000
6001004 SALARIES SHIFT DIFFERENTIAL	13,188	16,200	8,865	16,200	16,200
6001008 STAND-BY PAY 6001009 OTHER PERSONNEL SERVICES	7,658 5,000	8,500 5,000	4,885 3,269	8,500 5,000	8,500 5,000
0000010 Personnel Service Totals	2,145,221	2,336,280	1,352,023	2,308,825	2,303,825
0000040 Contractual Expenditures					
6004010 BOOKS AND SUBSCRIPTIONS	786	500	0	500	500
6004012 OFFICE SUPPLIES	5,300	7,000	2,540	6,700	5,700
6004021 BLDG MAINTENANCE SUPPLIES	246	500	490	500	500
6004022 FUEL AND HEATING SUPPLIES	6,594	8,500	4,057	7,000	7,000
6004023 BLDG AND GROUNDS SUPPLIES	840	3,000	121	1,500	1,500
6004030 FOOD AND BEVERAGES	1,034	600	1,697	600	600
6004041 PHOTOGRAPHIC SUPPLIES	0	200	0	200	200
6004046 GAS OIL GREASE AND DIESEL FUEL	185	0	31	0	0
6004048 MISC OPERATIONAL SUPPLIES	33,124 484	56,562	26,068 0	59,875	49,000
6004050 ANIMAL FOOD 6004052 UNIFORMS	22,811	2,000 12,861	8,220	1,500 12,400	1,000 12,400
6004052 UNIFORMS 6004054 SAFETY SUPPLIES	3,856	1,500	2,433	1,500	1,500
6004054 SAFELL SOFFLIES 6004055 COMPUTER SOFTWARE AND SUPPLIES	5,000	5,000	1,864	5,000	5,000
6004100 POSTAGE AND FREIGHT	0	0,000	56	0	5,000
6004105 DUES AND MEMBERSHIPS	ů 0	500	0	Ő	0
6004112 BLDG GROUNDS AND EQUIP REPAIR	1,037	0	0	0	ů 0
6004113 WATER AND SEWAGE CHARGES	5,478	6,000	2,575	5,500	5,500
6004115 ELECTRIC CURRENT	3,708	5,500	2,449	4,500	4,500
6004117 BUILDING AND GROUNDS EXPENSES	4,750	2,500	2,852	8,000	3,500

### BROOME COUNTY GOVERNMENT REVENUE AND APPROPRIATION SUMMARY BY DEPARTMENT

### FUND: 1010 General Operating DEPT: 22000000 Security

Account	2016 Actuals	2017 Budget	2017 YTD Actuals As of 08/30/17	2018 Budget Requested	2018 Budget Recommended
6004137 ADVERTISING AND PROMOTION EXPE	20	0	0	0	0
6004138 OTHER OPERATIONAL EXPENSES	21,001	23,560	21,185	35,243	30,243
6004139 Trust Account Outflows	9,803	0	0	0	0
6004161 TRAVEL HOTEL AND MEALS	4,665	2,000	1,296	2,000	1,500
6004162 EDUCATION AND TRAINING	282	1,000	0	1,000	1,000
6004196 COPYING MACHINE RENTALS 6004200 PROPERTY LOSS	3,458	4,098	3,088	4,098	4,098
6004200 PROPERTI LOSS 6004203 INSURANCE CLAIMS	1,552 247	0	0	0	0
6004402 LAB SERVICES	7,840	8,000	4,400	8,000	8,000
6004462 LAB SERVICES 6004568 VETERINARIAN SERVICES	28,138	40,000	16,834	40,000	35,000
0000040 Contractual Expenditures Totals	172,239	191,381	102,256	205,616	178,241
0000041 Chargeback Expenses					
6004602 INSURANCE PREMIUM CHARGEBACK	7,718	12,294	6,148	10,931	10,931
6004606 TELEPHONE BILLING ACCOUNT	671	501	448	526	526
6004609 DATA PROCESSING CHARGEBACKS	5,256	6,658	3,329	6,807	6,807
6004610 PERSONNEL SERVICES CHARGEBACKS	23,329	23,329	0	23,329	23,329
6004614 OTHER CHARGEBACK EXPENSES	391	101	69	313	313
6004615 GASOLINE CHARGEBACK	17,407	27,000	9,957	27,000	27,000
6004616 FLEET SERVICE CHARGEBACK	37,182	40,968	40,968	42,750	31,522
6004617 DUPLICATING/PRINTING CHARGEBAC	688	504	79	742	742
6004618 OFFICE SUPPLIES CHARGEBACK	191	1,192	136	275	275
6004619 BUILDING SERVICE CHARGEBACK 6004626 TRANSPORTATION SERVICES CHARGE	5,970 32,213	5,000 49,440	1,210 49,440	6,000 51,728	6,000 62,506
0000041 Chargeback Expenses Totals	131,016	166,987	111,784	170,401	169,951
0000060 Principal on Indebtedness					
6006008 PRINCIPAL ON CAPITAL LEASE	1,017	0	0	0	0
0000060 Principal on Indebtedness Totals	1,017	0	0	0	0
0000070 Interest on Indebtedness 6007005 INTEREST ON CAPITAL LEASE	10	0	0	0	0
_					
0000070 Interest on Indebtedness Totals	10	0	0	0	0

0000080 Employee Benefits

### BROOME COUNTY GOVERNMENT REVENUE AND APPROPRIATION SUMMARY BY DEPARTMENT

-762,379

-821,890

-800,565

### FUND: 1010 General Operating DEPT: 22000000 Security

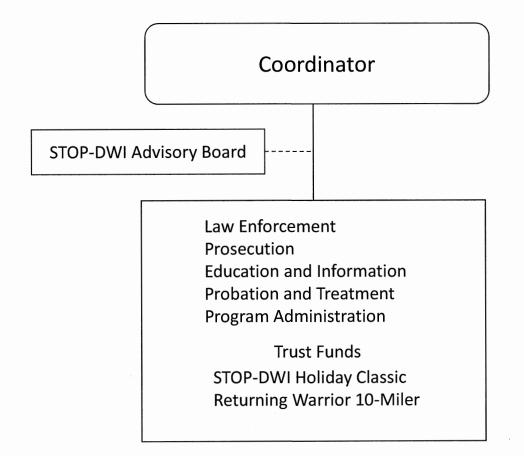
Total for Dept: 22000000

Account	2016 Actuals	2017 Budget	2017 YTD Actuals As of 08/30/17	2018 Budget Requested	2018 Budget Recommended
6008001 STATE RETIREMENT	298,467	298,062	164,635	289,613	289,613
6008002 SOCIAL SECURITY	156,905	177,135	98,831	173,705	173,705
6008004 WORKERS COMPENSATION	18,921	15,082	7,541	18,227	18,227
6008006 LIFE INSURANCE	512	570	341	555	555
6008007 HEALTH INSURANCE	329,614	362,179	191,466	307,651	307,651
6008009 RETIREE HEALTH INSURANCE	76,584	103,060	51,881	103,415	103,415
6008010 DISABILITY INSURANCE	2,077	2,525	1,261	2,467	2,467
6008011 UNEMPLOYMENT INSURANCE	83	0	2,030	0	C
6008013 HEALTH INS - RETIRE INCENTIVE	9,885	0	0	0	(
0000080 Employee Benefits Totals	893,048	958,613	517,986	895,633	895,633
Totals for Dept: 22000000	3,342,551	3,653,261	2,084,049	3,580,475	3,547,650

-919,462

-656,396

# STOP - DWI



## **STOP-DWI**

## Mission Statement

To develop and coordinate a comprehensive DWI counter-measure program to reduce impaired driving related crashes, injuries and fatalities.

## **Description**

STOP-DWI stands for "Special Traffic Options Program for Driving While Intoxicated". The STOP-DWI program was enacted by the State Legislature in 1981 for the purposes of empowering county governments to coordinate local efforts to reduce the incidence of impaired driving within the context of a comprehensive and financially self-sustaining highway safety program.

Pursuant to Article 31 Section 1197 of the New York State Vehicle and Traffic Law and 15 NYCRR Part 172 of the Commissioner's Rules and Regulations, the Broome County STOP-DWI Program develops and coordinates a comprehensive DWI countermeasures program that places a priority on general deterrence, the prevention of impaired driving through high visibility enforcement and prosecution efforts. To that end, STOP-DWI funds enhanced police patrols that are dedicated to DWI enforcement as well as provides specialized breath testing equipment and video cameras to police agencies. The District Attorney's office receives funds for a prosecutor to specialize in felony DWI prosecutions. STOP-DWI also provides funding to the Broome County Probation Department to deal with recidivist DWI offenders. In addition, STOP-DWI funds an effective traditional and social media campaign in order to heighten public awareness about the dangers of impaired driving and to promote the enforcement and prosecution efforts. STOP-DWI serves as the ignition interlock device monitor for all DWI conditional discharge cases in Broome County and assists SUNY Broome Community College with their Impaired Driver Program.

STOP-DWI also sponsors numerous training seminars for prosecutors, police, educators, and treatment professionals who work with various aspects of the impaired driving issues. STOP-DWI works with area middle and high schools and conducts numerous community outreach programs. The STOP-DWI Program also uses the popularity of sports to further promote its safe driving and healthy lifestyles message.

STOP-DWI operates pursuant to 15 NYCRR Part 172 of the Commissioners Rules and Regulations which limits funding to enhancement programs which reduce the incidence of impaired driving. Broome County's STOP-DWI Program is supported entirely by the fines of people convicted of driving while intoxicated, DWI probation supervision fees, and state and federal grants.

## 2018 Objectives

Enforcement and Adjudication Component

- Continue the high visibility STOP-DWI Task Force Program using specially marked patrol vehicles and overtime patrols that are dedicated to DWI enforcement.
- Purchase specialized breath testing equipment and supplies for DWI enforcement.

- Support specialized crash investigation and reconstruction efforts among Broome County's law enforcement agencies.
- Support the Drug Recognition Expert (DRE) program with area police agencies.
- Continue the STOP-DWI prosecution program with the Broome County District Attorney's office.
- Continue the STOP-DWI probation program with the Broome County Probation Department.
- Continue funding an in-house random drug testing program for DWI probationers.
- Continue monitoring interlock devices for conditional discharge cases.

**Education and Public Awareness Component** 

- Continue specialized education programs for enforcement, prosecution, education, and treatment professionals who work with various aspects of the impaired driving issues.
- Continue to offer TIPS Alcohol Server Training Program to onpremise (bars, taverns) and off-premise (caterers) establishments and to work with licensed establishments on the prevention of impaired driving.
- Conduct community outreach public speaking engagements, and make videos, displays, and printed materials available to schools and other organizations.
- Continue to support education and public awareness activities in middle schools and high schools.
- Conduct a comprehensive electronic and print advertising campaign to promote awareness about the DWI issue.
- Conduct special projects/events such as the STOP-DWI Winter Classic, Teen Traffic Safety Day, and the Returning Warrior 10-Miler to further promote the STOP-DWI and healthy lifestyles message to youth and the community.

Administrative/Evaluation Component:

- Work with the STOP-DWI Advisory Board, local officials and public and private community organizations to develop and coordinate a comprehensive DWI countermeasure program.
- Monitor and evaluate traffic crash, arrest, and conviction data to assess the effectiveness of Broome County's effort.
- Coordinate local efforts to implement the Ignition Interlock Device (IID) requirements of Leandra's Law.
- Seek private/corporate sponsorship to help finance education and promotional efforts.

# 2018 Budget Highlights

- Application of DWI fine revenues to cover program expenses resulting in no cost to local taxpayers.
- Application of DWI Probation Supervision Fees to fund STOP-DWI's Probation programming.
- > Zero application of STOP-DWI fund balance.
- Maintaining a comprehensive DWI countermeasures program with declining DWI fine revenues.
- Providing financial assistance to county and local law enforcement to purchase specialized equipment and fund overtime patrols.
- Obtaining grant funding to off-set loss of DWI fine money and minimize reductions in law enforcement and education programs.
- STOP-DWI Coordinator activities will be performed by the Arena Manager.

STOP-DWI 24010003			As of 5/23/2017		
		2016	Current	2018	2018
Title of Position	Grade/Unit	<u>Actuals</u>	<u>Authorized</u>	<b>Requested</b>	Recommended
Full-Time Positions					
STOP DWI Coordinator*	22 Admin	1	1	1	1
Secretary	13 CSEA	1	1	1	1
Total Full-Time Position	15	2	2	2	2
Part-Time Positions None					
Total Part-Time Position		0	0	0	0
Total Positions	=	2	2	2	2

\*Unfunded since 2017

### BROOME COUNTY GOVERNMENT REVENUE AND APPROPRIATION SUMMARY BY DEPARTMENT

### FUND: 1010 General Operating DEPT: 24000000 STOP DWI

Account	2016 Actuals	2017 Budget	2017 YTD Actuals As of 08/30/17	2018 Budget Requested	2018 Budget Recommended
0000005 Fines and Forfeitures					
5000491 STOP DWI FINES 5000492 DWI SUPERVISION FEES	289,285 38,510	233,000 30,000	107,697 28,763	218,500 30,000	218,500 30,000
0000005 Fines and Forfeitures Total	327,795	263,000	136,460	248,500	248,500
0000007 Misc Interfund Revenues					
5000534 TRANSFER FROM INSURANCE RESERV	8,900	0	0	0	0
5000545 CREDIT CARD REBATES	173	100	36	100	100
5000546 Trust Account Inflows	105,176	0	0	0	0
5000581 UNUSED GRANT	1,888	0	0	0	0
0000007 Misc Interfund Revenues Total	116,137	100	36	100	100
0000008 State Aid					
5000835 STATE AID	0	0	0	27,500	27,500
0000008 State Aid Total	0	0	0	27,500	27,500
0000009 Federal Aid			5 700	5 000	5.000
5000946 FEDERAL AID - OTHER	20,674	16,200	5,708	5,000	5,000
0000009 Federal Aid Total	20,674	16,200	5,708	5,000	5,000
v Totals for Dept: 24000000	464,606	279,300	142,204	281,100	281,100
0000010 Personnel Service 6001000 SALARIES FULL-TIME	78,927	46,024	27,276	47,084	47,084
6001000 SALARIES FOLL-TIME	10,921	40,024			
0000010 Personnel Service Totals	78,927	46,024	27,276	47,084	47,084
0000040 Contractual Expenditures	205	284	78	250	250
6004010 BOOKS AND SUBSCRIPTIONS	205		225	250 750	750
6004012 OFFICE SUPPLIES	699	750	225	/50	/5

### BROOME COUNTY GOVERNMENT REVENUE AND APPROPRIATION SUMMARY BY DEPARTMENT

-

### FUND: 1010 General Operating DEPT: 24000000 STOP DWI

Account	2016 Actuals	2017 Budget	2017 YTD Actuals As of 08/30/17	2018 Budget Requested	2018 Budget Recommended
6004048 MISC OPERATIONAL SUPPLIES	921	750	312	750	750
6004056 COMPUTER EQUIPMENT(NON CAPITAL	267	0	0	0	0
6004100 POSTAGE AND FREIGHT	88	0	0	0	0
6004105 DUES AND MEMBERSHIPS	929	785	785	785	785
6004137 ADVERTISING AND PROMOTION EXPE	44,744	47,612	32,124	50,000	50,000
6004139 Trust Account Outflows	100,819	0	0	0	. 0
6004146 SUBCONTRACTED PROGRAM EXPENSE	40,304	41,000	2,126	45,000	45,000
6004160 MILEAGE AND PARKING-LOCAL	67	250	53	250	250
6004161 TRAVEL HOTEL AND MEALS	240	500	0	500	500
6004162 EDUCATION AND TRAINING	120	500	0	500	500
6004164 NON-EMPLOYEE TRAVEL HOTEL & ME	0	500	0	500	500
6004166 NON-EMPLOYEE EDUCATION AND TRN	0	500	0	500	500
6004196 COPYING MACHINE RENTALS	1,443	1,900	910	1,200	1,200
6004203 INSURANCE CLAIMS	8,900	0	0	0	1,200
0000040 Contractual Expenditures Totals	199,746	95,331	36,613	100,985	100,985
000041 Chargeback Expenses					
6004602 INSURANCE PREMIUM CHARGEBACK	102	102	102	107	107
6004606 TELEPHONE BILLING ACCOUNT	513	501	297	702	702
6004609 DATA PROCESSING CHARGEBACKS	3,272	5,430	2,715	2,785	2,785
6004610 PERSONNEL SERVICES CHARGEBACKS	36,293	93,887	33,983	92,184	92,184
6004614 OTHER CHARGEBACK EXPENSES	0	18	0	10	52,109
6004617 DUPLICATING/PRINTING CHARGEBAC	160	10	Ų		10
		250	110		
6004617 DUPLICATING/PRINTING CHARGEBAC 6004618 OFFICE SUPPLIES CHARGEBACK	942	250 2,214	119 316	212 1,106	212
				212	10 212 1,106  97,106
6004618 OFFICE SUPPLIES CHARGEBACK	942	2,214	316	212 1,106	212 1,106
6004618 OFFICE SUPPLIES CHARGEBACK 0000041 Chargeback Expenses Totals 0000080 Employee Benefits	942	2,214	316	212 1,106 97,106	212 1,106 97,106
6004618 OFFICE SUPPLIES CHARGEBACK 0000041 Chargeback Expenses Totals 0000080 Employee Benefits 6008001 STATE RETIREMENT	942 41,282 15,234	2,214	316 37,532 4,755	212 1,106 97,106 8,485	212 1,106 97,106 8,485
6004618 OFFICE SUPPLIES CHARGEBACK 0000041 Chargeback Expenses Totals 0000080 Employee Benefits 6008001 STATE RETIREMENT 6008002 SOCIAL SECURITY	942 41,282 15,234 5,722	2,214 102,402 8,183 3,521	316 37,532 4,755 2,005	212 1,106 97,106 8,485 3,602	212 1,106 97,106 8,485 3,602
6004618 OFFICE SUPPLIES CHARGEBACK 0000041 Chargeback Expenses Totals 0000080 Employee Benefits 6008001 STATE RETIREMENT 6008002 SOCIAL SECURITY 6008004 WORKERS COMPENSATION	942 41,282 15,234 5,722 526	2,214 102,402 8,183 3,521 534	316 37,532 4,755 2,005 267	212 1,106 97,106 8,485 3,602 232	212 1,106 97,106 8,485 3,602 232
6004618 OFFICE SUPPLIES CHARGEBACK 0000041 Chargeback Expenses Totals 0000080 Employee Benefits 6008001 STATE RETIREMENT 6008002 SOCIAL SECURITY 6008004 WORKERS COMPENSATION 6008006 LIFE INSURANCE	942 41,282 15,234 5,722 526 25	2,214 102,402 8,183 3,521 534 15	316 37,532 4,755 2,005 267 10	212 1,106 97,106 8,485 3,602 232 15	212 1,106 97,106 8,485 3,602 232 15
6004618 OFFICE SUPPLIES CHARGEBACK 0000041 Chargeback Expenses Totals 0000080 Employee Benefits 6008001 STATE RETIREMENT 6008002 SOCIAL SECURITY 6008004 WORKERS COMPENSATION 6008006 LIFE INSURANCE 6008007 HEALTH INSURANCE	942 41,282 15,234 5,722 526 25 12,128	2,214 102,402 8,183 3,521 534 15 6,097	316 37,532 4,755 2,005 267 10 3,811	212 1,106 97,106 8,485 3,602 232 15 6,075	212 1,106 97,106 8,485 3,602 232 15 6,075
6004618 OFFICE SUPPLIES CHARGEBACK 0000041 Chargeback Expenses Totals 0000080 Employee Benefits 6008001 STATE RETIREMENT 6008002 SOCIAL SECURITY 6008004 WORKERS COMPENSATION 6008006 LIFE INSURANCE 6008007 HEALTH INSURANCE 6008009 RETIREE HEALTH INSURANCE	942 41,282 15,234 5,722 526 25 12,128 17,490	2,214 102,402 8,183 3,521 534 15 6,097 17,490	316 37,532 4,755 2,005 267 10 3,811 8,745	212 1,106 97,106 8,485 3,602 232 15 6,075 17,428	212 1,106 97,106 8,485 3,602 232 15 6,075 17,428
6004618 OFFICE SUPPLIES CHARGEBACK 0000041 Chargeback Expenses Totals 0000080 Employee Benefits 6008001 STATE RETIREMENT 6008002 SOCIAL SECURITY 6008004 WORKERS COMPENSATION 6008006 LIFE INSURANCE 6008007 HEALTH INSURANCE	942 41,282 15,234 5,722 526 25 12,128	2,214 102,402 8,183 3,521 534 15 6,097	316 37,532 4,755 2,005 267 10 3,811	212 1,106 97,106 8,485 3,602 232 15 6,075	212 1,106

### BROOME COUNTY GOVERNMENT REVENUE AND APPROPRIATION SUMMARY BY DEPARTMENT

FUND: 1010 General Operating DEPT: 24000000 STOP DWI

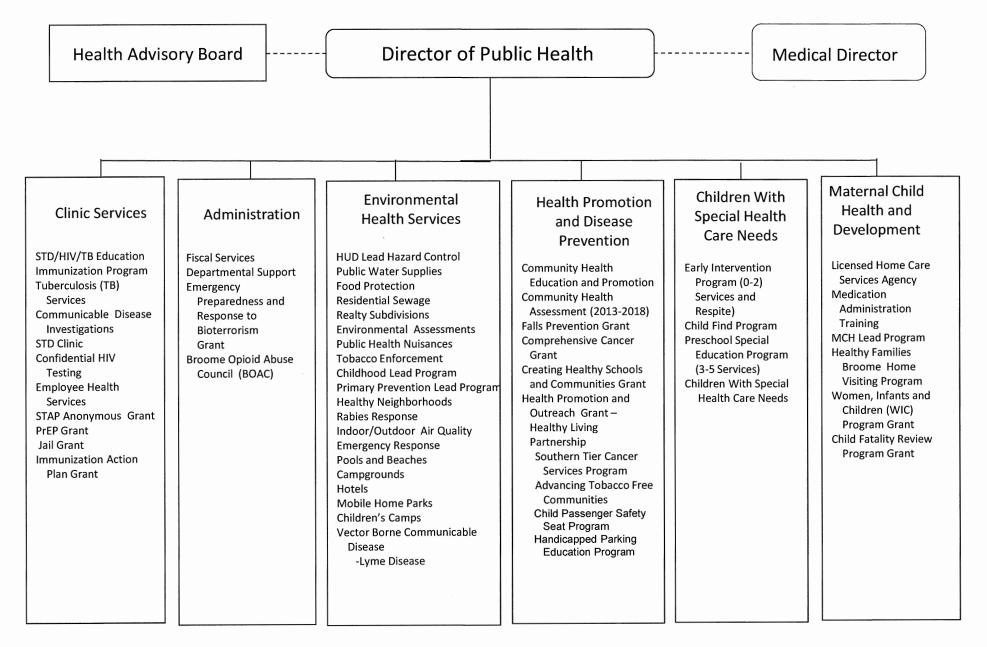
Account	2016 Actuals	2017 Budget	2017 YTD Actuals As of 08/30/17	2018 Budget Requested	2018 Budget Recommended
Exp Totals for Dept: 24000000	371,159	279,684	121,068	281,100	281,100
Total for Dept: 24000000	93,447	-384	21,136	0	0

HEALTH

# Health

Department/Division	Page
Health	
Administration	204
Environmental Health	213
Clinics & Disease Control	218
Maternal Child Health Development	224
Mental Health	
Mental Health	234
Willow Point Nursing Home	
Administration & General	241
Nursing	249
Dietary	255
Cleanliness & Safety	259
Social Programs	264
Ancillaries	268
Debt Service	270
Transfers	272

# Public Health



# HEALTH Administration

# **Mission Statement**

Administration exists to establish and maintain the necessary infrastructure to assure the quality and consistency of public health services provided to the community in a cost-effective manner. The department strives to reduce inefficiencies, provide economies, and ensure compliance with regulations, accreditation standards and laws established by governing bodies. Administration serves as a "hub" between external recipients and internal recipients of services.

# Public Health Standards

Investigate health problems and environmental public health hazards to protect the community

- Conduct timely investigations of health problems and environmental public health hazards.
- Contain/mitigate health problems and environmental public health hazards.
- Analyze public health data to identify trends in health problems, environmental public health hazards, and social and economic factors that affect public health.
- Maintain a plan with policies and procedures for urgent and non-urgent communications.
- > Inform and educate about public health issues and functions.
- Provide health education and health promotion policies, programs, processes, and interventions to support prevention and wellness.
- Provide information on public health issues and public health functions through multiple methods to a variety of audiences.
- Develop public health policies and plans.
- Serve as a primary and expert resource for establishing and maintaining public health policies, practices, and capacity.

- Develop and implement a health department organizational strategic plan.
- Conduct a comprehensive planning process resulting in a Community Health Improvement Plan.
- Maintain a Public Health Emergency Preparedness and Response Plan for all threats and hazards.
- > Enforce public health laws.
- Review existing laws and work with governing entities and elected/appointed officials to update as needed.
- Educate individuals and organizations on the meaning, purpose, compliance, and benefit of public health laws and how to comply.
- Conduct and monitor public health enforcement activities and coordinate notification of violations among appropriate agencies.
- Evaluate and continuously improve processes, programs and interventions.
- Use a performance management system to improve organizational practice, processes, programs, and interventions.
- Develop and implement quality improvement processes integrated into organizational practice, programs, processes and interventions.
- > Maintain administrative and management capacity.
- Develop and maintain an operational infrastructure to support the performance of public health functions.
- > Establish effective financial management systems.
- > Maintain capacity to engage the public health governing entity.
- Maintain current operational definitions and statements of the public health roles, responsibilities, and authorities.
- Provide information to the governing entity regarding public health and the official responsibilities of the health department and of the governing entity.

Encourage the governing entity's engagement in the public health department's overall obligations and responsibilities.

### Description

The Administration Division is composed of three units: fiscal, departmental support, and administration.

- The fiscal unit is responsible for all facets of the Health Department's finances. Under the direction of the Fiscal Services Administrator, the fiscal staff provide payroll and personnel processing, accounts payable and receivables, cash management, statistical and financial analysis, billing, claiming and grants management. In addition, the unit prepares complex financial and statistical reports including cost reports, state aid applications, and various reports for Health Department programs. Staff provides information and guidance on fiscal matters to the other divisions. Accountants act as liaisons to agency and non-agency staff regarding fiscal and program operations, departmental budget requests, and grant programs. The Fiscal Services Administrator coordinates the budget process, fiscal procedures, and personnel activities for the entire Health Department.
- Departmental support assigned staff members are responsible for maintaining a clean and safe physical environment for the clients/visitors. Expenses support the infrastructure of the Health Department including telecommunications, service contracts, and information technology.
- Plans, directs, and administers all public health programs and services according to applicable laws and regulations as described in the Broome County Charter, Public Health Law and federal regulations.
- Serves as a primary and expert resource for establishing and maintaining public health policies, practices and capacity.

- Conducts public health surveillance, investigates public health issues, and evaluates public health interventions targeting chronic disease prevention and control, emerging infectious disease outbreaks, toxic exposures, environmental health problems, injuries, unintentional child fatalities, injuries or deaths due to motor vehicle, pedestrian and bicycle crashes, communicable diseases, maternal child health morbidity, and tobacco control and preventive cancer services.
- The Public Health Emergency Preparedness and Response Program improves the capacity of Broome County to prevent, protect against, mitigate, respond to, and recover from emergencies and disasters of public health significance. This mission is accomplished by maintaining and updating the Public Health Emergency Preparedness and Response Plan, conducting emergency exercises to test and improve upon current capabilities, and providing training and education to first responders, health department staff, the health and medical community, and the public.
- Directs the 2013-2018 Community Health Assessment and Community Health Improvement Plan process and functions as a community liaison in the process.
- Provides direct supervision and direction of departmental community health education and promotion activities. Coordinates and administers health education and health promotion activities in collaboration with other community agencies stakeholders, residents and elected officials.
- Provides direct supervision and direction to the fiscal and departmental support staff.

# 2018 Objectives

- Engage in meaningful research of community health status, measured by jurisdictional mortality, incidence, or prevalence. Assess county characteristics such as poverty, health disparities, and health literacy to determine health behaviors, adverse health events, and populations at risk.
- Coordinate stakeholders from all sectors to participate in the Community Health Improvement Plan.
- Develop a well-trained and competent workforce through assessing training needs and collaborative planning with institutions of higher learning to maintain the technological tools of the public health infrastructure that are necessary to support all essential public health services.
- Increase awareness of chronic disease prevention through evidence-based health promotion and education activities and strategies that encourage lifestyle changes and engages community members where they live, learn, work, play, and pray.
- Build the capacity of community organizations to provide health information and programming as part of "doing business" offering cost-effective programs that impact health outcomes and are easy to replicate.
- Collaborate with institutions of higher learning to bring in expertise in planning and evaluation, epidemiologic studies, data collection, and management.
- Continue to coordinate and develop the Broome Opioid Abuse Council (BOAC) formally established in December 2014 to strengthen the planning capacity of the county to reduce the social and health harms related to the misuse of opioid drugs. The multidisciplinary council seeks to improve the county's response to the growing opioid abuse crisis facing residents and to reduce the incidence and prevalence of opioid addiction and death. Goals have been established within the structure of four subcommittees intending to: educate the public about addiction and available

services; facilitate the development of appropriate treatment and prevention services; educate medical professionals regarding pain medication prescription practices; and strengthen the capacity of law enforcement and the courts to protect the community.

The Public Health Emergency Preparedness Program will utilize grant funding to enhance infrastructure for responding to emerging infectious diseases such as Ebola and the Zika Virus which may affect the health and safety of Broome County residents. This may include meeting with hospital personnel, convening drills, practicing donning and doffing of personal protective equipment, and communication exercises with EMS, hospital CMOs, and the County Executive Office.

### 2018 Budget Highlights

- Maintain health education activities to provide for coordination of efforts to prevent diseases and encourage healthy lifestyles by building the capacity of community organizations and by seeking insurance reimbursement where appropriate.
- Improved community health assessment and surveillance activities through coordination with other community agencies.
- Continued maximization of grant funding to support operating budget as the focus of public health shifts from direct services provision to surveillance, assurance, and policy development.
- Prioritization of expenses to reflect identified staff needs for education and technology, while focusing on equitable salary levels for recruiting and retaining staff.

Health 25010004 Administration			As of 7/5/2017		
Administration		2016	Current	2018	2018
Title of Position	Grade/Unit		Authorized	Requested	Recommended
Full-Time Positions					
Director of Public Health	I Admin	1	1	1	1
Fiscal Services Administrator	24 Admin	1	1	1	1
Supervising Public Health Educator	21 BAPA	1	1	1	1
Senior Accountant	18 BAPA	1	1	1	1
Principal Account Clerk	13 CSEA	3	3	3	3
Secretary	13 CSEA	1	1	1	1
Senior Custodial Worker	9 CSEA	1	1	1	1
Total Full-Time Position	S	9	9	9	9
Part-Time Positions					
Deputy Director of Public Health*	D Admin	1	1	1	1
Assistant County Attorney**	AT-1	0	1	0	0
Secretary	13 CSEA	1	1	1	1
Senior Account Clerk	9 CSEA	1	1	1	1
Account Clerk***	7 CSEA	1	1	1	1
Total Part-Time Position	S	4	5	4	4
Total Positions		13	14	13	13

\* One position unfunded in 2018\*\* One position abolished in 2018

\*\*\*One position unfunded in 2018

### BROOME COUNTY GOVERNMENT REVENUE AND APPROPRIATION SUMMARY BY DEPARTMENT AND DIVISION

### FUND: 1010 General Operating DEPT: 25000000 Health

Account	2016 Actuals	2017 Budget	2017 YTD Actuals As of 08/30/17	2018 Budget Requested	2018 Budget Recommended
000000 Health					
0000002 Departmental Income					
5000195 FACILITY RENTALS	29,183	29,183	24,524	37,521	37,521
5000331 CHARGEBACK TO GRANTS	121,656	35,562	24,384	89,975	89,975
5000333 OTHER DEPARTMENTAL CHARGEBACK	39,745	0	0	0	0
5000335 COPIER CHARGEBEACK	5,116	5,573	2,520	5,116	5,116
5000426 MISCELLANEOUS	37	0	0	0	(
0000002 Departmental Income Totals	195,737	70,318	51,428	132,612	132,612
0000003 Use of Money					
5000470 VENDING MACHINE	379	500	175	375	375
0000003 Use of Money Totals	379	500	175	375	375
0000006 Sale of Prop and Comp for Loss					
5000518 SALE OF EQUIPMENT	381	0	0	0	(
0000006 Sale of Prop and Comp for Loss Tota	<b>als</b> 381	0	0	0	C
0000007 Misc Interfund Revenues					
5000534 TRANSFER FROM INSURANCE RESERV	3,623	0	0	0	C
5000545 CREDIT CARD REBATES	1,179	0	598	0	(
0000007 Misc Interfund Revenues Totals	4,802	0	598	0	(
0000008 State Aid					
5000821 PUBLIC HEALTH WORK	678,334	664,001	373,173	642,109	641,389
0000008 State Aid Totals	678,334	664,001	373,173	642,109	641,389
Rev Total for Div: 2501	879,633	734,819	425,374	775,096	774,370
0000010 Personnel Service 6001000 SALARIES FULL-TIME	436,274	461,303	242,808	485,989	485,98

### BROOME COUNTY GOVERNMENT REVENUE AND APPROPRIATION SUMMARY BY DEPARTMENT AND DIVISION

### FUND: 1010 General Operating DEPT: 25000000 Health

			2017	2018	2018 Budget
	2016	2017	YTD Actuals	Budget	
Account	Actuals	Budget	As of 08/30/17	Requested	Recommended
6001001 SALARIES PART-TIME	90,942	129,544	63,298	46,126	46,126
6001002 SALARIES TEMPORARY	106,256	57,077	32,087	62,441	62,441
6001003 SALARIES OVERTIME	7,705	5,491	2,661	5,600	5,600
0000010 Personnel Service Totals	641,177	653,415	340,854	600,156	600,156
0000020 Equipment and Capital Outlay					
6002600 MAINTENANCE EQUIPMENT	6,595	0	0	0	0
0000020 Equipment and Capital Outlay Totals	6,595	0	0	0	0
0000040 Contractual Expenditures					
6004010 BOOKS AND SUBSCRIPTIONS	552	1,096	568	1,096	1,096
6004012 OFFICE SUPPLIES	3,373	3,000	1,130	3,000	3,000
6004022 FUEL AND HEATING SUPPLIES	3,967	15,000	9,238	14,000	14,000
6004023 BLDG AND GROUNDS SUPPLIES	4,063	5,000	2,425	5,000	4,000
6004030 FOOD AND BEVERAGES	26	0	0	0	0
6004045 TRAINING AND EDUCATIONAL SUPPL	81	0	0	0	0
6004046 GAS OIL GREASE AND DIESEL FUEL	0	300	0	300	300
6004056 COMPUTER EQUIPMENT(NON CAPITAL	664	0	0	0	0
6004063 PRESCRIPTION DRUGS	347	0	0	0	0
6004100 POSTAGE AND FREIGHT	1,084	1,000	619	1,000	1,000
6004105 DUES AND MEMBERSHIPS	5,237	9,575	420	5,237	5,237
6004106 GENERAL OFFICE EXPENSES	2,827	2,114	2,047	2,114	2,114
6004111 BUILDING AND LAND RENTAL	111,626	492,323	271,251	492,323	492,323
6004113 WATER AND SEWAGE CHARGES	2,369	2,193	1,130	2,369	2,369
6004115 ELECTRIC CURRENT	38,556	36,000	20,880	38,556	38,556
6004117 BUILDING AND GROUNDS EXPENSES	61,518	5,462	5,156	5,462	5,462
6004137 ADVERTISING AND PROMOTION EXPE	450	0	18	0	0
6004138 OTHER OPERATIONAL EXPENSES	0	10,000	0	0	0
6004146 SUBCONTRACTED PROGRAM EXPENSE	16	0	144	0	0
6004147 OTHER PROGRAM EXPENSE	0	0	0	25,000	25,000
6004160 MILEAGE AND PARKING-LOCAL	0	315	0	100	100
6004161 TRAVEL HOTEL AND MEALS	1,254	1,980	0	1,980	1,480
6004162 EDUCATION AND TRAINING	128	1,599	150	1,599	1,099
6004165 ADVISORY BD/TRUSTEES EXPENSES	33	250	83	250	250
6004168 OTHER PERSONNEL EXPENSES	75	118	-15	118	118
6004196 COPYING MACHINE RENTALS	1,887	2,000	788	1,800	1,800
6004200 PROPERTY LOSS	2,164	0	0	0	0
6004203 INSURANCE CLAIMS	1,459	0	0	0	0
6004413 OTHER HEALTH AND MEDICAL SERVI	95,979	99,100	48,944	102,073	102,073

### BROOME COUNTY GOVERNMENT REVENUE AND APPROPRIATION SUMMARY BY DEPARTMENT AND DIVISION

### FUND: 1010 General Operating

DEPT: 25000000 Health

Account	2016 Actuals	2017 Budget	2017 YTD Actuals As of 08/30/17	2018 Budget Requested	2018 Budget Recommended
	1,500	1,500	1,500	1,500	1,500
6004573 OTHER FEES FOR SERVICES	235	0	0	0	0
0000040 Contractual Expenditures Totals	341,470	689,925	366,476	704,877	702,877
0000041 Chargeback Expenses					
6004601 INDIRECT COSTS	386,858	399 <b>,</b> 512	0	408,958	408,958
6004602 INSURANCE PREMIUM CHARGEBACK	5,691	7,056	3,528	7,546	7,546
6004604 DPW SECURITY CHARGEBACKS	114,025	92,816	46,706	94,813	94,813
6004605 COUNTY ATTORNEY CHARGEBACKS	23,523	32,192	9,190	32,192	32,192
6004606 TELEPHONE BILLING ACCOUNT	11,612	10,018	5,323	11,806	11,806
6004609 DATA PROCESSING CHARGEBACKS	83,294	104,446	34,973	99,257	99,257
6004614 OTHER CHARGEBACK EXPENSES	2,256	2,372	2,018	2,705	2,705
6004615 GASOLINE CHARGEBACK	189	259	68	149	149
6004616 FLEET SERVICE CHARGEBACK	597	854	12,086	455	455
6004617 DUPLICATING/PRINTING CHARGEBAC	3,285	3,223	1,328	3,223	3,223
6004618 OFFICE SUPPLIES CHARGEBACK	303	1,534	107	500	500
6004619 BUILDING SERVICE CHARGEBACK	3,846	12,000	631	6,000	6,000
	635,479	666,282	115,958	667,604	667,604
0000060 Principal on Indebtedness					
6006008 PRINCIPAL ON CAPITAL LEASE	318,136	0	0	0	0
	318,136	0	0	0	0
0000070 Interest on Indebtedness					
6007005 INTEREST ON CAPITAL LEASE	61,277	0	0	0	0
	61,277	0	0	0	0
0000080 Employee Benefits					
6008001 STATE RETIREMENT	100,603	91,924	52,408	94,964	94,964
6008002 SOCIAL SECURITY	45,792	49,986	24,207	45,912	45,912
6008004 WORKERS COMPENSATION	9,457	8,607	3,862	7,037	7,037
6008006 LIFE INSURANCE	199	225	121	180	180
6008007 HEALTH INSURANCE	142,976	141,028	82,289	146,883	146,883
6008009 RETIREE HEALTH INSURANCE	214,765	217,133	119,614	243,319	243,319
6008010 DISABILITY INSURANCE	645	740	433	749	749

#### BROOME COUNTY GOVERNMENT REVENUE AND APPROPRIATION SUMMARY BY DEPARTMENT AND DIVISION

# FUND: 1010 General Operating DEPT: 25000000 Health

Account	2016 Actuals	2017 Budget	2017 YTD Actuals As of 08/30/17	2018 Budget Requested	2018 Budget Recommended
6008013 HEALTH INS - RETIRE INCENTIVE 0000080 Employee Benefits Totals	10,449	0 509,643	0	0	0
Exp Total for Div: 2501	2,529,020	2,519,265	1,106,222	2,511,681	2,509,681
Total for Div: 25000000	-1,649,387	-1,784,446	-680,848	-1,736,585	-1,735,305

# Health Environmental Health

# **Mission Statement**

To promote the public health and prevent communicable disease, chronic conditions and injury by providing technical assistance to the regulated community and education to the public in various program areas, including but not limited to food service, emergency preparedness, water and air quality, rabies control, lead poisoning prevention, swimming pool inspections and public health nuisances. The Division is charged with the enforcement of the New York State Sanitary Code, the Broome County Sanitary Code and sections of the Public Health Law.

# **Description**

The Division of Environmental Health conducts routine inspections of approximately 1,500 regulated facilities, responds to complaints of public health nuisances, rabies control, enforces the Clean Indoor Air Act and the Adolescent Tobacco Use Prevention Act, reviews plans for public water and private sewage disposal systems, permitting and regulation of swimming pools, bathing beaches, mobile home parks, hotels/motels, food facilities, campgrounds, children camps, coordinates lead poisoning prevention efforts and the Healthy Neighborhood Program, Lyme disease education, conducts communicable disease outbreak investigations and educates facility operators with training courses and the general public with appearances and media releases. The Division of Environmental Health also responds to emergencies and participates in other department emergency planning initiatives.

# 2018 Objectives

- Continue to monitor and reduce public health hazards found during inspections within program areas, along with increased education and enforcement actions.
- Implement new program policies and procedures to maintain accountability and efficiency.
- Modify Environmental Health staff roles to meet the increasing demands with limited staff and funding.
- Prioritize program objectives to those of high risk. Cut or limit non-mandated programs to meet budget constraints.
- Modify inspection protocols to increase program efficiency and minimize excessive travel.
- Increase educational awareness of Environmental Health issues via free in-house and on-line training courses, smart phone apps and media.
- Develop partnerships with all municipal code enforcement officers to minimize residential environmental hazards.

# 2018 Budget Highlights

- > Continue to pursue grants to decrease net county support.
- Minimize unnecessary and costly human post exposure prophylaxis by providing health care specialists the tools necessary to make sound judgments when providing treatment.
- Continue to meet all New York State Department of Health program deliverables with a limited and static budget.

Health 25050004 Environmental Health			As of 7/5/2017		
		2016	Current	2018	2018
Title of Position	<u>Grade/Unit</u>	<u>Actuals</u>	<u>Authorized</u>	<b>Requested</b>	<u>Recommended</u>
Full-Time Positions					
Director of Environmental Health Services	D Admin	1	1	1	1
Senior Public Health Engineer	28 BAPA	1	1	1	1
Groundwater Management Specialist	23 BAPA	2	2	2	2
Senior Public Health Sanitarian	20 BAPA	2	2	2	2
Public Health Sanitarian	17 CSEA	3	3	3	3
Public Health Technician	14 CSEA	1	1	1	1
Secretary	13 CSEA	1	1	1	1
Keyboard Specialist	8 CSEA	1	1	1	1
Total Full-Time Position	S	12	12	12	12
Part-Time Positions					
None					
Total Part-Time Position	S	0	0	0	0
Total Positions		12	12	12	12

### BROOME COUNTY GOVERNMENT REVENUE AND APPROPRIATION SUMMARY BY DEPARTMENT AND DIVISION

### FUND: 1010 General Operating

DEPT: 25000000 Health

DIV: 05 Health-Environmental Health

Account	2016 Actuals	2017 Budget	2017 YTD Actuals As of 08/30/17	2018 Budget Requested	2018 Budget Recommended
0000002 Departmental Income					
5000118 FEES FOR SERVICES	232,378	228,272	168,184	245,917	245,917
5000119 PUBLIC HEALTH FINES	11,689	10,000	12,250	10,000	10,000
5000331 CHARGEBACK TO GRANTS	65,154	66,214	25,212	55,325	55,325
5000335 COPIER CHARGEBEACK	4,020	2,213	2,010	3,213	3,213
0000002 Departmental Income Totals	313,241	306,699	207,656	314,455	314,455
0000007 Misc Interfund Revenues					
5000530 REFUNDS OF PRIOR YEARS EXPENDI	410	0	407	0	0
0000007 Misc Interfund Revenues Totals	410	0	407	0	0
0000008 State Aid					
5000821 PUBLIC HEALTH WORK	104,360	215,414	162,597	230,371	230,335
5000824 RABIES	25,621	21,380	19,411	21,380	21,380
0000008 State Aid Totals	129,981	236,794	182,008	251,751	251,715
v Total for Div: 2505	443,632	543,493	390,071	566,206	566,170
0000010 Personnel Service 6001000 SALARIES FULL-TIME	605,636	682,517	414,085	702,912	702,912
6001000 SALARIES FOLD-TIME 6001002 SALARIES TEMPORARY	14,274	002,017	0	0	0
6001002 SALARIES VERTIME	0	0	111	0	0
0000010 Personnel Service Totals	619,910	682,517	414,196	702,912	702,912
0000040 Contractual Expenditures					
6004010 BOOKS AND SUBSCRIPTIONS	457	500	465	500	500
6004012 OFFICE SUPPLIES	1,261	1,000	353	1,500	1,500
6004056 COMPUTER EQUIPMENT (NON CAPITAL	1,244	0	0	0	0
6004061 ENVIRONMENTAL HEALTH SUPPLIES	5,923	3,622	3,825	7,873	7,873
6004062 MEDICAL LAB & CLINIC SUPPLIES	8,780	10,984	5,815	10,984	10,984
6004100 POSTAGE AND FREIGHT	1,022	1,025	625	1,025	1,025

### BROOME COUNTY GOVERNMENT REVENUE AND APPROPRIATION SUMMARY BY DEPARTMENT AND DIVISION

### FUND: 1010 General Operating

### DEPT: 25000000 Health

### DIV: 05 Health-Environmental Health

Account	2016 Actuals	2017 Budget	2017 YTD Actuals As of 08/30/17	2018 Budget Requested	2018 Budget Recommended
6004105 DUES AND MEMBERSHIPS	15	15	0	15	15
6004117 BUILDING AND GROUNDS EXPENSES	0	0	109	0	 C
6004137 ADVERTISING AND PROMOTION EXPE	1,142	5,100	30	100	100
6004138 OTHER OPERATIONAL EXPENSES	0	75	105	75	75
6004160 MILEAGE AND PARKING-LOCAL	225	324	220	324	324
6004161 TRAVEL HOTEL AND MEALS	176	792	8	792	792
6004162 EDUCATION AND TRAINING	312	0	0	0	(
6004169 DAY TRIP MEAL REIMBURSEMENT	88	150	82	150	150
6004196 COPYING MACHINE RENTALS	2,980	4,720	3,384	4,870	4,870
6004402 LAB SERVICES	1,762	5,000	1,903	5,000	4,000
6004413 OTHER HEALTH AND MEDICAL SERVI	21,386	15,680	15,897	15,680	15,680
6004568 VETERINARIAN SERVICES	140	0	0	0	(
6004573 OTHER FEES FOR SERVICES	68	0	0	0	(
	46,981	48,987	32,821	48,888	47,888
000041 Chargeback Expenses					
6004605 COUNTY ATTORNEY CHARGEBACKS	16,032	21,180	13,369	20,000	20,000
6004606 TELEPHONE BILLING ACCOUNT	4,099	8,182	1,862	8,407	8,40
6004609 DATA PROCESSING CHARGEBACKS	24,617	40,679	21,865	30,000	30,00
6004614 OTHER CHARGEBACK EXPENSES	3,087	2,034	1,027	2,950	2,95
6004615 GASOLINE CHARGEBACK	2,203	2,950	1,366	3,192	3,19
6004616 FLEET SERVICE CHARGEBACK	6,952	9,717	4,714	9,754	9,75
6004617 DUPLICATING/PRINTING CHARGEBAC	2,055	2,393	1,945	2,055	2,05
6004618 OFFICE SUPPLIES CHARGEBACK	3,312	3,226	2,008	3,312	3,31
	62,357	90,361	48,156	79,670	79,670
0000060 Principal on Indebtedness					
6006008 PRINCIPAL ON CAPITAL LEASE	1,838	0	0	0	C
	1,838	0	0	0	(
0000070 Interest on Indebtedness					
6007005 INTEREST ON CAPITAL LEASE	274	0	0	0	(
0000070 Interest on Indebtedness Totals	274	0	0	0	(

0000080 Employee Benefits

### BROOME COUNTY GOVERNMENT REVENUE AND APPROPRIATION SUMMARY BY DEPARTMENT AND DIVISION

### FUND: 1010 General Operating

### DEPT: 25000000 Health

DIV: 05 Health-Environmental Health

Account	2016 Actuals	2017 Budget	2017 YTD Actuals As of 08/30/17	2018 Budget Requested	2018 Budget Recommended
6008001 STATE RETIREMENT	108,547	108,815	69,572	121,948	121,948
6008002 SOCIAL SECURITY	45,511	52,213	30,298	53,773	53,773
6008004 WORKERS COMPENSATION	9,077	8,607	4,667	7,037	7,037
6008006 LIFE INSURANCE	160	180	120	180	180
6008007 HEALTH INSURANCE	89,965	107,171	63,601	99 <b>,</b> 747	99,747
6008009 RETIREE HEALTH INSURANCE	116,497	120,217	60,108	119,784	119,784
6008010 DISABILITY INSURANCE	393	522	288	529	529
6008013 HEALTH INS - RETIRE INCENTIVE	3,720	0	0	0	0
0000080 Employee Benefits Totals	373,870	397,725	228,654	402,998	402,998
xp Total for Div: 2505	1,105,230	1,219,590	723,827	1,234,468	1,233,468
btal for Div: 25000000	-661,598	-676,097	-333,756	-668,262	-667,298

# HEALTH Clinics and Disease Control

### **Mission Statement**

The Broome County Health Department Clinic Services Division focuses on prevention of the transmission of infection and communicable diseases through the coordination of community resources, surveillance, health education, consultation and direct care based on community need.

# **Description**

The Clinic Services Division provides specialized clinical services in an outpatient care setting. Services include:

- Communicable disease surveillance, which investigates diseases that the New York State Department of Health has designated as reportable.
- Immunizations, to increase immunization rate of children and adults. Efforts involve education and acting as a safety net by providing immunizations for all age groups to people that are uninsured, underinsured or may not have a primary care provider.
- Sexually transmitted disease (STD), by providing medical care and treatment to people who are at risk, or have contact with an STD. STD services are also provided to inmates at the Broome County Sheriff's Correctional Facility.
- > Anonymous and confidential HIV testing and counseling.
- Tuberculosis (TB) control by providing education, testing, and treatment to high-risk populations in the community who may have been infected with TB.
- Employee health services to Broome County government employees and rendering fire fighter physicals.
- Oral health education and preventative services to 2nd and 3rd grade students in elementary schools with the highest free lunch participation.

# 2018 Objectives

- Through a coordinated effort, participate in and collaborate with community agencies in a community-wide emergency preparedness response plan including development and implementation of regional stockpile distribution and mass immunization/prophylaxis clinics.
- The community will continue to be served by a system to monitor infectious diseases by subgroup.
- Prevent and minimize vaccine-preventable diseases by providing education, surveillance and direct service as needed.
- Reduce the transmission of sexually transmitted diseases by providing education, surveillance and direct service as needed.
- Prevent HIV infection in individuals at highest risk for HIV, through outreach and education on PrEP (Pre-exposure Prophylaxis). PrEP is part of Governor Cuomo's 3-point plan to end the AIDS epidemic in New York State and decrease the number of new HIV infections by 2020.
- Evaluate for tuberculosis infection and reduce transmission by providing targeted testing, education, surveillance and direct service to populations at risk.
- Optimize the health and wellbeing of county employees through the provision of comprehensive risk assessment, education, immunizations and referrals.
- Provide oral health education and preventive dental services to elementary school children.
- > Implement an electronic medical record system.

# 2018 Budget Highlights

- Continue to expand revenue collection procedures for all services, including sexually transmitted disease services by establishing contracts with third party payers and continuing to bill for sexually transmitted disease services with patient approval.
- Maximize grant revenues to support the operating budget. Several grants help maintain our operating costs down, these include the IAP (Immunization Action Program) Grant, PrEP Grant, the STAP (Southern Tier Aids Program) Anonymous Grant, and the Broome County Sheriff's Correctional Facility Grant.
- Increase staff development and training in their fields of expertise and programs, i.e. Tuberculosis, sexually transmitted disease, immunizations, and communicable disease.
- Insight software training on the Electronic Medical Records (EMR) Modules to smoothly implement the EMR system.

Health 25020004			As of		
Clinics & Disease Control			7/5/2017		
		2016	Current	2018	2018
Title of Position	<u>Grade/Unit</u>	<u>Actuals</u>	<u>Authorized</u>	<u>Requested</u>	<b>Recommended</b>
Full-Time Positions					
Director of Clinic Services	C Admin	1	1	1	1
Supervising Public Health Nurse*****	20 BAPA	1	1	1	1
Nurse Practitioner	27 CSEA	1	1	1	1
Public Health Nurse	17 CSEA	4	4	4	4
HIV Program Representative	14 CSEA	1	1	1	1
Senior Registered Professional Nurse***	14 CSEA	1	1	1	1
Secretary*****	13 CSEA	1	1	1	1
Senior Medical Assistant	13 CSEA	1	1	1	1
Senior Account Clerk Typist****	9 CSEA	1	0	0	0
Patient Accounts Representative	8 CSEA	2	2	2	2
Clerk*	6 CSEA	1	0	0	0
Total Full-Time Positions	;	15	13	13	13
Deat Time Deathing					
Part-Time Positions		1	1	1	1
Medical Director STD/HIV Clinic**	NA	1	1	1	1
Medical Director TB	NA	1	1	1	1
Medical Director - Employee Health Services	NA	1	1	1	1
Nurse Practitioner	27 CSEA	1	1	1	1
Public Health Nurse	17 CSEA	1	1	1	1
Receptionist Typist	6 CSEA		1	1	1
. Total Part-Time Positions	5	6	6	6	6
Total Positions		21	19	19	19

- \* Unfunded since 2013, abolished in 2017
- \*\* Unfunded since 2014
- \*\*\* Unfunded since 2015
- \*\*\*\* Unfunded since 2015, abolished in 2017
- \*\*\*\*\* Unfunded in 2018
- \*\*\*\*\*\*Unfunded in 2018

### BROOME COUNTY GOVERNMENT REVENUE AND APPROPRIATION SUMMARY BY DEPARTMENT AND DIVISION

# FUND: 1010 General Operating

DEPT: 25000000 Health

DIV: 02 Health-Clinic & Disease Control

Account	2016 Actuals	2017 Budget	2017 YTD Actuals As of 08/30/17	2018 Budget Requested	2018 Budget Recommended
0000002 Departmental Income					
5000118 FEES FOR SERVICES	70,704	80,672	31,615	84,096	84,096
5000311 WORKERS COMP PHYSICALS	12,835	14,822	2,838	15,500	15,500
5000331 CHARGEBACK TO GRANTS	96,840	81,143	62,439	110,756	110,756
5000333 OTHER DEPARTMENTAL CHARGEBACK	54,624	47,950	13,721	38,115	38,115
5000426 MISCELLANEOUS	1,867	2,045	2,406	320	320
5000432 BAD DEBT AND CHARITY CARE	17,694	71,939	98,548	0	0
0000002 Departmental Income Totals	254,564	298,571	211,567	248,787	248,787
0000008 State Aid					
5000821 PUBLIC HEALTH WORK	405,280	366,637	262,133	316,707	313,921
0000008 State Aid Totals	405,280	366,637	262,133	316,707	313,921
v Total for Div: 2502	659,844	665,208	473,700	565,494	562,708
0000010 Personnel Service					
6001000 SALARIES FULL-TIME	542,992	605,804	309,950	524,246	524,246
6001001 SALARIES PART-TIME	66,283	69,996	40,254	71,248	71,248
6001002 SALARIES TEMPORARY	73,990	66,770	39,266	50,815	50,815
6001003 SALARIES OVERTIME	1,069	0	305	0	0
0000010 Personnel Service Totals	684,334	742,570	389,775	646,309	646,309
0000040 Contractual Expenditures					
6004010 BOOKS AND SUBSCRIPTIONS	92	789	0	589	0
6004012 OFFICE SUPPLIES	3,624	3,298	898	3,989	3,989
6004045 TRAINING AND EDUCATIONAL SUPPL	14	300	126	200	200
6004046 GAS OIL GREASE AND DIESEL FUEL	56	0	0	0	0
6004060 NURSING SUPPLIES	0	0	25	0	0
6004062 MEDICAL LAB & CLINIC SUPPLIES	51,224	59,431	13,581	64,494	58,494
6004063 PRESCRIPTION DRUGS	5,011	10,664	6,344	8,258	8,258
6004100 POSTAGE AND FREIGHT	400	850	153	600	600
6004105 DUES AND MEMBERSHIPS	25	35	0	35	35
	3	0	0	0	0

### BROOME COUNTY GOVERNMENT REVENUE AND APPROPRIATION SUMMARY BY DEPARTMENT AND DIVISION

### FUND: 1010 General Operating

DEPT: 25000000 Health

DIV: 02 Health-Clinic & Disease Control

Account	2016 Actuals	2017 Budget	2017 YTD Actuals As of 08/30/17	2018 Budget Requested	2018 Budget Recommended
6004117 BUILDING AND GROUNDS EXPENSES	1,406	0	109	0	0
6004123 MEDICAL HOSPITAL AND LAB EXPEN	604	2,440	244	1,520	1,520
6004136 OPERATIONAL EQUIPMENT REPAIRS	520	1,700	540	1,700	1,700
6004137 ADVERTISING AND PROMOTION EXPE	0	250	0-10	1,700	1,700
6004138 OTHER OPERATIONAL EXPENSES	0 0	600	0	600	600
6004146 SUBCONTRACTED PROGRAM EXPENSE	402	000	307	0	0
6004160 MILEAGE AND PARKING-LOCAL	936	1,000	1,209	1,100	1,100
6004161 TRAVEL HOTEL AND MEALS	5	3,000	56	800	800
6004162 EDUCATION AND TRAINING	59	9,600	0	3,150	2,000
6004165 ADVISORY BD/TRUSTEES EXPENSES	0	50	0	3,130	2,000
6004169 DAY TRIP MEAL REIMBURSEMENT	80	0	0	0	0
6004196 COPYING MACHINE RENTALS	1,500	3,420	1,882	2,460	2,460
6004402 LAB SERVICES	18,426	15,150	7,845	20,385	20,385
6004402 HAB SERVICES 6004406 MEDICAL AND HOSPITAL SERVICES	10,420	680	0	680	680
6004400 MEDICAL AND MOSFILL SERVICES 6004413 OTHER HEALTH AND MEDICAL SERVI	0	500	0	1,500	1,500
6004415 OTHER HEALTH AND MEDICAL SERVI 6004568 VETERINARIAN SERVICES	140	0	0	1,500	1,500
6004573 OTHER FEES FOR SERVICES	140	0	2	0	0
6004591 CASH SHORT AND OVER	80	0	0	0	0
6004593 CHASH SHORT AND OVER 6004593 OTHER GOVERNMENTS PAYMENTS	909	2,000	545	2,000	2,000
000040 Contractual Expenditures Totals	85,517	115,757	33,866	114,060	106,321
000041 Chargeback Expenses					
6004604 DPW SECURITY CHARGEBACKS	256	0	0	0	0
6004606 TELEPHONE BILLING ACCOUNT	7,609	7,347	3,789	7,640	7,640
6004609 DATA PROCESSING CHARGEBACKS	60,699	79,316	46,762	80,378	80,378
6004614 OTHER CHARGEBACK EXPENSES	889	981	291	850	850
6004615 GASOLINE CHARGEBACK	161	228	36	198	198
6004616 FLEET SERVICE CHARGEBACK	538	750	137	606	606
6004617 DUPLICATING/PRINTING CHARGEBAC	429	1,243	356	1,243	1,243
6004618 OFFICE SUPPLIES CHARGEBACK	798	495	215	798	798
000041 Chargeback Expenses Totals	71,379	90,360	51,586	91,713	91,713
000060 Principal on Indebtedness					
6006008 PRINCIPAL ON CAPITAL LEASE	1,775	0	0	0	0
000060 Principal on Indebtedness Totals	1,775	0	0	0	0

0000070 Interest on Indebtedness

### BROOME COUNTY GOVERNMENT REVENUE AND APPROPRIATION SUMMARY BY DEPARTMENT AND DIVISION

### FUND: 1010 General Operating

DEPT: 25000000 Health

DIV: 02 Health-Clinic & Disease Control

Account	2016 Actuals	2017 Budget	2017 YTD Actuals As of 08/30/17	2018 Budget Requested	2018 Budget Recommended
6007005 INTEREST ON CAPITAL LEASE	145	0	0	0	0
0000070 Interest on Indebtedness Totals	145	0	0	0	0
0000080 Employee Benefits					
6008001 STATE RETIREMENT	97,981	102,856	51,623	96,205	96,205
6008002 SOCIAL SECURITY	49,011	56,807	28,016	49,450	49,450
6008004 WORKERS COMPENSATION	10,034	9,836	4,380	7,540	7,540
6008006 LIFE INSURANCE	180	195	110	165	165
6008007 HEALTH INSURANCE	134,410	142,470	78,446	121,620	121,620
6008009 RETIREE HEALTH INSURANCE	240,841	255,267	127,707	254,417	254,417
6008010 DISABILITY INSURANCE	780	1,099	536	1,013	1,013
6008013 HEALTH INS - RETIRE INCENTIVE	14,518	0	0	0	0
0000080 Employee Benefits Totals	547,755	568,530	290,818	530,410	530,410
p Total for Div: 2502	1,390,905	1,517,217	766,045	1,382,492	1,374,753
tal for Div: 25000000	-731,061	-852,009	-292,345	-816,998	-812,045

# HEALTH Maternal Child Health and Development

# **Mission Statement**

Promote the growth and development of children with special needs and their families through identification, assessment, education, and service provision. Improve the health of women, infants and children through health teaching, health counseling, and early identification of real and potential health problems.

# **Description**

Through the Licensed Home Care Services Agency (LHCSA), home visits are made to prenatal, postpartum, and pediatric clients. The Public Health Nurses (PHN) provide skilled nursing assessments, discuss concerns and answer questions about health care, child care, and child growth and development. Nurses also visit parents who have just lost a child to provide bereavement education and support the family through the grieving process. Several of the PHN staff completed a lactation certification course to better serve and support breastfeeding efforts in the community. Additional areas of expertise include: home safety, psychosocial assessment, community referrals for substance abuse, domestic violence, mental health, and ongoing parent education.

The Healthy Families Broome Program is part of a statewide initiative, Healthy Families New York. This program is a comprehensive prevention program that focuses on the safety of children while supporting families. A PHN trained by Prevent Child Abuse New York serves as a Family Assessment Worker. The PHN offers eligible expectant families a home visit. During the home visit, the nurse completes an in-depth psychosocial assessment with the expectant parents to assess their strengths, needs, and challenges. The nurse provides referrals to community agencies and eligibility is determined for the long-term home visiting program.

Certified Medication Administration Training (MAT) is available for child care providers to educate them on appropriate medication administration techniques utilizing the curriculum developed by SUNY Training Strategies Group.

The Broome County Child Fatality Review Team (BCCFRT) is a multidisciplinary team of professionals established in 2008 pursuant to New York State Social Services Law (SSL) to review the death of any child under the age of 18 whose death is unexpected or unexplained. The Team is authorized to review any unexpected or unexplained death, but priority is given to instances where

- > any child for whom Child Protective Services has an open case.
- any child for whom at the time his/her death has an open preventive services case in Broome County.
- any child who at the time of his/her death was in the care and custody or guardianship and custody of Social Services or a voluntary authorized agency.
- a report was made to the New York Statewide Central Register of Child Abuse and Maltreatment involving the death of a child.

The mission of the BCCFRT is to improve our understanding of how and why children die, develop and promote a countywide system of child death review and response, and to identify systemic and policy issues, and public health interventions to improve child health, safety and protection. Our goal is to prevent future deaths and to promote child safety through a confidential review process which is thorough, comprehensive, and multidisciplinary. The Health Department and key stakeholders including the local Social Services/Mental Health Commissioner, Forensic Pathologist, County Attorney, District Attorney, Sheriff, State Police, Medical Director, Pediatric Neonatologist and Emergency Medical Services, and representatives from several community agencies meet monthly for case review. This team has discussed 76 child fatality cases from 2009 through December 2015 and has developed a formal process to identify system-based impediments to child health and safety that will ultimately reduce the number of child deaths. Some interventions targeted at preventing child deaths have been recommended and implemented by the Family Violence Prevention Council, Mothers and Babies Perinatal Network, Broome County Health Department Maternal Child Health Division, and the Sheriff's Department.

The Health Department has sponsored the Women, Infants and Children's (WIC) Program in Broome County since 1979. The WIC Program is a supplemental food program that services approximately 5,000 participants throughout the county. Clinics are held almost daily with evening and weekend hours to meet the needs of the families enrolled. WIC nutrition staff provides nutrition education and support to families who receive a prescribed food package every month to assist with growth and proper development during pregnancy, lactation, infancy and early childhood up to the child's fifth birthday. Staff makes referrals to community agencies to assist the families with meeting their needs and goals. The program offers an enhanced peer counseling program to support and promote breastfeeding. Anthropometric measurements and hemoglobin levels are obtained to assist with assessment of the clients' health status and the staff communicates with health care providers as needed. Recently WIC staff has started to screen for elevated lead levels for children in collaboration with the Environmental Health staff.

Early Intervention Program service coordinators work closely with families of children with developmental delays and/or diagnosed conditions with a high probability of delay, to identify the families' concerns and priorities for their children. Individualized family service plans are constructed by the service coordinator with the family, and agreed upon by the family and the Early Intervention Official/Designee. Early Intervention service coordinators also offer referral information to families regarding a variety of topics, including childhood lead poisoning. The Early Intervention Program is a federally mandated statewide program offering evaluations and therapeutic support services for infants and children (from birth up to three years of age) with special needs and their families.

The Child Find component of the Early Intervention Program focuses on ensuring at-risk children are engaged in primary health care, will receive appropriate developmental surveillance and screening from a primary care provider, are referred to the Early Intervention Program for a multi-disciplinary evaluation when indicated and have health insurance coverage.

From Early Intervention, a child may transition into the Preschool Special Education Program for children aged three to five with suspected or confirmed delays which will affect learning. Children aged three to five may also be referred directly to the Preschool Special Education Program. Resources including special education and therapy (occupational, physical, and speech), are available to assist parents of preschool children with disabilities to help them prepare their children for the transition to school (kindergarten). Participation in quality learning experiences is important for all children to achieve high educational standards. Allowing children with and without disabilities opportunities to learn together in the least restrictive environment, whenever possible, benefits all children. Outreach is provided to community agencies, schools, and primary care providers to streamline the referral process for children with and at risk for developmental delays.

The Children with Special Health Care Needs (CSHCN) Program assists families in ascertaining community resources, as well as providing outreach throughout the community to increase awareness of resources available, to identify unmet health and related needs, and to collaborate with community partners to develop plans to overcome barriers and increase access to services. Outreach activities include participation in community health fairs and events, presentations at meetings of community and health organizations, and informational sessions sponsored by the CSHCN grant.

### 2018 Objectives

Maternal Child Health / Licensed Home Care Services Agency

- Increase the number of prenatal visits to ensure early and continuous comprehensive prenatal care to reduce infant mortality, decrease low-birth-weight babies, and increase positive birth outcomes.
- Increase the number of evaluation visits to postpartum/ newborn clients to minimize environmental hazards to reproduction/growth/development through evaluation of home settings, health habits and nutrition status.
- Continue to improve breastfeeding initiation rates and duration through education provided to prenatal clients and through support of postpartum women and infants as soon after delivery as possible.
- Continue to provide home visiting, nursing assessment and education to children with identified elevated blood lead levels and refer at risk dwellings for assessment.

- Continue to offer bereavement support to families dealing with the loss of a child.
- Ensure appropriate newborn bloodspot screening, follow-up testing, and referral to services.
- Expand contracts in place with insurance providers to maximize billing as allowed for LHCSA home visits.
- Continue to provide training in medication administration to child care providers.
- Reduce fetal, infant and child death by early identification of problems, developing and implementing interventions and providing community education.
- Increase the number of children screened for lead poisoning at age one and two by providing information to parents, communicating with physicians and providing referrals to the Environmental Health division and continuing screening of children enrolled in WIC.
- Continue to meet nutritional demands of women, infants and children through the WIC program, continue to improve breastfeeding initiation and duration through support of the WIC Nutrition and peer counseling staff and breast pump program.
- Maximize use of preventive health services through education and collaboration with local health care providers, the Clinic Division, Department of Social Services, schools, New York State Department of Health, and child care providers.
- Offer Kempe assessment to expectant and new families to assess their strengths and challenges. Offer families information regarding local community resources and connect eligible families to Healthy Families Broome home visiting program.
- Continue to review and update Quality Assurance Corporate Compliance Plan in the division to ensure program integrity, accuracy, appropriate authorization of service and quality of care.

- Ongoing and increasing need for services in both the Early Intervention Program and the Preschool Special Education Program demands assurance of adequate capacity of needed services for infants and children identified as having developmental and/or learning delays and/or being at risk for developmental delays.
- Continue to work successfully to accommodate billing changes in the Early Intervention Program, working with families and providers to obtain all information required to maximize third party insurance payments.
- Develop procedures to monitor and review the payment of Early Intervention Program services not covered by third party insurance through the Escrow account billed to the county.
- Continue to strive to meet both federal and state performance standards in the Early Intervention Program.
- Collecting and reporting child outcomes is a requirement of the Individuals with Disabilities Act (IDEA). The performance of the New York State Part C Early Intervention Program on improving child outcomes is now reported in the Annual Performance Report. Strive to improve child outcomes for children enrolled at least six months in the Broome County Early Intervention Program.
- Continue conservative fiscal management of the Children with Special Needs Programs while meeting Federal and State regulations.
- Continue to work with and utilize the preschool software program intended for billing Medicaid to maximize reimbursement of eligible services and efficiently capture data that will be useful in completing reports to assist in better program management.
- Work with the preschool software program to develop procedures to review and address denied Medicaid claims.
- Continue to develop procedures for monitoring of services provided in the Early Intervention and Preschool Special

Education Program to ensure that plans developed for each child match both their needs and their ability to participate.

- Continue to identify models and procedures which will promote efficient use of providers' time as well as maximizing desired results for children and families.
- Work with New York State BEI and regional/local agencies to determine the impact of Health Homes for Children and respond accordingly.

# 2018 Budget Highlights

- Continue to identify vulnerable families and implement areas of collaboration with Department of Social Services and other human service providers to prevent child abuse/neglect.
- Continue to pursue contracts with managed care organizations to maximize resources by billing for licensed home care agency services.
- Continue to develop better infrastructure to supplement operating budget costs with third party insurance revenue, state aid and grant funding.
- Continue to assist families in ascertaining community resources to meet their health care needs, through referrals and linkages with community agencies.
- Use local data to expand resources and motivate action toward elimination of lead poisoning in collaboration with the Environmental Health Division and more community agencies.
- The New York State Department of Health does not have a target date for system reports in NYEIS will be fully operational. The Bureau of Early Intervention has been routinely providing reports not currently available in NYEIS to municipalities to improve the ability to meet federal and state performance standards.
- The New York State Early Intervention State Fiscal Agent continues to work to maximize insurance payments for covered

services in the Early Intervention Program. Third party insurance coverage of services in the Early Intervention Program remains marginal, with Medicaid and Escrow funds bearing most of the costs.

Ongoing and increasing requirements of children with disabilities and developmental delays will continue to challenge the department to find resources to meet their needs. As the national incidence of young children diagnosed as having Autism rises, the increase is beginning to be seen at the local level as well. This will continue to present a challenge to identify appropriate services that will adequately support them and meet their needs.

Health 25060004 Maternal Child Health and Development			As of 7/5/2017		
Material entra heatin and bevelopment		2016	Current	2018	2018
Title of Position	Grade/Unit		Authorized	Requested	Recommended
<u></u>				<u>Heddebted</u>	Reconnected
Full-Time Positions					
Public Health Nurse	17 CSEA	3	3	3	3
Preschool Special Education Program Coord.	17 CSEA	1	1	1	1
Early Intervention Service Coordinator*	16 CSEA	6	6	6	6
Secretary**	13 CSEA	1	0	0	0
Health Information Technician	11 CSEA	1	1	1	1
Total Full-Time Position	S	12	11	11	11
Part-Time Positions					
Director of Children w/Spec. Needs Program	C Admin	1	1	1	1
Dir of Maternal Child Health & Development	C Admin	1	1	1	1
Supervising Public Health Nurse	20 BAPA	1	1	1	1
Children w/Spec. Needs Program Supervisor	20 BAPA	1	1	1	1
Public Health Nurse	17 CSEA	2	2	2	2
Secretary	13 CSEA	1	1	1	1
Keyboard Specialist***	8 CSEA	2	2	2	2
Health Program Specialist	8 CSEA	1	1	1	1
Total Part-Time Position	S	10	10	10	10
Total Positions		22	21	21	21

\* One position unfunded since 2012

\*\*One position unfunded since 2013, abolished in 2017

\*\*\*One .4 FTE position unfunded in 2018

### BROOME COUNTY GOVERNMENT REVENUE AND APPROPRIATION SUMMARY BY DEPARTMENT AND DIVISION

### FUND: 1010 General Operating

DEPT: 25000000 Health

DIV: 06 Health-Maternal Child Health & Dev

Account	2016 Actuals	2017 Budget	2017 YTD Actuals As of 08/30/17	2018 Budget Requested	2018 Budget Recommended
0000002 Departmental Income					
5000112 STUDENT TUITION, PT DAY	1,570	2,140	700	1,800	1,800
5000118 FEES FOR SERVICES	1,142,774	1,032,016	727,870	1,075,045	1,075,045
5000331 CHARGEBACK TO GRANTS	15,080	0	0	0	0
5000333 OTHER DEPARTMENTAL CHARGEBACK	136,293	132,488	68,086	134,128	134,128
5000335 COPIER CHARGEBEACK	3,788	3,771	2,344	3,771	3,771
5000426 MISCELLANEOUS	101	0	50	0	C
5000428 OTHER CHARGES	47,303	0	12,833	0	(
0000002 Departmental Income Totals	1,346,909	1,170,415	811,883	1,214,744	1,214,744
0000006 Sale of Prop and Comp for Loss				0	(
5000518 SALE OF EQUIPMENT	1,189	0	0	0	(
0000006 Sale of Prop and Comp for Loss Tot	t <b>als</b> 1,189	0	0	0	(
0000007 Misc Interfund Revenues					
5000530 REFUNDS OF PRIOR YEARS EXPENDI	5,784	0	1,279	0	(
0000007 Misc Interfund Revenues Totals	5,784	0	1,279	0	
0000008 State Aid					
5000808 OTHER STATE AID	300,744	316,464	313,664	296,594	296,59
5000811 EDUCATION-HANDICAPPED CHILDREN	3,025,457	3,273,557	2,056,286	3,329,685	3,329,68
5000821 PUBLIC HEALTH WORK	213,744	208,406	139,911	201,168	201,13
0000008 State Aid Totals	3,539,945	3,798,427	2,509,861	3,827,447	3,827,41
- motol for Div. 2506	4,893,827	4,968,842	3,323,023	5,042,191	5,042,15
7 Total for Div: 2506	4,893,827	4,968,842	3,323,023	5,042,191	5,042,15
0000010 Personnel Service					
6001000 SALARIES FULL-TIME	425,273	445,950	258,261	448,101	448,10
6001001 SALARIES PART-TIME	265,064	273,864	156,986	280,059	280,05
	85,725	59,166	42,648	60,501	60,50
6001002 SALARIES TEMPORARY	05,725	55,100	12,010	00,001	00,00

### BROOME COUNTY GOVERNMENT REVENUE AND APPROPRIATION SUMMARY BY DEPARTMENT AND DIVISION

### FUND: 1010 General Operating

DEPT: 25000000 Health

DIV: 06 Health-Maternal Child Health & Dev

Account	2016 Actuals	2017 Budget	2017 YTD Actuals As of 08/30/17	2018 Budget Requested	2018 Budget Recommended
0000010 Personnel Service Totals	781,392	782,221	461,267	791,903	791,903
0000040 Contractual Expenditures					
6004010 BOOKS AND SUBSCRIPTIONS	0	110	77	80	80
6004012 OFFICE SUPPLIES	3,101	3,900	1,671	3,500	3,500
6004045 TRAINING AND EDUCATIONAL SUPPL	1,638	1,500	0	1,650	1,650
6004060 NURSING SUPPLIES	, 515	1,400	0	1,400	1,400
6004062 MEDICAL LAB & CLINIC SUPPLIES	5,174	0	0	_,0	_,
6004100 POSTAGE AND FREIGHT	66	150	57	100	100
6004105 DUES AND MEMBERSHIPS	126	390	284	230	230
6004146 SUBCONTRACTED PROGRAM EXPENSE	854,016	833,763	510,834	872,220	872,220
6004149 CASE ADMINISTRATION	52,796	63,175	14,485	46,618	46,618
6004160 MILEAGE AND PARKING-LOCAL	12,298	14,000	6,812	15,060	14,060
6004161 TRAVEL HOTEL AND MEALS	162	. 0	14	200	200
6004162 EDUCATION AND TRAINING	40	380	75	275	275
6004164 NON-EMPLOYEE TRAVEL HOTEL & ME	12,879	6,534	8,151	15,964	15,964
6004169 DAY TRIP MEAL REIMBURSEMENT	40	0	0	0	, (
6004196 COPYING MACHINE RENTALS	1,822	3,500	2,232	3,348	3,348
6004405 REHAB AND THERAPY SERVICES	1,571,304	1,942,993	987,445	1,603,482	1,603,482
6004413 OTHER HEALTH AND MEDICAL SERVI	377,312	301,807	162,871	359,104	359,104
6004571 EDUCATION OF HANDICAPPED CHILD	3,487,700	3,537,965	1,824,690	3,813,211	3,813,211
6004573 OTHER FEES FOR SERVICES	60,364	42,000	6,081	43,705	43,705
6004574 CLASSROOM AIDES	273,711	262,379	204,008	279,105	279,105
0000040 Contractual Expenditures Totals	6,715,064	7,015,946	3,729,787	7,059,252	7,058,252
0000041 Chargeback Expenses					
6004606 TELEPHONE BILLING ACCOUNT	9,004	8,849	4,497	9,073	9,073
6004609 DATA PROCESSING CHARGEBACKS	91,228	128,736	93,970	108,146	108,146
6004614 OTHER CHARGEBACK EXPENSES	1,588	1,136	457	1,495	1,495
6004615 GASOLINE CHARGEBACK	72	115	105	139	139
6004616 FLEET SERVICE CHARGEBACK	222	379	378	426	426
6004617 DUPLICATING/PRINTING CHARGEBAC	6,544	7,047	3,825	6,544	6,544
6004618 OFFICE SUPPLIES CHARGEBACK	4,423	3,709	2,662	4,423	4,423
0000041 Chargeback Expenses Totals	113,081	149,971	105,894	130,246	130,246
0000060 Principal on Indebtedness					
6006008 PRINCIPAL ON CAPITAL LEASE	1,525	0	0	0	C

### BROOME COUNTY GOVERNMENT REVENUE AND APPROPRIATION SUMMARY BY DEPARTMENT AND DIVISION

### FUND: 1010 General Operating

DEPT: 25000000 Health

DIV: 06 Health-Maternal Child Health & Dev

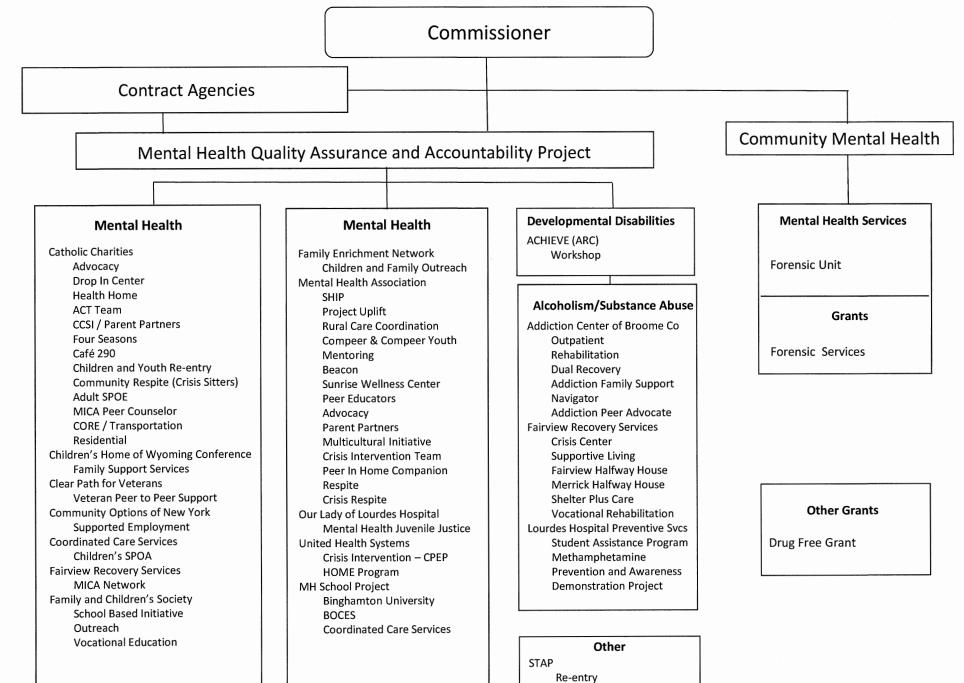
Account	2016 Actuals	2017 Budget	2017 YTD Actuals As of 08/30/17	2018 Budget Requested	2018 Budget Recommended
0000060 Principal on Indebtedness Totals	1,525	0	0	0	0
0000070 Interest on Indebtedness					
6007005 INTEREST ON CAPITAL LEASE	2	0	0	0	0
0000070 Interest on Indebtedness Totals	2	0	0	0	0
0000080 Employee Benefits					
6008001 STATE RETIREMENT	125,380	116,422	68,248	120,406	120,406
6008002 SOCIAL SECURITY	55,834	59,844	32,767	59,710	59,710
6008004 WORKERS COMPENSATION	11,796	11,681	5,442	8,546	8,546
6008006 LIFE INSURANCE	256	351	163	315	315
6008007 HEALTH INSURANCE	172,168	189,070	114,661	186,058	186,058
6008009 RETIREE HEALTH INSURANCE	103,069	111,001	63,128	125,800	125,800
6008010 DISABILITY INSURANCE	1,088	1,218	737	1,234	1,234
6008011 UNEMPLOYMENT INSURANCE	4,250	0	0	0	0
0000080 Employee Benefits Totals	473,841	489,587	285,146	502,069	502,069
p Total for Div: 2506	8,084,905	8,437,725	4,582,094	8,483,470	8,482,470
tal for Div: 2500000	-3,191,078	-3,468,883	-1,259,071	-3,441,279	-3,440,315

#### BROOME COUNTY GOVERNMENT REVENUE AND APPROPRIATION SUMMARY BY DEPARTMENT AND DIVISION

#### FUND: 1010 General Operating DEPT: 25000000 Health DIV: 07

Account	2016 Actuals	2017 Budget	2017 YTD Actuals As of 08/30/17	2018 Budget Requested	2018 Budget Recommended
0000008 State Aid 5000841 STATE AID - FAMILY & CHILDREN'	45,586	0	0	0	0
0000008 State Aid Totals	45,586	0	0	0	0
<b>0000009 Federal Aid</b> 5000912 HEALTH DEPT - FEDERAL	2,529,899	0	0	0	0
0000009 Federal Aid Totals	2,529,899	0	0	0	0
Nev Total for Div: 2507	2,575,485	0	0	0	0
0000040 Contractual Expenditures 6004308 TANF	2,575,485	0	0	0	0
0000040 Contractual Expenditures Totals	2,575,485	0	0	0	0
xp Total for Div: 2507	2,575,485	0	0	0	0
Cotal for Div: 25000000	0	0	0	0	0
Cotal for Dept: 25000000	-6,233,124	-6,781,435	-2,566,020	-6,663,124	-6,654,963

# MENTAL HEALTH



### Mental Health Mental Health Services

### **Mission Statement**

To plan, organize, and oversee a comprehensive continuum of care for consumers of public mental hygiene services in Broome County. This continuum of care will provide for the health and safety of Broome County citizens.

### **Vision**

Planning: Broome County Mental Health Department will engage in a participatory planning process to develop mental hygiene services in Broome County. The planning process will include government officials, providers, community representatives, and recipients or their families.

Accountability: The department will assure that state and/or local oversight mechanisms are in place to assure that services are delivered in a responsible and efficient manner.

Coordination: The department will assure that all mental hygiene service providers in Broome County will coordinate and collaborate for the delivery of services that are responsive to the needs of culturally diverse population of recipients.

County Operations: The department's primary role is to facilitate and oversee the continuum of mental hygiene services in Broome County.

Over the last decade the role of this department has changed. The department had been a service provider only. It now has a significant role in contract management for services provided by not-for profit agencies.

### **Description**

The Mental Health Commissioner/Local Government Unit (LGU) is mandated to plan, develop, coordinate and evaluate all local services for the three disabilities encompassed by Mental Hygiene (OMH, OPWDD, and OASAS). This requires interaction on the state level with three separate agencies: Office of Mental Health (OMH), Office of People with Developmental Disabilities (OPWDD), and the Office of Alcoholism and Substance Abuse Services (OASAS). Funding from these agencies, the county, and other sources are managed to enable the Mental Health Department and other agencies to provide necessary services. Interaction, coordination and collaboration are also required with diverse public and private organizations that receive contracts, funding, and/or provide services in the Broome County community.

The Mental Health Department oversees a \$22 million system of care.

The Forensic Unit performs court-ordered mental health evaluations as mandated under New York State Mental Hygiene Law. The Unit completes 9.45 emergency police transport assessments and orders. It conducts New York State Safe Act mandated local reviews. The staff also works with seriously mentally ill individuals released from correctional facilities to transition to appropriate community services. The Unit is responsible for initiating and following all court ordered outpatient mental health treatment clients.

### 2018 Objectives

- Focus on the safety of those clients we serve and the employees serving them, as well as the safety of county residents.
- Focus on achieving measurable improvements by implementing continuous quality enhancements.

### 2018 Budget Highlights

Mental Health recognizes a slight cut in County Support despite a 13% increase in personnel costs and a 3% increase in retiree health costs.

Mental Health 26000004			As of 7/5/17		
		2016	Current	2018	2018
Title of Position	<u>Grade/Unit</u>	<u>Actuals</u>	<u>Authorized</u>	<u>Requested</u>	<u>Recommended</u>
Full-Time Positions					
Commissioner of Comm. Mental Health Svcs	I Admin	1	1	1	1
Deputy Commissioner of Comm. Mental HIth Svcs *	G Admin	1	0	0	0
Mental Health Program Coordinator (40)	23 BAPA	1	1	1	1
Keyboard Specialist	8 CSEA	1	1	1	1
Total Full-Time Positio	ns	4	3	3	3
Part-Time Positions					
None	-				
Total Part-Time Positio	ns	0	0	0	0
Total Positio	ns –	4	3	3	3

\* One position unfunded in 2016, abolished in 2017

#### BROOME COUNTY GOVERNMENT REVENUE AND APPROPRIATION SUMMARY BY DEPARTMENT

# FUND: 1010 General Operating DEPT: 26000000 Mental Health

Account	2016 Actuals	2017 Budget	2017 YTD Actuals As of 08/30/17	2018 Budget Requested	2018 Budget Recommended
0000002 Departmental Income					
5000120 MENTAL HEALTH FEES	348	0	438	584	584
5000333 OTHER DEPARTMENTAL CHARGEBACK	62,787	77,875	39,151	65,238	65,238
5000426 MISCELLANEOUS	3,548	4,798	6,549	10,101	10,101
0000002 Departmental Income Total	66,683	82,673	46,138	75,923	75,923
0000007 Misc Interfund Revenues 5000545 CREDIT CARD REBATES	16	0	1	0	(
5000545 CREDIT CARD REBAILS	10	0	1	0	(
0000007 Misc Interfund Revenues Total	16	0	1	0	(
0000008 State Aid 5000827 MENTAL HEALTH ADMINISTRATION	240,525	159,497	68,646	129,100	129,100
0000008 State Aid Total	240,525	159,497	68,646	129,100	129,100
0000009 Federal Aid 5000916 FEDERAL AID - MENTAL HEALTH CL	0	40,000	-28,804	80,000	80,000
0000009 Federal Aid Total	0	40,000	-28,804	80,000	80,00
-	307,224	282,170	85,981	285,023	285,02
7 Totals for Dept: 26000000	507,224	202,110	03, 501	2007020	200,02
0000010 Personnel Service					
6001000 SALARIES FULL-TIME	119,747	125,015	75,226	129,252	129,25
6001001 SALARIES PART-TIME	-58	0	0	0	
0000010 Personnel Service Totals	119,689	125,015	75,226	129,252	129,25
0000040 Contractual Expenditures					
6004010 BOOKS AND SUBSCRIPTIONS	423	1,133	165	1,133	53
6004012 OFFICE SUPPLIES	2,275	5,000	891	5,000	3,000
6004021 BLDG MAINTENANCE SUPPLIES	20	150	0	150	15

#### BROOME COUNTY GOVERNMENT REVENUE AND APPROPRIATION SUMMARY BY DEPARTMENT

# FUND: 1010 General Operating DEPT: 26000000 Mental Health

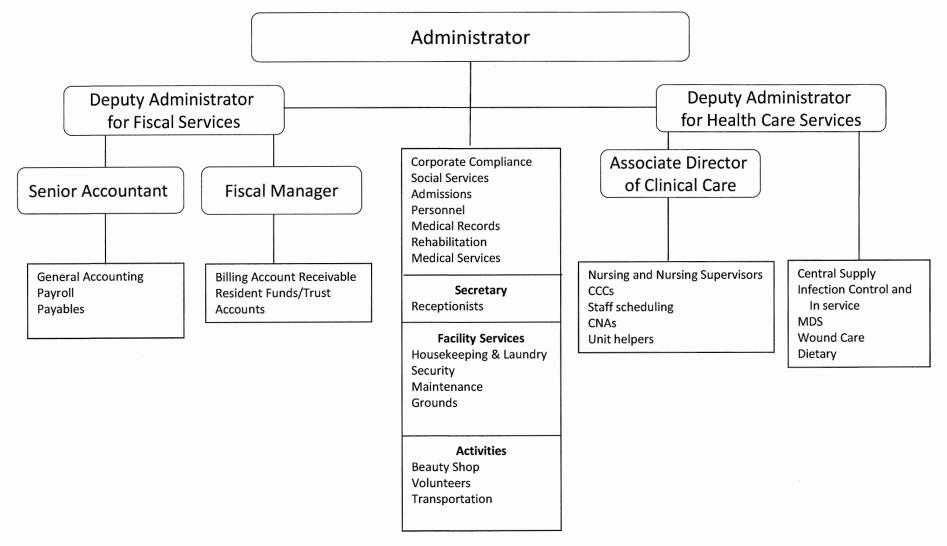
Account	2016 Actuals	2017 Budget	2017 YTD Actuals As of 08/30/17	2018 Budget Requested	2018 Budget Recommended
6004030 FOOD AND BEVERAGES	0	250	0	250	250
6004046 GAS OIL GREASE AND DIESEL FUEL	0	150	0	150	150
6004048 MISC OPERATIONAL SUPPLIES	0	500	0	500	500
6004056 COMPUTER EQUIPMENT (NON CAPITAL	0	3,197	194	3,197	3,197
6004100 POSTAGE AND FREIGHT	0	250	0	250	250
6004105 DUES AND MEMBERSHIPS	6,885	6,950	7,069	7,260	7,260
6004106 GENERAL OFFICE EXPENSES	99	1,000	99	1,000	500
6004115 ELECTRIC CURRENT	483	0	0	0	0
6004137 ADVERTISING AND PROMOTION EXPE	34	150	18	150	150
6004138 OTHER OPERATIONAL EXPENSES	-45	0	0	0	0
6004160 MILEAGE AND PARKING-LOCAL	329	325	0	325	325
6004161 TRAVEL HOTEL AND MEALS	264	750	0	750	750
6004162 EDUCATION AND TRAINING	285	750	0	750	750
6004165 ADVISORY BD/TRUSTEES EXPENSES	1,240	1,080	553	1,080	1,080
6004169 DAY TRIP MEAL REIMBURSEMENT	18	0	0	0	0
6004196 COPYING MACHINE RENTALS	753	2,732	1,569	2,732	2,732
6004573 OTHER FEES FOR SERVICES	24,849	57,094	26,965	72,094	65,094
	37,912	81,461	37,523	96,771	86,671
0000041 Chargeback Expenses					
6004602 INSURANCE PREMIUM CHARGEBACK	5,107	6,366	3,183	4,928	4,928
6004604 DPW SECURITY CHARGEBACKS	42	0	144	228	228
6004605 COUNTY ATTORNEY CHARGEBACKS	21,503	30,625	4,615	30,625	30,625
6004606 TELEPHONE BILLING ACCOUNT	5,535	7,996	5,510	10,500	10,500
6004609 DATA PROCESSING CHARGEBACKS	37,184	55,158	27,579	59,153	59,153
6004610 PERSONNEL SERVICES CHARGEBACKS	3,161	3,136	1,568	3,142	3,142
6004614 OTHER CHARGEBACK EXPENSES	12	60	10	50	50
6004617 DUPLICATING/PRINTING CHARGEBAC	20	0	20	50	50
6004618 OFFICE SUPPLIES CHARGEBACK	551	4,020	261	643	643
6004619 BUILDING SERVICE CHARGEBACK	264	0	53	0	0
6004621 BUILDING AND LAND RENTAL CHARG	50,694	54,061	28,431	55,937	55,937
0000041 Chargeback Expenses Totals	124,073	161,422	71,374	165,256	165,256
0000060 Principal on Indebtedness					
6006008 PRINCIPAL ON CAPITAL LEASE	1,033	0	0	0	0
0000060 Principal on Indebtedness Totals	1,033	0	0	0	0

#### BROOME COUNTY GOVERNMENT REVENUE AND APPROPRIATION SUMMARY BY DEPARTMENT

## FUND: 1010 General Operating DEPT: 26000000 Mental Health

Account	2016 Actuals	2017 Budget	2017 YTD Actuals As of 08/30/17	2018 Budget Requested	2018 Budget Recommended
0000070 Interest on Indebtedness 6007005 INTEREST ON CAPITAL LEASE	599	0	0	0	0
0000070 Interest on Indebtedness Totals	599		0	0	0
0000080 Employee Benefits	26,039	22,228	12,738	23,292	23,292
6008001 STATE RETIREMENT 6008002 SOCIAL SECURITY	8,942	22,228 9,564	5,437	23,292	23,292
6008002 SOCIAL SECORITY 6008004 WORKERS COMPENSATION	33,792	38,561	18,566	41,903	41,903
6008004 WORKERS COMPENSATION 6008006 LIFE INSURANCE	33	45	22	33	33
6008000 HEALTH INSURANCE	9,893	9,390	15,938	25,722	25,722
6008009 RETIREE HEALTH INSURANCE	398,887	417,870	205,402	405,776	405,776
6008010 DISABILITY INSURANCE	78	87	54	88	88
6008013 HEALTH INS - RETIRE INCENTIVE	20,714	0	0	0	0
0000080 Employee Benefits Totals	498,378	497,745	258,157	506,702	506,702
0000090 Transfers					
6009002 TRANSFER TO GRANT FUND	355,089	393,475	158,492	332,935	332,935
0000090 Transfers Totals	355,089	393,475	158,492	332,935	332,935
o Totals for Dept: 26000000	1,136,773	1,259,118	600,772	1,230,916	1,220,816
tal for Dept: 26000000	-829,549	-976,948	-514,791	-945,893	-935,793

# Willow Point Nursing Home



### Willow Point Rehabilitation and Nursing Center

### **Mission Statement**

It is the mission of the Willow Point Rehabilitation and Nursing Center (WPRNC) to serve the elderly and disabled individuals of Broome County that need skilled nursing care and/or short-term rehabilitation. This includes a comprehensive interdisciplinary approach to care planning with emphasis on quality of life, preservation of dignity and independence for the residents. The team at WPRNC is committed to meeting the physical, emotional, social and spiritual needs of the residents.

### Description

Broome County's Willow Point Rehabilitation and Nursing Center has provided skilled nursing care since 1969.

WPRNC is licensed to care for up to 300 residents. The facility is made up of three separate buildings that are connected on at least one level. The *South Building* was built in 1969, which includes three floors, each with single, and double bedrooms. The *North Building* built in 1971, contains two floors with a mix of single and double bedrooms. In 2016 the first floor became home to the new rehabilitation unit composed of 39 single beds. This included a new gym with upgraded equipment to enhance the rehabilitation experience. The newest building; *West Wing* was built in 1988. The *West Wing* is comprised of a 43-bed secure nursing unit for Alzheimer's and dementia care of residents who are also at risk for wandering unsafely. One floor is designated primarily for sub-acute care or short-term rehabilitation services. The rest of the facility provides a variety of skilled nursing care services. Federal and State regulations dictate the standards required to operate a skilled nursing facility. The New York State Department of Health (NYSDOH) is the licensing and lead oversight entity that is responsible for ensuring regulatory compliance. NYSDOH conducts routine, unannounced inspections and complaint investigations. WPRNC is required to meet all standards or pay penalties, fines and potentially disqualification from the Medicare and Medicaid programs (the primary payment sources). As a government-sponsored facility, there are additional requirements that must be met. For example, State Civil Service employment, Broome County purchasing processes and cash-based accounting rules

The Administrator relies on the other Administration and general staff to meet the regulations. The Personnel Coordinator is responsible for employee hiring, corrective actions, and discharges.

The Fiscal Department is divided into four supervised areas: Payroll, Accounts Receivable and Resident Banking, Accounts Payable and Budget, General Ledger Accounting and Cost Reporting. Each area has specifically assigned support staff.

The Administration umbrella also encompasses several other areas of the facility including the Admissions department, Barber and Beauty Services, the Medical Director's office, Health Information Management department, Therapeutic Recreation (Activities) and Volunteers.

### 2018 Objectives

The primary objective for WPRNC is to provide the best possible resident care in a cost-effective manner. Everything that Willow Point does for our nursing home residents must strive to meet this goal.

- Continue to develop and coach the leadership team and focus on attracting and retaining talent that consistently exceed expectations in resident care.
- Decrease re-hospitalization rates by utilizing internal resources and knowledge to provide care prior to hospitalization becoming necessary.
- While it is impossible to eliminate DOH complaints and findings, it is necessary to implement processes to improve documentation and processes.
- Increasing staffing to appropriate levels will provide support in all areas of the skilled nursing facility.

### 2018 Budget Highlights

The 2018 objectives were applied in making budget decisions. Several changes were made to revenues and expenses to reflect a realistic proposed budget.

### <u>Revenue</u>

- Revenue projections reflect a 96% occupancy level. Decreasing the re - hospitalization rate will improve the confidence that the local hospitals have in our abilities to meet the needs of long and short-term residents.
- Medicare rates were based on 2017 historical experience. Medicaid rates were increased to reflect changes in the case mix acuity of the residents.
- July 2017 Medicare, Medicaid, and private pay resident percentages were applied to the 2018 occupancy rate to come up with the revenue amounts.
- All other revenue amounts are based on historical information.

The Intergovernmental Transfer Program (IGT) that benefits County Nursing Homes is under review for 2018 participation. While this may change, the proposed budget reflects the anticipation that the county will be able to match IGT.

### Expenses

- Expenses reflect the continuing challenge of providing quality resident care and services in facility with increasing infrastructure needs.
- There are no proposed layoffs. Every vacant position continues to be evaluated before hiring to seek improving efficiencies and reducing expenses.

Willow Point Nursing Home/Administration & Gener 27010104 27010304 27010504 27010604	ral	2016	As of 7/5/2017 Current	2018	2018
Title of Position	Grade/Unit	Actuals	Authorized	Requested	Recommended
		······			
Full-Time Positions					
Nursing Home Administrator	O Admin	1	1	1	1
Deputy NH Administrator-Fiscal Services	F Admin	1	1	1	1
Personnel Coordinator/Corporate Compliance	20 Admin	0	1	1	1
Personnel Coordinator/Corporate Compliance	19 Admin	1	0	0	0
Personnel Clerk	9 Admin	1	1	1	1
Senior Accountant	18 BAPA	1	1	1	1
Fiscal Manager	17 BAPA	1	1	1	1
Health Information Administrator	14 BAPA	1	1	1	1
Accountant (County)	16 CSEA	2	2	2	2
Admission Coordinator	22 CSEA	0	1	1	1
Admission Coordinator	16 CSEA	1	0	0	0
Senior RPN (RN-Admissions)	22 CSEA	0	1	1	1
Senior RPN (RN-Admissions)	16 CSEA	1	0	0	0
RPN NH - Admissions	21 CSEA	0	1	1	1
RPN NH - Admissions	14 CSEA	1	0	0	0
Secretary	13 CSEA	1	1	1	1
Senior Billing Specialist	13 CSEA	1	1 2	1	1
Health Information Technician Program Assistant	11 CSEA 10 CSEA	2 1	2	2 1	2 1
Senior Account Clerk	9 CSEA	2	2	2	2
Billing Specialist	9 CSEA	2	2	2	2
Account Clerk	7 CSEA	2	2	2	2
Clerk* Total Full-Time Positio	6 CSEA	5 28	5 28	<u>5</u> 28	<u> </u>
Total Full-Time Fositio	715	20	20	20	20
Part-Time Positions					
Account Clerk Typist**	7 CSEA	1	1	0	0
Clerk	6 CSEA	45	<u> </u>	4 4	4
Total Part-Time Positic	0115	5	Э	4	4
Total Positions		33	33	32	32

\* Four positions transferred from Nursing in 2016

\*\*One position abolished in 2018

#### BROOME COUNTY GOVERNMENT REVENUE AND APPROPRIATION SUMMARY BY DEPARTMENT AND DIVISION

#### FUND: 2050 WPNH Operating DEPT: 27000000 Willow Point

DIV: 01 Willow Point-Admin & General

Account	2016 Actuals	2017 Budget	2017 YTD Actuals As of 08/30/17	2018 Budget Requested	2018 Budget Recommended
000000 Willow Point					
0000002 Departmental Income					
5000105 XEROX MACHINE	142	200	792	200	200
5000109 CABLE TV	-25	0	0	0	0
5000125 MEDICARE PART B	571,909	292,500	323,985	390,000	390,000
5000179 CHARGES FOR SERVICES	0	0	2,126,860	0	0
5000210 SNF MEDICARE	3,350,293	4,785,818	2,051,735	5,305,595	5,305,595
5000212 SNF PRIVATE	3,767,951	3,908,801	2,463,649	3,797,011	3,797,011
5000218 SNF NAMI-PATIENT SHARE	2,823,316	3,264,000	1,416,045	3,264,000	3,264,000
5000238 COMMERCIAL INSURANCE	570,573	1,133,916	256,788	1,148,118	1,148,118
5000426 MISCELLANEOUS	115,310	387,077	-182,018	337,077	337,077
5000428 OTHER CHARGES	1,108	0	561	0	0
5000431 MISCELLANEOUS	20,869	0	-17	215,325	215,325
0000002 Departmental Income Totals	11,221,446	13,772,312	8,458,380	14,457,326	14,457,326
0000003 Use of Money					
5000451 INTEREST AND EARNINGS	1,846	1,700	13,882	2,000	2,000
5000470 VENDING MACHINE	2,668	1,800	1,530	1,800	1,800
0000003 Use of Money Totals	4,514	3,500	15,412	3,800	3,800
0000007 Misc Interfund Revenues					
5000530 REFUNDS OF PRIOR YEARS EXPENDI	7	0	0	0	0
5000533 UNCLASSIFIED REVENUES	150	0	0	0	C
5000534 TRANSFER FROM INSURANCE RESERV	56,385	1,041	1,640	0	(
5000545 CREDIT CARD REBATES	1,447	250	525	500	500
5000546 Trust Account Inflows	298	0	0	0	C
5000570 EARNINGS ON TEMPORARY INVESTME	448	0	0	0	0
0000007 Misc Interfund Revenues Totals	58,735	1,291	2,165	500	500
0000009 Federal Aid					
5000949 SNF MEDICAID - FEDERAL	16,325,090	13,876,742	9,019,803	13,873,973	13,873,973
0000009 Federal Aid Totals	16,325,090	13,876,742	9,019,803	13,873,973	13,873,973
Rev Total for Div: 2701	27,609,785	27,653,845	17,495,760	28,335,599	28,335,599

#### BROOME COUNTY GOVERNMENT REVENUE AND APPROPRIATION SUMMARY BY DEPARTMENT AND DIVISION

#### FUND: 2050 WPNH Operating DEPT: 27000000 Willow Point DIV: 01 Willow Point-Admin & General

2017 2018 2018 2016 2017 YTD Actuals Budget Budget Account Actuals Budget As of 08/30/17 Requested Recommended 0000010 Personnel Service 914,965 1,240,813 6001000 SALARIES FULL-TIME 656,344 1,264,392 1,264,392 6001001 SALARIES PART-TIME 52,576 64,341 33,783 53,864 53,864 6001002 SALARIES TEMPORARY 1,134 0 0 0 0 6001003 SALARIES OVERTIME 15,739 48,787 36,609 48,093 48,093 6001012 HOLIDAY OVERTIME PAY 691 2,390 325 3,156 3,156 1,356,331 0000010 Personnel Service Totals 985,105 727,061 1,369,505 1,369,505 0000020 Equipment and Capital Outlay 6002400 OFFICE MACHINES 0 400 0 0 0 6002401 OFFICE FURNITURE 0 1,137 0 1,379 1,379 0 600 0 6002703 OTHER INSTITUTIONAL EQUIPMENT 600 600 6002709 OTHER OPERATIONAL EQUIPMENT 0 758 0 0 0 0000020 Equipment and Capital Outlay Totals 0 2,895 0 1,979 1,979 0000040 Contractual Expenditures 6004010 BOOKS AND SUBSCRIPTIONS 540 620 475 680 680 6004012 OFFICE SUPPLIES 8,768 10,665 3,209 9,915 9,915 6004030 FOOD AND BEVERAGES 196 250 77 350 350 6004048 MISC OPERATIONAL SUPPLIES 2,311 2,250 795 2,040 2,040 6004053 RECREATIONAL AND ACTIVITY SUPP 1,311 3,100 796 2,800 2,800 6004055 COMPUTER SOFTWARE AND SUPPLIES 38 0 0 0 0 91 150 39 150 150 6004100 POSTAGE AND FREIGHT 6004101 TELEPHONE 31 0 0 0 0 6004105 DUES AND MEMBERSHIPS 21,747 32,965 21,670 26,730 26,730 58,832 1,200 8,355 1,500 1,500 6004106 GENERAL OFFICE EXPENSES 9,257 2,400 2,332 2,000 2,000 6004126 RECREATIONAL AND ACTIVITY EXPE 6004137 ADVERTISING AND PROMOTION EXPE 15,266 10,000 4,500 13,450 13,450 210 0 0 6004139 Trust Account Outflows 0 0 6004160 MILEAGE AND PARKING-LOCAL 3,478 4,025 1,349 4,000 4,000 6004161 TRAVEL HOTEL AND MEALS 2,573 5,050 2,108 4,750 2,750 6004162 EDUCATION AND TRAINING 2,232 8,700 3,350 5,798 5,798 150 360 353 800 800 6004168 OTHER PERSONNEL EXPENSES 9,153 9,339 8,335 8,064 8,064 6004196 COPYING MACHINE RENTALS 6004200 PROPERTY LOSS 4,875 125 125 0 0

#### BROOME COUNTY GOVERNMENT REVENUE AND APPROPRIATION SUMMARY BY DEPARTMENT AND DIVISION

#### FUND: 2050 WPNH Operating DEPT: 27000000 Willow Point

DIV: 01 Willow Point-Admin & General

Account	2016 Actuals	2017 Budget	2017 YTD Actuals As of 08/30/17	2018 Budget Requested	2018 Budget Recommended
6004203 INSURANCE CLAIMS	51,510	916	1,515	0	0
6004256 SERVICES	2,881	0	1,137	0	0
6004411 PHYSICIAN SERVICES	41,777	70,000	21,667	65,000	65,000
6004500 ACCTG AND COST ALLOCATION SERV	1,500	3,000	1,500	3,000	3,000
6004504 OTHER FINANCIAL SERVICES	70,695	100,800	31,279	85,800	80,000
6004537 INVESTIGATIONS EXPENSES	9,543	11,016	4,668	9,660	9,660
6004573 OTHER FEES FOR SERVICES	19,181	31,000	10,582	31,000	31,000
6004580 BAD DEBT EXPENSE	1,247,515	. 0	0	0	C
6004592 STATE REVENUE REFUND	1,392,696	1,397,072	838,156	1,569,998	1,569,998
6004594 LOSS ON DISPOSITION OF ASSETS	130	0	0	0	C
0000040 Contractual Expenditures Totals	2,978,487	1,705,003	968,372	1,847,485	1,839,685
000041 Chargeback Expenses					
6004601 INDIRECT COSTS	613,818	590,606	0	583,173	583,173
6004602 INSURANCE PREMIUM CHARGEBACK	152,129	158,618	0	166,107	166,10
6004606 TELEPHONE BILLING ACCOUNT	37,922	58,888	22,709	43,542	43,542
6004609 DATA PROCESSING CHARGEBACKS	363,335	539,983	266,314	582,105	582,10
6004610 PERSONNEL SERVICES CHARGEBACKS	31,559	32,734	11,500	0	
6004614 OTHER CHARGEBACK EXPENSES	27,151	38,242	14,449	27,703	27,703
6004617 DUPLICATING/PRINTING CHARGEBAC	7,442	11,633	5,201	9,896	9,89
6004618 OFFICE SUPPLIES CHARGEBACK	7,919	9,179	4,368	9,343	9,343
0000041 Chargeback Expenses Totals	1,241,275	1,439,883	324,541	1,421,869	1,421,869
0000042 Depreciation					
6004801 DEPRECIATION - BUILDINGS	51,799	0	0	0	(
6004802 DEPRECIATION - BLDG IMPROVEMEN	336,548	0	0	0	
6004803 DEPRECIATION - IMPROV O/T BLDG	5,925	0	0	0	
6004804 DEPRECIATION - MOTOR VEHICLES	14,850	0	0	0	(
6004805 DEPRECIATION - MACHINERY & EQU	170,202	0	0	0	
0000042 Depreciation Totals	579,324	0	0	0	(
0000080 Employee Benefits	10 503	106 001	117 525	217 500	217,59
6008001 STATE RETIREMENT	-19,503	196,881	117,535 50,079	217,599 104,769	104,76
6008002 SOCIAL SECURITY	70,599	104,990	50,079	104,769	104,78
6008004 WORKERS COMPENSATION	11,274	10,168 450	288	450	45
6008006 LIFE INSURANCE 6008007 HEALTH INSURANCE	429 306,004	450 327,101	288 185,597	450 321,137	321,13

#### BROOME COUNTY GOVERNMENT REVENUE AND APPROPRIATION SUMMARY BY DEPARTMENT AND DIVISION

#### FUND: 2050 WPNH Operating DEPT: 27000000 Willow Point DIV: 01 Willow Point-Admin & General

Account	2016 Actuals	2017 Budget	2017 YTD Actuals As of 08/30/17	2018 Budget Requested	2018 Budget Recommended
6008008 OPEB - HEALTH INSURANCE	957,900	0	0	0	0 169,775
6008009 RETIREE HEALTH INSURANCE 6008010 DISABILITY INSURANCE	149,349 1,682	154,113 2,001	76,471 1,170	169,775 2,024	2,024
6008010 DISABILITI INSURANCE 6008011 UNEMPLOYMENT INSURANCE	1,002	5,995	3,927	2,024	2,024
6008013 HEALTH INS - RETIRE INCENTIVE	-76	0	0	0	0
6008015 PENSION EXPENSE	226,091	0	0	0	0
0000080 Employee Benefits Totals	1,703,749	801,699	435,067	826,208	826,208
Exp Total for Div: 2701	7,487,940	5,305,811	2,455,041	5,467,046	5,459,246
Total for Div: 27000000	20,121,845	22,348,034	15,040,719	22,868,553	22,876,353

### Willow Point Rehabilitation & Nursing Center

### Nursing

It is the mission of the nursing department to provide the highest quality nursing care for residents while recognizing that resident(s) and family are an integral component to the plan of care. We strive for a comprehensive interdisciplinary approach with emphasis on quality of care and quality of life, while assuring preservation of dignity, and independence for all residents.

### **Description**

The Nursing Department is supervised by the Deputy Administrator for Health Care Services (DAHCS), who also serves as the Director of Nursing, a position required by NYSDOH. The DAHCS has oversight of areas where Nursing and other departments intertwine, specifically Minimum Data Set (MDS reporting), Staff Development and In-service Training, Infection Control, Wound Care, and Central Supply. The DAHCS shares Administrative On-Call duties with the Administrator.

Day-to-day supervision of the Nursing Department is handled by the Associate Director of Clinical Care (ADON). A primary duty of the ADON is the responsibility for all resident investigation(s) including follow-up and the mandated NYS Department of Health reporting for all reportable resident incidents/accidents. The ADON reviews & investigates all resident incidents and/or accidents to determine if an incident is reportable. Another primary responsibility for the ADON is the supervision of two staffing positions. These duties include but are not limited to scheduled time for nurses, CNAs, unit helpers, maintaining rotation schedules, approval of valid reasons for time off, participation in interviews, and review of nursing applicants. Evaluations and engagement in personnel issues of all nursing staff is another area the ADON has responsibility. At least one Registered Nurse is working in the facility 8-hours every day and is also available on-call the remaining time. Each nursing unit also has a manager with 24-hour responsibility; the Clinical Care Coordinators (CCC).

The Nursing Units, under the guidance of the Deputy Administrator for Health Services, provides leadership in resident care supervised by Clinical Care Coordinators. There are seven skilled nursing units in the facility. The Alzheimer's Dementia Unit is a secure unit. Another unit is designated to meet the needs of residents who are considered subacute. The professional nursing staff, in conjunction with the attending physician, nurse practitioner, family, and all disciplines implements plans of care for each resident. Staff duties include administering medications, treatments, maintaining infection control, monitoring, and documentation relating to the care of residents, and as mandated by State and Federal Regulations.

The Nursing Department employs RNs, LPNs, CNAs and Unit Aides. RNs and LPNs complete assessments and identify signs and symptoms of illness that may affect a resident's overall health. Medication administration and treatments are completed routinely and as needed. Care is designed to restore and maintain resident abilities and functions for quality of care and ultimately, their quality of life. Certified Nursing Assistants maintain daily records which provide the nurse with necessary information about the progress of the residents. Unit Aides support the objectives of the department in providing basic services for residents. The work involves performing a variety of helper tasks to assist the nursing staff. The Staff Development Department is responsible for the orientation and continued education program for all employees. Various community resources and consultants are used for presentation of programs.

The Alzheimer's Dementia Unit provides specialized care to those residents with dementia who are experiencing memory loss, impairment of functional abilities, and loss of other cognitive skills. The goal is to maintain each resident at his or her highest practicable level of functioning for the longest period possible.

The Infection Control Department monitors all departments for infection control compliance. The department provides an ongoing employee health program, administers resident and staff flu vaccine, administers resident pneumococcal vaccine, and administers residents, staff, and volunteer Mantoux testing program. The department also reviews the Occupational Exposure Control Program and monitors compliance, oversees the administration of Hepatitis B vaccination program, and assists the employee in education regarding Infection Control issues, while maintaining documentation compliance.

The Sub-Acute Rehabilitation Unit is intended to address residents acutely impacted by a clinical event. Whether the need for services is for extensive nursing services or for rehabilitation services provided by physical, occupational, or speech language clinical staff, comprehensive care to ensure a positive outcome is provided to all participants. It is our express ambition to manage this unit in accordance with these guidelines to ensure that every resident of the Subacute Unit receives full attention and support throughout his or her recovery period.

The budget includes nursing positions necessary to meet the care needs of the residents as required by regulation. The amount of nursing staff scheduled to work on any given day is set by a historical standard that considers the care needs of each resident and the reimbursement/payment expected for the type of care.

### 2018 Objectives

- Maintain a successful Nurse aide 100-hour training program.
- > Raise case mix index by 0.1 0.3 range.
- Improve the quality measures.
- Strive for a deficiency free survey.
- Advance the interact program to reduce the amount of emergency room transfers.
- Reduce the number of re-hospitalizations.

Willow Point Nursing Home/Nursing 27060104 27060204 2	7060304		As of 7/5/2017		
		2016	Current	2018	2018
<u>Title of Position</u>	<u>Grade/Unit</u>	<u>Actuals</u>	<u>Authorized</u>	<u>Requested</u>	<u>Recommended</u>
Full-Time Positions					
Deputy NH Administrator-for Health Services	J Admin	1	1	1	1
MDS Coordinator	23 BAPA	1	1	1	1
Associate Director of Clinical Care	25 BAPA	1	1	1	1
Clinical Care Coordinator II / I	23 BAPA	7	7	7	7
Supervising Nurse II / I	21/22 BAPA	6	6	6	6
Infection Control Nurse	22 CSEA	0	1	1	1
Charge Nurse RPN/Sr LPN	22/16 CSEA 🔪	10	10	10	10
Senior LPN	16 CSEA ∫	18	18	18	18
Registered Professional Nurse	21 CSEA				
RPN (WPNH)/LPN	21/15 CSEA	27	27	27	27
Licensed Practical Nurse	15 CSEA 丿				
Program Assistant	10 CSEA	1	1	1	1
Stores Clerk	10 CSEA	1	1	1	1
Keyboard Specialist	8 CSEA	1	1	1	1
Senior Clerk	8 CSEA	1	1	1	1
Certified Nursing Assistant/Nursing Assistant Trainee*	6 CSEA	127	127	127	127
Clerk	6 CSEA	1	1	1	1
Total Full-Time Position	s –	193	194	194	194
Part-Time Positions					
Supervising Nurse I / II	22/21 BAPA	5	3	3	3
Registered Professional Nurse(NH)	21 CSEA	5	1	0	U
RPN (WPNH)/LPN **	21/15 CSEA	33	33	33	33
Licensed Practical Nurse	14 CSEA	00		00	
Unit Aide	7 CSEA	7	7	7	7
Certified Nursing Assistant/Nursing Assistant Trainee***	6 CSEA	41	41	41	41
Total Part-Time Position	-	86	84	84	84
Total Positions	=	279	278	278	278

\* Four positions unfunded since 2015, three additional positions unfunded in 2017, six additional unfunded in 2018

\*\* Three positions unfunded in 2018

\*\*\*Four positions unfunded since 2015, four additional positions unfunded in 2017

#### BROOME COUNTY GOVERNMENT REVENUE AND APPROPRIATION SUMMARY BY DEPARTMENT AND DIVISION

### FUND: 2050 WPNH Operating DEPT: 27000000 Willow Point

DIV: 06 Willow Point-Nursing

Account	2016 Actuals	2017 Budget	2017 YTD Actuals As of 08/30/17	2018 Budget Requested	2018 Budget Recommended
0000002 Departmental Income 5000428 OTHER CHARGES	432	0	570	0	0
0000002 Departmental Income Totals	432	0	570	0	0
0000007 Misc Interfund Revenues 5000530 REFUNDS OF PRIOR YEARS EXPENDI	3,415	0	995	0	0
0000007 Misc Interfund Revenues Totals	3,415	0	995	0	0
0000008 State Aid 5000808 OTHER STATE AID	3,360	2,600	0	2,600	2,600
0000008 State Aid Totals	3,360	2,600	0	2,600	2,600
Nev Total for Div: 2706	7,207	2,600	1,565	2,600	2,600
0000010 Personnel Service					
6001000 SALARIES FULL-TIME	5,927,871	7,066,734	2,987,505	6,947,393	6,947,393
6001001 SALARIES PART-TIME	827,557	1,392,040	569,517	1,331,962	1,331,962
6001002 SALARIES TEMPORARY	630,686	443,554	525,400	609,169	609,169
6001003 SALARIES OVERTIME	1,171,222	168,250	779,382	13,907	13,907
6001004 SALARIES SHIFT DIFFERENTIAL	0	36,400	0	33,200	33,200
6001008 STAND-BY PAY	14,565	20,280	7,883	12,240 44,150	12,240 44,150
6001009 OTHER PERSONNEL SERVICES 6001012 HOLIDAY OVERTIME PAY	32,081 66,482	48,150 80,360	26,615 28,701	74,399	74,399
6001012 HOLLDAT OVERTIME FAT	29,000	29,500	11,500	105,000	105,000
0000010 Personnel Service Totals	8,699,464	9,285,268	4,936,503	9,171,420	9,171,420
0000020 Equipment and Capital Outlay					1 5 65
6002401 OFFICE FURNITURE	0	756	1,348	1,767	1,767
6002505 HOSPITAL MEDICAL AND LAB EQUIP	0	112,085 500	43,276 0	53,839 0	53,839 0
6002703 OTHER INSTITUTIONAL EQUIPMENT 6002704 PHOTOGRAPHIC EQUIPMENT	0	0	0	300	300

#### BROOME COUNTY GOVERNMENT REVENUE AND APPROPRIATION SUMMARY BY DEPARTMENT AND DIVISION

### FUND: 2050 WPNH Operating

DEPT: 27000000 Willow Point

DIV: 06 Willow Point-Nursing

32 39 31 19 0 70 3. 54 35	580 7,900 1,600 5,980 0 36,095 225	44,624 322 1,987 275 1,776 147 116,082	55,906 810 4,100 1,650 5,650 0	55,906 810 4,100 1,650
39 31 19 0 70 3. 54 35	7,900 1,600 5,980 0 36,095	1,987 275 1,776 147 116,082	4,100 1,650 5,650	4,100 1,650
39 31 19 0 70 3. 54 35	7,900 1,600 5,980 0 36,095	1,987 275 1,776 147 116,082	4,100 1,650 5,650	4,100 1,650
31 19 0 70 3. 54 35	1,600 5,980 0 36,095	275 1,776 147 116,082	1,650 5,650	1,650
19 0 70 3. 54 35	5,980 0 36,095	1,776 147 116,082	5,650	
0 70 3. 54 35	0 36,095	147 116,082	,	5 650
70 3. 54 35	36,095	116,082	. 0	5,650
54 35		,		. 0
54 35		,	283,131	278,131
		316	475	475
	1,000	643	1,000	1,000
0	2,000	30	3,500	3,500
LO	200	0	200	200
0	500	616	500	500
55 5	5,000	1,455	3,000	3,000
30	3,500	3,398	9,500	9,500
	17,880	14,840	28,355	28,355
	14,575	7,793	14,931	14,931
0	0	4,500	14,931	14,931
0	0	4,500	2,700	2,700
-	18,197	309,854	100,000	100,000
75	10,197	115	100,000	100,000
55	0	0	0	0
28 5	15,232	464,149	459,502	454,502
15	18,600	600	0	0
15	18,600	600	0	0
15				
38	0	0	0	
				1,261,66
	38 38 92 1,2	38 0	38 0 0	38 0 0 0

#### BROOME COUNTY GOVERNMENT REVENUE AND APPROPRIATION SUMMARY BY DEPARTMENT AND DIVISION

#### FUND: 2050 WPNH Operating DEPT: 27000000 Willow Point DIV: 06 Willow Point-Nursing

Account	2016 Actuals	2017 Budget	2017 YTD Actuals As of 08/30/17	2018 Budget Requested	2018 Budget Recommended
6008002 SOCIAL SECURITY	630,903	710,326	352,627	693,575	693,575
6008004 WORKERS COMPENSATION	475,940	463,348	0	441,369	441,369
6008006 LIFE INSURANCE	2,828	3,840	1,815	3,645	3,645
6008007 HEALTH INSURANCE	1,440,548	1,837,452	839,420	1,847,645	1,847,645
6008009 RETIREE HEALTH INSURANCE	1,294,343	1,336,316	677,814	1,337,158	1,337,158
6008010 DISABILITY INSURANCE	11,522	20,619	7,501	19,800	19,800
6008011 UNEMPLOYMENT INSURANCE	15,853	19,097	7,304	15,853	15,853
6008012 EMPLOYEE TUITION REIMBURSEMENT	0	70,000	0	40,000	40,000
6008013 HEALTH INS - RETIRE INCENTIVE	6,698	0	0	0	0
6008015 PENSION EXPENSE	1,725,742	0	0	0	0
0000080 Employee Benefits Totals	5,571,985	5,757,732	2,586,896	5,660,712	5,660,712
> Total for Div: 2706	15,300,880	15,690,173	8,032,772	15,347,540	15,342,540
tal for Div: 27000000	-15,293,673	-15,687,573	-8,031,207	-15,344,940	-15,339,940

### Willow Point Rehabilitation & Nursing Center

### Dietary

The Dietary Division provides food service that meets the daily nutritional needs of residents and ensures that special dietary needs are recognized. The goal is to work with the food service vendor to ensure the food is served in a manner that is nutritious, appetizing, visually pleasing, and of sufficient variety to ensure resident satisfaction and maintain acceptable parameters of nutritional status. Consideration is given to food habits, preferences, ethnic groups, activities and holidays. Food and beverage services are contracted with a third-party vendor.

### **2018 Budget Highlights**

Food Services Director was transferred from Central Kitchen to this department. Position was completely paid for through a chargeback in 2017.

Willow Point Nursing Home/Dieta	ary 27050104		As of 7/5/2017		
		2016	Current	2018	2018
Title of Position	<u>Grade/Unit</u>	<u>Actuals</u>	<u>Authorized</u>	<u>Requested</u>	<u>Recommended</u>
Full-Time Positions					
Food Service Director*	20 BAPA	0	0	1	1
Food Service Manager	14 BAPA	0	0	0	0
Dietetic Technician	11 CSEA	0	0	0	0
Assistant Food Service Manager	10 CSEA	0	0	0	0
Stores Clerk	10 CSEA	0	0	0	0
Senior Food Service Helper	9 CSEA	0	0	0	0
Food Service Helper	5 CSEA	0	0	0	0
Total Full-Time Position	S	0	0	1	1
Part-Time Positions					
Food Service Helper	5 CSEA	0	0	0	0
Total Part-Time Position	S	0	0	0	0
Total Positions		0	0	1	1

\* One position transferred from Central Kitchen 02010001 in 2018

#### BROOME COUNTY GOVERNMENT REVENUE AND APPROPRIATION SUMMARY BY DEPARTMENT AND DIVISION

#### FUND: 2050 WPNH Operating DEPT: 27000000 Willow Point

DIV: 05 Willow Point-Dietary

Account	2016 Actuals	2017 Budget	2017 YTD Actuals As of 08/30/17	2018 Budget Requested	2018 Budget Recommended
0000002 Departmental Income					
5000427 CAFETERIA FEES	1,918	500	420	300	300
5000428 OTHER CHARGES	19,507	0	0	0	(
0000002 Departmental Income Totals	21,425	500	420	300	300
0000007 Misc Interfund Revenues					
5000530 REFUNDS OF PRIOR YEARS EXPENDI	79	0	0	0	
0000007 Misc Interfund Revenues Totals	79	0	0	0	(
v Total for Div: 2705	21,504	500	420	300	300
0000010 Personnel Service 6001000 SALARIES FULL-TIME 6001001 SALARIES PART-TIME 6001002 SALARIES TEMPORARY 6001003 SALARIES OVERTIME 6001009 OTHER PERSONNEL SERVICES 6001012 HOLIDAY OVERTIME PAY	200,121 60,820 14,565 65,078 3,958 1,673	0 0 0 0 0	0 0 0 0 0	71,674 0 0 300 0	71,67
0000010 Personnel Service Totals	346,215	0	0	71,974	71,97
0000020 Equipment and Capital Outlay					
6002700 KITCHEN AND DINING ROOM EQUIPM	0	12,600	577	8,750	8,75
0000020 Equipment and Capital Outlay Totals	0	12,600	577	8,750	8,75
0000040 Contractual Expenditures					
6004030 FOOD AND BEVERAGES	4,054	0	-699	0	
6004031 KITCHEN AND DINING ROOM SUPPLI	3,009	0	0	0	
6004054 SAFETY SUPPLIES	539	0	0	0	
6004106 GENERAL OFFICE EXPENSES	265	0	0	0	
6004106 GENERAL OFFICE EXTENSES					
6004106 GENERAL OFFICE EXFENSES 6004196 COPYING MACHINE RENTALS	3,168	0	0	0	

#### BROOME COUNTY GOVERNMENT REVENUE AND APPROPRIATION SUMMARY BY DEPARTMENT AND DIVISION

### FUND: 2050 WPNH Operating

DEPT: 27000000 Willow Point

DIV: 05 Willow Point-Dietary

Account	2016 Actuals	2017 Budget	2017 YTD Actuals As of 08/30/17	2018 Budget Requested	2018 Budget Recommended
0000040 Contractual Expenditures Totals	11,267	0	-699	0	0
0000041 Chargeback Expenses					
6004609 DATA PROCESSING CHARGEBACKS	952	950	0	0	0
6004614 OTHER CHARGEBACK EXPENSES	16,150	0	0	0	0
6004625 FOOD SERVICE CHARGEBACKS	2,455,347	2,670,960	1,405,051	2,733,631	2,733,631
0000041 Chargeback Expenses Totals	2,472,449	2,671,910	1,405,051	2,733,631	2,733,631
0000080 Employee Benefits					
6008001 STATE RETIREMENT	-94,052	0	0	12,916	12,916
6008002 SOCIAL SECURITY	24,976	0	0	5,483	5,483
6008004 WORKERS COMPENSATION	17,302	16,080	0	16,045	16,045
6008006 LIFE INSURANCE	118	0	0	15	15
6008007 HEALTH INSURANCE	69,738	0	0	0	0
6008009 RETIREE HEALTH INSURANCE	109,592	126,170	61,109	117,413	117,413
6008010 DISABILITY INSURANCE	612	0	0	0	0
6008011 UNEMPLOYMENT INSURANCE	18,780	3,000	1	0	0
6008015 PENSION EXPENSE	215,123	0	0	0	0
0000080 Employee Benefits Totals	362,189	145,250	61,110	151,872	151,872
o Total for Div: 2705	3,192,120	2,829,760	1,466,039	2,966,227	2,966,227
al for Div: 27000000	-3,170,616	-2,829,260	-1,465,619	-2,965,927	-2,965,927

### Willow Point Rehabilitation & Nursing Center

### **Cleanliness & Safety**

The Department of Public Works (DPW) has oversight of the Maintenance, Housekeeping and Laundry Departments at WPR&NC through a Full-Time DPW employee, the Facility Manager. The Maintenance Mechanics, under the Facility Manager's direction, are responsible for providing general and preventive maintenance for the physical plant, equipment, and grounds. The Maintenance staff is also responsible for upkeep of the facility-owned equipment including but not limited to beds, lifts, and wheelchairs.

The Housekeeping Supervisor and Assistant Housekeeping Supervisor oversee the Housekeeping Department and are charged with providing a safe and sanitary environment. The Housekeeping Department duties include all basic cleaning functions and custodial work provided by the Custodial Workers.

The Housekeeping Supervisor and Assistant Housekeeping Supervisor also oversee the laundry and Laundry Workers. They are responsible for laundering residents' personal clothing, facility curtains and draperies, and miscellaneous resident care items. Laundry also manages the contracted linen supply service.

# Willow Point Nursing Home/Cleanliness & Safety 27030204 27030304 27030404

			As of 7/5/2017		
		2016	Current	2018	2018
Title of Position	Grade/Unit	Actuals	<u>Authorized</u>	Requested	Recommended
Full-Time Positions					
Housekeeping Supervisor	14 BAPA	1	1	1	1
Assistant Housekeeping Supervisor	11 CSEA	1	1	1	1
Maintenance Mechanic	10 CSEA	4	4	4	4
Custodial Worker	6 CSEA	24	24	24	24
Laundry Worker	6 CSEA	5	5	5	5
Total Full-Time Position	s	35	35	35	35
Part-Time Positions					
Maintenance Mechanic	10 CSEA	1	0	0	0
Account Clerk	7 CSEA	1	1	1	1
Maintenance Worker	7 CSEA	0	1	1	1
Custodial Worker	6 CSEA	6	6	6	6
Laundry Worker	6 CSEA	1	1	1	1
Total Part-Time Position	s	9	9	9	9
	-				
Total Positions	-	44	44	44	44

#### BROOME COUNTY GOVERNMENT REVENUE AND APPROPRIATION SUMMARY BY DEPARTMENT AND DIVISION

### FUND: 2050 WPNH Operating

DEPT: 27000000 Willow Point

DIV: 03 Willow Point-Cleanliness/Safety

Account A	2016 Actuals	2017 Budget	2017 YTD Actuals As of 08/30/17	2018 Budget Requested	2018 Budget Recommended
0000006 Sale of Prop and Comp for Loss 5000510 SALE OF SCRAP & EXCESS MATERIA	0	500	38	50	50
0000006 Sale of Prop and Comp for Loss Totals	0	500	38	50	50
0000007 Misc Interfund Revenues 5000531 GIFTS AND DONATIONS	5	0	0	0	0
0000007 Misc Interfund Revenues Totals	5	0	0	0	0
7 Total for Div: 2703	5	500	38	50	50

000010 Personnel Service	1 005 001	1 1 2 0 0 7 0	540 244	1 1 4 0 4 0 0	1 1 4 0 4 0 0
6001000 SALARIES FULL-TIME	1,095,081	1,130,870	542,344	1,148,422	1,148,422
6001001 SALARIES PART-TIME	113,910	107,110	73,134	107,512	107,512
6001002 SALARIES TEMPORARY	2,915	0	0	0	0
6001003 SALARIES OVERTIME	26,384	30,988	12,613	17,847	17,847
6001008 STAND-BY PAY	7,300	7,280	4,480	7,308	7,308
6001009 OTHER PERSONNEL SERVICES	6,042	7,300	6,133	7,400	7,400
6001012 HOLIDAY OVERTIME PAY	9,926	10,728	4,419	10,976	10,976
000010 Personnel Service Totals	1,261,558	1,294,276	643,123	1,299,465	1,299,465
000020 Equipment and Capital Outlay					
000020 Equipment and Capital Outlay 6002600 MAINTENANCE EQUIPMENT	0	10,000	8,175	17,000	10,000
	0 0	10,000 150	8,175 0	17,000 0	
6002600 MAINTENANCE EQUIPMENT	0 0 0				0
6002600 MAINTENANCE EQUIPMENT 6002603 DPW BUILDING AND GROUNDS EQUIP	0 0 0	150		0	0 6,000
6002600 MAINTENANCE EQUIPMENT 6002603 DPW BUILDING AND GROUNDS EQUIP 6002604 BUILDING AND GROUNDS EQUIPMENT	0 0 0 0	150 0	0	06,000	0 6,000 13,000
6002600 MAINTENANCE EQUIPMENT 6002603 DPW BUILDING AND GROUNDS EQUIP 6002604 BUILDING AND GROUNDS EQUIPMENT 6002700 KITCHEN AND DINING ROOM EQUIPM	0 0 0 0 0	150 0 13,000	0 0 5,075	0 6,000 17,700	0 6,000 13,000 0
6002600 MAINTENANCE EQUIPMENT 6002603 DPW BUILDING AND GROUNDS EQUIP 6002604 BUILDING AND GROUNDS EQUIPMENT 6002700 KITCHEN AND DINING ROOM EQUIPM 6002701 LAUNDRY AND CLEANING EQUIPMENT	0 0 0 0 0 0	150 0 13,000 1,595	0 0 5,075 344	0 6,000 17,700 0	6,000 13,000 500
6002600 MAINTENANCE EQUIPMENT 6002603 DPW BUILDING AND GROUNDS EQUIP 6002604 BUILDING AND GROUNDS EQUIPMENT 6002700 KITCHEN AND DINING ROOM EQUIPMENT 6002701 LAUNDRY AND CLEANING EQUIPMENT 6002703 OTHER INSTITUTIONAL EQUIPMENT	0 0 0 0 0 0 0 0	150 0 13,000 1,595 300	0 0 5,075 344 0	0 6,000 17,700 0 500	10,000 0 6,000 13,000 0 500 500 0

#### BROOME COUNTY GOVERNMENT REVENUE AND APPROPRIATION SUMMARY BY DEPARTMENT AND DIVISION

### FUND: 2050 WPNH Operating

DEPT: 27000000 Willow Point

DIV: 03 Willow Point-Cleanliness/Safety

Account	2016 Actuals	2017 Budget	2017 YTD Actuals As of 08/30/17	2018 Budget Requested	2018 Budget Recommended
0000040 Contractual Expenditures					
6004010 BOOKS AND SUBSCRIPTIONS	245	0	303	0	0
6004012 OFFICE SUPPLIES	234	300	158	300	300
6004021 BLDG MAINTENANCE SUPPLIES	38,029	67,500	30,485	68,500	64,000
6004022 FUEL AND HEATING SUPPLIES	100,894	120,000	52,426	120,000	120,000
6004023 BLDG AND GROUNDS SUPPLIES	56,175	63,500	37,734	63,000	58,000
6004032 HSLD LAUNDRY & CLEANING SUPPLI	35,733	47,200	19,410	47,200	45,200
6004048 MISC OPERATIONAL SUPPLIES	8,893	12,023	5,951	11,150	11,150
6004054 SAFETY SUPPLIES	918	2,160	635	2,160	2,160
6004061 ENVIRONMENTAL HEALTH SUPPLIES	177,544	209,000	104,744	209,000	199,000
6004062 MEDICAL LAB & CLINIC SUPPLIES	4,097	9,000	4,880	9,000	9,000
6004112 BLDG GROUNDS AND EQUIP REPAIR	60,254	62,250	43,544	76,750	74,750
6004113 WATER AND SEWAGE CHARGES	79,379	85,000	56,747	85,000	85,000
6004115 ELECTRIC CURRENT	183,921	210,000	103,819	200,000	200,000
6004116 TAXES	3,544	4,100	3,538	4,100	4,100
6004110 TAXES 6004117 BUILDING AND GROUNDS EXPENSES	89,457	150,200	64,381	141,280	141,280
6004117 BUILDING AND GROUNDS EXPENSES 6004121 LAUNDRY AND DRY CLEANING EXPEN	268,216	-	161,664	300,000	-
6004121 LAUNDRY AND DRY CLEANING EXPEN 6004138 OTHER OPERATIONAL EXPENSES	•	300,000 1,800			295,000
	3,114	•	1,983	1,800	1,800
6004191 OUTSIDE RENTALS-MACHINERY	1,232	600	458	600	600
6004196 COPYING MACHINE RENTALS	1,176	1,176	784	1,176	1,176
6004594 LOSS ON DISPOSITION OF ASSETS	4,041	0	0	0	0
0000040 Contractual Expenditures Totals	1,117,096	1,345,809	693,644	1,341,016	1,312,516
0000041 Chargeback Expenses					
6004614 OTHER CHARGEBACK EXPENSES	1,220	2,000	0	2,000	2,000
6004615 GASOLINE CHARGEBACK	0	3,613	494	112	112
6004616 FLEET SERVICE CHARGEBACK	6,299	9,469	6,608	6,750	6,750
6004619 BUILDING SERVICE CHARGEBACK	76,671	129,000	3,663	135,000	135,000
0000041 Chargeback Expenses Totals	84,190	144,082	10,765	143,862	143,862
0000080 Employee Benefits					
6008001 STATE RETIREMENT	24,011	205,883	111,109	203,622	203,622
6008002 SOCIAL SECURITY	89,140	99,379	44,670	99,406	99,406
6008004 WORKERS COMPENSATION	12,872	16,056	. 0	11,937	11,937
6008006 LIFE INSURANCE	552	590	378	600	600
6008007 HEALTH INSURANCE	326,780	334,856	195,498	340,562	340,562
6008009 RETIREE HEALTH INSURANCE	143,072	149,616	70,102	134,600	134,600
6008010 DISABILITY INSURANCE	2,750	3,393	1,848	3,432	3,432

#### BROOME COUNTY GOVERNMENT REVENUE AND APPROPRIATION SUMMARY BY DEPARTMENT AND DIVISION

### FUND: 2050 WPNH Operating

DEPT: 27000000 Willow Point DIV: 03 Willow Point-Cleanliness/Safety

Account	2016 Actuals	2017 Budget	2017 YTD Actuals As of 08/30/17	2018 Budget Requested	2018 Budget Recommended
6008015 PENSION EXPENSE	233,439	0	0	0	0
0000080 Employee Benefits Totals	836,916	809,873	423,313	798,460	798,460
Exp Total for Div: 2703	3,299,760	3,646,038	1,784,916	3,624,503	3,584,303
Total for Div: 27000000	-3,299,755	-3,645,538	-1,784,878	-3,624,453	-3,584,253

### Willow Point Rehabilitation & Nursing Center

### **Social Programs**

The Social Work team is led by the Director of Nursing Home Social Services. This position was reinstated in 2017 to assist in providing leadership and guidance to four full time Social Work Assistants and one part time Social Work Assistant. The Director of Nursing Home Social Services reports directly to the Administrator.

The Social Services staff supports residents as they adjust to living at Willow Point, their illnesses, or their disabilities. Additionally, they assist the residents to achieve the highest possible quality of psychosocial, emotional and spiritual life by arranging for services to meet these needs.

The Therapeutic Recreational Services Department is directly overseen by the Director of Therapeutic Recreational Services. The Leisure Time Activities Leaders provide an ongoing program of activities designed to meet the interests and the physical, mental, and psychosocial well-being of each resident. These programs include large and small groups and one-on-one activities involving all ages, interests and abilities. The department is also responsible for the volunteer program, gift shop and the contract for hair care services.

### 2018 Objectives

- Enhance facility staff knowledge of social work services and how to create an effective system of referrals.
- Re-orient to the MDS process and QIS survey.

Provide an ongoing program of activities that enhance our elder's lives by creating a blend of meaningful, stimulating and enriching an array of activity programming.

Willow Point Nursing Home/Social Programs	27070104 270	70304	As of 7/5/2017		
		2016	Current	2018	2018
Title of Position	Grade/Unit	<u>Actuals</u>	<u>Authorized</u>	<u>Requested</u>	<u>Recommended</u>
Full-Time Positions					
Director of NH Social Services	21 BAPA	0	1	1	1
Director Therapeutic Recreational Services	16 BAPA	1	1	1	1
Senior Social Worker Assistant	16 CSEA	1	0	0	0
Social Work Assistant	14 CSEA	4	4	4	4
Leisure Time Activities Leader	7 CSEA	7	7	7	7
Total Full-Time Position	15	13	13	13	13
Part-Time Positions					
Social Work Assistant	14 CSEA	1	1	1	1
Total Part-Time Position	IS	1	1	1	1
Total Positions	-	14	14	14	14

#### BROOME COUNTY GOVERNMENT REVENUE AND APPROPRIATION SUMMARY BY DEPARTMENT AND DIVISION

### FUND: 2050 WPNH Operating

DEPT: 27000000 Willow Point

DIV: 07 Willow Point-Social Programs

Account	2016 Actuals	2017 Budget	2017 YTD Actuals As of 08/30/17	2018 Budget Requested	2018 Budget Recommended
0000002 Departmental Income					
5000109 CABLE TV	8,210	7,830	5,385	8,500	8,500
	8,210	7,830	5,385	8,500	8,500
Rev Total for Div: 2707	8,210	7,830	5,385	8,500	8,500
0000010 Personnel Service	(10 (57	470 201	055 (10	500 140	500 140
6001000 SALARIES FULL-TIME	619,657	478,381 16,790	255,610	502,142 0	502,142 0
6001001 SALARIES PART-TIME 6001003 SALARIES OVERTIME	13,189 50,460	20,085	10,453 8,613	11,111	11,111
6001003 SALARIES OVERTIME 6001004 SALARIES SHIFT DIFFERENTIAL	0	20,085	0,013	47	47
6001012 HOLIDAY OVERTIME PAY	887	1,768	594	1,838	1,838
0000010 Personnel Service Totals	684,193	517,071	275,270	515,138	515,138
0000020 Equipment and Capital Outlay					
6002401 OFFICE FURNITURE	0	279	247	400	400
6002702 RECREATIONAL EQUIPMENT	0	800	329	1,370	1,370
0000020 Equipment and Capital Outlay Totals	0	1,079	576	1,770	1,770
0000040 Contractual Expenditures					
6004010 BOOKS AND SUBSCRIPTIONS	0	75	99	75	75
6004012 OFFICE SUPPLIES	490	750	0	750	750
6004030 FOOD AND BEVERAGES	1,201	2,500	616	2,000	2,000
6004053 RECREATIONAL AND ACTIVITY SUPP	4,507	3,025	1,628	3,525	3,525
6004105 DUES AND MEMBERSHIPS	42	660	42	660	660
6004125 RELIGIOUS EXPENSES	3,000	3,000	2,000	3,000	3,000
6004126 RECREATIONAL AND ACTIVITY EXPE	15,185	25,080	18,678	32,349	32,349
6004131 PHOTOGRAPHIC EXPENSES	0	50	0	0	0
6004138 OTHER OPERATIONAL EXPENSES	581	475	591	600	600
6004143 TRANSPORTATION SERVICES	1,242	1,400	1,195	1,400	1,400
6004162 EDUCATION AND TRAINING	375	1,400	0	1,500	1,500
6004191 OUTSIDE RENTALS-MACHINERY	0	200	0	200	200
6004573 OTHER FEES FOR SERVICES	4,660	5,000	2,567	5,000	5,000

#### BROOME COUNTY GOVERNMENT REVENUE AND APPROPRIATION SUMMARY BY DEPARTMENT AND DIVISION

### FUND: 2050 WPNH Operating

DEPT: 27000000 Willow Point

DIV: 07 Willow Point-Social Programs

Account	2016 Actuals	2017 Budget	2017 YTD Actuals As of 08/30/17	2018 Budget Requested	2018 Budget Recommended
0000040 Contractual Expenditures Totals	31,283	43,615	27,416	51,059	51,059
0000080 Employee Benefits					
6008001 STATE RETIREMENT	41,886	78,726	45,771	82,042	82,042
6008002 SOCIAL SECURITY	48,694	39,556	19,623	39,408	39,408
6008004 WORKERS COMPENSATION	21,959	16,662	0	20,363	20,363
6008006 LIFE INSURANCE	198	210	138	195	195
6008007 HEALTH INSURANCE	102,623	114,776	57,649	106,546	106,546
6008009 RETIREE HEALTH INSURANCE	79,109	79,077	39,554	78,785	78,785
6008010 DISABILITY INSURANCE	895	1,044	618	968	968
6008011 UNEMPLOYMENT INSURANCE	0	5,204	0	0	0
6008015 PENSION EXPENSE	92,080	0	0	0	0
0000080 Employee Benefits Totals	387,444	335,255	163,353	328,307	328,307
p Total for Div: 2707	1,102,920	897,020	466,615	896,274	896,274
tal for Div: 27000000	-1,094,710	-889,190	-461,230	-887,774	-887,774

### Willow Point Rehabilitation & Nursing Center

### Ancillaries

### **Mission Statement**

To provide an array of required rehabilitation services and programs designed to address issues of pain and debility, striving to maintain optimal functional levels.

### **Description**

The Physical Therapy Department provides evaluations and treatments that are designed to restore and maintain the physical functions that have been lost or impaired, such as the ability to walk or stand. Techniques used include gait and balance training, manual skills and therapeutic exercise. The Department also addresses the causes of pain, wound issues, and community reentry concerns.

The Occupational Therapy Department provides treatment and training programs designed to restore and maintain residents' ability to function independently. These abilities include activities of daily living, self-care retraining, eye-hand coordination, strength and walk tolerance, range of motion, cognitive processing and home skills. Treatments include the use of assistive and adaptive devices, orthotic and prosthetic devices, positioning, sensory stimulation, reality orientation, visual perceptual training, and therapeutic activities and exercises, activities of daily living/self-care retraining, and cognitive processing activities. The Speech and Language Pathologist performs evaluations of hearing and speech disorders, as well as addresses concerns with swallowing dysfunction and diet management. Therapy may be recommended to improve communication of speech and language or to provide an alternative means of communication. In-services are provided by a licensed audiologist or licensed speech-language pathologist.

These therapies are provided through a contract with a thirdparty vendor.

The facility contracts with a Pharmacy that provides all necessary medications for each resident on a unit dose bases. Services also cover a monthly review by a Pharmacist for policy review, resident drug review, survey of stock drugs, and handling of controlled medications.

The facility contracts with a dental agency to provide dental care to residents and in-service to the staff. A full dental office is maintained at Willow Point Rehabilitation and Nursing Center.

### 2018 Objectives

- Continue to proactively address the needs of the resident population to support maximum functional recovery;
- Operate efficiently within budget allowance to meet equipment needs;
- Operate effectively within the most current requirements of third party payors,
- Maintain productivity of line clinicians at 75% or better.
- Provide therapy services up to six times per week addressing rehabilitative need more comprehensively.

#### BROOME COUNTY GOVERNMENT REVENUE AND APPROPRIATION SUMMARY BY DEPARTMENT AND DIVISION

#### FUND: 2050 WPNH Operating DEPT: 27000000 Willow Point

DIV: 02 Willow Point-Ancillaries

Account	2016 Actuals	2017 Budget	2017 YTD Actuals As of 08/30/17	2018 Budget Requested	2018 Budget Recommended
0000020 Equipment and Capital Outlay 6002505 HOSPITAL MEDICAL AND LAB EQUIP	0	21,111	13,298	10,000	10,000
	0	21,111	13,298	10,000	10,000
0000040 Contractual Expenditures					
6004062 MEDICAL LAB & CLINIC SUPPLIES	39,093	67,750	22,394	40,750	40,750
6004064 UNIT DOSAGE SNF	356,000	480,000	199,496	450,000	440,000
6004105 DUES AND MEMBERSHIPS	200	200	0	200	200
6004123 MEDICAL HOSPITAL AND LAB EXPEN	568	1,500	0	1,000	1,000
6004136 OPERATIONAL EQUIPMENT REPAIRS	365	600	408	400	400
6004402 LAB SERVICES	68,957	139,043	22,974	75,000	75,000
6004405 REHAB AND THERAPY SERVICES	1,080,173	1,296,472	697,344	1,314,000	1,310,000
6004411 PHYSICIAN SERVICES	63,192	64,200	42,198	64,200	64,200
6004573 OTHER FEES FOR SERVICES	52,412	123,250	30,398	73,500	73,500
6004594 LOSS ON DISPOSITION OF ASSETS	3,716	0	0	0	0
0000040 Contractual Expenditures Totals	1,664,676	2,173,015	1,015,212	2,019,050	2,005,050
0000080 Employee Benefits					
6008004 WORKERS COMPENSATION	40	0	0	38	38
6008009 RETIREE HEALTH INSURANCE	50,071	50,056	25,035	49,871	49,871
0000080 Employee Benefits Totals	50,111	50,056	25,035	49,909	49,909
• Total for Div: 2702	1,714,787	2,244,182	1,053,545	2,078,959	2,064,959
al for Div: 27000000 -	-1,714,787	-2,244,182	-1,053,545	-2,078,959	-2,064,959

#### BROOME COUNTY GOVERNMENT REVENUE AND APPROPRIATION SUMMARY BY DEPARTMENT AND DIVISION

### FUND: 2050 WPNH Operating

DEPT: 27000000 Willow Point

DIV: 04 Willow Point-Debt Svc

2016 Actuals	2017 Budget	2017 YTD Actuals As of 08/30/17	2018 Budget Requested	2018 Budget Recommended
18,136	0	26,434	0	0
18,136	0	26,434	0	0
11,197	11,197	5,593	11,185	11,185
11,197	11,197	5,593	11,185	11,185
29,333	11,197	32,027	11,185	11,185
1,195	982	514	885	885
1,195	982	514	885	885
0	137,302	0	134,087	134,087 355,253
0	448,139	0	489,340	489,340
				46,860 55,958
92,984	87,958	64,378	102,818	102,818
94,179	537,079	64,892	593,043	593,043
	Actuals <ul> <li>18,136</li> <li>18,136</li> <li>11,197</li> <li>11,197</li> <li>29,333</li> <li>1,195</li> <li>1,195</li> <li>0</li> <li>0</li> <li>0</li> <li>58,582</li> <li>34,402</li> <li>92,984</li> </ul>	Actuals         Budget           18,136         0           18,136         0           11,197         11,197           11,197         11,197           11,197         11,197           11,197         11,197           11,195         982           1,195         982           1,195         982           0         137,302           0         310,837           0         448,139           58,582         52,595           34,402         35,363           92,984         87,958	2016 Actuals2017 BudgetYTD Actuals As of 08/30/17 $18,136$ 0 $26,434$ $18,136$ 0 $26,434$ $11,197$ $11,197$ $5,593$ $11,197$ $11,197$ $5,593$ $11,197$ $11,197$ $5,593$ $29,333$ $11,197$ $32,027$ $1,195$ $982$ $514$ $0$ $137,302$ $0$ $0$ $310,837$ $0$ $0$ $448,139$ $0$ $58,582$ $52,595$ $29,015$ $34,402$ $35,363$ $35,363$ $92,984$ $87,958$ $64,378$	2016         2017         YTD Actuals         Budget           Actuals         Budget         As of 08/30/17         Requested           18,136         0         26,434         0           18,136         0         26,434         0           11,197         11,197         5,593         11,185           11,197         11,197         5,593         11,185           11,197         11,197         5,593         11,185           11,197         11,197         5,593         11,185           1,195         982         514         885           1,195         982         514         885           0         137,302         0         134,087           0         310,837         0         355,253           0         448,139         0         489,340           58,582         52,595         29,015         46,860           34,402         35,363         35,363         55,958           92,984         87,958         64,378         102,818

#### BROOME COUNTY GOVERNMENT REVENUE AND APPROPRIATION SUMMARY BY DEPARTMENT AND DIVISION

## FUND: 2050 WPNH Operating DEPT: 27000000 Willow Point

#### DIV: 04 Willow Point-Debt Svc

			2017	2018	2018
	2016	2017	YTD Actuals	Budget	Budget
Account	Actuals	Budget	As of 08/30/17	Requested	Recommended
Total for Div: 27000000	-64,846	-525,882	-32,865	-581,858	-581,858

#### BROOME COUNTY GOVERNMENT REVENUE AND APPROPRIATION SUMMARY BY DEPARTMENT AND DIVISION

0

2,615,358

2,548,358

.

### FUND: 2050 WPNH Operating

Total for Div: 27000000

DEPT: 27000000 Willow Point

DIV: 09 Willow Point-Intergovt Transfers

Account	2016 Actuals	2017 Budget	2017 YTD Actuals As of 08/30/17	2018 Budget Requested	2018 Budget Recommended
0000007 Misc Interfund Revenues 5000567 IGT REVENUE 0000007 Misc Interfund Revenues Totals	6,000,000	3,275,968 3,275,968	0	2,615,358	2,548,358
Rev Total for Div: 2709	6,000,000	3,275,968	0	2,615,358	2,548,358

3,275,968

6,000,000

#### BROOME COUNTY GOVERNMENT REVENUE AND APPROPRIATION SUMMARY BY DEPARTMENT AND DIVISION

### FUND: 2050 WPNH Operating

DEPT: 27000000 Willow Point

DIV: 09 Willow Point-Intergovt Transfers

Account	2016 Actuals	2017 Budget	2017 YTD Actuals As of 08/30/17	2018 Budget Requested	2018 Budget Recommended
Total for Dept: 27000000	1,590,430	-197,623	2,211,375	0	0

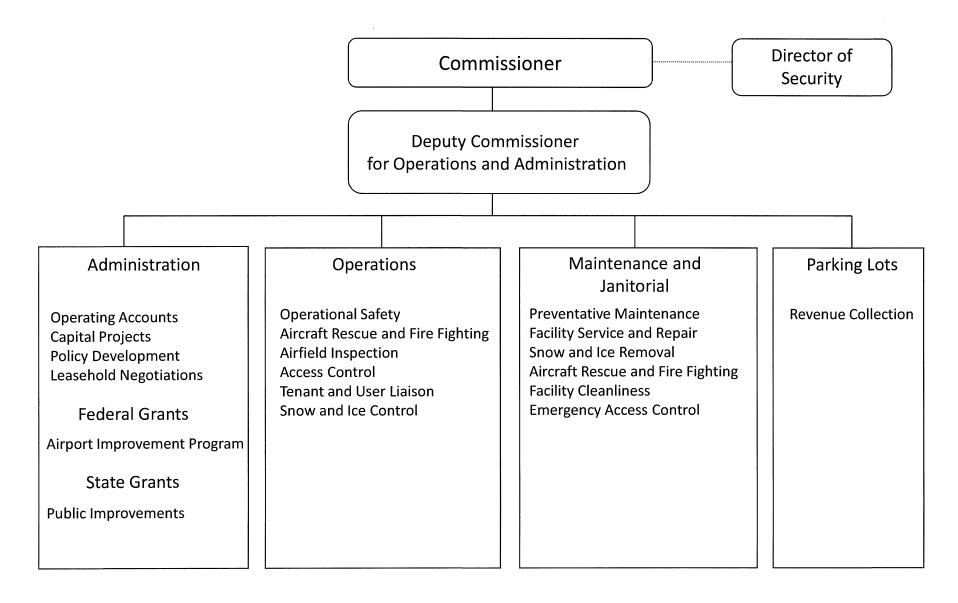
This page is intentionally left blank

**TRANSPORTATION** 

## Transportation

Department/Division	Page
Aviation	276
Highways County Roads Road Machinery	284 292
Public Transportation	296

# Aviation



## Aviation

## **Mission Statement**

BGM strives to be a regional economic partner providing exceptional value to our community through convenient transportation services and modern facilities.

## **Description**

The Greater Binghamton Airport has provided for the air transportation needs of our community for nearly 70 years. It is an economic driver for Broome County with an annual economic impact of \$52m and providing for 200 direct and 483 indirect jobs. (2010 NYS DOT study - Economic Impact of Aviation) Additionally the Greater Binghamton Airport is vital to the future economic growth of Broome County by providing necessary global connectivity.

The operation of the airport is provided for in Article X of the Broome County Charter. The airport is regulated by the Federal Aviation Administration and the Transportation Security Administration under Title 14 of the Code of Federal Regulations, as well as various other state and federal authorities involving safety, environmental, and funding concerns.

The department maintains two intersecting runways, twelve taxiways, three aircraft aprons, and all required lighting/signage. The department also maintains; a 74,000-square foot passenger terminal, three large aircraft hangars, twenty T-hangars, a 7,500 square foot aircraft/rescue/fire-fighting facility, a 24,000-square foot maintenance building, and a 70,000-gallon fuel farm. Additionally, the department is responsible for the roadway serving the facility, water/sewer services, and a total of 900 parking spaces in the public, car rental, and employee parking lots.

Delta provides scheduled commercial service through SkyWest Airlines at the airport and their activities are complimented by FAA Air Traffic and Facilities Office, a Transportation Security Administration Office, a Civil Air Patrol office, United States Customs and Border Patrol Office, three car rental agencies, a restaurant, ground transportation services, National Weather Service Office, and First Air - a provider of general/business aviation services.

## 2018 Budget Objectives

- Focus on minimizing financial impact to community while maintaining current infrastructure and services needed to provide a safe, secure and efficient air transportation facility.
- Continue our program that is focused on preparing designated airport property for aeronautical and non-aeronautical business development. We shall also aggressively pursue new airport tenants to ensure long term airport budget stability and affordable operating rates for the airport users.
- To build upon the current level of commercial air service and passenger traffic through air service/airport marketing campaigns.
- Focus on non-traditional sources of revenue such as land development, terminal advertising, non-airline tenants.

## 2018 Budget Highlights

- Focus on minimizing financial impact to community while maintaining current infrastructure and services needed to provide a safe secure facility for aeronautical activities
- Achieve personnel efficiencies through staffing reductions and shared services with other departments.
- Adjust to the impact to revenues created by the exit of United and American airlines.

Aviation 28010005	As of				
			7/5/2017		
		2016	Current	2018	2018
Title of Position	<u>Grade/Unit</u>	<u>Actuals</u>	Authorized	<b>Requested</b>	<u>Recommended</u>
Full-Time Positions					
Commissioner of Aviation	H Admin	1	1	1	1
Deputy Commissioner of Aviation for Operations & Admin	E Admin	1	1	1	1
Senior Operations Specialist	17 CSEA	1	1	1	1
Airport Maintenance Supervisor	16 BAPA	1	1	1	1
Airport Parking Manager *	9 BAPA	1	1	1	1
Airport Operations Specialist/Trainee	15/14 CSEA	4	4	4	4
Airport Equipment Mechanic	14 CSEA	1	1	1	1
Airport Maintenance Mechanic	11 CSEA	6	6	6	6
Account Clerk	7 CSEA	1	1	1	1
Airport Custodial Worker **	7 CSEA	3	3	3	3
Total Full-Time Positio	ns	20	20	20	20
Part-Time Positions					
Parking Attendant	6 CSEA	2	2	2	2
Total Part-Time Positions		2	2	2	2
Total Positions	=	22	22	22	22

\* One position unfunded in 2018
\*\*One position unfunded in 2018

#### BROOME COUNTY GOVERNMENT REVENUE AND APPROPRIATION SUMMARY BY DEPARTMENT

#### FUND: 2010 Aviation Operating DEPT: 28000000 Aviation

Account	2016 Actuals	2017 Budget	2017 YTD Actuals As of 08/30/17	2018 Budget Requested	2018 Budget Recommended
0000002 Departmental Income					
5000126 FARES & FEES	102,332	120,000	51,832	100,000	100,000
5000128 ADVERTISING REVENUES	2,930	0	01,032	100,000	100,000
5000129 RENTAL CAR CONCESSION FEES	402,354	396,940	226,511	277,220	277,220
5000130 RESTAURANT/LOUNGE CONCESSION F	1,050	4,200	2,450	3,000	3,000
5000133 ADVERTISING FEES	77,343	50,000	17,055	50,000	50,000
5000136 SPACE RENTAL-AIRLINES	966,439	296,158	251,792	307,050	307,050
5000137 SPACE RENTAL-OTHER	144,240	160,120	90,516	159,075	159,075
5000139 MISC TERMINAL AREA INCOME	18,172	6,598	3,299	6,598	6,598
5000140 LANDING FEES - SIGNATORY	204,300	207,264	46,039	152,750	152,750
5000140 HANDING FEES - NON-SIGNATORY	35,967	15,000	8,001	20,000	20,000
5000142 FUEL FLOWAGE FEE	20,191	11,528	33,554	15,000	15,000
5000142 FOEL FLOWAGE FEE 5000144 HANGAR RENTAL	294,202	282,758	144,583	244,240	
5000144 HANGAR RENTAL 5000145 HANGAR TAX REIMBURSEMENT	120,938	78,506	144, 365	68,715	244,240
5000145 HANGAR TAX REIMBURSEMENT 5000146 AIRCRAFT T-HANGAR RENTAL	38,915	46,440	26,015	45,900	68,715 45,900
5000140 AIRCRAFT THANGAR RENTAL 5000149 SERVICE CTR/STORAGE/WASH RACK	36,472	38,400	28,013		
5000149 SERVICE CIR/SIGRAGE/WASH RACK 5000195 FACILITY RENTALS	5,481	12,000	7,000	38,400 12,000	38,400
5000195 FACILITI RENTALS 5000196 GROUND RENTALS	32,315			•	12,000
5000196 GROUND RENIALS 5000197 PARKING OPER CONCESSIONS		33,836	18,850	32,946	32,946
5000197 PARKING OPER CONCESSIONS 5000201 MISC ADMIN AND OTHER INCOME	708,393 17,293	498,250 6,500	231,491	575,640	575,640
5000426 MISCELLANEOUS	0	0,500	6,870 5,013	6,500	6,500
5000428 MISCELLANEOUS 5000428 OTHER CHARGES	1,759	4,300	166	4,500 4,300	4,500 4,300
0000002 Departmental Income Total	3,231,086	2,268,798	1,193,476	2,123,834	2,123,834
0000003 Use of Money					
5000451 INTEREST AND EARNINGS	560	430	385	500	500
5000460 RENTAL OF REAL PROPERTY INDIVI	15,600	15,600	9,100	16,000	16,000
5000461 RENTAL OF REAL PROP-OTHER GOVT	3,920	0	2,287	0	C
5000470 VENDING MACHINE	367	300	403	300	300
0000003 Use of Money Total	20,447	16,330	12,175	16,800	16,800
2000007 Mice Intenfund Demonsor					
<b>0000007 Misc Interfund Revenues</b> 5000532 PREMIUM & ACCRUED INT ON OBLIG	40,065	0	42,601	0	0
5000532 PREMIUM & ACCRUED INT ON OBLIG 5000537 PASSENGER FACILITIES CHARGES		15,000		-	
	275,143 194,898		15,000 173,877	15,000 105,398	15,000 105,398
5000539 CONSOLIDATED FACILITIES CHARGE 5000545 CREDIT CARD REBATES	194,898 524	148,107 0	206	105,398	105,398
5000545 CREDIT CARD REBATES 5000546 Trust Account Inflows		0	206	0	L C
5000546 Trust Account Inflows 5000562 TRANSFER FROM GENERAL FUND	3,167 565,584	1,221,737		-	-
5000562 TRANSFER FROM GENERAL FUND 5000570 EARNINGS ON TEMPORARY INVESTME	546 546	1,221,737	1,221,737 0	1,280,071 0	1,280,071 0

#### BROOME COUNTY GOVERNMENT REVENUE AND APPROPRIATION SUMMARY BY DEPARTMENT

#### FUND: 2010 Aviation Operating DEPT: 28000000 Aviation

Account	2016 Actuals	2017 Budget	2017 YTD Actuals As of 08/30/17	2018 Budget Requested	2018 Budget Recommended
0000007 Misc Interfund Revenues Total	1,079,927	1,384,844	1,453,421	1,400,469	1,400,469
0000008 State Aid					
5000851 AIRPORT STATE AID-CAPITAL PROJ	386,990	0	0	0	0
0000008 State Aid Total	386,990	0	0	0	0
0000009 Federal Aid					
5000920 AIRPORT - CAPITAL PROJECTS	2,636,762	0	0	0	0
5000922 OTHER FEDERAL AID	0	25,000	0	0	0
5000952 ARRA DEBT REIMBURSEMENT	28,387	28,354	8,164	28,324	28,324
0000009 Federal Aid Total	2,665,149	53,354	8,164	28,324	28,324
Rev Totals for Dept: 28000000	7,383,599	3,723,326	2,667,236	3,569,427	3,569,427
0000010 Personnel Service					
6001000 SALARIES FULL-TIME	873,728	951,204	414,370	875,425	875,425
6001001 SALARIES PART-TIME	41,898	49,099	12,508	42,667	42,667
6001002 SALARIES TEMPORARY	71,667	40,746	58,333	43,680	43,680
6001003 SALARIES OVERTIME	83,865	70,000	30,908	75,168	75,168
6001004 SALARIES SHIFT DIFFERENTIAL	7,671	6,235	4,527	6,218	6,218
6001008 STAND-BY PAY 6001009 OTHER PERSONNEL SERVICES	8,253 10,032	12,000 8,500	3,687 6,150	9,300 10,000	9,300 10,000
8001009 OTHER PERSONNEL SERVICES	10,052	0,000	0,100	10,000	10,000
0000010 Personnel Service Totals	1,097,114	1,137,784	530,483	1,062,458	1,062,458
0000040 Contractual Expenditures					
6004000 MAT & SUPPLIES-SURFACE TREAT	10,005	0	0	0	0
6004001 MAT & SUPPLIES-SIGNS & POSTS	33,906	0	6,781	0	0
6004005 SNOW REMOVAL MATERIALS & SUPPL	51,661	84,000	13,587	57,029	57,029
6004012 OFFICE SUPPLIES	1,432	1,500	732	1,500	1,500
6004021 BLDG MAINTENANCE SUPPLIES	33,768	27,425	9,999	29,025	29,025
6004022 FUEL AND HEATING SUPPLIES	68,076	65,000	41,659	48,500	48,500

#### BROOME COUNTY GOVERNMENT REVENUE AND APPROPRIATION SUMMARY BY DEPARTMENT

## FUND: 2010 Aviation Operating DEPT: 28000000 Aviation

Account	2016 Actuals	2017 Budget	2017 YTD Actuals As of 08/30/17	2018 Budget Requested	2018 Budget Recommended
6004023 BLDG AND GROUNDS SUPPLIES	21,840	17,000	5,698	14,000	14,000
6004030 FOOD AND BEVERAGES	228	1,500	39	2,000	2,000
6004040 MOTOR EQUIPMENT SUPPLIES	21,884	29,500	8,951	29,500	29 <b>,</b> 500
6004045 TRAINING AND EDUCATIONAL SUPPL	732	350	0	350	350
6004046 GAS OIL GREASE AND DIESEL FUEL	39,086	45,150	12,962	45,150	45,150
6004047 TIRES AND TUBES	4,515	4,000	708	4,000	4,000
6004048 MISC OPERATIONAL SUPPLIES	10,281	16,524	10,657	15,924	15 <b>,</b> 924
6004052 UNIFORMS	4,525	4,176	1,952	4,176	4,176
6004054 SAFETY SUPPLIES	1,234	1,700	276	1,700	1,700
6004100 POSTAGE AND FREIGHT	760	900	207	900	900
6004101 TELEPHONE	966	1,100	499	1,100	1,100
6004105 DUES AND MEMBERSHIPS	5,160	5,110	5,030	5,110	5,110
6004111 BUILDING AND LAND RENTAL	89,622	0	0	1,500	1,500
6004112 BLDG GROUNDS AND EQUIP REPAIR	40,121	39,000	10,685	28,000	28,000
6004113 WATER AND SEWAGE CHARGES	82,943	80,000	28,068	80,000	80,000
6004114 HEATING AND AIR COND PLANT EXP	7,368	8,500	5,268	8,500	8,500
6004115 ELECTRIC CURRENT	241,938	41,500	122,522	223,500	223,500
6004116 TAXES	97,934	107,854	28,329	98,096	98,096
6004117 BUILDING AND GROUNDS EXPENSES	29,513	31,084	17,116	30,444	30,444
6004126 RECREATIONAL AND ACTIVITY EXPE	0	0	682	4,500	4,500
6004130 MOTOR EQUIP REPAIRS AND MAINT	169	1,000	100	1,000	1,000
6004133 UNIFORM AND CLOTHING ALLOWANCE	148	0	0	0	0
6004136 OPERATIONAL EQUIPMENT REPAIRS	0	2,000	588	2,000	2,000
6004137 ADVERTISING AND PROMOTION EXPE	49,999	50,000	18,154	50,000	50,000
6004138 OTHER OPERATIONAL EXPENSES	55,257	34,193	23,867	31,500	31,500
6004146 SUBCONTRACTED PROGRAM EXPENSE	135,298	134,438	97,610	133,438	133,438
6004147 OTHER PROGRAM EXPENSE	26	15,000	4,677	15,000	15,000
6004160 MILEAGE AND PARKING-LOCAL	82	200	0	200	200
6004161 TRAVEL HOTEL AND MEALS	6,727	5,000	3,685	5,000	5,000
6004162 EDUCATION AND TRAINING	8,900	8,800	8,022	9,050	9,050
6004165 ADVISORY BD/TRUSTEES EXPENSES	482	1,700	50	1,700	1,700
6004196 COPYING MACHINE RENTALS	972	2,400	1,568	2,400	2,400
6004255 CONTRACTED SERVICES	15,000	15,000	5,857	15,000	15,000
6004504 OTHER FINANCIAL SERVICES	15,098	17,485	5,439	17,240	17,240
6004580 BAD DEBT EXPENSE	17,138	0	0	0	0
0000040 Contractual Expenditures Totals	1,204,794	900,089	502,024	1,018,032	1,018,032
0000041 Chargeback Expenses					
6004602 INSURANCE PREMIUM CHARGEBACK	115,181	108,010	54,005	94,886	94,886
6004602 INSURANCE FREMIUM CHARGEBACK 6004604 DPW SECURITY CHARGEBACKS	108,173	123,124	61,562	129,233	129,233
6004614 OTHER CHARGEBACK EXPENSES	1,052	1,147	1,494	1,055	1,055

#### BROOME COUNTY GOVERNMENT REVENUE AND APPROPRIATION SUMMARY BY DEPARTMENT

#### FUND: 2010 Aviation Operating DEPT: 28000000 Aviation

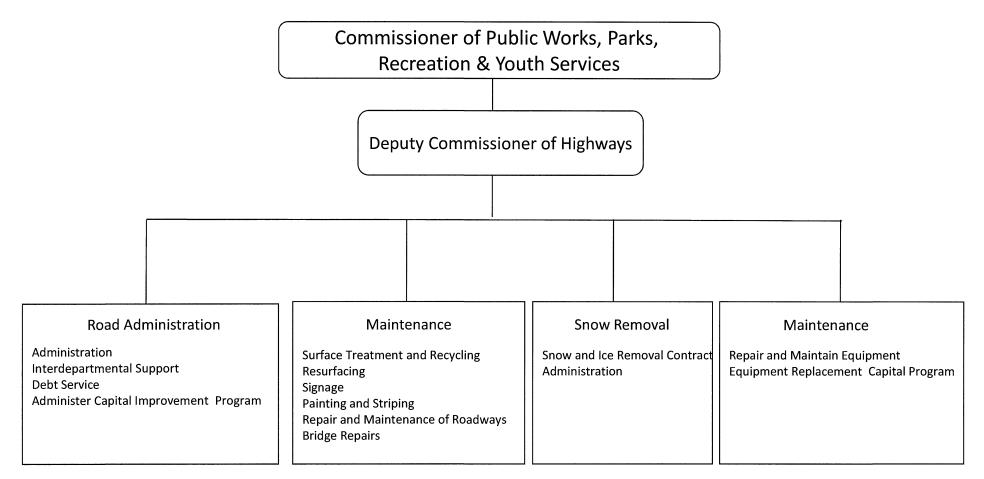
Account	2016 Actuals	2017 Budget	2017 YTD Actuals As of 08/30/17	2018 Budget Requested	2018 Budget Recommended
6004619 BUILDING SERVICE CHARGEBACK	1,910	10,000	273	2,500	2,500
6004634 Indirect Costs - Excess of Bud	280,198	0	0	0	0
0000041 Chargeback Expenses Totals	506,514	242,281	117,334	227,674	227,674
0000042 Depreciation					
6004801 DEPRECIATION - BUILDINGS	1,222,379	0	0	0	0
6004803 DEPRECIATION - IMPROV O/T BLDG	3,307,962	0	0	0	0
6004804 DEPRECIATION - MOTOR VEHICLES	49,955	0	0	0	0
6004805 DEPRECIATION - MACHINERY & EQU	13,141	0	0	0	0
0000042 Depreciation Totals	4,593,437	0	0	0	0
0000060 Principal on Indebtedness					
6006000 PRINCIPAL ON SERIAL BONDS	0	284,263	0	242,203	242,203
6006001 PRINCIPAL ON BANS	0	272,125	0	237,673	237,673
0000060 Principal on Indebtedness Totals	0	556,388	0	479,876	479,876
0000070 Interest on Indebtedness					
6007000 INTEREST ON SERIAL BONDS	137,721	133,100	39,933	118,307	118,307
6007001 INTEREST ON BANS	15,410	75,754	25,943	90,181	90,181
6007005 INTEREST ON CAPITAL LEASE	445	0	0	0	0
0000070 Interest on Indebtedness Totals	153,576	208,854	65,876	208,488	208,488
0000080 Employee Benefits					
6008001 STATE RETIREMENT	11,252	189,920	90,355	162,992	162,992
6008002 SOCIAL SECURITY	79,475	90,636	37,369	80,513	80,513
6008004 WORKERS COMPENSATION	8,340	8,310	4,155	7,421	7,421
6008006 LIFE INSURANCE	320	330	204	300	300
6008007 HEALTH INSURANCE	249,961	282,149	143,700	222,207	222,207
6008008 OPEB - HEALTH INSURANCE	91,255	0	0	0	0
6008009 RETIREE HEALTH INSURANCE	101,932	107,038	51,459	97,970	97,970
6008010 DISABILITY INSURANCE	1,257	1,740	823	1,496	1,496
6008011 UNEMPLOYMENT INSURANCE 6008015 PENSION EXPENSE	56 236,469	0 0	1,306 0	0	0
0000080 Employee Benefits Totals	780,317	680,123	329,371	572,899	572,899

#### BROOME COUNTY GOVERNMENT REVENUE AND APPROPRIATION SUMMARY BY DEPARTMENT

#### FUND: 2010 Aviation Operating DEPT: 28000000 Aviation

Account	2016 Actuals	2017 Budget	2017 YTD Actuals As of 08/30/17	2018 Budget Requested	2018 Budget Recommended
Exp Totals for Dept: 28000000	8,335,752	3,725,519	1,545,088	3,569,427	3,569,427
Total for Dept: 28000000	-952,153	-2,193	1,122,148	0	0

# Highway



Public Works, Parks, Recreation and Youth Services Highways (County Roads)

## **Mission Statement**

To maintain a County road system allowing the transportation of people and goods throughout the county, in a cost effective, efficient and professional manner, enhancing community growth, economic well-being and quality of life.

## **Description**

Responsible for maintaining 343.24 center-line miles of road. The Highway Division, in conjunction with the Engineering Division, are also responsible for maintaining 105 bridges with spans of twenty feet or more, 130 culverts with diameters ranging from five to twenty feet and 3,500 culverts with diameters of five feet or less. This involves the inspection and evaluation of county roads and bridges, and planning, reconstruction, repair, and maintenance projects.

The Highway Division is responsible for the administration, operation and maintenance of highway bridge and capital projects; this includes road widening and straightening, resurfacing and patching of existing county roads to ensure that maintenance is at required standards and safety levels. Emphasis is also placed on snow and ice control. In case of natural disasters, the division also assists other local municipalities with specialized equipment and expertise.

Departmental revenues attributed to the operation of the County Road fund are derived primarily from the sale of supplies such as road signs, sand and salt mix to other local governments, and highway work permit fees for work completed by utility companies and others in highway right-ofway. State aid revenues fund the highway operating and capital aid under the State Consolidated Local Highway Assistance Program (CHIPS). An interfund transfer from the General Fund is received to balance the County Road Fund.

## 2018 Objectives

- Develop and implement an annual highway maintenance program to ensure preservation of the existing system at an acceptable level of service and standard of construction and extend the useful life of the existing system.
- In-house design, construction, and reconstruction of county highways to conform to acceptable standards of service and construction in accordance with American Association of State Highway and Transportation Officials (AASHTO) Geometric Design and NYSDOT Standard Specifications.
- Rehabilitation of guiderail system to NYSDOT Standards, 40,000 feet of various Broome County roads.
- Preserve the load capacity of county bridges and improve/replace unsafe or inadequate structures in accordance with American Association of State Highway and Transportation Officials (AASHTO) Geometric Design and NYSDOT Geometric Design Policy for Bridges.
- Rehabilitate and stabilize approximately two hundred miles of highway shoulders annually.

- Resurface and provide surface treatment, truing, leveling and resurfacing to county highways as required, per industry standard and Broome County ten-year policy. Approximately thirty-five miles.
- Provide effective 24-hour a day snow and ice control for county roads during the winter season and maintain contracts with various towns for snowplowing and ice control per the New York State 24-hour bare road policy.
- Develop a bridge cleaning and maintenance program for county bridges.
- Ensure that legible pavement markings are provided along county highways per the Manual of Uniform Traffic Control Devices.
- Ensure clear sight lines by cutting grass, trees and brush along approximately 700 miles of county right-of-way in accordance with Section 102 of New York State Highway Law.
- Review requests and issue permits for work within right-ofways by utilities and contractors. This amounts to approximately eighty permits annually.

## 2018 Budget Highlights

Maintain safety and condition of county highway system with limited funds.

Public Works, Parks, Recreation & Youth Services 29010205 Highways(County Roads)		2016	As of 7/5/2017 Current	2018	2018
Title of Position	<u>Grade/Unit</u>		Authorized	Requested	Recommended
Full-Time Positions					
Deputy Commissioner of Public Works/Highway	F Admin	1	1	1	1
Management Associate*	AFSCME	1	0	0	0
Assistant General Highway Supervisor	AFSCME	2	2	2	2
Highway Crew Supervisor	AFSCME	5	5	5	5
Paint Crew Supervisor - DPW	AFSCME	1	1	1	1
Painter - DPW	AFSCME	2	2	2	2
Public Works Office Assistant	AFSCME	1	1	1	1
Highway Clerk	AFSCME	1	1	1	1
Carpenter	AFSCME	1	1	1	1
Assistant Carpenter	AFSCME	1	1	1	1
Laborer **	AFSCME	3	2	2	2
Motor Equipment Operator III	AFSCME	10	10	10	10
Motor Equipment Operator II	AFSCME	18	18	18	18
Motor Equipment Operator I	AFSCME	12	12	12	12
Total Full-Time Positio	ns	59	57	57	57
Part-Time Positions					
None Total Part-Time Positio	ns	0	0	0	0
	113	0	0	U	0
Total Positions		59	57	57	57

\* One position unfunded since 2012, abolished in 2017 \*\*One position unfunded since 2012, abolished in 2017

#### BROOME COUNTY GOVERNMENT REVENUE AND APPROPRIATION SUMMARY BY DEPARTMENT

#### FUND: 3120 County Road Operating DEPT: 29000000 Highway

Account	2016 Actuals	2017 Budget	2017 YTD Actuals As of 08/30/17	2018 Budget Requested	2018 Budget Recommended
0000002 Departmental Income					
5000214 ROADWAY USE FEES	83,694	35,000	28,869	50,000	50,000
5000333 OTHER DEPARTMENTAL CHARGEBACK	19,378	20,000	18,638	20,000	20,000
5000429 SALE OF SUPPLIES TO OTHER GOVT	7,632	10,000	13,916	10,000	10,000
0000002 Departmental Income Total	110,704	65,000	61,423	80,000	80,000
0000003 Use of Money					
5000451 INTEREST AND EARNINGS	932	1,900	366	1,000	1,000
5000462 RENTAL OF EQUIPMENT OTHER GOVT	3,766	20,000	0	20,000	20,000
0000003 Use of Money Total	4,698	21,900	366	21,000	21,000
0000006 Sale of Prop and Comp for Loss 5000516 MINOR SALES - PUBLIC WORKS	2 724	4 000	4 200	4 000	4 000
SUUUSI6 MINOR SALES - PUBLIC WORKS	2,734	4,000	4,390	4,000	4,000
0000006 Sale of Prop and Comp for Loss Tot	tal 2,734	4,000	4,390	4,000	4,000
0000007 Misc Interfund Revenues					
5000533 UNCLASSIFIED REVENUES	1,500	1,500	0	1,500	1,500
5000534 TRANSFER FROM INSURANCE RESERV	12,571	31,797	34,277	31,797	31,797
5000545 CREDIT CARD REBATES	456	0	173	0	0
5000562 TRANSFER FROM GENERAL FUND	5,520,506	6,180,433	6,180,433	6,262,353	6,262,353
5000563 TRANSFER FROM CAPITAL FUND	336	0	0	0	0
5000569 TRANSFER - DEBT SERVICE FUND	872,364	758,000	703,652	787,000	787,000
5000580 UNUSED CAPITAL FUND	4,907	0	0	0	0
0000007 Misc Interfund Revenues Total	6,412,640	6,971,730	6,918,535	7,082,650	7,082,650
0000008 State Aid					
5000808 OTHER STATE AID	1,223,000	0	0	0	0
5000846 CONSOLIDATED HIGHWAY AID	2,304,025	3,074,325	198,967	3,074,325	3,074,325
0000008 State Aid Total	3,527,025	3,074,325	198,967	3,074,325	3,074,325
0000009 Federal Aid					
5000952 ARRA DEBT REIMBURSEMENT	127,983	127,982	63,923	127,845	127,845
	•	-		•	127,843
5000990 FEMA REVENUE	0	0	22,797	0	

#### BROOME COUNTY GOVERNMENT REVENUE AND APPROPRIATION SUMMARY BY DEPARTMENT

## FUND: 3120 County Road Operating DEPT: 29000000 Highway

0000009 Federal Aid Total         127,983           Rev Totals for Dept: 29000000         10,185,784           0000010 Personnel Service         00,1000 SALARIES FULL-TIME         2,772,374           6001002 SALARIES TEMPORARY         53,314           6001003 SALARIES OVERTIME         128,926           6001004 SALARIES OVERTIME         128,926           6001005 OUT OF TITLE PAY         18,219           6001009 OTHER PERSONNEL SERVICES         12,575           0000010 Personnel Service Totals         2,996,388           0000010 MAT & SUPPLIES-SURFACE TREAT         391,332           6004000 MAT & SUPPLIES-SURFACE TREAT         391,332           6004001 MAT & SUPPLIES-SURFACE TREAT         391,332           6004002 MAT & SUPPLIES-SURFACE TREAT         391,332           6004003 MAT & SUPPLIES-SURFACE TREAT         391,332           6004004 MATERIAL & SUPPLIES-GUIDE RAILS         29,959           6004005 SNOW REMOVAL MATERIALS & SUPPL         519,502           6004	127,982 10,264,937 2,766,485 0 150,000 15,000 15,000 12,825 2,959,310	86,720 7,270,401 1,654,203 23,010 75,894 6,386 9,631 12,600 1,781,724	127,845 10,389,820 2,796,141 0 150,000 12,000 15,000 12,825 2,985,966	127,845 10,389,820 2,796,141 0 150,000 12,000 15,000 12,825 2,985,966
0000010 Personnel Service           6001000 SALARIES FULL-TIME         2,772,374           6001002 SALARIES TEMPORARY         53,314           6001003 SALARIES OVERTIME         128,926           6001004 SALARIES SHIFT DIFFERENTIAL         10,980           6001006 OUT OF TITLE PAY         18,219           6001009 OTHER PERSONNEL SERVICES         12,575           0000010 Personnel Service Totals         2,996,388           0000040 Contractual Expenditures         6004000 MAT & SUPPLIES-SURFACE TREAT         391,332           6004001 MAT & SUPPLIES-SIGNS & POSTS         8,302           6004002 MAT & SUPPLIES-SIGNS & POSTS         8,302           6004003 MAT & SUPPLIES-GUIDE RAILS         29,959           6004004 MATERIAL & SUPPLIES-OTHER         79,950           6004005 SNOW REMOVAL MATERIALS & SUPPL         519,502           6004012 OFFICE SUPPLIES         1,476           6004022 FUEL AND HEATING SUPPLIES         29,861           6004030 FOOD AND BEVERAGES         735           6004052 UNIFORMS         3,318	2,766,485 0 150,000 15,000 15,000 12,825	1,654,203 23,010 75,894 6,386 9,631 12,600	2,796,141 0 150,000 12,000 15,000 12,825	2,796,141 0 150,000 12,000 15,000 12,825
6001000 SALARIES FULL-TIME       2,772,374         6001002 SALARIES TEMPORARY       53,314         6001003 SALARIES OVERTIME       128,926         6001004 SALARIES SHIFT DIFFERENTIAL       10,980         6001006 OUT OF TITLE PAY       18,219         6001009 OTHER PERSONNEL SERVICES       12,575         0000010 Personnel Service Totals       2,996,388         0000040 Contractual Expenditures       6004000 MAT & SUPPLIES-SURFACE TREAT       391,332         6004001 MAT & SUPPLIES-SIGNS & POSTS       8,302         6004002 MAT & SUPPLIES-FAINT       68,918         6004003 MAT & SUPPLIES-GUIDE RAILS       29,959         6004004 MATERIAL & SUPPLIES-OTHER       79,950         6004005 SNOW REMOVAL MATERIALS & SUPPL       519,502         6004005 QUPFICE SUPPLIES       1,476         6004022 FUEL AND HEATING SUPPLIES       29,861         6004030 FOOD AND BEVERAGES       735         6004052 UNIFORMS       3,318	0 150,000 15,000 15,000 12,825	23,010 75,894 6,386 9,631 12,600	0 150,000 12,000 15,000 12,825	0 150,000 12,000 15,000 12,825
6001002 SALARIES TEMPORARY53,3146001003 SALARIES OVERTIME128,9266001004 SALARIES SHIFT DIFFERENTIAL10,9806001006 OUT OF TITLE PAY18,2196001009 OTHER PERSONNEL SERVICES12,5750000010 Personnel Service Totals2,996,3880000040 Contractual Expenditures2,996,3886004000 MAT & SUPPLIES-SURFACE TREAT391,3326004001 MAT & SUPPLIES-SIGNS & POSTS8,3026004002 MAT & SUPPLIES-SIGNS & POSTS8,3026004003 MAT & SUPPLIES-GUIDE RAILS29,9596004004 MATERIAL & SUPPLIES-OTHER79,9506004005 SNOW REMOVAL MATERIALS & SUPPL519,5026004012 OFFICE SUPPLIES1,4766004022 FUEL AND HEATING SUPPLIES29,8616004030 FOOD AND BEVERAGES7356004052 UNIFORMS3,318	0 150,000 15,000 15,000 12,825	23,010 75,894 6,386 9,631 12,600	0 150,000 12,000 15,000 12,825	0 150,000 12,000 15,000 12,825
6001003 SALARIES OVERTIME128,9266001004 SALARIES SHIFT DIFFERENTIAL10,9806001006 OUT OF TITLE PAY18,2196001009 OTHER PERSONNEL SERVICES12,5750000010 Personnel Service Totals2,996,3880000040 Contractual Expenditures2,996,3886004000 MAT & SUPPLIES-SURFACE TREAT391,3326004001 MAT & SUPPLIES-SIGNS & POSTS8,3026004002 MAT & SUPPLIES-SIGNS & POSTS8,3026004003 MAT & SUPPLIES-GUIDE RAILS29,9596004004 MATERIAL & SUPPLIES-OTHER79,9506004005 SNOW REMOVAL MATERIALS & SUPPL519,5026004012 OFFICE SUPPLIES1,4766004022 FUEL AND HEATING SUPPLIES29,8616004030 FOOD AND BEVERAGES7356004052 UNIFORMS3,318	150,000 15,000 15,000 12,825	75,894 6,386 9,631 12,600	150,000 12,000 15,000 12,825	150,000 12,000 15,000 12,825
6001004 SALARIES SHIFT DIFFERENTIAL10,9806001006 OUT OF TITLE PAY18,2196001009 OTHER PERSONNEL SERVICES12,5750000010 Personnel Service Totals2,996,3880000040 Contractual Expenditures2,996,3886004000 MAT & SUPPLIES-SURFACE TREAT391,3326004001 MAT & SUPPLIES-SIGNS & POSTS8,3026004002 MAT & SUPPLIES-SIGNS & POSTS8,3026004003 MAT & SUPPLIES-GUIDE RAILS29,9596004004 MATERIAL & SUPPLIES-GUIDE RAILS29,9596004005 SNOW REMOVAL MATERIALS & SUPPL519,5026004012 OFFICE SUPPLIES1,4766004022 FUEL AND HEATING SUPPLIES29,8616004030 FOOD AND BEVERAGES7356004052 UNIFORMS3,318	15,000 15,000 12,825	6,386 9,631 12,600	12,000 15,000 12,825	12,000 15,000 12,825
6001006 OUT OF TITLE PAY 6001009 OTHER PERSONNEL SERVICES18,219 12,5750000010 Personnel Service Totals2,996,3880000040 Contractual Expenditures 6004000 MAT & SUPPLIES-SURFACE TREAT 6004001 MAT & SUPPLIES-SIGNS & POSTS 6004002 MAT & SUPPLIES-PAINT 68,918 6004003 MAT & SUPPLIES-OTHER 6004003 MAT & SUPPLIES-OTHER 79,950 6004004 MATERIAL & SUPPLIES-OTHER 79,950 6004005 SNOW REMOVAL MATERIALS & SUPPL 519,502 6004012 OFFICE SUPPLIES 1,476 6004022 FUEL AND HEATING SUPPLIES 29,861 6004030 FOOD AND BEVERAGES 3,318	15,000 12,825	9,631 12,600	15,000 12,825	15,000 12,825
6001009 OTHER PERSONNEL SERVICES12,5750000010 Personnel Service Totals2,996,3880000040 Contractual Expenditures391,3326004000 MAT & SUPPLIES-SURFACE TREAT391,3326004001 MAT & SUPPLIES-SURFACE TREAT391,3326004002 MAT & SUPPLIES-FAINT68,9186004003 MAT & SUPPLIES-PAINT68,9186004003 MAT & SUPPLIES-OTHER79,9506004004 MATERIAL & SUPPLIES-OTHER79,9506004005 SNOW REMOVAL MATERIALS & SUPPL519,5026004012 OFFICE SUPPLIES1,4766004022 FUEL AND HEATING SUPPLIES29,8616004030 FOOD AND BEVERAGES7356004052 UNIFORMS3,318	12,825	12,600	12,825	12,825
0000010 Personnel Service Totals         2,996,388           0000040 Contractual Expenditures         391,332           6004000 MAT & SUPPLIES-SURFACE TREAT         391,332           6004001 MAT & SUPPLIES-SURFACE TREAT         391,332           6004002 MAT & SUPPLIES-SIGNS & POSTS         8,302           6004003 MAT & SUPPLIES-FAINT         68,918           6004003 MAT & SUPPLIES-GUIDE RAILS         29,959           6004004 MATERIAL & SUPPLIES-OTHER         79,950           6004005 SNOW REMOVAL MATERIALS & SUPPL         519,502           6004012 OFFICE SUPPLIES         1,476           6004022 FUEL AND HEATING SUPPLIES         29,861           6004030 FOOD AND BEVERAGES         735           6004052 UNIFORMS         3,318				
0000040 Contractual Expenditures           6004000 MAT & SUPPLIES-SURFACE TREAT         391,332           6004001 MAT & SUPPLIES-SIGNS & POSTS         8,302           6004002 MAT & SUPPLIES-SIGNS & POSTS         8,302           6004003 MAT & SUPPLIES-FAINT         68,918           6004003 MAT & SUPPLIES-GUIDE RAILS         29,959           6004004 MATERIAL & SUPPLIES-OTHER         79,950           6004005 SNOW REMOVAL MATERIALS & SUPPL         519,502           6004001 OFFICE SUPPLIES         1,476           6004022 FUEL AND HEATING SUPPLIES         29,861           6004030 FOOD AND BEVERAGES         735           6004052 UNIFORMS         3,318	2,959,310	1,781,724	2,985,966	2,985,966
6004000       MAT & SUPPLIES-SURFACE TREAT       391,332         6004001       MAT & SUPPLIES-SIGNS & POSTS       8,302         6004002       MAT & SUPPLIES-PAINT       68,918         6004003       MAT & SUPPLIES-GUIDE RAILS       29,959         6004004       MATERIAL & SUPPLIES-OTHER       79,950         6004005       SNOW REMOVAL MATERIALS & SUPPL       519,502         6004012       OFFICE SUPPLIES       1,476         6004022       FUEL AND HEATING SUPPLIES       29,861         6004030       FOOD AND BEVERAGES       735         6004052       UNIFORMS       3,318				
6004001 MAT & SUPPLIES-SIGNS & POSTS8,3026004002 MAT & SUPPLIES-PAINT68,9186004003 MAT & SUPPLIES-GUIDE RAILS29,9596004004 MATERIAL & SUPPLIES-OTHER79,9506004005 SNOW REMOVAL MATERIALS & SUPPL519,5026004012 OFFICE SUPPLIES1,4766004022 FUEL AND HEATING SUPPLIES29,8616004030 FOOD AND BEVERAGES7356004052 UNIFORMS3,318				
6004002 MAT & SUPPLIES-PAINT       68,918         6004003 MAT & SUPPLIES-GUIDE RAILS       29,959         6004004 MATERIAL & SUPPLIES-OTHER       79,950         6004005 SNOW REMOVAL MATERIALS & SUPPL       519,502         6004012 OFFICE SUPPLIES       1,476         6004022 FUEL AND HEATING SUPPLIES       29,861         6004030 FOOD AND BEVERAGES       735         6004052 UNIFORMS       3,318	400,000	390,152	350,000	350,000
6004003 MAT & SUPPLIES-GUIDE RAILS       29,959         6004004 MATERIAL & SUPPLIES-OTHER       79,950         6004005 SNOW REMOVAL MATERIALS & SUPPL       519,502         6004012 OFFICE SUPPLIES       1,476         6004022 FUEL AND HEATING SUPPLIES       29,861         6004030 FOOD AND BEVERAGES       735         6004052 UNIFORMS       3,318	15,000	12,302	13,000	13,000
6004004 MATERIAL & SUPPLIES-OTHER         79,950           6004005 SNOW REMOVAL MATERIALS & SUPPL         519,502           6004012 OFFICE SUPPLIES         1,476           6004022 FUEL AND HEATING SUPPLIES         29,861           6004030 FOOD AND BEVERAGES         735           6004052 UNIFORMS         3,318	70,000	50,472	70,000	70,000
6004005         SNOW REMOVAL MATERIALS & SUPPL         519,502           6004012         OFFICE SUPPLIES         1,476           6004022         FUEL AND HEATING SUPPLIES         29,861           6004030         FOOD AND BEVERAGES         735           6004052         UNIFORMS         3,318	30,000	0	30,000	30,000
6004012 OFFICE SUPPLIES         1,476           6004022 FUEL AND HEATING SUPPLIES         29,861           6004030 FOOD AND BEVERAGES         735           6004052 UNIFORMS         3,318	80,000	14,768	80,000	80,000
6004022         FUEL AND HEATING SUPPLIES         29,861           6004030         FOOD AND BEVERAGES         735           6004052         UNIFORMS         3,318	456,869	426,511	450,000	450,000
6004030 FOOD AND BEVERAGES         735           6004052 UNIFORMS         3,318	1,350	437	1,350	1,350
6004052 UNIFORMS 3,318	35,000	17,831	33,000	33,000
	0	0	0	0
	3,300	2,374	3,300	3,300
	11,800	4,261	10,000	10,000
6004105 DUES AND MEMBERSHIPS 499	500	0	500	500
6004113 WATER AND SEWAGE CHARGES 3,052	3,500	2,577	3,500	3,500
6004115 ELECTRIC CURRENT 29,433	30,000	20,790	30,000	30,000
6004116 TAXES 30	400	41	400	400
6004117 BUILDING AND GROUNDS EXPENSES 4,552 6004137 ADVERTISING AND PROMOTION EXPE 0	4,500	2,437 138	4,500	4,500
		138	-	0 18,320
6004138 OTHER OPERATIONAL EXPENSES 20,014 6004162 EDUCATION AND TRAINING 300			18,320 0	18,320
	18,320	0	-	42,846
6004191 OUTSIDE RENTALS-MACHINERY 56,906 6004196 COPYING MACHINE RENTALS 478		0 16,828	42,846	42,040

#### BROOME COUNTY GOVERNMENT REVENUE AND APPROPRIATION SUMMARY BY DEPARTMENT

#### FUND: 3120 County Road Operating DEPT: 29000000 Highway

Account	2016 Actuals	2017 Budget	2017 YTD Actuals As of 08/30/17	2018 Budget Requested	2018 Budget Recommended
6004200 PROPERTY LOSS	9,199	1,567	4,047	0	0
6004203 INSURANCE CLAIMS	1,805	30,230	30,230	0	0
6004413 OTHER HEALTH AND MEDICAL SERVI	1,639	1,661	0	1,661	1,661
6004504 OTHER FINANCIAL SERVICES	12,268	11,216	5,877	10,108	10,108
0000040 Contractual Expenditures Totals	1,282,839	1,264,119	1,016,529	1,154,485	1,154,485
0000041 Chargeback Expenses					
6004602 INSURANCE PREMIUM CHARGEBACK	56,667	51,905	25,953	47,527	47,527
6004634 Indirect Costs - Excess of Bud	150,788	0	0	0	0
0000041 Chargeback Expenses Totals	207,455	51,905	25,953	47,527	47,527
0000060 Principal on Indebtedness					
6006000 PRINCIPAL ON SERIAL BONDS	1,593,412	1,790,359	1,790,359	1,764,672	1,764,672
6006001 PRINCIPAL ON BANS	1,331,981	1,054,981	1,054,981	1,270,723	1,270,723
6006008 PRINCIPAL ON CAPITAL LEASE	1,034	0	0	0	0
0000060 Principal on Indebtedness Totals	2,926,427	2,845,340	2,845,340	3,035,395	3,035,395
0000070 Interest on Indebtedness					
6007000 INTEREST ON SERIAL BONDS	671,026	747,962	431,464	629,895	629,895
6007001 INTEREST ON BANS	374,287	285,915	285,915	403,488	403,488
6007005 INTEREST ON CAPITAL LEASE	10	0	0	0	0
0000070 Interest on Indebtedness Totals	1,045,323	1,033,877	717,379	1,033,383	1,033,383
0000080 Employee Benefits					
6008001 STATE RETIREMENT	503,157	482,981	341,602	489,782	489,782
6008002 SOCIAL SECURITY	215,373	225,375	126,079	229,424	229,424
6008004 WORKERS COMPENSATION	112,033	103,705	51,853	94,615	94,615
6008006 LIFE INSURANCE	851	885	558	885	885
6008007 HEALTH INSURANCE 6008009 RETIREE HEALTH INSURANCE	632,317 656,624	624,818	381,668 354,596	612,048 706,310	612,048 706,310
	656,624 0	675,491 4,000	354,596 3,317	/06,310	706,310
6008011 UNEMPLOYMENT INSURANCE					U
6008011 UNEMPLOYMENT INSURANCE 6008013 HEALTH INS - RETIRE INCENTIVE	12,822	0	0	0	0

#### BROOME COUNTY GOVERNMENT REVENUE AND APPROPRIATION SUMMARY BY DEPARTMENT

#### FUND: 3120 County Road Operating DEPT: 29000000 Highway

Account	2016 Actuals	2017 Budget	2017 YTD Actuals As of 08/30/17	2018 Budget Requested	2018 Budget Recommended
Exp Totals for Dept: 29000000	10,591,609	10,271,806	7,646,598	10,389,820	10,389,820
Total for Dept: 29000000	-405,825	-6,869	-376,197	0	0

Public Works, Parks, Recreation & Youth Service Highways(Road Machinery)	es 30020105		As of 7/5/2017		
		2016	Current	2018	2018
Title of Position	<u>Grade/Unit</u>	<u>Actuals</u>	<u>Authorized</u>	Requested	Recommended
Full-Time Positions					
Equipment Service Supervisor	AFSCME	1	1	1	1
Stores Clerk	AFSCME	2	2	2	2
Equipment Mechanic III	AFSCME	6	6	6	6
Equipment Mechanic II *	AFSCME	2	1	1	1
Equipment Mechanic I	AFSCME	2	2	2	2
	Total Full-Time Positions	13	12	12	12
<u>Part-Time Positions</u> None					
	otal Part-Time Positions	0	0	0	0
Total Positions		13	12	12	12

\* One position unfunded since 2014, abolished in 2017

#### BROOME COUNTY GOVERNMENT REVENUE AND APPROPRIATION SUMMARY BY DEPARTMENT

## FUND: 3160 Road Machinery Operating DEPT: 30000000 Road Machinery

Account	2016 Actuals	2017 Budget	2017 YTD Actuals As of 08/30/17	2018 Budget Requested	2018 Budget Recommended
0000002 Departmental Income 5000189 OTHER LOCAL GOVERNMENTS	1,990	4,000	1,325	4,000	4,000
0000002 Departmental Income Total	1,990	4,000	1,325	4,000	4,000
0000003 Use of Money 5000451 INTEREST AND EARNINGS	650	700	481	700	700
0000003 Use of Money Total	650	700	481	700	700
0000006 Sale of Prop and Comp for Loss 5000518 SALE OF EQUIPMENT	28,415	25,000	0	25,000	25,000
0000006 Sale of Prop and Comp for Loss T	otal 28,415	25,000	0	25,000	25,000
0000007 Misc Interfund Revenues 5000562 TRANSFER FROM GENERAL FUND 5000569 TRANSFER - DEBT SERVICE FUND	2,420,702 40,265	2,589,117 29,900	2,589,117 30,100	2,519,981 41,510	2,519,981 41,510
0000007 Misc Interfund Revenues Total	2,460,967	2,619,017	2,619,217	2,561,491	2,561,491
0000009 Federal Aid 5000952 ARRA DEBT REIMBURSEMENT	18,968	18,967	9,474	18,947	18,947
0000009 Federal Aid Total	18,968	18,967	9,474	18,947	18,947
v Totals for Dept: 30000000	2,510,990	2,667,684	2,630,497	2,610,138	2,610,138
0000010 Personnel Service 6001000 SALARIES FULL-TIME 6001003 SALARIES OVERTIME	607,231 32,089	616,436 20,000	389,216 14,292	628,477 20,000	628,477 20,000
6001004 SALARIES SHIFT DIFFERENTIAL 6001006 OUT OF TITLE PAY 6001009 OTHER PERSONNEL SERVICES	3,131 537 2,700	3,200 1,500 2,700	1,924 773 675	3,200 1,500 2,700	3,200 1,500 2,700

#### BROOME COUNTY GOVERNMENT REVENUE AND APPROPRIATION SUMMARY BY DEPARTMENT

## FUND: 3160 Road Machinery Operating DEPT: 30000000 Road Machinery

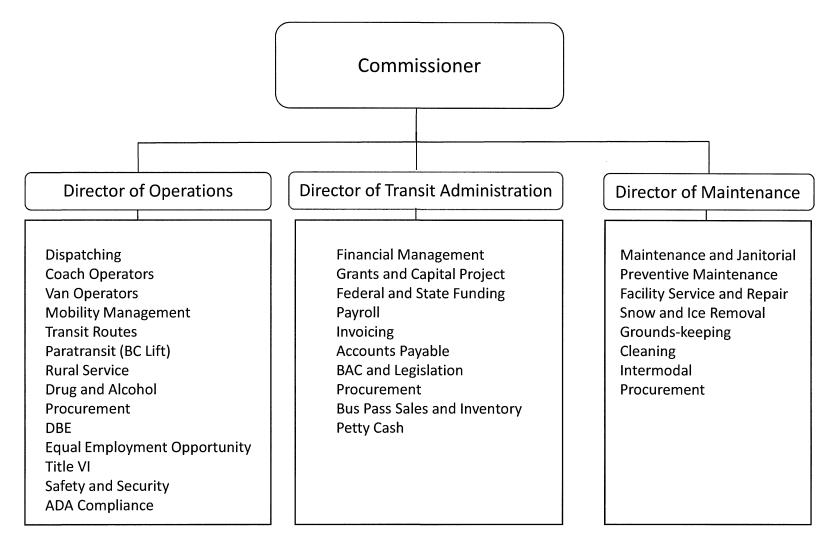
Account	2016 Actuals	2017 Budget	2017 YTD Actuals As of 08/30/17	2018 Budget Requested	2018 Budget Recommended
0000010 Personnel Service Totals	645,688	643,836	406,880	655,877	655,877
0000040 Contractual Expenditures					
6004006 GARAGE & SHOP OPERATIONAL SUPP	10,987	10,000	5,799	10,000	10,000
6004012 OFFICE SUPPLIES	2,102	1,144	395	1,144	1,144
6004021 BLDG MAINTENANCE SUPPLIES	851	2,000	873	2,000	2,000
6004022 FUEL AND HEATING SUPPLIES	104	1,000	133	1,000	1,000
6004022 FOLL AND GROUNDS SUPPLIES	2,602	1,500	1,484	1,500	1,500
6004023 BEDG AND GROONDS SOTTHEES 6004040 MOTOR EQUIPMENT SUPPLIES	314,925	240,000	164,377	285,000	285,000
6004046 GAS OIL GREASE AND DIESEL FUEL	215,444	360,311	172,625	300,000	300,000
6004047 TIRES AND TUBES	55,439	40,000	1,254		•
6004047 TIRES AND TOBES 6004054 SAFETY SUPPLIES	2,610	2,376	447	50,000	50,000
6004100 POSTAGE AND FREIGHT	2,810	2,378	447	2,376 88	2,376
					. 88
6004102 TELEPHONE EQUIPMENT	3,465	3,000	1,796	3,000	3,000
6004117 BUILDING AND GROUNDS EXPENSES	3,112	4,000	300	4,000	4,000
6004130 MOTOR EQUIP REPAIRS AND MAINT	37,307	25,000	2,162	25,000	25,000
6004133 UNIFORM AND CLOTHING ALLOWANCE	3,494	3,000	1,796	3,000	3,000
6004138 OTHER OPERATIONAL EXPENSES	14,415	8,000	6,213	8,000	8,000
6004161 TRAVEL HOTEL AND MEALS	0	0	78	0	0
6004196 COPYING MACHINE RENTALS	1,126	1,200	628	1,200	1,200
6004504 OTHER FINANCIAL SERVICES	1,818	1,663	871	1,499	1,499
0000040 Contractual Expenditures Totals	669,815	704,282	361,231	698,807	698,807
0000041 Chargeback Expenses					
6004634 Indirect Costs - Excess of Bud	47,609	0	0	0	0
0000041 Chargeback Expenses Totals	47,609	0	0	0	0
0000060 Principal on Indebtedness					
6006000 PRINCIPAL ON SERIAL BONDS	370,989	416,936	416,936	272,480	272,480
6006000 PRINCIPAL ON SERIAL BONDS	336,712	304,006	304,006	367,908	367,908
-					
0000060 Principal on Indebtedness Totals	707,701	720,942	720,942	640,388	640,388
0000070 Interest on Indebtedness					
6007000 INTEREST ON SERIAL BONDS	106,887	125,618	74,687	101,032	101,032
	65,428	57,200	57,199	87,880	87,880

#### BROOME COUNTY GOVERNMENT REVENUE AND APPROPRIATION SUMMARY BY DEPARTMENT

#### FUND: 3160 Road Machinery Operating DEPT: 30000000 Road Machinery

Account	2016 Actuals	2017 Budget	2017 YTD Actuals As of 08/30/17	2018 Budget Requested	2018 Budget Recommended
0000070 Interest on Indebtedness Totals	172,315	182,818	131,886	188,912	188,912
0000080 Employee Benefits					
6008001 STATE RETIREMENT	109,375	101,377	59,698	100,838	100,838
6008002 SOCIAL SECURITY	46,450	49,084	29,347	50,090	50,090
6008004 WORKERS COMPENSATION	33,465	30,977	15,489	28,261	28,261
6008006 LIFE INSURANCE	178	180	118	180	180
6008007 HEALTH INSURANCE	136,731	131,416	81,506	127,990	127,990
6008009 RETIREE HEALTH INSURANCE	101,373	102,772	54,154	118,795	118,795
6008013 HEALTH INS - RETIRE INCENTIVE	1,448	0	0	0	0
0000080 Employee Benefits Totals	429,020	415,806	240,312	426,154	426,154
p Totals for Dept: 30000000	2,672,148	2,667,684	1,861,251	2,610,138	2,610,138
tal for Dept: 30000000	-161,158	0	769,246	0	0

# Public Transportation



## **Public Transportation**

### **Mission Statement**

To provide safe, clean, reliable, and affordable public transportation to the community in the most effective and cost efficient manner.

## Description

Mass Transit has a 149-year history in Broome County. In 1968, Broome County assumed ownership and operation of transit services from the Triple Cities Traction Corporation creating the Department of Public Transportation (aka BC Transit) by County Charter, Article X of the Broome County Charter.

BC Transit currently operates the community's public transportation programs including: Fixed Route (Transit), ADA mandated Paratransit Service (BC Lift), Elder transportation (OFA Mini Bus) and Rural Demand Service (BC Country). By operating the Department of Public Transportation as an Enterprise Fund, the department generates its annual funding largely through Federal and State aid, and to a lesser extent, through ridership fare revenues. As required by federal guidelines, the department relies on a percentage of financial support from Broome County.

BC Transit's main facilities are the Transit Center located at 413 Old Mill Road in the Town of Vestal and the Greater Binghamton Transportation Center located in downtown Binghamton. The Intermodal Facility leases space to Interstate Carriers Greyhound and Coach USA. The Department operates a network of 15 fixed routes and 2 Commuter Routes using the Intermodal (BC Junction) as a central transfer point. The Fixed Route service operates seven days a week with extended hours into the evening and requires 33 buses at peak times. BC Transit maintains a fleet of 39 wheelchair accessible transit buses for Fixed Route service, providing approximately 2.3 million rides while traveling over 1.94 million miles annually. Under contract with Serafini Transportation Corp., the organization provides BC Lift (ADA) and OFA mini bus transportation to disabled and elderly customers in the community's urbanized area. These services are provided by a fleet of 12 fourteen-passenger vans which provide approximately 80,000 rides per year. The Department of Public Transportation also provides a rural transportation demand service program, BC Country, which utilizes a fleet of seven fourteen-passenger vans and provides over 25,000 rides per year to rural users.

## 2018 Objectives

- To collaboratively seek funding to expand work commuter transportation services to Kirkwood/Conklin and Tioga County.
- To fine-tune service offerings, continue customer service improvements and seek new operational efficiencies.
- To maintain the highest standards for; safe and efficient field operations, FTA, ADA and NYS/DOT compliance, and sound fiscal management.
- > Reduce average fleet age and vehicle operating expense.
- Update technology.
- To maximize new State/Federal funds and pursue all competitive grant opportunities.

## 2018 Budget Highlights

- Meets the administration's flat funding objectives and continues the trend of decreasing County Share; now down over 50% from high of \$2.1M to less than \$1.0M projection for 2017.
- > No change in service levels with continued stable employment.
- New capital funding agreement with NYSDOT allowing 4 years of predictable capital funds stabilizing financial plans.
- State Operating Assistance (STOA) to increase by 1.99%.
- Capture improved fleet productivity with the delivery of new buses from 2017, reducing operating costs and improving fuel economy.
- > Expand "where's my bus" GPS technology rolled out in 2017.

Public Transportation 31010105		2016	As of 7/5/2017 Current	2018	2018
Title of Position	<u>Grade/Unit</u>	<u>Actuals</u>	<u>Authorized</u>	Requested	Recommended
Full-Time Positions					
Commissioner of Transportation	G Admin	1	1	1	1
Director of Transit Administration	B Admin	0	1	1	1
Director of Transit Operations	23 Admin	1	1	1	1
Director of Transit Maintenance	23 Admin	1	1	1	1
Director of Transit Administration	23 Admin	1	0	0	0
Transit Supervisor	18 BAPA	3	3	3	3
Transit Mechanic Supervisor	17 CSEA	2	2	2	2
Principal Account Clerk	13 CSEA	1	1	1	1
Dispatcher	10 CSEA	2	2	2	2
Senior Account Clerk	9 CSEA	1	1	1	1
Transit Route Clerk	9 CSEA	1	1	1	1
Account Clerk Typist	7 CSEA	1	1	1	1
Clerk *	6 CSEA	2	2	2	2
Coach Operator **	ATU	38	38	40	40
Senior Transit Mechanic***	ATU	10	10	10	10
Transit Mechanic	ATU	1	1	1	1
Transit Mechanic Helper	ATU	3	3	3	3
Total Full-Time Position	IS	69	69	71	71
Part-Time Positions					
Senior Account Clerk	9 CSEA	1	0	0	0
Custodial Worker ****	6 CSEA	1	1	2	2
Coach Operator	ATU	14	14	14	14
Passenger Van Operator	ATU	10	10	10	10
Total Part-Time Position	IS	26	25	26	26
Total Positions		95	94	97	97

- \* One position unfunded since 2015
- \*\* Two Positions moved from Temporary to Permanent in 2018
- \*\*\* One position unfunded since 2015
- \*\*\*\* One position moved from Temporary to Permanent in 2018

#### BROOME COUNTY GOVERNMENT REVENUE AND APPROPRIATION SUMMARY BY DEPARTMENT

#### FUND: 2040 Transit Operating DEPT: 31000000 Public Transportation

Account	2016 Actuals	2017 Budget	2017 YTD Actuals As of 08/30/17	2018 Budget Requested	2018 Budget Recommended
0000002 Departmental Income					
5000126 FARES & FEES	1,685,775	1,736,000	1,023,873	1,736,000	1,736,000
5000128 ADVERTISING REVENUES	133,415	132,500	53,603	135,250	135,250
5000137 SPACE RENTAL-OTHER	165,533	166,284	115,780	170,284	170,284
5000190 B C LIFT AND FARES	162,442	150,000	86,494	210,000	210,000
5000191 B C COUNTRY FARES	52,576	66,000	27,728	66,000	66,000
5000246 SUNY BROOME FARES	100,000	100,000	50,000	135,000	135,000
5000333 OTHER DEPARTMENTAL CHARGEBACK	6,286	6,500	573	1,000	1,000
5000420 SUNY - OCC. CONTRACT	597,900	597,900	315,000	635 <b>,</b> 500	635 <b>,</b> 500
5000421 BINGHAMTON SD CONTRACT	248,146	247,158	149,777	292,234	292,234
5000426 MISCELLANEOUS	186	0	0	0	0
5000440 CHARGEBACK OF SERVICES PROVIDE	184,860	193,320	93,759	193,320	193,320
0000002 Departmental Income Total	3,337,119	3,395,662	1,916,587	3,574,588	3,574,588
0000003 Use of Money					
5000451 INTEREST AND EARNINGS	280	225	429	500	500
5000463 PARKING LOT	5,321	6,000	4,382	5,500	5,500
5000470 VENDING MACHINE	24,440	17,500	4,778	25,200	25,200
0000003 Use of Money Total	30,041	23,725	9,589	31,200	31,200
0000006 Sale of Prop and Comp for Loss 5000510 SALE OF SCRAP & EXCESS MATERIA	7,632	5,000	1,772	5,000	5,000
5000510 SALE OF SCRAP & EXCESS MATERIA	1,032	5,000	1,772	5,000	5,000
0000006 Sale of Prop and Comp for Loss To	tal 7,632	5,000	1,772	5,000	5,000
0000007 Misc Interfund Revenues					
5000530 REFUNDS OF PRIOR YEARS EXPENDI	2,736	0	806	0	C
5000532 PREMIUM & ACCRUED INT ON OBLIG	6,071	0	4,399	0	(
5000534 TRANSFER FROM INSURANCE RESERV	72,747	7,739	20,959	0	(
5000545 CREDIT CARD REBATES	555	400	236	500	500
5000562 TRANSFER FROM GENERAL FUND	1,847,558	1,307,329	1,307,329	961,462	961,462
5000570 EARNINGS ON TEMPORARY INVESTME	296	0	0	0	(
0000007 Misc Interfund Revenues Total	1,929,963	1,315,468	1,333,729	961,962	961,962
0000008 State Aid					
5000804 MASS TRANSIT	290,296	305,500	70,081	311,610	311,610

#### BROOME COUNTY GOVERNMENT REVENUE AND APPROPRIATION SUMMARY BY DEPARTMENT

## FUND: 2040 Transit Operating

DEPT: 31000000 Public Transportation

Account	2016 Actuals	2017 Budget	2017 YTD Actuals As of 08/30/17	2018 Budget Requested	2018 Budget Recommended
5000805 MASS TRANSIT SUPPLEMENTAL 5000849 BUSES/MASS TRANSP-CAPITAL PROJ	4,083,341 6,455	3,255,000 0	931,144 0	3,520,100 0	3,520,100
0000008 State Aid Total	4,380,092	3,560,500	1,001,225	3,831,710	3,831,710
0000009 Federal Aid					
5000901 FEDERAL AID - OTHER	9,369	2,500	2,384	2,500	2,500
5000902 MASS TRANSIT	3,609,134	3,626,715	1,920,026	3,465,500	3,465,500
5000952 ARRA DEBT REIMBURSEMENT	20,866	20,842	6,001	20,819	20,819
0000009 Federal Aid Total	3,639,369	3,650,057	1,928,411	3,488,819	3,488,819
7 Totals for Dept: 31000000	13,324,216	11,950,412	6,191,313	11,893,279	11,893,279
0000010 Personnel Service 6001000 SALARIES FULL-TIME 6001001 SALARIES PART-TIME 6001002 SALARIES TEMPORARY 6001003 SALARIES OVERTIME 6001004 SALARIES SHIFT DIFFERENTIAL	3,388,647 688,259 121,602 145,372 11,684	3,395,233 848,956 110,261 120,000 8,500	1,577,705 420,283 70,245 89,837 7,621	3,478,668 863,855 0 120,000 8,500	3,478,668 863,855 120,000 8,500
6001004 SALARIDO SATIA DITERENTIA 6001009 OTHER PERSONNEL SERVICES 0000010 Personnel Service Totals	4,355,631	0	0	0	4,47
0000040 Contractual Expenditures					
6004010 BOOKS AND SUBSCRIPTIONS	658	300	330	300	
6004010 BOOKS AND SUBSCRIPTIONS 6004011 DUPLICATING AND PRINTING RM SU	0	1,000	0	1,000	30 1,00
6004010 BOOKS AND SUBSCRIPTIONS 6004011 DUPLICATING AND PRINTING RM SU 6004012 OFFICE SUPPLIES	0 2,870	1,000 3,000	0 2,790	1,000 3,000	1,00
6004010 BOOKS AND SUBSCRIPTIONS 6004011 DUPLICATING AND PRINTING RM SU 6004012 OFFICE SUPPLIES 6004020 DPW BLDG SERVICE SUPPLIES	0 2,870 0	1,000 3,000 200	0 2,790 80	1,000 3,000 200	1,00 3,00 20
6004010 BOOKS AND SUBSCRIPTIONS 6004011 DUPLICATING AND PRINTING RM SU 6004012 OFFICE SUPPLIES 6004020 DPW BLDG SERVICE SUPPLIES 6004021 BLDG MAINTENANCE SUPPLIES	0 2,870 0 8,751	1,000 3,000 200 4,500	0 2,790 80 7,586	1,000 3,000 200 7,500	1,00 3,00 20 7,50
6004010 BOOKS AND SUBSCRIPTIONS 6004011 DUPLICATING AND PRINTING RM SU 6004012 OFFICE SUPPLIES 6004020 DPW BLDG SERVICE SUPPLIES 6004021 BLDG MAINTENANCE SUPPLIES 6004022 FUEL AND HEATING SUPPLIES	0 2,870 0 8,751 37,848	1,000 3,000 200 4,500 57,000	0 2,790 80 7,586 21,667	1,000 3,000 200 7,500 53,000	1,00 3,00 20 7,50 53,00
6004010 BOOKS AND SUBSCRIPTIONS 6004011 DUPLICATING AND PRINTING RM SU 6004012 OFFICE SUPPLIES 6004020 DPW BLDG SERVICE SUPPLIES 6004021 BLDG MAINTENANCE SUPPLIES	0 2,870 0 8,751 37,848 15,038	1,000 3,000 200 4,500 57,000 18,500	0 2,790 80 7,586 21,667 8,353	1,000 3,000 200 7,500 53,000 15,000	1,00 3,00 20 7,50 53,00 15,00
6004010 BOOKS AND SUBSCRIPTIONS 6004011 DUPLICATING AND PRINTING RM SU 6004012 OFFICE SUPPLIES 6004020 DPW BLDG SERVICE SUPPLIES 6004021 BLDG MAINTENANCE SUPPLIES 6004022 FUEL AND HEATING SUPPLIES	0 2,870 0 8,751 37,848	1,000 3,000 200 4,500 57,000	0 2,790 80 7,586 21,667 8,353 410,617	1,000 3,000 200 7,500 53,000 15,000 400,000	1,00 3,00 20 7,50 53,00 15,00 400,00
6004010 BOOKS AND SUBSCRIPTIONS 6004011 DUPLICATING AND PRINTING RM SU 6004012 OFFICE SUPPLIES 6004020 DPW BLDG SERVICE SUPPLIES 6004021 BLDG MAINTENANCE SUPPLIES 6004022 FUEL AND HEATING SUPPLIES 6004023 BLDG AND GROUNDS SUPPLIES	0 2,870 0 8,751 37,848 15,038	1,000 3,000 200 4,500 57,000 18,500	0 2,790 80 7,586 21,667 8,353	1,000 3,000 200 7,500 53,000 15,000	1,00 3,00 20 7,50 53,00 15,00 400,00
6004010 BOOKS AND SUBSCRIPTIONS 6004011 DUPLICATING AND PRINTING RM SU 6004012 OFFICE SUPPLIES 6004020 DPW BLDG SERVICE SUPPLIES 6004021 BLDG MAINTENANCE SUPPLIES 6004022 FUEL AND HEATING SUPPLIES 6004023 BLDG AND GROUNDS SUPPLIES 6004040 MOTOR EQUIPMENT SUPPLIES	0 2,870 0 8,751 37,848 15,038 458,763	1,000 3,000 200 4,500 57,000 18,500 370,000	0 2,790 80 7,586 21,667 8,353 410,617	1,000 3,000 200 7,500 53,000 15,000 400,000	1,00

#### BROOME COUNTY GOVERNMENT REVENUE AND APPROPRIATION SUMMARY BY DEPARTMENT

#### FUND: 2040 Transit Operating DEPT: 31000000 Public Transportation

Account	2016 Actuals	2017 Budget	2017 YTD Actuals As of 08/30/17	2018 Budget Requested	2018 Budget Recommended
6004048 MISC OPERATIONAL SUPPLIES	42,941	44,500	43,526	44,000	44,000
6004052 UNIFORMS	11,917	9,000	5,509	8,000	8,000
6004054 SAFETY SUPPLIES	2,716	3,500	1,884	3,000	3,000
6004056 COMPUTER EQUIPMENT (NON CAPITAL	27,253	0	0	0	(
6004100 POSTAGE AND FREIGHT	263	500	198	500	50(
6004101 TELEPHONE	0	0	4,805	16,236	16,230
6004105 DUES AND MEMBERSHIPS	2,625	2,625	2,626	2,625	2,625
6004106 GENERAL OFFICE EXPENSES	151	200	99	200	200
6004112 BLDG GROUNDS AND EQUIP REPAIR	9,197	8,000	3,840	10,000	10,000
6004113 WATER AND SEWAGE CHARGES	12,198	17,200	6,501	16,200	16,200
6004115 ELECTRIC CURRENT	66,264	88,000	38,207	82,000	82,000
6004117 BUILDING AND GROUNDS EXPENSES	49,156	35,000	27,107	41,000	41,000
6004120 KITCHEN & DINING ROOM EXPENSES	0	0	261	0	1
6004121 LAUNDRY AND DRY CLEANING EXPEN	10,552	9,000	7,280	10,500	10,50
6004130 MOTOR EQUIP REPAIRS AND MAINT	56,318	262,400	13,391	190,560	190,56
6004136 OPERATIONAL EQUIPMENT REPAIRS	1,139	1,500	70	1,500	1,50
6004137 ADVERTISING AND PROMOTION EXPE	29	23,000	449	0	
6004138 OTHER OPERATIONAL EXPENSES	126,476	120,000	138,763	121,480	121,480
6004143 TRANSPORTATION SERVICES	85,394	0	0	0	(
6004144 DIAL-A-BUS-HANDICAPPED	842,929	850,000	571,302	930,000	930,000
6004160 MILEAGE AND PARKING-LOCAL	55	50	609	50	50
6004161 TRAVEL HOTEL AND MEALS	1,913	4,000	2,095	4,000	4,00
6004162 EDUCATION AND TRAINING	845	1,000	0	1,000	1,00
6004165 ADVISORY BD/TRUSTEES EXPENSES	0	600	0	600	60
6004169 DAY TRIP MEAL REIMBURSEMENT	0	50	0	50	5
6004192 SOFTWARE MAINTENANCE	1,300	0	0	0	
6004196 COPYING MACHINE RENTALS	806	2,482	1,448	2,242	2,24
6004200 PROPERTY LOSS	7,194	1,073	2,003	0	
6004203 INSURANCE CLAIMS	65,553	6,666	18,956	0	1
6004400 MEDICAL AND PHYSICAL EXAMS	5,154	5,000	2,067	5,000	5,00
6004504 OTHER FINANCIAL SERVICES	1,999	1,827	552	1,647	1,64
6004583 TAXES ON COUNTY PROPERTY	409	0	0	0	
00040 Contractual Expenditures Totals	2,649,538	2,931,748	1,829,383	2,981,015	2,981,01
000041 Chargeback Expenses					
6004602 INSURANCE PREMIUM CHARGEBACK	289,737	230,776	115,388	169,353	169,35
6004602 INSCRACE INSCRACE CHARGEBACKS	138,696	144,905	72,453	144,425	144,42
6004614 OTHER CHARGEBACK EXPENSES	1,539	144,505	/2,455	144,425	144,42
6004619 BUILDING SERVICE CHARGEBACK	60,888	81,000	34,770	81,000	81,000
		01,000	5-1, 1, 0	01,000	01,000

#### BROOME COUNTY GOVERNMENT REVENUE AND APPROPRIATION SUMMARY BY DEPARTMENT

### FUND: 2040 Transit Operating

DEPT: 31000000 Public Transportation

Account	2016 Actuals	2017 Budget	2017 YTD Actuals As of 08/30/17	2018 Budget Requested	2018 Budget Recommended
0000041 Chargeback Expenses Totals	837,211	456,681	222,611	394,778	394,778
0000042 Depreciation					
6004801 DEPRECIATION - BUILDINGS	579,044	0	0	0	0
6004803 DEPRECIATION - IMPROV O/T BLDG	134,215	0	0	0	0
6004804 DEPRECIATION - MOTOR VEHICLES	689,071	0	101,450	0	0
6004805 DEPRECIATION - MACHINERY & EQU	39,869	0	0	0	0
0000042 Depreciation Totals	1,442,199	0	101,450	0	0
0000060 Principal on Indebtedness					
6006000 PRINCIPAL ON SERIAL BONDS	0	188,620	0	189,810	189,810
6006001 PRINCIPAL ON BANS	0	98,749	0	98,750	98,750
0000060 Principal on Indebtedness Totals	0	287,369	0	288,560	288,560
0000070 Interest on Indebtedness 6007000 INTEREST ON SERIAL BONDS	106,152	107 000	21 246	02 041	02 041
6007000 INTEREST ON SERIAL BONDS 6007001 INTEREST ON BANS	11,083	107,908 9,425	31,346 3,228	93,841 9,313	93,841 9,313
6007005 INTEREST ON CAPITAL LEASE	158	9,425	3,228	9,313	9,313
0000070 Interest on Indebtedness Totals	117,393	117,333	34,574	103,154	103,154
0000080 Employee Benefits 6008001 STATE RETIREMENT	-5,892	664,158	378,579	640,908	640,908
6008001 STATE RETIREMENT 6008002 SOCIAL SECURITY	313,456	342,946	153,284	334,242	334,242
6008002 SOCIAL SECONTIN 6008004 WORKERS COMPENSATION	522,122	533,823	266,912	561,669	561,669
6008004 WORKERS COMPENSATION 6008006 LIFE INSURANCE	1,329	1,440	200,912	1,245	1,245
6008000 HIFE INSURANCE 6008007 HEALTH INSURANCE	778,035	806,576	463,921	778,683	778,683
6008008 OPEB - HEALTH INSURANCE	119,280	0000,070	405,521	, 70, 005	, , 0, 003
6008009 RETIREE HEALTH INSURANCE	828,677	828,890	437,738	884,325	884,325
6008010 DISABILITY INSURANCE	665	957	439	792	792
6008011 UNEMPLOYMENT INSURANCE	4,675	0	4,701	0	0
6008013 HEALTH INS - RETIRE INCENTIVE	-2,348	0 0	4,701	0	0
6008015 PENSION EXPENSE	983,193	0	0	0	0
0000080 Employee Benefits Totals	3,543,192	3,178,790	1,706,354	3,201,864	3,201,864

#### BROOME COUNTY GOVERNMENT REVENUE AND APPROPRIATION SUMMARY BY DEPARTMENT

#### FUND: 2040 Transit Operating

DEPT: 31000000 Public Transportation

Account	2016 Actuals	2017 Budget	2017 YTD Actuals As of 08/30/17	2018 Budget Requested	2018 Budget Recommended
0000090 Transfers 6009002 TRANSFER TO GRANT FUND	0	495,541	451,767	452,885	452,885
0000090 Transfers Totals	0	495,541	451,767	452,885	452,885
Exp Totals for Dept: 31000000	12,945,164	11,950,412	6,511,830	11,893,279	11,893,279
Total for Dept: 31000000	379,052	0	-320,517	0	0

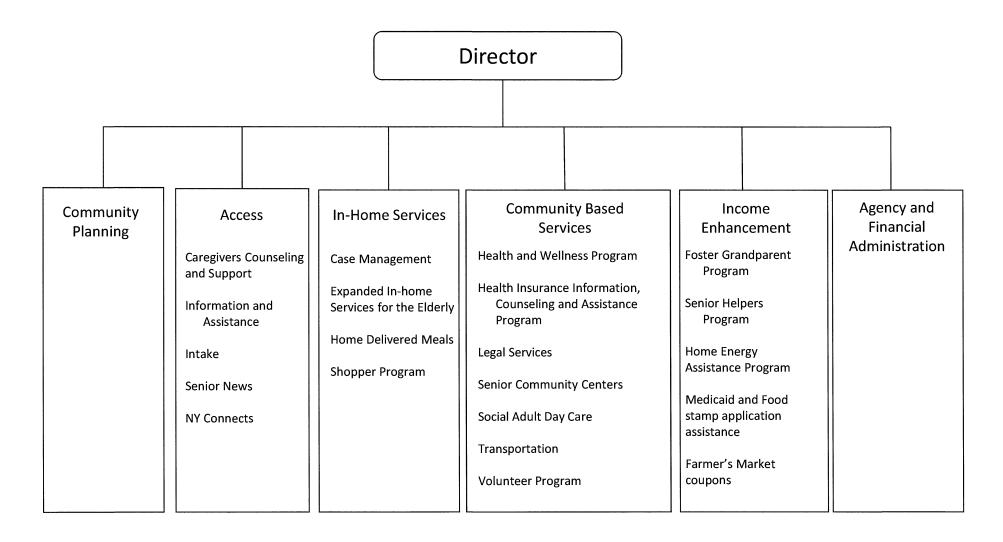
This page is intentionally left blank

ECONOMIC ASSISTANCE AND OPPORTUNITY

# Economic Assistance and Opportunity

Department/Division	Page
Office for Aging	306
Social Services	
Central Administration	312
Administrative Services	321
Support Services	325
Certification	332
Services	338
Social Service Programs	342
Veterans Services	2/10
veterans services	348

# Office for Aging



### Office for Aging

#### **Mission Statement**

To improve and enrich the quality of life for all older persons residing in Broome County by promoting the dignity and independence of the older person and ensuring comprehensive and coordinated services are readily available while fostering public awareness of the value and contribution of older persons to the community.

#### **Description**

The Broome County Office for Aging is one of 59 area agencies on aging in New York State. The agency is dedicated to being a focal point for information, advocacy, and coordination of aging services. Services are provided directly by the agency and through contracts with 18 community organizations. Through several locations and programs, the Office for Aging annually provides services to 25% of the senior population of the County.

Office for Aging services fall into four main categories.

Access

Caregiver Counseling and Support, NY Connects, Information and Assistance, Intake, and *Senior News* monthly newsletter.

In-home Services

Case Management, Expanded In-home Services for the Elderly, Home Delivered Meals, and Shopper Program.

Community Based Services

Health and Wellness Programs, Health Insurance Information, Counseling and Assistance Program, Legal Services, Senior Community Centers, Social Adult Day Care, Transportation and the Volunteer Program.

Income Enhancement

Senior Helpers Program, Foster Grandparent Program, Medicaid and Food Stamp application assistance, Farmers Market coupons, and Home Energy Assistance Program (HEAP).

#### 2018 Objectives

- To adjust services based on available funding and service requests.
- To serve as a leader in coordinating community efforts to define and prioritize needs and plan services to meet those needs of the growing senior population in Broome County.
- To continue our outreach efforts to assure we are reaching those who are most in need of service, including those who are frail, low income, minority, isolated, and those who are caregivers of seniors within our community.

#### 2018 Budget Highlights

- The Office for Aging has seen a steady decrease in the mortgage tax revenues, which is the dedicated funding stream for the agency, since late 2013. This revenue source flattened out in 2016, but at a reduced rate of what it once was. The department is submitting a budget for 2018 that does not increase county support from 2017. This was achieved by using an increase in NY Connects funding, which is designated to sustain our expanded intake system, a slight reduction in the chargeback from Central Foods, and a small increase in State Community Services for the Elderly funding.
- The submitted budget includes several decreases in expenditures and projected revenue increases. We anticipate flat or reduced funding in the Home Energy Assistance Program. We continue to look for ways that we can save additional dollars.

Office for Aging 34010006			As of 7/5/2017		
		2016	Current	2018	2018
Title of Position	Grade/Unit	Actuals	Authorized	Requested	Recommended
Full-Time Positions					
Director of OFA	F Admin	1	1	1	1
Fiscal Services Administrator	24 Admin	1	1	1	1
Caseworker	16 CSEA	1	1	1	1
Secretary	13 CSEA	1	1	1	1
Keyboard Specialist*	8 CSEA	1	1	0	0
Account Clerk	7 CSEA	1	1	1	1
Total Full-Time Position	15	6	6	5	5
Part-Time Positions					
Senior Account Clerk	9 CSEA	1	1	1	1
Leisure Time Activities Leader	7 CSEA	1	1	1	1
Total Part-Time Position	15	2	2	2	2
Total Positions	=	8	8	7	7

\*Unfunded on 2017, abolished 2018

#### BROOME COUNTY GOVERNMENT REVENUE AND APPROPRIATION SUMMARY BY DEPARTMENT

#### FUND: 1010 General Operating DEPT: 34000000 Office for Aging

Account	2016 Actuals	2017 Budget	2017 YTD Actuals As of 08/30/17	2018 Budget Requested	2018 Budget Recommended
0000002 Departmental Income					
5000106 MORTGAGE TAX 5000324 OFA CHARGEBACKS 1-3	1,031,045 122,358	1,050,000 150,865	545,616 77,329	1,050,000 149,019	1,050,000 149,019
0000002 Departmental Income Total	1,153,403	1,200,865	622,945	1,199,019	1,199,019
0000007 Misc Interfund Revenues					
5000545 CREDIT CARD REBATES	491	0	203	0	1
5000546 Trust Account Inflows	106,206	0	0	0	
0000007 Misc Interfund Revenues Total	106,697	0	203	0	
7 Totals for Dept: 34000000	1,260,100	1,200,865	623,148	1,199,019	1,199,01
0000010 Personnel Service 6001000 SALARIES FULL-TIME	250,085	256,608	154,634	260,483	260,48
	250,085 35,926	256,608 48,695	154,634 27,432	260,483 46,015	260,48 46,01
6001000 SALARIES FULL-TIME					46,01
6001000 SALARIES FULL-TIME 6001001 SALARIES PART-TIME	35,926	48,695	27,432	46,015	
6001000 SALARIES FULL-TIME 6001001 SALARIES PART-TIME 0000010 Personnel Service Totals	35,926	48,695	27,432	46,015	46,01
6001000 SALARIES FULL-TIME 6001001 SALARIES PART-TIME 00000010 Personnel Service Totals 00000040 Contractual Expenditures 6004010 BOOKS AND SUBSCRIPTIONS 6004012 OFFICE SUPPLIES	35,926 286,011 205 2,631	48,695 305,303 224 2,997	27,432 182,066 0 733	46,015	46,01 306,49 22 2,97
6001000 SALARIES FULL-TIME 6001001 SALARIES PART-TIME 0000010 Personnel Service Totals 0000040 Contractual Expenditures 6004010 BOOKS AND SUBSCRIPTIONS 6004012 OFFICE SUPPLIES 6004021 BLDG MAINTENANCE SUPPLIES	35,926 286,011 205 2,631 0	48,695 305,303 224 2,997 100	27,432 182,066 0 733 33	46,015 306,498 224 2,978 100	46,01 306,49 22 2,97 10
6001000 SALARIES FULL-TIME 6001001 SALARIES PART-TIME 0000010 Personnel Service Totals 0000040 Contractual Expenditures 6004010 BOOKS AND SUBSCRIPTIONS 6004012 OFFICE SUPPLIES 6004021 BLDG MAINTENANCE SUPPLIES 6004022 FUEL AND HEATING SUPPLIES	35,926 286,011 205 2,631 0 8,051	48,695 305,303 224 2,997 100 16,000	27,432 182,066 0 733 33 7,047	46,015 306,498 224 2,978 100 13,500	46,01 306,49 22 2,97 10 13,50
6001000 SALARIES FULL-TIME 6001001 SALARIES PART-TIME 0000010 Personnel Service Totals 0000040 Contractual Expenditures 6004010 BOOKS AND SUBSCRIPTIONS 6004012 OFFICE SUPPLIES 6004021 BLDG MAINTENANCE SUPPLIES 6004022 FUEL AND HEATING SUPPLIES 6004023 BLDG AND GROUNDS SUPPLIES	35,926 286,011 205 2,631 0 8,051 1,053	48,695 305,303 224 2,997 100 16,000 850	27,432 182,066 733 33 7,047 598	46,015 306,498 224 2,978 100 13,500 750	46,01 306,49 22 2,97 10 13,50 75
6001000 SALARIES FULL-TIME 6001001 SALARIES PART-TIME 0000010 Personnel Service Totals 0000040 Contractual Expenditures 6004010 BOOKS AND SUBSCRIPTIONS 6004012 OFFICE SUPPLIES 6004021 BLDG MAINTENANCE SUPPLIES 6004022 FUEL AND HEATING SUPPLIES 6004023 BLDG AND GROUNDS SUPPLIES 6004048 MISC OPERATIONAL SUPPLIES	35,926 286,011 205 2,631 0 8,051 1,053 553	48,695 305,303 224 2,997 100 16,000 850 1,056	27,432 182,066 0 733 33 7,047 598 379	46,015 306,498 224 2,978 100 13,500 750 991	46,01 306,49 22 2,97 10 13,50 75 99
6001000 SALARIES FULL-TIME 6001001 SALARIES PART-TIME 0000010 Personnel Service Totals 0000040 Contractual Expenditures 6004010 BOOKS AND SUBSCRIPTIONS 6004012 OFFICE SUPPLIES 6004021 BLDG MAINTENANCE SUPPLIES 6004022 FUEL AND HEATING SUPPLIES 6004023 BLDG AND GROUNDS SUPPLIES 6004048 MISC OPERATIONAL SUPPLIES 6004053 RECREATIONAL AND ACTIVITY SUPP	35,926 286,011 205 2,631 0 8,051 1,053 553 2,749	48,695 305,303 224 2,997 100 16,000 850 1,056 0	27,432 182,066 0 733 33 7,047 598 379 0	46,015 306,498 224 2,978 100 13,500 750 991 0	46,01 306,49 2,97 10 13,55 99
6001000 SALARIES FULL-TIME 6001001 SALARIES PART-TIME 0000010 Personnel Service Totals 0000040 Contractual Expenditures 6004010 BOOKS AND SUBSCRIPTIONS 6004012 OFFICE SUPPLIES 6004021 BLDG MAINTENANCE SUPPLIES 6004022 FUEL AND HEATING SUPPLIES 6004023 BLDG AND GROUNDS SUPPLIES 6004048 MISC OPERATIONAL SUPPLIES 6004053 RECREATIONAL AND ACTIVITY SUPP 6004100 POSTAGE AND FREIGHT	35,926 286,011 205 2,631 0 8,051 1,053 553 2,749 45	48,695 305,303 224 2,997 100 16,000 850 1,056 0 25	27,432 182,066 0 733 33 7,047 598 379 0 0 0	46,015 306,498 224 2,978 100 13,500 750 991 0 25	46,01 306,49 2,97 10 13,55 99
6001000 SALARIES FULL-TIME 6001001 SALARIES PART-TIME 0000010 Personnel Service Totals 0000040 Contractual Expenditures 6004010 BOOKS AND SUBSCRIPTIONS 6004012 OFFICE SUPPLIES 6004021 BLDG MAINTENANCE SUPPLIES 6004022 FUEL AND HEATING SUPPLIES 6004023 BLDG AND GROUNDS SUPPLIES 6004048 MISC OPERATIONAL SUPPLIES 6004053 RECREATIONAL AND ACTIVITY SUPP 6004100 POSTAGE AND FREIGHT 6004101 TELEPHONE	35,926 286,011 205 2,631 0 8,051 1,053 553 2,749 45 4,238	48,695 305,303 224 2,997 100 16,000 850 1,056 0 25 4,205	27,432 182,066 0 733 33 7,047 598 379 0 0 0 2,794	46,015 306,498 224 2,978 100 13,500 750 991 0 25 4,240	46,01 306,49 2,97 10 13,50 99 2 4,24
6001000 SALARIES FULL-TIME 6001001 SALARIES PART-TIME 0000010 Personnel Service Totals 0000040 Contractual Expenditures 6004010 BOOKS AND SUBSCRIPTIONS 6004012 OFFICE SUPPLIES 6004021 BLDG MAINTENANCE SUPPLIES 6004022 FUEL AND HEATING SUPPLIES 6004023 BLDG AND GROUNDS SUPPLIES 6004023 BLDG AND GROUNDS SUPPLIES 6004048 MISC OPERATIONAL SUPPLIES 6004053 RECREATIONAL AND ACTIVITY SUPP 6004100 POSTAGE AND FREIGHT 6004101 TELEPHONE 6004105 DUES AND MEMBERSHIPS	35,926 286,011 205 2,631 0 8,051 1,053 553 2,749 45 4,238 698	48,695 305,303 224 2,997 100 16,000 850 1,056 0 25 4,205 675	27,432 182,066 0 733 33 7,047 598 379 0 0 2,794 675	46,015 306,498 224 2,978 100 13,500 750 991 0 25 4,240 675	46,01 306,49 22,97 10 13,50 29 24,24
6001000 SALARIES FULL-TIME 6001001 SALARIES PART-TIME 0000010 Personnel Service Totals 0000040 Contractual Expenditures 6004010 BOOKS AND SUBSCRIPTIONS 6004012 OFFICE SUPPLIES 6004021 BLDG MAINTENANCE SUPPLIES 6004022 FUEL AND HEATING SUPPLIES 6004023 BLDG AND GROUNDS SUPPLIES 6004023 BLDG AND GROUNDS SUPPLIES 6004023 BLDG AND GROUNDS SUPPLIES 6004048 MISC OPERATIONAL SUPPLIES 6004105 RECREATIONAL AND ACTIVITY SUPP 6004100 POSTAGE AND FREIGHT 6004101 TELEPHONE 6004105 DUES AND MEMBERSHIPS 6004106 GENERAL OFFICE EXPENSES	35,926 286,011 205 2,631 0 8,051 1,053 553 2,749 45 4,238 698 718	48,695 305,303 224 2,997 100 16,000 16,000 850 1,056 0 25 4,205 675 736	27,432 182,066 0 733 33 7,047 598 379 0 0 2,794 675 610	46,015 306,498 224 2,978 100 13,500 750 991 0 25 4,240 675 764	46,01 306,49 22 2,97 13,50 13,50 2 4,24 67 76
6001000 SALARIES FULL-TIME 6001001 SALARIES PART-TIME 0000010 Personnel Service Totals 0000040 Contractual Expenditures 6004010 BOOKS AND SUBSCRIPTIONS 6004012 OFFICE SUPPLIES 6004021 BLDG MAINTENANCE SUPPLIES 6004022 FUEL AND HEATING SUPPLIES 6004023 BLDG AND GROUNDS SUPPLIES 6004023 BLDG AND GROUNDS SUPPLIES 6004023 BLDG AND GROUNDS SUPPLIES 6004053 RECREATIONAL SUPPLIES 6004053 RECREATIONAL AND ACTIVITY SUPP 6004100 POSTAGE AND FREIGHT 6004101 TELEPHONE 6004105 DUES AND MEMBERSHIPS 6004106 GENERAL OFFICE EXPENSES 6004113 WATER AND SEWAGE CHARGES	35,926 286,011 205 2,631 0 8,051 1,053 553 2,749 45 4,238 698 718 1,514	48,695 305,303 224 2,997 100 16,000 850 1,056 0 25 4,205 675 736 1,850	27,432 182,066 0 733 33 7,047 598 379 0 0 2,794 675 610 1,094	46,015 306,498 224 2,978 100 13,500 750 991 0 25 4,240 675 764 1,750	46,01 306,49 22 2,97 10 13,50 75 99 2 4,24 67 76 1,75
6001000 SALARIES FULL-TIME 6001001 SALARIES PART-TIME 0000010 Personnel Service Totals 0000040 Contractual Expenditures 6004010 BOOKS AND SUBSCRIPTIONS 6004012 OFFICE SUPPLIES 6004021 BLDG MAINTENANCE SUPPLIES 6004022 FUEL AND HEATING SUPPLIES 6004023 BLDG AND GROUNDS SUPPLIES 6004023 BLDG AND GROUNDS SUPPLIES 6004023 BLDG AND GROUNDS SUPPLIES 6004048 MISC OPERATIONAL SUPPLIES 6004105 RECREATIONAL AND ACTIVITY SUPP 6004100 POSTAGE AND FREIGHT 6004101 TELEPHONE 6004105 DUES AND MEMBERSHIPS 6004106 GENERAL OFFICE EXPENSES	35,926 286,011 205 2,631 0 8,051 1,053 553 2,749 45 4,238 698 718	48,695 305,303 224 2,997 100 16,000 16,000 850 1,056 0 25 4,205 675 736	27,432 182,066 0 733 33 7,047 598 379 0 0 2,794 675 610	46,015 306,498 224 2,978 100 13,500 750 991 0 25 4,240 675 764	46,01 306,49 22 2,97 13,50 13,50 2 4,24 67 76

#### BROOME COUNTY GOVERNMENT REVENUE AND APPROPRIATION SUMMARY BY DEPARTMENT

#### FUND: 1010 General Operating DEPT: 34000000 Office for Aging

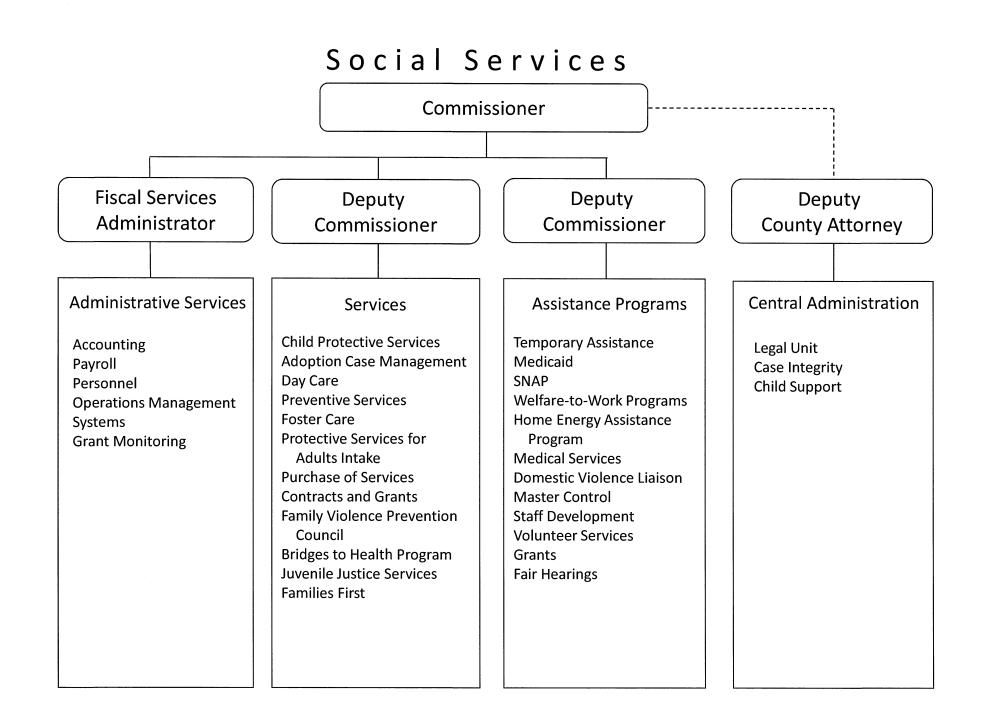
Account	2016 Actuals	2017 Budget	2017 YTD Actuals As of 08/30/17	2018 Budget Requested	2018 Budget Recommended
6004138 OTHER OPERATIONAL EXPENSES	1,282	1,443	1,212	1,865	1,865
6004139 Trust Account Outflows	8,995	0	0	0	0
6004165 ADVISORY BD/TRUSTEES EXPENSES	220	175	75	150	150
6004196 COPYING MACHINE RENTALS	1,168	2,520	1,629	2,520	2,520
6004312 FOSTER CARE HOMES/INSTITUTE-CW	9	0	10	0	0
6004504 OTHER FINANCIAL SERVICES	456	900	0	900	900
0000040 Contractual Expenditures Totals	99,460	99,260	53,625	85,001	85,001
0000041 Chargeback Expenses 6004602 INSURANCE PREMIUM CHARGEBACK	4,963	5,434	2,717	3,319	3,319
6004602 INSURANCE FREMION CHARGEBACK	4, 505		2,111		
0000041 Chargeback Expenses Totals	4,963	5,434	2,717	3,319	3,319
0000060 Principal on Indebtedness	1 005	0	0	0	0
6006008 PRINCIPAL ON CAPITAL LEASE	1,035	0	0	0	0
0000060 Principal on Indebtedness Totals	1,035	0	0	0	0
0000070 Interest on Indebtedness 6007005 INTEREST ON CAPITAL LEASE	525	0	0	0	0
				0	0
0000070 Interest on Indebtedness Totals	525	0	0	0	0
0000080 Employee Benefits					
6008001 STATE RETIREMENT	46,242	46,672	27,018	47,389	47,389
6008002 SOCIAL SECURITY	20,363	23,355	12,985	23,448	23,448
6008004 WORKERS COMPENSATION	3,988	4,120	2,086	15,760	15,760
6008006 LIFE INSURANCE	100	105	70	105	105
6008007 HEALTH INSURANCE	74,995	80,199	38,375	69,585	69,585
6008009 RETIREE HEALTH INSURANCE	358,119	366,479	183,633	370,681	370,681
6008010 DISABILITY INSURANCE	367	435	268	440 0	440 0
6008011 UNEMPLOYMENT INSURANCE 6008013 HEALTH INS - RETIRE INCENTIVE	350 11,353	0	-6,228	0	0
	11,333				
0000080 Employee Benefits Totals	515,877	521,365	258,207	527,408	527,408

0000090 Transfers

#### BROOME COUNTY GOVERNMENT REVENUE AND APPROPRIATION SUMMARY BY DEPARTMENT

#### FUND: 1010 General Operating DEPT: 34000000 Office for Aging

Account	2016 Actuals	2017 Budget	2017 YTD Actuals As of 08/30/17	2018 Budget Requested	2018 Budget Recommended
6009002 TRANSFER TO GRANT FUND 0000090 Transfers Totals	778,582	804,654	786,034	783,840	763,840
Exp Totals for Dept: 34000000	1,686,453	1,736,016	1,282,649	1,706,066	1,686,066
Total for Dept: 34000000	-426,353	-535,151	-659,501	-507,047	-487,047



### Social Services Central Administration – 35020006

#### **Mission Statement**

#### Staff Development

The Staff Development, Planning, and Volunteer Services Unit are committed to improving the organization through its employees and to provide services and resources that enable the organization to realize its goals. This division is results-oriented and focuses on continuous improvement in training, planning, and volunteer services.

#### Family Violence Prevention Council

The mission of the Family Violence Prevention Council is to reduce the incidence and severity of family violence in Broome County including child abuse and neglect, domestic violence, and elder abuse by developing and implementing a comprehensive, coordinated community program for preventing, as well as identifying, assessing, and treating all forms of family violence.

#### **Operations**

The Operations Unit is committed to providing quality service and support to the staff and customers of the organization. This unit focuses on continuous improvement in safety and environmental concerns for the organization.

### **Description**

#### Staff Development

The Staff Development and Planning Unit are located in Suite 203 on the second floor of the Main Street office and serve all employees of the department. The development and maintenance of the department's educational program is a major function of the unit. In addition to the specific duties performed by the unit related to training, planning, and volunteer services, the unit is considered the lead office for major initiatives such as process re-engineering, grant writing, organizational communication, and team facilitation.

### Family Violence Prevention Council

The Family Violence Prevention Council office and staff are located in the lower level of the Thomas P. Hoke Human Services Building. There are approximately forty members of the council and an additional group of volunteers that are members to the ten standing committees of the council. Members of the council serve a threeyear term and the council meets at least six times per year. Committees convene at least six times per year. In 2015, the Council celebrated thirty years of collaborating with the community in addressing family violence in Broome County.

#### **Operations**

The Operations Office is located on the second floor of the Main Street office and serves all employees of the department. Operations include janitorial, maintenance, and courier and mail service, as well as scheduling and maintenance of the agency fleet for staff use in local and out of County travel. Operations tracks and maximizes fleet operations and monitors conditions for safety, security, and cleanliness. In addition, facility projects are coordinated with the landlord, the Department of Public Works, and vendors.

#### 2018 Objectives

#### Staff Development

### Training

- > Provide mandatory training programs to all new employees.
- Maintain educational opportunities for employees through SUNY Broome and Binghamton University.
- Provide optimum uses of electronic communication options throughout the training curriculum.

### Volunteer Services

Maintain and/or increase the current level of volunteer service to the department.

### Family Violence Prevention Council

The council has five functions.

### Interagency Coordination and Management of Cases

Provide interagency coordination to maximize institutional responses to family violence by encouraging and/or developing mechanisms to facilitate sharing of information among agencies and coordinating the management of cases.

### **Program Development**

Encourage and support the coordinated development of programs and services to provide prompt professional crisis intervention, treatment and prevention services for family violence, the county will review and assess community needs and develop and implement a plan to address those needs.

### **Training of Professionals**

Facilitate early intervention in instances of suspected family violence by: supporting and/or providing training for all professionals to increase their skills in identification/assessment, reporting/referral procedures, and appropriate responses.

### **Community Education**

To facilitate the expansion, development, and implementation of education and public information programs designed to inform the community of critical family violence issues, heighten community awareness of resources available to prevent and treat family violence, promote community support for actions directed toward preventing, and responding to family violence.

### Advocacy

To affect the formulation of local, state, and federal policy and legislation relating to all aspects of family violence including funding for programs.

The work of the ten committees focuses on these functions.

### **Operations**

- > Maximize the high level of fleet usage.
- Purge and destroy old documents and provide for high-density filing systems.

### 2018 Budget Highlights

### Staff Development

None.

### Family Violence Prevention Council

Projects of the Family Violence Prevention Council are funded by donations from the community.

,

### **Operations**

None.

Title of Position         Grade/Unit         2016 Actuals         Current Authorized         2018 Requested         2018 Recommended           Full-Time Positions	Social Services/Central Administration 35020006			As of 7/5/2017		
Full-Time Positions         Commissioner of Social Services*       J Admin       1       1       1       1         Staff Development Director       21 BAPA       1       1       1       1         Family Violence Prevention Coordinator       20 CSEA       1       1       1       1         Staff Development Specialist       17 CSEA       1       1       1       1         Staff Development Specialist       17 CSEA       1       1       1       1         Secretary       13 CSEA       1       1       1       1         Secretary       9 CSEA       1       1       1       1         Courier       9 CSEA       1       1       1       1         Custodial Worker       AFSCME       1       1       1       1         Total Full-Time Positions       8 CSEA       1       1			2016		2018	2018
Commissioner of Social Services*       J Admin       1       1       1       1         Staff Development Director       21 BAPA       1       1       1       1         Family Violence Prevention Coordinator       20 CSEA       1       1       1       1         Staff Development Specialist       17 CSEA       1       1       1       1         Staff Development Specialist       17 CSEA       1       1       1       1         Secretary       13 CSEA       1       1       1       1         Social Services Operations Coordinator       13 CSEA       1       1       1       1         Secretary       13 CSEA       1       1       1       1       1         Social Services Examiner       13 CSEA       1       1       1       1         Courier       9 CSEA       1       1       1       1         Keyboard Specialist       8 CSEA       1       1       1       1         Custodial Worker       AFSCME       1       1       1       1         Part-Time Positions       10       10       10       10       10         Part-Time Positions       8 CSEA       1       <	Title of Position	Grade/Unit	<u>Actuals</u>	<u>Authorized</u>	<b>Requested</b>	<u>Recommended</u>
Staff Development Director       21 BAPA       1       1       1       1         Family Violence Prevention Coordinator       20 CSEA       1       1       1       1         Staff Development Specialist       17 CSEA       1       1       1       1         Staff Development Specialist       17 CSEA       1       1       1       1         Secretary       13 CSEA       1       1       1       1         Social Services Operations Coordinator       13 CSEA       1       1       1       1         Senior Social Services Examiner       13 CSEA       1       1       1       1         Courier       9 CSEA       1       1       1       1       1         Courier       9 CSEA       1       1       1       1       1         Custodial Worker       AFSCME       1       1       1       1       1         Total Full-Time Positions       10       10       10       10       10       10         Part-Time Positions       8 CSEA       1       1       1       1       1       1         Custodial Worker       8 CSEA       1       1       1       1       1	Full-Time Positions					
Family Violence Prevention Coordinator20 CSEA1111Staff Development Specialist17 CSEA1111Secretary13 CSEA1111Social Services Operations Coordinator13 CSEA1111Senior Social Services Examiner13 CSEA1111Courier9 CSEA11111Keyboard Specialist8 CSEA11111Custodial WorkerAFSCME11111Total Full-Time Positions8 CSEA11111Keyboard Specialist8 CSEA11111Data Full-Time Positions101010101010	Commissioner of Social Services*	J Admin	1	1	1	1
Staff Development Specialist17 CSEA1111Secretary13 CSEA1111Social Services Operations Coordinator13 CSEA111Senior Social Services Examiner13 CSEA111Courier9 CSEA1111Keyboard Specialist8 CSEA1111Custodial WorkerAFSCME1111Total Full-Time Positions1010101010Part-Time PositionsKeyboard Specialist8 CSEA111Total Part-Time Positions8 CSEA1111Total Part-Time Positions11111	Staff Development Director	21 BAPA	1	1	1	1
Secretary13 CSEA1111Social Services Operations Coordinator13 CSEA1111Senior Social Services Examiner13 CSEA1111Courier9 CSEA11111Keyboard Specialist8 CSEA11111Custodial WorkerAFSCME11111Total Full-Time Positions1010101010Part-Time PositionsKeyboard Specialist8 CSEA1111Total Part-Time Positions8 CSEA1111	Family Violence Prevention Coordinator	20 CSEA	1	1	1	1
Social Services Operations Coordinator13 CSEA1111Senior Social Services Examiner13 CSEA1111Courier9 CSEA1111Keyboard Specialist8 CSEA1111Custodial WorkerAFSCME1111Total Full-Time Positions1010101010Part-Time PositionsKeyboard Specialist8 CSEA111Total Part-Time Positions1111	Staff Development Specialist	17 CSEA	1	1	1	1
Senior Social Services Examiner13 CSEA1111Courier9 CSEA11111Keyboard Specialist8 CSEA11111Custodial WorkerAFSCME11111Total Full-Time Positions1010101010Part-Time PositionsKeyboard Specialist8 CSEA111Total Part-Time Positions1111Total Part-Time Positions1111	Secretary	13 CSEA	1	1	1	1
Courier9 CSEA111Keyboard Specialist8 CSEA111Custodial WorkerAFSCME111Total Full-Time Positions101010Part-Time PositionsKeyboard Specialist8 CSEA11Total Part-Time Positions8 CSEA111Total Part-Time Positions1111	Social Services Operations Coordinator	13 CSEA	1	1	1	1
Keyboard Specialist8 CSEA111Custodial WorkerAFSCME111Total Full-Time Positions101010Part-Time PositionsKeyboard Specialist8 CSEA11Total Part-Time Positions8 CSEA111Total Part-Time Positions1111	Senior Social Services Examiner	13 CSEA	1	1	1	1
Custodial WorkerAFSCME111Total Full-Time Positions10101010Part-Time Positions Keyboard Specialist8 CSEA111Total Part-Time Positions1111	Courier	9 CSEA	1	1	1	1
Total Full-Time Positions101010Part-Time Positions Keyboard Specialist8 CSEA111Total Part-Time Positions1111	Keyboard Specialist	8 CSEA	1	1	1	1
Part-Time PositionsKeyboard Specialist8 CSEA111Total Part-Time Positions1111	Custodial Worker	AFSCME	1	1	1	1
Keyboard Specialist8 CSEA111Total Part-Time Positions1111	Total Full-Time Positio	ons	10	10	10	10
Total Part-Time Positions111	Part-Time Positions					
	Keyboard Specialist	8 CSEA	1	1	1	1
Total Positions         11         11         11	Total Part-Time Positio	ons —	1	1	1	1
	Total Positions		11	11	11	11

\* One position shared with and partially funded by the Mental Health Department

#### BROOME COUNTY GOVERNMENT REVENUE AND APPROPRIATION SUMMARY BY DEPARTMENT AND DIVISION

#### FUND: 1010 General Operating DEPT: 35000000 Social Services

Account	2016 Actuals	2017 Budget	2017 YTD Actuals As of 08/30/17	2018 Budget Requested	2018 Budget Recommended
0000002 Departmental Income					
5000152 REPAYMENTS OF TANF	938,429	1,040,644	644,485	1,001,485	1,001,485
5000239 CSE PLACEMENTS	310,030	282,240	252,227	289,536	289,536
5000312 RENTAL CHARGEBACKS	50,694	54,061	28,431	55,937	55,937
5000331 CHARGEBACK TO GRANTS	425,168	443,032	142,277	477,520	477,520
5000333 OTHER DEPARTMENTAL CHARGEBACK	6,244	38,136	36,568	38,142	38,142
5000426 MISCELLANEOUS	3,705	3,859	1,207	1,869	1,869
0000002 Departmental Income Totals	1,734,270	1,861,972	1,105,195	1,864,489	1,864,489
0000003 Use of Money					
5000451 INTEREST AND EARNINGS	32,359	36,423	11,639	35,052	35,052
5000471 COMMISSIONS	1,940	1,953	954	2,007	2,007
0000003 Use of Money Totals	34,299	38,376	12,593	37,059	37,059
					<u>_</u>
5000518 SALE OF EQUIPMENT	1,217 tals 1,217	0	0	0	0
0000006 Sale of Prop and Comp for Loss 5000518 SALE OF EQUIPMENT 0000006 Sale of Prop and Comp for Loss To					
5000518 SALE OF EQUIPMENT 0000006 Sale of Prop and Comp for Loss To 0000007 Misc Interfund Revenues	tals 1,217	0	0	0	0
5000518 SALE OF EQUIPMENT 0000006 Sale of Prop and Comp for Loss To 0000007 Misc Interfund Revenues 5000533 UNCLASSIFIED REVENUES	tals 1,217 27,803	0	0	0	0
5000518 SALE OF EQUIPMENT 0000006 Sale of Prop and Comp for Loss To 0000007 Misc Interfund Revenues 5000533 UNCLASSIFIED REVENUES 5000534 TRANSFER FROM INSURANCE RESERV	27,803 20,539	0 22,989 2,918	0 28,032 5,495	0 24,057 0	24,057 C
5000518 SALE OF EQUIPMENT 0000006 Sale of Prop and Comp for Loss To 0000007 Misc Interfund Revenues 5000533 UNCLASSIFIED REVENUES 5000534 TRANSFER FROM INSURANCE RESERV 5000545 CREDIT CARD REBATES	27,803 20,539 307	0 22,989 2,918 0	0 28,032 5,495 111	0 24,057 0 0	24,057 C
5000518 SALE OF EQUIPMENT 0000006 Sale of Prop and Comp for Loss To 0000007 Misc Interfund Revenues 5000533 UNCLASSIFIED REVENUES 5000534 TRANSFER FROM INSURANCE RESERV	27,803 20,539	0 22,989 2,918	0 28,032 5,495	0 24,057 0	0 24,057 0 0
5000518 SALE OF EQUIPMENT 0000006 Sale of Prop and Comp for Loss To 0000007 Misc Interfund Revenues 5000533 UNCLASSIFIED REVENUES 5000534 TRANSFER FROM INSURANCE RESERV 5000545 CREDIT CARD REBATES 5000546 Trust Account Inflows	27,803 20,539 307	0 22,989 2,918 0	0 28,032 5,495 111	0 24,057 0 0	0 24,057 0 0 0
5000518 SALE OF EQUIPMENT 0000006 Sale of Prop and Comp for Loss To 0000007 Misc Interfund Revenues 5000533 UNCLASSIFIED REVENUES 5000534 TRANSFER FROM INSURANCE RESERV 5000545 CREDIT CARD REBATES 5000546 Trust Account Inflows 0000007 Misc Interfund Revenues Totals	27,803 20,539 307 13,509	0 22,989 2,918 0 0 25,907	0 28,032 5,495 111 0 33,638	0 24,057 0 0 0 24,057	0 24,057 0 0 0 24,057
5000518 SALE OF EQUIPMENT 0000006 Sale of Prop and Comp for Loss To 0000007 Misc Interfund Revenues 5000533 UNCLASSIFIED REVENUES 5000534 TRANSFER FROM INSURANCE RESERV 5000545 CREDIT CARD REBATES	27,803 20,539 307 13,509	0 22,989 2,918 0 0	0 28,032 5,495 111 0	0 24,057 0 0 0	
5000518 SALE OF EQUIPMENT 0000006 Sale of Prop and Comp for Loss To 0000007 Misc Interfund Revenues 5000533 UNCLASSIFIED REVENUES 5000534 TRANSFER FROM INSURANCE RESERV 5000545 CREDIT CARD REBATES 5000546 Trust Account Inflows 0000007 Misc Interfund Revenues Totals 0000008 State Aid 5000855 SOCIAL SERVICES ADMINISTRATION	27,803 20,539 307 13,509 62,158	0 22,989 2,918 0 0 25,907	0 28,032 5,495 111 0 33,638	0 24,057 0 0 0 24,057	24,057 C C 24,057 24,057 6,040,149
5000518 SALE OF EQUIPMENT 0000006 Sale of Prop and Comp for Loss To 0000007 Misc Interfund Revenues 5000533 UNCLASSIFIED REVENUES 5000545 CREDIT CARD REBATES 5000546 Trust Account Inflows 0000007 Misc Interfund Revenues Totals 0000008 State Aid 5000855 SOCIAL SERVICES ADMINISTRATION 0000008 State Aid Totals	tals 1,217 27,803 20,539 307 13,509 62,158 5,297,419	0 22,989 2,918 0 0 25,907 6,737,995	0 28,032 5,495 111 0 33,638 2,550,347	0 24,057 0 0 0 24,057 6,040,149	24,057 (0 (0 (0 (0) (0) (0) (0) (0) (0) (0) (0
5000518 SALE OF EQUIPMENT 0000006 Sale of Prop and Comp for Loss To 0000007 Misc Interfund Revenues 5000533 UNCLASSIFIED REVENUES 5000534 TRANSFER FROM INSURANCE RESERV 5000545 CREDIT CARD REBATES 5000546 Trust Account Inflows 0000007 Misc Interfund Revenues Totals 0000008 State Aid	tals 1,217 27,803 20,539 307 13,509 62,158 5,297,419	0 22,989 2,918 0 0 25,907 6,737,995	0 28,032 5,495 111 0 33,638 2,550,347	0 24,057 0 0 0 24,057 6,040,149	24,057 C C 24,057

#### BROOME COUNTY GOVERNMENT REVENUE AND APPROPRIATION SUMMARY BY DEPARTMENT AND DIVISION

#### FUND: 1010 General Operating DEPT: 35000000 Social Services

Account	2016 Actuals	2017 Budget	2017 YTD Actuals As of 08/30/17	2018 Budget Requested	2018 Budget Recommended
0000009 Federal Aid Totals	10,218,899	10,358,058	6,201,968	10,208,866	10,208,866
Rev Total for Div: 3502	17,348,262	19,022,308	9,903,741	18,174,620	18,174,620
0000010 Personnel Service					
6001000 SALARIES FULL-TIME	511,165	516,463	332,514	512,338	512,338
6001001 SALARIES PART-TIME	14,030	14,642	8,986	15,444	15,444
6001009 OTHER PERSONNEL SERVICES	275	275	275	275	275
0000010 Personnel Service Totals	525,470	531,380	341,775	528,057	528,057
0000040 Contractual Expenditures					
6004010 BOOKS AND SUBSCRIPTIONS	2,358	1,600	284	1,500	1,500
6004012 OFFICE SUPPLIES	6,756	10,475	5,334	10,000	10,000
6004020 DPW BLDG SERVICE SUPPLIES	0	600	0	0	0
6004022 FUEL AND HEATING SUPPLIES	13,597	24,307	11,272	18,710	18,710
6004023 BLDG AND GROUNDS SUPPLIES	16,417	15,940	8,770	17,000	17,000
6004045 TRAINING AND EDUCATIONAL SUPPL	2,256	1,500	1,455	2,000	2,000
6004046 GAS OIL GREASE AND DIESEL FUEL	1,109	2,500	1,382	2,000	2,000
6004054 SAFETY SUPPLIES	200	360	80	160	160
6004055 COMPUTER SOFTWARE AND SUPPLIES 6004100 POSTAGE AND FREIGHT	7,790 86	0 5,000	0	0 1,500	0 1,500
6004100 FOSTAGE AND FREIGHT	35,303	565	1,980	1,215	1,215
6004105 DUES AND MEMBERSHIPS	5,179	6,040	1,335	6,040	6,040
6004106 GENERAL OFFICE EXPENSES	3,306	3,500	1,133	3,500	3,500
6004111 BUILDING AND LAND RENTAL	805,503	821,795	616,346	838,230	838,230
6004115 ELECTRIC CURRENT	101,672	101,472	57,999	98,598	98,598
6004117 BUILDING AND GROUNDS EXPENSES	33,670	28,000	55,495	57,472	57,472
6004137 ADVERTISING AND PROMOTION EXPE	17,427	2,500	1,500	1,000	1,000
6004138 OTHER OPERATIONAL EXPENSES	1,188	1,000	239	1,000	1,000
6004139 Trust Account Outflows	4,166	0	0	0	0
6004160 MILEAGE AND PARKING-LOCAL	742	210	297	210	210
6004161 TRAVEL HOTEL AND MEALS	881	1,000	692	1,000	1,000
6004162 EDUCATION AND TRAINING	1,250	1,000	189	1,000	1,000
6004164 NON-EMPLOYEE TRAVEL HOTEL & ME	4,431	7,020	2,578	4,914	4,914
6004165 ADVISORY BD/TRUSTEES EXPENSES	0	1,900	0	0	0
6004168 OTHER PERSONNEL EXPENSES	60	120	0	120	120

#### BROOME COUNTY GOVERNMENT REVENUE AND APPROPRIATION SUMMARY BY DEPARTMENT AND DIVISION

#### FUND: 1010 General Operating DEPT: 35000000 Social Services

Account	2016 Actuals	2017 Budget	2017 YTD Actuals As of 08/30/17	2018 Budget Requested	2018 Budget Recommended
6004169 DAY TRIP MEAL REIMBURSEMENT	8	300	0	200	200
6004196 COPYING MACHINE RENTALS	17,281	24,036	16,868	24,036	24,036
6004200 PROPERTY LOSS	8,539	1,168	3,233	0	21,030
6004203 INSURANCE CLAIMS	12,000	1,751	2,262	0	0
6004500 ACCTG AND COST ALLOCATION SERV	7,000	7,000	7,000	7,000	7,000
6004573 OTHER FEES FOR SERVICES	70,555	107,012	16,438	87,608	87,608
6004591 CASH SHORT AND OVER	3	0	10,100	0	0,000
6005003 DISCOVERY CENTER	5,000	5,000	0	5,000	5,000
6005016 BROOME CO COOP EXT ASSN	356,539	406,832	305,124	406,832	406,832
0000040 Contractual Expenditures Totals	1,542,272	1,591,503	1,119,285	1,597,845	1,597,845
0000041 Chargeback Expenses					
6004602 INSURANCE PREMIUM CHARGEBACK	22,835	40,698	20,349	44,387	44,387
6004604 DPW SECURITY CHARGEBACKS	1,292,927	1,358,818	649,337	1,381,224	1,381,224
6004605 COUNTY ATTORNEY CHARGEBACKS	1,114,170	1,153,936	498,167	1,207,393	1,207,393
6004606 TELEPHONE BILLING ACCOUNT	16,929	11,501	8,877	16,331	16,331
6004609 DATA PROCESSING CHARGEBACKS	477,010	495,847	251,958	518,912	518,912
6004610 PERSONNEL SERVICES CHARGEBACKS	35,044	0	0	0	0
6004614 OTHER CHARGEBACK EXPENSES	11,884	5,718	11,705	8,178	8,178
6004615 GASOLINE CHARGEBACK	23,868	31,500	12,513	31,500	31,500
6004616 FLEET SERVICE CHARGEBACK	54,264	60,374	60,374	63,000	63,000
6004617 DUPLICATING/PRINTING CHARGEBAC	27,801	32,445	21,599	35,751	35,751
6004618 OFFICE SUPPLIES CHARGEBACK	104,140	117,197	62,240	133,146	133,146
6004619 BUILDING SERVICE CHARGEBACK	75,445	95,000	41,611	95,000	95,000
6004626 TRANSPORTATION SERVICES CHARGE	75,279	82,743	82,743	68,724	68,724
0000041 Chargeback Expenses Totals	3,331,596	3,485,777	1,721,473	3,603,546	3,603,546
0000060 Principal on Indebtedness					
6006008 PRINCIPAL ON CAPITAL LEASE	6,284	0	0	0	0
0000060 Principal on Indebtedness Totals	6,284	0	0	0	0
0000070 Interest on Indebtedness					
6007005 INTEREST ON CAPITAL LEASE	1,807	0	0	0	0
0000070 Interest on Indebtedness Totals	1,807	0	0	0	0

#### BROOME COUNTY GOVERNMENT REVENUE AND APPROPRIATION SUMMARY BY DEPARTMENT AND DIVISION

#### FUND: 1010 General Operating

#### DEPT: 35000000 Social Services

	001.0	0017	2017	2018	2018
Account	2016 Actuals	2017 Budget	YTD Actuals As of 08/30/17	Budget Requested	Budget Recommended
0000080 Employee Benefits 6008001 STATE RETIREMENT	97,504	93,976	53,666	91,699	91,699
6008002 SOCIAL SECURITY	37,911	40,630	24,640	40,373	40,373
6008002 SOCIAL SECONTIN 6008004 WORKERS COMPENSATION	4,963	9,338	3,136	9,708	9,708
6008006 LIFE INSURANCE	161	165	105	165	165
6008007 HEALTH INSURANCE	98,581	102,051	61,797	107,596	107,596
6008009 RETIREE HEALTH INSURANCE	68,896	68,847	34,190	77,834	77,834
6008010 DISABILITY INSURANCE	632	696	419	704	704
0000080 Employee Benefits Totals	308,648	315,703	177,953	328,079	328,079
> Total for Div: 3502	5,716,077	5,924,363	3,360,486	6,057,527	6,057,527
tal for Div: 3500000	11,632,185	13,097,945	6,543,255	12,117,093	12,117,093

### Social Services Administrative Services - 35010006

#### **Mission Statement**

The Administrative Services Unit of the Department of Social Services ensures the department's compliance with fiscal and operation policies dictated by the federal and state governments regarding claims and revenue. It is this department's goal to assist county government in understanding and pursuing the most advantageous use of our welfare funding.

### **Description**

Administrative Services is responsible for a variety of functions. Including budget preparation, fiscal planning, accounting, security, operations management, resources, third party health insurance, and personnel as provided for in Article XVII (1) (a) of the New York State Constitution, and various sections, Title 18 of the New York State Code Rules and Regulations.

### 2018 Objectives

- Prepare a budget that will meet the needs of our clients and be financially sound.
- Provide timely and accurate payments to clients and to providers on behalf of our clients in all program areas.
- Prepare monthly claims for state and federal reimbursement of program and administrative expenditures.
- > Assist external auditors in their audit of department records.
- Maintain individual personnel files for all employees which includes: personnel data records (PDRs), leave of absences and disability forms, bi-weekly payroll, and computerized sick and vacation records for more accurate and efficient record keeping.

### 2018 Budget Highlights

- Ongoing re-engineering effort to focus on efficiencies and cost reductions.
- Conduct a department wide imaging program to increase efficiencies and reduce dependence on paper files.
- Fiscal measurement reporting has been rolled out and will continue to be reviewed on a monthly basis.
- Document, update and flow chart all financial processes to enhance departmental controls and optimize process efficiencies.

Social Services/Administrative Services 35010006 <u>Title of Position</u>	<u>Grade/Unit</u>	2016 <u>Actuals</u>	As of 7/5/2017 Current <u>Authorized</u>	2018 <u>Requested</u>	2018 <u>Recommended</u>
Full-Time Positions					
Deputy Comm. of Social Services/Admin. Services*	G Admin	1	0	0	0
Fiscal Services Administrator	24 Admin	1	1	1	1
Senior Accountant	18 BAPA	1	1	1	1
Accountant (County)	16 CSEA	1	1	1	1
Resource Consultant	14 CSEA	1	1	1	1
Welfare Management Systems Assistant	13 CSEA	1	1	1	1
Principal Account Clerk	13 CSEA	4	4	4	4
Secretary	13 CSEA	1	1	1	1
Senior Account Clerk	9 CSEA	5	5	5	5
Keyboard Specialist	8 CSEA	2	2	2	2
Senior Clerk	8 CSEA	3	3	3	3
Account Clerk	7 CSEA	1	1	1	1
Clerk	6 CSEA	1	1	1	1
Total Full-Time Positio	ns –	23	22	22	22
Part-Time Positions None					
Total Part-Time Positio	ns –	0	0	0	0
Total Positions	-	23	22	22	22

\*One position unfunded since 2015, abolished in 2017

#### BROOME COUNTY GOVERNMENT REVENUE AND APPROPRIATION SUMMARY BY DEPARTMENT AND DIVISION

#### FUND: 1010 General Operating DEPT: 35000000 Social Services

DIV: 01 Soc Svcs-Admin Svcs

Account	2016 Actuals	2017 Budget	2017 YTD Actuals As of 08/30/17	2018 Budget Requested	2018 Budget Recommended
000 Social Services					
0000010 Personnel Service					
6001000 SALARIES FULL-TIME	753,274	808,997	468,100	829,126	829,126
6001003 SALARIES OVERTIME	226	3,090	0	3,090	3,09
0000010 Personnel Service Totals	753,500	812,087	468,100	832,216	832,21
0000040 Contractual Expenditures					
6004012 OFFICE SUPPLIES	3,752	7,638	164	5,000	5,00
6004160 MILEAGE AND PARKING-LOCAL	10	0	0	0	
6004161 TRAVEL HOTEL AND MEALS	2,434	3,000	1,499	3,000	3,00
6004162 EDUCATION AND TRAINING	696	725	373	725	72
6004169 DAY TRIP MEAL REIMBURSEMENT	296	250	0	250	25
0000040 Contractual Expenditures Totals	7,188	11,613	2,036	8,975	8,97
0000041 Chargeback Expenses					
6004606 TELEPHONE BILLING ACCOUNT	7,806	6,876	4,451	9,763	9,76
0000041 Chargeback Expenses Totals	7,806	6,876	4,451	9,763	9,76
0000080 Employee Benefits					
6008001 STATE RETIREMENT	121,460	129,073	72,589	133,728	133,72
6008002 SOCIAL SECURITY	53,453	62,125	32,925	63,665	63,66
6008004 WORKERS COMPENSATION	7,791	14,224	4,777	15,251	15,25
6008006 LIFE INSURANCE	308	330	206	330	33
6008007 HEALTH INSURANCE	188,539	207,400	122,356	212,736	212,73
6008009 RETIREE HEALTH INSURANCE	156,494	158,401	70,629	138,281	138,28
6008010 DISABILITY INSURANCE	1,327	1,740	971	1,760	1,76
6008011 UNEMPLOYMENT INSURANCE	11,592	0	1,480	0	
6008013 HEALTH INS - RETIRE INCENTIVE	1,219	0	0	0	
0000080 Employee Benefits Totals	542,183	573,293	305,933	565,751	565,75
p Total for Div: 3501	1,310,677	1,403,869	780,520	1,416,705	1,416,70

#### BROOME COUNTY GOVERNMENT REVENUE AND APPROPRIATION SUMMARY BY DEPARTMENT AND DIVISION

#### FUND: 1010 General Operating DEPT: 35000000 Social Services

DIV: 01 Soc Svcs-Admin Svcs

Account	2016 Actuals	2017 Budget	2017 YTD Actuals As of 08/30/17	2018 Budget Requested	2018 Budget Recommended
Total for Div: 35000000	-1,310,677	-1,403,869	-780,520	-1,416,705	-1,416,705

### Social Services Support Services - 35060006

### **Mission Statement**

#### Master Control

Provide vital and diversified service to all divisions in the department.

<u>Child Support Enforcement Unit (CSEU)/Support Collection Unit (SCU)</u> The Child Support Enforcement Unit (CSEU) and the Support Collection Unit (SCU) are responsible for establishing and enforcing support orders against legally responsible relatives, and on behalf of public assistance applicants/recipients, as well as for nonapplicant/recipient individuals who make application for child support services. These units are also responsible for establishment of paternity for all children born out of wedlock for these applicants as well, as necessary. The CSEU also has a responsibility to secure a court order for third party health insurance on behalf of all children in receipt of public assistance and Medicaid only benefits. Additionally, the SCU has primary responsibility to collect, monitor, and enforce all support as ordered made payable through it by any court of competent jurisdiction.

### **Medical Services**

Within the scope of the Medicaid program provide access to appropriate, quality health care services for the Medicaid recipient by directing recipients to health and education services, identify trends and needs in the community health care system, work collaboratively with community providers to develop programs and health services, maximize all payer sources as well as federally supported categories of medical assistance.

### Welfare Management System (WMS)

The Welfare Management System (WMS) Division administers local Department of Social Services electronic data processing and Administrative systems. This division also coordinates the interface between the WMS, the Medicaid Management Information System (MMIS), the Electronic Medicaid Eligibility Verification System (EMEVS), the Electronic Benefit Issuance Control Subsystem (EBICS), the Client Notice System (CNS), and in the mechanism for issuance of the Common Benefit Identification Card (CBIC).

Additionally, the division maintains the overall responsibility for all Electronic Data Processing (EDP) procedures that affect the department, including maximizing the efficiency of the department by designing and implementing personal computer applications. Electronic Benefit Transfer (EBT) Electronic procedure that allows recipients the ability to redeem benefits directly from authorized vendors and ATM machines. The Welfare Management System is authorized under Title 18, Part 655.1, Chapter 2 subchapter g, of the New York State Social Services Law.

### **Description**

### Master Control

This unit prepares Temporary Assistance, non-Temporary Assistance SNAP, and Medicaid applications assigning case numbers, and entering each one into the Master Control database. Master Control prepares statistical reports, orders and distributes state and local forms. Master Control is responsible for the agency telephone switchboard and is the records custodian for all active, ancillary, and closed Temporary Assistance, SNAP, and Medicaid cases. The unit also houses three scanning stations and is responsible to oversee scanning all temporary assistance openings and denials; Temporary Assistance Recertification and miscellaneous paperwork from TA Undercare and SNAP. The Master Control staff is also responsible for the finger imaging of all applicants for the Temporary Assistance, and the issuing of benefit cards for Expedited SNAP and Temporary Assistance applicants and recipients. Staff from the Master Control Unit is also responsible for greeting and directing visitors to our Main Street Waiting Room.

# Child Support Enforcement Unit (CSEU) and Support Collection Unit (SCU)

<u>CSEU:</u> location of non-custodial parents (NCP), financial investigation of NCP, health insurance investigation, non-support and/or paternity petition preparation and filing, arrange (County provided) legal representation as necessary and appropriate, assistance with identifying and obtaining any and all supportive information or documentation, preparation of any and all other documentation as necessary, monitor and maintain case, update and re-investigate as needed.

<u>SCU:</u> Receive order of support from various courts, create and maintain support account, collect and disburse support payments, prepare and file non-payment violation petitions. Submits accounts for eligible enforcement processes, including but not limited to income execution for immediate wage withholding, federal and New York State Tax Intercept, property execution, and revocation of driving privileges.

### 2018 Objectives

### Master Control

- Provide ongoing records management for Social Services case documents.
- Provide support services for Temporary Assistance, Medical Assistance, and Non-Public Assistance SNAP case preparation and department-wide telephone support.
- Enter case numbers and corresponding information into the Master Control database.
- Scan Temporary Assistance and SNAP cases as they close or are denied to aid in our space problem.
- > Provide exemplary customer service to all.
- Finger image applicants according to the AFIS plan of operation.
- Provide excellent customer service at the reception area of the Main Street waiting room.

## <u>Child Support Enforcement Unit (CSEU) and Support Collection Unit</u> (SCU)

- Increase total child support collections for 2018.
- Filling of existing staff vacancy's in both the SCU and the CSEU.
- Meet or exceed federal and New York State mandated performances measures through intensive review of cases identified by NYS's Department of Child Support Enforcement. Review of over 2,200 cases will result in additional petition filings for paternity and support, in addition to securing court orders for third party health insurance. Approval of overtime funding will assist in case review. Securing orders for child support and third-party health insurance are potential cost avoidance for Broome County.

#### **Medical Services**

- Maintain operations of the Mandatory Medicaid Managed Care and Mandatory Managed Long Term Care Program that allows for increased access to primary care services for the TANF, Safety Net, SSI, Disabled and Elderly populations.
- Implement New York State Medicaid Redesign Team Projects aimed at reforming the system and reducing costs, including Managed Care Benefit Expansion and the transition of Administration of the Medicaid program to New York State.
- Support and assist NY Medicaid choice with providing information to clients about Mandatory Managed Care and Managed Long Term Care plan options and provider networks so clients can make an informed choice and avoid auto assignments into managed care plans.
- Facilitate the transition of the Nursing Home Medicaid benefit into Managed Care and Managed Long Term Care.
- Process eligibility for the Medicaid for Pregnant Women Program recipients.

#### Welfare Management System (WMS)

- Implement various applications including Connections and voice recognition software.
- > Develop applications for the Viking.
- > Implement records imaging solution for the department.
- Develop Human Services Enterprise Network (HSEN) to fully integrate the state and local systems.
- Develop reports using the Sidney on SQL Server and COGNOS Impromptu.
- Process all applications and authorizations in data entry within a 24 to 36 hour timeframe.

### 2018 Budget Highlights

#### Master Control

- Provide case file management support for 12,000 Assistance Program applicants.
- Scan, index, commit, and quality control assurance for 207,031 documents per month.
- Greet and direct over 170,000 consumers to our Main Street Waiting Room.

### <u>Child Support Enforcement Unit (CSEU) and Support Collection Unit</u> (SCU)

- Through full staffing, meet or exceed number of child support petitions filed in 2017, which will lead to increase in child support collected.
- To increase the unit's Paternity Establishment Percentage (PEP) from 93.56% as of January 31, 2017 to 95.00% by December 31, 2018. The minimum federal performance standard for this category is 90.00%.
- Increase the unit's Support Enforcement Performance (SEP) to meet or exceed the minimum federal performance standard of 80%. Broome is currently at 91.08% as of January 31, 2017.

### **Medical Services**

- By December 31, 2018 targeted enrollment for Broome's Medicaid Managed Care and Managed Long Term Care Programs will reach 35,000 mandatory enrollees, pending plan capacity.
- Determine presumptive eligibility for 400 Medicaid for Pregnant Women Program recipients: 95% of the eligibility determinations will be conducted in the first trimester of pregnancy.

### Welfare Management System (WMS)

- > Provide 16,666 authorizations per month.
- > Perform 333,320 transactions per month.

Social Services/Support Services 35060006			As of 7/5/2017		
		2016	Current	2018	2018
Title of Position	Grade/Unit	<u>Actuals</u>	<u>Authorized</u>	Requested	<u>Recommended</u>
Full-Time Positions					
Welfare Management Systems Coordinator	20 BAPA	1	1	1	1
Coordinator of Child Support Enforcement	20 BAPA	1	1	1	1
Supervising Support Investigator	17 BAPA	1	1	1	1
Support Collection Supervisor	17 BAPA	1	1	1	1
Coordinator of Volunteer Services	16 BAPA	1	1	1	1
Senior Support Investigator	16 CSEA	1	1	1	1
Assistant Support Collection Supervisor	13 CSEA	1	1	1	1
Family Courts Liaison	12 CSEA	2	2	2	2
Social Services Examiner	11 CSEA	1	1	1	1
Support Investigator	11 CSEA	10	10	10	10
Child Support Specialist	9 CSEA	5	5	5	5
Senior Account Clerk	9 CSEA	2	2	2	2
Data Entry Machine Operator	8 CSEA	5	5	5	5
Keyboard Specialist	8 CSEA	3	3	3	3
Senior Clerk	8 CSEA	1	1	1	. 1
Account Clerk	7 CSEA	3	3	3	3
Telephone Operator	7 CSEA	1	1	1	1
Clerk	6 CSEA	1	1	1	1
Total Full-Time Positions	_	41	41	41	41
Part-Time Positions					
Systems Analyst	24 BAPA _	1	1	1	1
Total Part-Time Positions		1	1	1	1
Total Positions	-	42	42	42	. 42

#### BROOME COUNTY GOVERNMENT REVENUE AND APPROPRIATION SUMMARY BY DEPARTMENT AND DIVISION

#### FUND: 1010 General Operating DEPT: 35000000 Social Services

#### DIV: 06 Soc Svcs-Support Svcs

Account	2016 Actuals	2017 Budget	2017 YTD Actuals As of 08/30/17	2018 Budget Requested	2018 Budget Recommended
0000010 Personnel Service					
6001000 SALARIES FULL-TIME	1,432,869	1,501,677	823,912	1,488,588	1,488,588
6001001 SALARIES PART-TIME	51,466	52,211	31,816	39,863	39,863
6001003 SALARIES OVERTIME	13,964	24,252	7,555	17,085	17,085
0000010 Personnel Service Totals	1,498,299	1,578,140	863,283	1,545,536	1,545,536
0000040 Contractual Expenditures					
6004012 OFFICE SUPPLIES	45,587	51,000	15,251	51,000	51,000
6004100 POSTAGE AND FREIGHT	1,304	1,330	1,273	1,302	1,302
6004106 GENERAL OFFICE EXPENSES	3,787	3,658	266	2,961	2,961
6004160 MILEAGE AND PARKING-LOCAL	150	0	8	0	0
6004161 TRAVEL HOTEL AND MEALS	1,501	1,500	658	1,500	1,500
6004162 EDUCATION AND TRAINING	343	500	174	500	500
6004168 OTHER PERSONNEL EXPENSES	88	150	0	150	150
6004169 DAY TRIP MEAL REIMBURSEMENT	0	200	0	200	200
6004196 COPYING MACHINE RENTALS	1,884	5,443	3,388	5,443	5,443
6004402 LAB SERVICES	16,264	20,000	9,392	17,100	17,100
0000040 Contractual Expenditures Totals	70,908	83,781	30,410	80,156	80,156
0000041 Chargeback Expenses					
6004606 TELEPHONE BILLING ACCOUNT	10,172	11,062	5,651	15,708	15,708
6004610 PERSONNEL SERVICES CHARGEBACKS	14,984	20,915	7,302	17,915	17,915
0000041 Chargeback Expenses Totals	25,156	31,977	12,953	33,623	33,623
0000060 Principal on Indebtedness					
6006008 PRINCIPAL ON CAPITAL LEASE	3,368	0	0	0	0
0000060 Principal on Indebtedness Totals	3,368	0	0	0	0
0000070 Interest on Indebtedness		-	<u>^</u>	<u>,</u>	
6007005 INTEREST ON CAPITAL LEASE	541	0	0	0	0
0000070 Interest on Indebtedness Totals	541	0	0	0	0

#### BROOME COUNTY GOVERNMENT REVENUE AND APPROPRIATION SUMMARY BY DEPARTMENT AND DIVISION

#### FUND: 1010 General Operating DEPT: 35000000 Social Services DIV: 06 Soc Svcs-Support Svcs

Account	2016 Actuals	2017 Budget	2017 YTD Actuals As of 08/30/17	2018 Budget Requested	2018 Budget Recommended
0000080 Employee Benefits					
6008001 STATE RETIREMENT	257,936	284,455	135,457	247,683	247,683
6008002 SOCIAL SECURITY	107,044	120,728	61,447	118,233	118,233
6008004 WORKERS COMPENSATION	14,968	27,320	9,176	28,115	28,115
6008006 LIFE INSURANCE	590	630	390	630	630
6008007 HEALTH INSURANCE	339,169	365,652	208,248	358,779	358,779
6008009 RETIREE HEALTH INSURANCE	157,241	159,207	90,899	181,105	181,105
6008010 DISABILITY INSURANCE	2,390	3,132	1,614	3,168	3,168
6008013 HEALTH INS - RETIRE INCENTIVE	6,635	0	0	0	0
0000080 Employee Benefits Totals	885,973	961,124	507,231	937,713	937,713
p Total for Div: 3506	2,484,245	2,655,022	1,413,877	2,597,028	2,597,028
tal for Div: 35000000	-2,484,245	-2,655,022	-1,413,877	-2,597,028	-2,597,028

### Social Services Certification – 35030006

Includes Public Assistance, Medical Assistance, Supplemental Nutrition Assistance Program, Welfare to Work and Child Assistance Program

#### **Mission Statement**

#### **Temporary Assistance**

To determine initial and continuing eligibility for cash grant programs, including emergency assistance, within statutory time limits and ensuring program integrity; to utilize diversion such as one-time cash assistance or referral to other programs or benefits. Enable recipients to achieve self-sufficiency by utilizing aggressive case management with the assistance of the Welfare to Work unit. Temporary assistance is administered under the authority of the New York State Social Services Law and Title 18 of the New York Code of Rules and Regulations.

#### Medical Assistance

To determine initial and continuing eligibility for medical assistance, within statutory time limits, responsively and accurately to facilitate self-sufficiency; to utilize third party health insurance and Medicare benefits; to maximize federal reimbursement through the utilization of federal categories; to involve eligible Medicaid recipients in managed care. Ensure level of care assessments and referrals for community placements or in-home services are provided in the least restrictive but most appropriate setting. Medical assistance is administered under the authority of the New York State Health Department Law and Title 18 of the New York Code of Rules and Regulations.

#### Supplemental Nutrition Assistance Program (SNAP)

To determine initial and continuing eligibility for SNAP, within statutory time limits, responsively and accurately; to refer appropriate food stamp recipients to the Welfare to Work unit for participation in employment programs to facilitate self-sufficiency; to increase participation in the program in line with New York State directives; to comply with additional New York State program initiatives such as e-filing, and other facilitated application services; to comply with current program requirements of Electronic Benefit Transfer and Home Energy Assistance Program (HEAP). SNAP is administered under the authority of the New York State Social Services Law, Title 18 of the New York Code of Rules and Regulations, and Title 7 of the United States Code of Rules and Regulations.

#### Welfare to Work

To enable applicants and recipients of public assistance and food stamps to achieve their maximum level of self-support through the provision of the services, training, education, and supportive services needed to help them overcome barriers to employment and meet the mandates of federal welfare reform legislation. Programs include work experience, job search, job development, and on the job training. The departments' welfare to work program also includes the SNAP Employment and Training Program.

#### 2018 Objectives

Establish the most efficient business processes to ensure our expanding caseload is well served at our current staffing levels.

#### **Temporary Assistance**

- Reduce the need for temporary assistance by assisting applicants in achieving self-sufficiency through diversion.
- Ensure assessment and participation of clients in work programs through integration with the Welfare to Work unit.
- Ensure Temporary Assistance applicants are provided benefits in a professional, efficient manner within prescribed timeframes.

### Medical Assistance

- Defray costs by maximizing other health care alternatives such as third party insurance, managed care, Medicare, and community clinics.
- Conduct a public relations campaign and educational meetings and training related to the State take-over of the Medicaid Program with community providers.
- Provide level of care assessments and appropriate placements for Medicaid recipients and in-home services in the least restrictive setting that meets the consumers' needs.

### Supplemental Nutrition Assistance Program (SNAP)

- Increase client participation in the program as mandated by New York State directives including the Working Families Initiative and utilization of the "my benefits" state website.
- Maintain program integrity and statutory timeframes for case determination.
- Ensure compliance with all applicable regulatory requirements.

#### Welfare to Work

- Monitor processes and work activities to ensure efforts assist the agency in meeting participation rates mandated by state and federal legislation.
- Promote and monitor new policies which immediately engage all employable applicants in work activities that will lead to the elimination or reduction in their need for public assistance and/or SNAP.
- Interface Welfare to Work and other assistance program staff and community agencies to coordinate Welfare to Work activities.

### 2018 Budget Highlights

### **Temporary Assistance**

- Divert 15% of new applicants to other resources to eliminate the need for Temporary Assistance.
- > Refer 100% of new applicants to the FEDS/EVR process.

### **Medical Assistance**

- Refer 100% of eligible Medicaid recipients to managed care programs.
- Assist 100% of the MAGI Medicaid population to navigate the Health Exchange.
- Make initial determinations for chronic care Medicaid within the state statutory time frames.
- Make initial determinations for SSI-related Medicaid within the state statutory time frame of 45 days from application date.

#### Supplemental Nutrition Assistance Program (SNAP)

- Ensure timeliness of determinations for SNAP benefits to ensure they are within the New York State statutory time limit of thirty days from application date.
- Review and process 100% of SNAP applications eligible for expedited service within five business days.
- Bring error rate to state acceptable standards through enhanced quality control and staff training.

#### Welfare to Work

- Work with community agencies to expand and develop new work sites, projects, and job skills trainings for consumers.
- > Enable 800 recipients to secure employment.
- Secure SSI/SSD for 200 disabled TANF and Safety Net recipients.

## Social Services/Certification 35030006

Social Services/Certification 35030006			As of 7/5/2017		
		2016	Current	2018	2018
Title of Position	<u>Grade/Unit</u> !	<u>Actuals</u>	Authorized	<u>Requested</u>	<u>Recommended</u>
Full-Time Positions					
Deputy Commissioner of Social Services	E Admin	1	1	1	1
Head Social Services Examiner	21 BAPA	1	1	1	1
Senior Employment Coordinator	21 BAPA	1	1	1	1
Employment Coordinator	18 BAPA	1	1	1	1
Office Manager	16 BAPA	1	0	0	0
Human Services Coordinator II	20 CSEA	0	1	2	2
Case Supervisor Grade B	20 CSEA	1	1	1	1
Senior Caseworker	18 CSEA	2	2	2	2
Principal Social Services Examiner	17 CSEA	6	6	6	6
Caseworker/Trainee*	16/14 CSEA	10	10	10	10
Job Developer	16 CSEA	1	1	1	1
Drug Abuse Counselor	14 CSEA	0	0	1	1
Secretary	13 CSEA	1	1	1	1
Senior Social Services Examiner	13 CSEA	16	16	16	16
Social Services Examiner	11 CSEA	32	32	32	32
Keyboard Specialist	8 CSEA	5	5	5	5
Clerk	6 CSEA	2	2	2	2
Total Full-Time Positions		81	81	83	83
Part-Time Positions None					
Total Part-Time Position	ns —	0	0	0	0
Total Positions	_	81	81	83	83

#### BROOME COUNTY GOVERNMENT REVENUE AND APPROPRIATION SUMMARY BY DEPARTMENT AND DIVISION

#### FUND: 1010 General Operating DEPT: 35000000 Social Services

DIV: 03 Soc Svcs-Certification

Account	2016 Actuals	2017 Budget	2017 YTD Actuals As of 08/30/17	2018 Budget Requested	2018 Budget Recommended
0000010 Personnel Service					
6001000 SALARIES FULL-TIME	3,216,335	3,355,721	1,886,844	3,452,491	3,452,491
6001003 SALARIES OVERTIME	1,051	3,000	3,497	3,000	3,000
0000010 Personnel Service Totals	3,217,386	3,358,721	1,890,341	3,455,491	3,455,491
0000040 Contractual Expenditures					
6004010 BOOKS AND SUBSCRIPTIONS	0	135	0	0	0
6004012 OFFICE SUPPLIES	10,488	15,000	3,761	13,000	13,000
6004023 BLDG AND GROUNDS SUPPLIES	470	541	283	345	345
6004111 BUILDING AND LAND RENTAL	35,910	63,181	57,461	55,088	55,088
6004117 BUILDING AND GROUNDS EXPENSES	17,772	22,875	342	19,522	19,522
6004138 OTHER OPERATIONAL EXPENSES	38	22	42	19	19
6004160 MILEAGE AND PARKING-LOCAL	114	0	0	0	0
6004161 TRAVEL HOTEL AND MEALS	2,088	1,500	150	1,500	1,500
6004162 EDUCATION AND TRAINING	473	150	150	150	150
6004169 DAY TRIP MEAL REIMBURSEMENT	129	150	0	150	150
0000040 Contractual Expenditures Totals	67,482	103,554	62,189	89,774	89,774
0000041 Chargeback Expenses					
6004604 DPW SECURITY CHARGEBACKS	11,644	16,716	5,487	14,766	14,766
6004606 TELEPHONE BILLING ACCOUNT	21,598	23,488	13,119	34,585	34,585
6004619 BUILDING SERVICE CHARGEBACK	6,432	7,052	3,034	5,188	5,188
0000041 Chargeback Expenses Totals	39,674	47,256	21,640	54,539	54,539
0000060 Principal on Indebtedness					
6006008 PRINCIPAL ON CAPITAL LEASE	9,979	0	0	0	0
0000060 Principal on Indebtedness Totals	9,979	0	0	0	0
0000070 Interest on Indebtedness					
6007005 INTEREST ON CAPITAL LEASE	17,284	0	0	0	0
0000070 Interest on Indebtedness Totals	17,284	0	0	0	0

#### BROOME COUNTY GOVERNMENT REVENUE AND APPROPRIATION SUMMARY BY DEPARTMENT AND DIVISION

#### FUND: 1010 General Operating DEPT: 35000000 Social Services

DIV: 03 Soc Svcs-Certification

Account	2016 Actuals	2017 Budget	2017 YTD Actuals As of 08/30/17	2018 Budget Requested	2018 Budget Recommended
0000080 Employee Benefits					
6008001 STATE RETIREMENT	552,262	551,420	292,016	546,307	546,307
6008002 SOCIAL SECURITY	233,365	256,943	135,206	264,341	264,341
6008004 WORKERS COMPENSATION	31,705	58,907	19,785	61,730	61,730
6008006 LIFE INSURANCE	1,165	1,215	765	1,245	1,245
6008007 HEALTH INSURANCE	679,490	705,026	419,817	745,214	745,214
6008009 RETIREE HEALTH INSURANCE	590,717	614,299	312,711	608,328	608,328
6008010 DISABILITY INSURANCE	5,434	6,699	3,819	6,952	6,952
6008011 UNEMPLOYMENT INSURANCE	3,551	0	2,050	0	. 0
6008013 HEALTH INS - RETIRE INCENTIVE	27,898	0	0	0	0
0000080 Employee Benefits Totals	2,125,587	2,194,509	1,186,169	2,234,117	2,234,117
o Total for Div: 3503	5,477,392	5,704,040	3,160,339	5,833,921	5,833,921
tal for Div: 3500000	-5,477,392	-5,704,040	-3,160,339	-5,833,921	-5,833,921

### Social Services Services – 35050006

#### **Mission Statement**

The Services Division provides support, counseling, case management, and case planning to children, adults, and families whose health and safety are at risk due to abuse, neglect, maltreatment, or dysfunction.

### Description

Whenever possible, services are provided to prevent out of home placement. If placement out of the home is required, the lowest level of care, that is appropriate, is sought for the shortest duration possible. Services are provided in accordance with federal and state mandates, laws, and regulations. Service includes the following areas: child protective services, adult protective services, foster care, day care, adoption, preventive, home-finding, and auxiliary services.

#### 2018 Objectives

- Investigate all reports of child abuse and neglect.
- Promote the "Safe Sleep Message".
- Maintain minimal use of residential placements and detention placements.
- Provide supportive and rehabilitative services to families whose health and safety is at risk and to reduce the likelihood of out of home placement and hard to place individuals.
- Promote permanency for all children in care.

- Implement Preventive Schools Project (local share paid by schools).
- > Provide affordable quality child care to low income families.
- > Provide services to victims of domestic violence.
- Implement performance improvement plans for child welfare outcomes and Title IV-E determinations.
- Implement computer systems in child welfare and day care.

### **2018 Budget Highlights**

- Decrease care days.
- Decrease detention days.
- Maintain successful preventive programs.
- > Investigate 600 reports of adult abuse and neglect.
- Provide services to 1,200 cases per month.
- > Provide purchase of services to 450 cases per month.
- > Free 35 children for adoption.
- Place 40 children for adoption.
- > Provide day care to 1,200 children per month.
- > Maintain the number of residential placements at 35 or less.

Social Services/Services 35050006		2016	As of 7/5/2017 Current	2018	2018
Title of Desition	Crada / Unit				Recommended
<u>Title of Position</u>	<u>Grade/Unit</u>	<u>Actuals</u>	Authorized	<u>Requested</u>	Recommended
Full-Time Positions					
Deputy Comm. of Social Services	E Admin	1	1	1	1
Case Supervisor Grade A	23 BAPA	2	2	2	2
Mental Health Program Coordinator	23 BAPA	1	1	1	1
Office Manager	16 BAPA	1	1	1	1
Clinical Social Worker	21 CSEA	1	1	1	1
Case Supervisor Grade B	20 CSEA	13	13	13	13
Senior Caseworker	18 CSEA	20	22	22	22
Intensive Case Manager	18 CSEA	3	3	4	4
Principal Social Services Examiner	17 CSEA	1	1	1	1
Caseworker/Trainee	16/14 CSEA	62	64	64	64
Secretary	13 CSEA	2	2	2	2
Social Services Examiner	11 CSEA	1	1	1	1
Senior Account Clerk	9 CSEA	2	2	2	2
Community Service Worker	8 CSEA	6	6	6	6
Keyboard Specialist	8 CSEA	6	6	6	6
Total Full-Time Positions		122	126	127	127
Part-Time Positions					
Intensive Case Manager	18 CSEA	1	1	0	0
Total Part-Time Positi	ons	1	1	0	0
Total Positions	-	123	127	127	127

#### BROOME COUNTY GOVERNMENT REVENUE AND APPROPRIATION SUMMARY BY DEPARTMENT AND DIVISION

## FUND: 1010 General Operating

## DEPT: 35000000 Social Services

DIV: 05 Soc Svcs- Svcs

0000010 Personnel Service 6001000 SALARIES FULL-TIME 6001001 SALARIES PART-TIME 6001002 SALARIES TEMPORARY 6001003 SALARIES OVERTIME 6001008 STAND-BY PAY	5,391,038 12,359 24,273 172,996 14,370	5,852,102 24,005 35,000	3,265,783 4,299	5,844,241	5,844,241
6001000 SALARIES FULL-TIME 6001001 SALARIES PART-TIME 6001002 SALARIES TEMPORARY 6001003 SALARIES OVERTIME	12,359 24,273 172,996	24,005 35,000	4,299		5,844,241
6001001 SALARIES PART-TIME 6001002 SALARIES TEMPORARY 6001003 SALARIES OVERTIME	12,359 24,273 172,996	24,005 35,000	4,299		5,844,241
6001002 SALARIES TEMPORARY 6001003 SALARIES OVERTIME	24,273 172,996	35,000		^	
6001003 SALARIES OVERTIME	172,996			0	0
			6,764	30,000	30,000
6001008 STAND-BY PAY	14,370	125,160	112,612	125,160	125 <b>,</b> 160
		14,820	8,390	14,820	14,820
0000010 Personnel Service Totals	5,615,036	6,051,087	3,397,848	6,014,221	6,014,221
0000040 Contractual Expenditures					
6004012 OFFICE SUPPLIES	11,497	13,590	11,533	12,550	12,550
6004040 MOTOR EQUIPMENT SUPPLIES	859	500	873	500	500
6004041 PHOTOGRAPHIC SUPPLIES	382	1,400	63	1,000	1,000
6004046 GAS OIL GREASE AND DIESEL FUEL	17	0	0	_,	_,
6004048 MISC OPERATIONAL SUPPLIES	102	500	0	500	500
6004102 TELEPHONE EQUIPMENT	2,239	2,276	1,159	2,343	2,343
6004147 OTHER PROGRAM EXPENSE	260	500	137	500	500
6004160 MILEAGE AND PARKING-LOCAL	13,795	20,000	7,680	18,000	18,000
6004161 TRAVEL HOTEL AND MEALS	10,796	9,000	11,353	9,000	9,000
6004162 EDUCATION AND TRAINING	1,743	1,000	730	1,000	1,000
6004164 NON-EMPLOYEE TRAVEL HOTEL & ME	3,002	3,500	3,752	3,500	3,500
6004169 DAY TRIP MEAL REIMBURSEMENT	2,500	2,500	1,294	2,500	2,500
6004400 MEDICAL AND PHYSICAL EXAMS	22,972	40,000	10,610	35,000	35,000
6004413 OTHER HEALTH AND MEDICAL SERVI	0	500	10,010	500	500
6004538 LEGAL CHARGES AND FEES	3,608	7,000	2,000	5,000	5,000
6004553 OTHER FEES FOR SERVICES	0	,,000	180	1,200	1,200
0000040 Contractual Expenditures Totals	73,772	102,266	51,364	93,093	93,093
0000041 Chargeback Expenses					
6004606 TELEPHONE BILLING ACCOUNT	44,620	53,575	52,781	76,140	76,140
0000041 Chargeback Expenses Totals	44,620	53,575	52,781	76,140	76,140
0000080 Employee Benefits					
6008001 STATE RETIREMENT	963,906	981,675	528,497	951,557	951,557
6008002 SOCIAL SECURITY	403,404	460,615	244,312	460,089	460,089
6008002 SOCIAL SECORITI	403,404 55,541	100,457	33,741	107,117	107,117

#### BROOME COUNTY GOVERNMENT REVENUE AND APPROPRIATION SUMMARY BY DEPARTMENT AND DIVISION

## FUND: 1010 General Operating DEPT: 35000000 Social Services

DIV: 05 Soc Svcs- Svcs

Account	2016 Actuals	2017 Budget	2017 YTD Actuals As of 08/30/17	2018 Budget Requested	2018 Budget Recommended
6008006 LIFE INSURANCE 6008007 HEALTH INSURANCE	1,763 1,120,056	1,905 1,210,633	1,185 645,858	1,905 1,103,170	1,905 1,103,170
6008009 RETIREE HEALTH INSURANCE	799,646	796,250	415,112	826,125	826,125
6008010 DISABILITY INSURANCE	8,515	10,614	5,728	10,736	10,736
6008011 UNEMPLOYMENT INSURANCE	11,392	0	77	0	0
6008013 HEALTH INS - RETIRE INCENTIVE	16,004	0	0	0	0
0000080 Employee Benefits Totals	3,380,227	3,562,149	1,874,510	3,460,699	3,460,699
mp Total for Div: 3505	9,113,655	9,769,077	5,376,503	9,644,153	9,644,153
otal for Div: 3500000	-9,113,655	-9,769,077	-5,376,503	-9,644,153	-9,644,153

## Social Services Social Services Programs – 35070006

## **Mission Statement**

Promote self-sufficiency and assure the protection of vulnerable individuals. We strive to have an organization, which values the needs of the customers, the contributions of the staff, and the participation of the community. This vision shall be achieved through a culture, which encourages continuous improvement.

## 2018 Objectives

- Provide supportive transitional services, such as childcare, transportation, medical assistance and other benefits that enable recipients to increase and sustain their ability to maintain employment and become self-sufficient.
- Educate and enroll recipients in managed care.
- Reduce the local cost of assistance payments through aggressive procurement of alternative benefits and enhanced FEDS programs.
- Aggressively work with TANF recipients to ensure progress toward self-sufficiency during the five-year limitation.
- Reduce care days in foster care with emphasis on reducing residential and detention placements.

## 2018 Budget Highlights

- Social Services is the lead agency for PINS Diversion Services.
- Detention dollars (51/49 reimbursement) converted to supervision and treatment of Juveniles Program funds (62/38 reimbursement).
- Savings in residential placements.
- Savings in Safety Net expenditures.
- > Non-Secure Detention returns to local beds.

### BROOME COUNTY GOVERNMENT REVENUE AND APPROPRIATION SUMMARY BY DEPARTMENT AND DIVISION

## FUND: 1010 General Operating

DEPT: 35000000 Social Services

DIV: 04 Soc Svcs-Intergov Transfers

Account	2016 Actuals	2017 Budget	2017 YTD Actuals As of 08/30/17	2018 Budget Requested	2018 Budget Recommended
0000040 Contractual Expenditures 6004305 MMIS MEDICAL ASSISTANCE 0000040 Contractual Expenditures Totals	3,000,000	1,637,984	0	1,307,679	1,274,179
Exp Total for Div: 3504	3,000,000	1,637,984	0	1,307,679	1,274,179
Total for Div: 35000000	-3,000,000	-1,637,984	0	-1,307,679	-1,274,179

#### BROOME COUNTY GOVERNMENT REVENUE AND APPROPRIATION SUMMARY BY DEPARTMENT AND DIVISION

## FUND: 1010 General Operating

DEPT: 35000000 Social Services

DIV: 07 Soc Svcs-Social Svcs Programs

Account	2016 Actuals	2017 Budget	2017 YTD Actuals As of 08/30/17	2018 Budget Requested	2018 Budget Recommended
0000002 Departmental Income					
5000152 REPAYMENTS OF TANF	55,267	61,594	42,500	59,983	59,983
5000154 REPAYMENTS OF AID-CHILD CARE	487,414	574,362	1,031,483	609,981	609,981
5000156 REPAYMENTS OF SAFETY NET	1,588,390	1,361,189	1,233,082	1,604,859	1,604,859
5000157 REPAYMENTS OF ADULTS	2,174	2,535	278	2,315	2,315
5000158 REPAYMENTS OF BURIALS	29,204	55,981	45,309	57,707	57,707
5000159 REPAYMENTS OF SERV FOR RECIPIE	25	0	0	0	0
5000243 REPAYMENTS OF AID-JD/PINS	57,576	112,535	39,094	94,529	94,529
5000244 REPAYMENTS OF VA BURIALS	0	3,689	1,391	3,667	3,667
5000336 VA BURIALS CHARGEBACK	58,835	52,286	26,424	48,503	48,503
0000002 Departmental Income Totals	2,278,885	2,224,171	2,419,561	2,481,544	2,481,544
0000007 Misc Interfund Revenues					
5000530 REFUNDS OF PRIOR YEARS EXPENDI	1,710	1,514	1,824	805	805
5000543 PRIOR YEAR REFUNDS - TANF	9,163	8,246	10,823	9,161	9,161
5000544 PRIOR YEAR REFUNDS - SN	26,986	21,283	24,798	21,570	21,570
0000007 Misc Interfund Revenues Totals	37,859	31,043	37,445	31,536	31,536
0000008 State Aid					
0000008 State Aid 5000853 MEDICAL ASSISTANCE	0	0	-15,148	0	0
	0 649	0 0	-15,148 624,759	0	
5000853 MEDICAL ASSISTANCE					0
5000853 MEDICAL ASSISTANCE 5000854 TANF	649	0	624,759	0	0 289,796
5000853 MEDICAL ASSISTANCE 5000854 TANF 5000855 SOCIAL SERVICES ADMINISTRATION	649 136,351	0 291,643	624,759 66,503	0 289,796	0 289,796 411,736
5000853 MEDICAL ASSISTANCE 5000854 TANF 5000855 SOCIAL SERVICES ADMINISTRATION 5000857 CHILD CARE SCHOOL DISTRICTS	649 136,351 473,163	0 291,643 517,740	624,759 66,503 229,120	0 289,796 411,736	0 289,796 411,736 5,304,142
5000853 MEDICAL ASSISTANCE 5000854 TANF 5000855 SOCIAL SERVICES ADMINISTRATION 5000857 CHILD CARE SCHOOL DISTRICTS 5000858 CHILD CARE/FOSTER CARE (ADC)	649 136,351 473,163 5,403,711	0 291,643 517,740 4,939,499	624,759 66,503 229,120 3,960,304	0 289,796 411,736 5,304,142	0 289,796 411,736 5,304,142 1,105,998
5000853 MEDICAL ASSISTANCE 5000854 TANF 5000855 SOCIAL SERVICES ADMINISTRATION 5000857 CHILD CARE SCHOOL DISTRICTS 5000858 CHILD CARE/FOSTER CARE (ADC) 5000859 JUVENILE DELINQUENT	649 136,351 473,163 5,403,711 522,012	0 291,643 517,740 4,939,499 551,238	624,759 66,503 229,120 3,960,304 256,013	0 289,796 411,736 5,304,142 1,105,998	0 289,796 411,736 5,304,142 1,105,998 3,321,750
5000853 MEDICAL ASSISTANCE 5000854 TANF 5000855 SOCIAL SERVICES ADMINISTRATION 5000857 CHILD CARE SCHOOL DISTRICTS 5000858 CHILD CARE/FOSTER CARE (ADC) 5000859 JUVENILE DELINQUENT 5000861 SAFETY NET	649 136,351 473,163 5,403,711 522,012 3,315,470	0 291,643 517,740 4,939,499 551,238 3,577,265	624,759 66,503 229,120 3,960,304 256,013 1,894,446	0 289,796 411,736 5,304,142 1,105,998 3,321,750	0 289,796 411,736 5,304,142 1,105,998 3,321,750 163,843
5000853 MEDICAL ASSISTANCE 5000854 TANF 5000855 SOCIAL SERVICES ADMINISTRATION 5000857 CHILD CARE SCHOOL DISTRICTS 5000858 CHILD CARE/FOSTER CARE (ADC) 5000859 JUVENILE DELINQUENT 5000861 SAFETY NET 5000862 EMERGENCY AID TO ADULTS	649 136,351 473,163 5,403,711 522,012 3,315,470 129,441	0 291,643 517,740 4,939,499 551,238 3,577,265 163,733	624,759 66,503 229,120 3,960,304 256,013 1,894,446 63,875	0 289,796 411,736 5,304,142 1,105,998 3,321,750 163,843	0 289,796 411,736 5,304,142 1,105,998 3,321,750 163,843 52,200
5000853 MEDICAL ASSISTANCE 5000854 TANF 5000855 SOCIAL SERVICES ADMINISTRATION 5000857 CHILD CARE SCHOOL DISTRICTS 5000858 CHILD CARE/FOSTER CARE (ADC) 5000859 JUVENILE DELINQUENT 5000861 SAFETY NET 5000862 EMERGENCY AID TO ADULTS 5000863 BURIALS	649 136,351 473,163 5,403,711 522,012 3,315,470 129,441 39,411	0 291,643 517,740 4,939,499 551,238 3,577,265 163,733 52,200	624,759 66,503 229,120 3,960,304 256,013 1,894,446 63,875 28,710	0 289,796 411,736 5,304,142 1,105,998 3,321,750 163,843 52,200	0 289,796 411,736 5,304,142 1,105,998 3,321,750 163,843 52,200 75,466
5000853 MEDICAL ASSISTANCE 5000854 TANF 5000855 SOCIAL SERVICES ADMINISTRATION 5000857 CHILD CARE SCHOOL DISTRICTS 5000858 CHILD CARE/FOSTER CARE (ADC) 5000859 JUVENILE DELINQUENT 5000861 SAFETY NET 5000862 EMERGENCY AID TO ADULTS 5000863 BURIALS 5000881 TANF DAY CARE	649 136,351 473,163 5,403,711 522,012 3,315,470 129,441 39,411 -31,080	0 291,643 517,740 4,939,499 551,238 3,577,265 163,733 52,200 111,466	624,759 66,503 229,120 3,960,304 256,013 1,894,446 63,875 28,710 -157,354	0 289,796 411,736 5,304,142 1,105,998 3,321,750 163,843 52,200 75,466	0 289,796 411,736 5,304,142 1,105,998 3,321,750 163,843 52,200 75,466 1,372,325
5000853 MEDICAL ASSISTANCE 5000854 TANF 5000855 SOCIAL SERVICES ADMINISTRATION 5000857 CHILD CARE SCHOOL DISTRICTS 5000858 CHILD CARE/FOSTER CARE (ADC) 5000859 JUVENILE DELINQUENT 5000861 SAFETY NET 5000862 EMERGENCY AID TO ADULTS 5000863 BURIALS 5000881 TANF DAY CARE 5000882 JD/PINS HOMES/INSTITUTIONS-ADC	649 136,351 473,163 5,403,711 522,012 3,315,470 129,441 39,411 -31,080 1,451,921	0 291,643 517,740 4,939,499 551,238 3,577,265 163,733 52,200 111,466 1,457,546	624,759 66,503 229,120 3,960,304 256,013 1,894,446 63,875 28,710 -157,354 1,191,480	0 289,796 411,736 5,304,142 1,105,998 3,321,750 163,843 52,200 75,466 1,372,325	0 289,796 411,736 5,304,142 1,105,998 3,321,750 163,843 52,200 75,466 1,372,325 686,764
5000853 MEDICAL ASSISTANCE 5000854 TANF 5000855 SOCIAL SERVICES ADMINISTRATION 5000857 CHILD CARE SCHOOL DISTRICTS 5000858 CHILD CARE/FOSTER CARE (ADC) 5000859 JUVENILE DELINQUENT 5000861 SAFETY NET 5000862 EMERGENCY AID TO ADULTS 5000863 BURIALS 5000881 TANF DAY CARE 5000882 JD/PINS HOMES/INSTITUTIONS-ADC 5000884 POS	649 136,351 473,163 5,403,711 522,012 3,315,470 129,441 39,411 -31,080 1,451,921 1,084,087	0 291,643 517,740 4,939,499 551,238 3,577,265 163,733 52,200 111,466 1,457,546 829,331	624,759 66,503 229,120 3,960,304 256,013 1,894,446 63,875 28,710 -157,354 1,191,480 487,007	0 289,796 411,736 5,304,142 1,105,998 3,321,750 163,843 52,200 75,466 1,372,325 686,764	0 289,796 411,736 5,304,142 1,105,998 3,321,750 163,843 52,200 75,466 1,372,325 686,764 7,830
5000853 MEDICAL ASSISTANCE 5000854 TANF 5000855 SOCIAL SERVICES ADMINISTRATION 5000857 CHILD CARE SCHOOL DISTRICTS 5000858 CHILD CARE/FOSTER CARE (ADC) 5000859 JUVENILE DELINQUENT 5000861 SAFETY NET 5000862 EMERGENCY AID TO ADULTS 5000863 BURIALS 5000881 TANF DAY CARE 5000882 JD/PINS HOMES/INSTITUTIONS-ADC 5000884 POS 5000885 VA BURIALS 0000008 State Aid Totals	649 136,351 473,163 5,403,711 522,012 3,315,470 129,441 39,411 -31,080 1,451,921 1,084,087 5,742	0 291,643 517,740 4,939,499 551,238 3,577,265 163,733 52,200 111,466 1,457,546 829,331 6,525	624,759 66,503 229,120 3,960,304 256,013 1,894,446 63,875 28,710 -157,354 1,191,480 487,007 3,915	0 289,796 411,736 5,304,142 1,105,998 3,321,750 163,843 52,200 75,466 1,372,325 686,764 7,830	289,796 411,736 5,304,142 1,105,998 3,321,750 163,843 52,200 75,466 1,372,325 686,764 7,830
5000853 MEDICAL ASSISTANCE 5000854 TANF 5000855 SOCIAL SERVICES ADMINISTRATION 5000857 CHILD CARE SCHOOL DISTRICTS 5000858 CHILD CARE/FOSTER CARE (ADC) 5000859 JUVENILE DELINQUENT 5000861 SAFETY NET 5000862 EMERGENCY AID TO ADULTS 5000863 BURIALS 5000881 TANF DAY CARE 5000884 POS 5000885 VA BURIALS	649 136,351 473,163 5,403,711 522,012 3,315,470 129,441 39,411 -31,080 1,451,921 1,084,087 5,742	0 291,643 517,740 4,939,499 551,238 3,577,265 163,733 52,200 111,466 1,457,546 829,331 6,525	624,759 66,503 229,120 3,960,304 256,013 1,894,446 63,875 28,710 -157,354 1,191,480 487,007 3,915	0 289,796 411,736 5,304,142 1,105,998 3,321,750 163,843 52,200 75,466 1,372,325 686,764 7,830	0 289,796 411,736 5,304,142 1,105,998 3,321,750 163,843 52,200 75,466 1,372,325 686,764 7,830 12,791,850

### BROOME COUNTY GOVERNMENT REVENUE AND APPROPRIATION SUMMARY BY DEPARTMENT AND DIVISION

## FUND: 1010 General Operating

## DEPT: 35000000 Social Services

DIV: 07 Soc Svcs-Social Svcs Programs

			2017	2018	2018
	2016	2017	YTD Actuals	Budget	Budget
Account	Actuals	Budget	As of 08/30/17	Requested	Recommended
5000927 FOSTER CARE (ADC)	4,809,578	4,999,388	2,929,169	5,167,340	5,167,340
5000928 SAFETY NET	315,061	321,816	149,822	260,832	260,832
5000929 SERVICES FOR RECIPIENTS	790,450	853,421	345,294	838,603	838,60
5000953 EAF TANF	1,369,055	. 0	. 0	856,784	856,78
5000954 EAF JD/PINS	903,430	1,658,966	454,088	1,158,966	1,158,96
5000955 EAF POS	746,913	830,277	828,472	984,502	984,50
5000956 JD/PINS HOMES/INSTITUTIONS-ADC	873,232	1,588,266	449,907	1,244,100	1,244,10
0000009 Federal Aid Totals	21,177,587	22,509,443	11,578,141	22,403,893	22,403,89
ev Total for Div: 3507	36,025,209	37,262,843	22,668,777	37,708,823	37,708,823
0000040 Contractual Expenditures 6004300 PURCHASE OF SERVICES	1,855,219	1,523,472	858,780	1,721,454	1,721,45
6004302 TANF DAY CARE	560,919	630,000	350,873	594,000	594,00
6004305 MMIS MEDICAL ASSISTANCE	37,140,387	36,683,504	24,958,519	37,291,787	37,291,78
6004306 SECURE DETENTION	22,636	1,310,000	133,342	794,760	794,76
6004308 TANF	10,971,035	11,880,000	6,980,418	11,520,000	11,520,00
6004309 EAF/TANF	317,125	350,000	298,488	350,000	350,00
6004309 EAF/TANF 6004311 INST PLACEMENT SCHOOL DISTRICT	1,437,134	1,500,000	700,261	1,300,000	1,300,00
6004311 INSI PLACEMENI SCHOOL DISTRICT 6004312 FOSTER CARE HOMES/INSTITUTE-CW	2,278,386	1,661,849	1,772,718	2,140,835	2,140,83
6004313 FOSTER CARE HOMES/INSTITUTE-AD	9,792,247	10,161,746	7,038,496	10,504,233	10,504,23
6004313 FOSTER CARE NOMES/INSTITUTE-AD 6004314 FOSTER CARE NS DET (HASKINS)	66,373	10,101,740	7,038,498	10,304,233	10,504,25
6004314 FOSTER CARE NS DET (HASKINS) 6004315 FOSTER CARE NS DETENTION	688,329	677,373	360,613	677,373	677,37
6004316 JD/PINS INSTITUTIONS-ADC	2,820,301	3,196,152	1,782,694	2,509,098	2,509,09
6004317 JD CARE IN INSTITUTIONS	441,104	212,416	320,805	409,125	409,12
6004317 JD CARE IN INSTITUTIONS 6004318 STATE TRAINING SCHOOLS	629,651	1,000,000	387,884	409,123	409,12
6004319 SAFETY NET	12,867,081	14,018,400	8,438,228	13,320,000	13,320,00
6004319 SAFEII NEI 6004320 EMERGENCY AID FOR ADULTS					
6004320 EMERGENCY AID FOR ADULTS 6004321 BURIALS	261,722	330,000	142,849	330,000	330,00
6004321 BORIALS 6004326 EAF/POS	265,828	370,000	218,227	360,000	360,00
	1,133,692	1,406,281	830,233	1,246,569	1,246,56
6004327 EAF/FOSTER CARE	2,087,683	2,057,374	1,836,741	2,233,717	2,233,71
6004328 EAF/JD/PINS	794,802	1,011,619	498,538	849,282	849,28
6004330 VA BURIALS	64,577	62,500	34,506	60,000	60,00
6004573 OTHER FEES FOR SERVICES	860,401	870,203	480,029	870,203	870,20
0000040 Contractual Expenditures Totals	87,356,632	90,912,889	58,423,242	89,482,436	89,482,43

### BROOME COUNTY GOVERNMENT REVENUE AND APPROPRIATION SUMMARY BY DEPARTMENT AND DIVISION

## FUND: 1010 General Operating

DEPT: 35000000 Social Services

DIV: 07 Soc Svcs-Social Svcs Programs

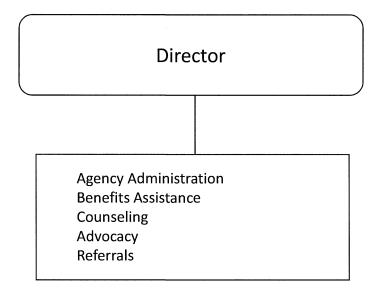
Account	2016 Actuals	2017 Budget	2017 YTD Actuals As of 08/30/17	2018 Budget Requested	2018 Budget Recommended
0000041 Chargeback Expenses					
6004610 PERSONNEL SERVICES CHARGEBACKS	160,425	158,251	81,328	160,416	160,416
6004614 OTHER CHARGEBACK EXPENSES	149,400	180,000	71,940	0	0
0000041 Chargeback Expenses Totals	309,825	338,251	153,268	160,416	160,416
Exp Total for Div: 3507	87,666,457	91,251,140	58,576,510	89,642,852	89,642,852
Total for Div: 35000000	-51,641,248	-53,988,297	-35,907,733	-51,934,029	-51,934,029

### BROOME COUNTY GOVERNMENT REVENUE AND APPROPRIATION SUMMARY BY DEPARTMENT AND DIVISION

### FUND: 1010 General Operating DEPT: 35000000 Social Services DIV: 08

Account	2016 Actuals	2017 Budget	2017 YTD Actuals As of 08/30/17	2018 Budget Requested	2018 Budget Recommended
0000009 Federal Aid					
5000925 SOCIAL SERVICES ADMINISTRATION	47,497,368	0	0	0	0
5000930 HEAP	6,341,268	0	0	0	0
5000951 FEDERAL AID-HEALTH OTHER	2,483,717	0	0	0	0
0000009 Federal Aid Totals	56,322,353	0	0	0	0
ev Total for Div: 3508	56,322,353	0	0	0	0
0000040 Contractual Expenditures 6004305 MMIS MEDICAL ASSISTANCE	2,483,717	0	0	0	0
6004308 TANF	53,838,636	0	0	0	0
0000040 Contractual Expenditures Totals	56,322,353	0	0	0	0
xp Total for Div: 3508	56,322,353	0	0	0	0
otal for Div: 3500000	0	0	0	0	0
otal for Dept: 35000000	-61,395,032	-62,060,344	-40,095,717	-60,616,422	-60,582,922

# Veterans Services



## **Veterans Services**

## **Mission Statement**

To provide counseling and assistance to veterans and their dependents by making them aware of federal, state and local benefits and to assist preparing, presenting and aid in the prosecution of claims governed by laws under the Department of Veterans Affairs.

## Description

The Veterans Service Agency renders a wide variety of services to an estimated 13,495 veterans and their families, of all wars and conflicts, as well as peacetime service. Service is also extended to active duty servicemen/women and their families. Professional assistance and advice is given in the filing of applications for benefits under existing federal, state, and local laws and regulations. It is also a primary function of the office to familiarize veterans and their families of the Department of Veteran's Affairs benefits available to them.

The Veterans Service Agency assists veterans and their families in applying for such benefits as service connected compensation, nonservice connected pensions, widow benefits, referrals for VA Healthcare services, certification of documents, replacement of Separation of Military Service papers, conversion of government insurance, waiver of insurance, Veterans Affairs home loan applications, tax exemption, insurance benefits, headstones or markers, burial benefits, memorial flags, military funerals, and death gratuity pay.

## 2018 Objectives

- Coordinate all veterans' groups, service organizations in Broome County and county departments to maximize service to veterans and minimize duplication of efforts.
- Review nursing home cases to ensure that veterans and widows are receiving accurate VA pensions with aid and attendance allowance.
- Fund indigent burials of honorably discharged veterans, as well as family members who have died without sufficient means to afford funeral expenses.
- Ensure all honorably discharged veterans' graves have adequate flag holders, flags and headstones for those without markers.
- Maintain professional counseling and make appropriate referrals for veterans' healthcare and mental health evaluations.
- > To better assist veterans in applying for, maintaining, and appealing adverse decisions regarding benefits.
- Expand services by conducting home visits to veterans and dependents whose disabilities inhibit their ability to leave their home, and counseling veterans at the local outreach center.
- > Participate in continual service officer training.

## 2018 Budget Highlights

- In providing advocacy services and representation in the development and presentation of claims before the Department of Veterans Affairs, the Veterans Service Agency has played a pivotal role in improving the economic well being of veterans and their dependents residing in Broome County. According to statistics released by the Office of Policy, Planning, and Preparedness of the Department of Veterans Affairs, total expenditures in fiscal year 2016 for Compensation and Pension benefits was \$36,757,000 in direct payments to Broome County veterans and dependents. This number marks an increase from \$34,501,000 in fiscal year 2015.
- The Compensation and Pension category includes expenditures for the following programs: disability for serviceconnected injuries; dependency and indemnity compensation for spouses due to veterans' service-connected deaths; pension for non-service connected disabilities; burial benefits; and other benefits to veterans and their survivors.
- In our continual effort to provide enhanced services to our veterans, this office continues to provide support to the Disabled American Veterans Transportation Service. The DAV transport is composed of volunteer drivers operating a shuttle service from veteran's homes to the Binghamton VA Outpatient Clinic and the Syracuse VA Medical Center. The vehicles, fuel, insurance and maintenance are provided by the Syracuse VA Medical Center.
- Provided in office counseling and advocacy to 434 veterans and their dependents in 2016.
- In addition, assisted with the development and presentation of 215 original and new claims for benefits to the Department of Veterans Affairs.

- As a result of aggressive representation, total retroactive benefits paid to veterans and their dependents in 2016 totaled \$669,305 and monthly running awards totaled \$126,797.
- Utilize an electronic scanning system for all VA documentation, creating paperless files, and eliminating the time consuming process of filing. By the end of 2017, the Veterans Service Agency will be completely paperless.
- In 2016, the Agency increased its presence in the community by awarding grants to local veterans' interest projects, including: a \$8,000 grant to the Broome County American Legion for their annual convention held in Binghamton as well as awarding a \$7,000 grant to the Southern Tier Veteran's Support Group for the Wounded Warrior Softball Tournament at NYSEG Stadium. Our organization also partnered with STOP-DWI to help defray the costs of a spring defensive driving class and career transition conference for veterans. It is our goal in 2018 to continue to remain invested in community initiatives that raise awareness of veterans' needs and interests.
- This year the Veterans Agency partnered with ClearPath For Veterans through a New York State Senate grant to administer the Pfc Dwyer Peer to Peer Mentorship program to raise awareness and address the high suicide rate among veterans.

Veterans Services 36000006			As of 7/5/2017		
		2016	Current	2018	2018
Title of Position	Grade/Unit	<u>Actuals</u>	<u>Authorized</u>	<b>Requested</b>	<u>Recommended</u>
Full-Time Positions					
Veterans Director	25 Admin	0	1	1	1
Veterans Director	24 Admin	1	0	0	0
Veterans Service Assistant	11 CSEA	1	1	1	1
Total Full-Time Position	5	2	2	2	2
Part-Time Positions					
Veterans Service Assistant	11 CSEA	1	2	2	2
Total Part-Time Position	s –	1	2	2	2
Total Positions	_	3	4	4	4

!

## BROOME COUNTY GOVERNMENT REVENUE AND APPROPRIATION SUMMARY BY DEPARTMENT

### FUND: 1010 General Operating DEPT: 36000000 Veterans Services

Account	2016 Actuals	2017 Budget	2017 YTD Actuals As of 08/30/17	2018 Budget Requested	2018 Budget Recommended
0000002 Departmental Income 5000224 TRANSFER TAX	326,612	320,000	233,310	320,000	340,000
0000002 Departmental Income Total	326,612	320,000	233,310	320,000	340,000
0000007 Misc Interfund Revenues					
5000545 CREDIT CARD REBATES 5000561 TRANSFER FROM RESERVE FUND	75 0	67 185,640	37 185,640	67 200,465	67 200,465
0000007 Misc Interfund Revenues Total	75	185,707	185,677	200,532	200,532
0000008 State Aid 5000867 VETERANS SERVICE AGENCIES	12,793	12,793	12,793	12,793	12,793
-					
0000008 State Aid Total	12,793	12,793	12,793	12,793	12,793
7 Totals for Dept: 36000000	339,480	518,500	431,780	533, 325	553,325
0000010 Personnel Service					
6001000 SALARIES FULL-TIME	91,577	97,636	58,333	100,189	100,189
6001001 SALARIES PART-TIME	7,000	29,406	8,264	29,931 0	29,931
6001002 SALARIES TEMPORARY	7,951	0	0	U	(
0000010 Personnel Service Totals	106,528	127,042	66,597	130,120	130,120
0000040 Contractual Expenditures					
6004010 BOOKS AND SUBSCRIPTIONS	700	800	313	800	80
6004012 OFFICE SUPPLIES	762	1,000	687	1,000	1,00
6004105 DUES AND MEMBERSHIPS	160	450	207	450	45
6004106 GENERAL OFFICE EXPENSES	688	1,500	756	1,500	1,50
6004146 SUBCONTRACTED PROGRAM EXPENSE	136,843	100,000	36,338	100,000	100,00
6004147 OTHER PROGRAM EXPENSE	14,954	18,000	16,060	18,000	18,00
6004160 MILEAGE AND PARKING-LOCAL	0	50	0	50	5
6004161 TRAVEL HOTEL AND MEALS	678	3,000	266	3,000	3,00

## BROOME COUNTY GOVERNMENT REVENUE AND APPROPRIATION SUMMARY BY DEPARTMENT

### FUND: 1010 General Operating DEPT: 36000000 Veterans Services

Account	2016 Actuals	2017 Budget	2017 YTD Actuals As of 08/30/17	2018 Budget Requested	2018 Budget Recommended
0000040 Contractual Expenditures Totals	154,785	124,800	54,627	124,800	124,800
0000041 Chargeback Expenses					
6004602 INSURANCE PREMIUM CHARGEBACK	115	115	115	129	129
6004602 INSORANCE FREMION CHARGEBACK 6004606 TELEPHONE BILLING ACCOUNT	2,162	1,002	467	1,053	1,053
6004609 DATA PROCESSING CHARGEBACKS	6,544	9,353	4,677	12,256	12,25
6004609 DATA PROCESSING CHARGEBACKS	211	460	744	460	46
6004617 DUPLICATING/PRINTING CHARGEBAC	363	3,129	4,651	1,490	1,490
6004617 DUFLICATING/FRINTING CHARGEBACK 6004618 OFFICE SUPPLIES CHARGEBACK	9,120	10,280	4,001	15,373	15,37
6004618 OFFICE SOFFLIES CHARGEBACK 6004621 BUILDING AND LAND RENTAL CHARG	14,450	26,010	0	29,952	29,95
6004621 BOILDING AND LAND RENIAL CHARG	58,835	52,286	26,424	48,503	48,50
6004630 VA BORTALS CHARGEBACK	50,055	52,200	20,424	10,000	40,00
0000041 Chargeback Expenses Totals	91,800	102,635	37,078	109,216	109,21
6008001 STATE RETIREMENT 6008002 SOCIAL SECURITY 6008004 WORKERS COMPENSATION 6008006 LIFE INSURANCE 6008007 HEALTH INSURANCE 6008009 RETIREE HEALTH INSURANCE 6008010 DISABILITY INSURANCE	16,230 7,938 449 30 11,083 24,550 71	18,042 9,720 564 30 11,030 24,550 87	8,768 4,962 282 20 6,935 12,308 13	17,281 9,954 390 45 16,816 24,527 176	17,28 9,95 39 4 16,81 24,52 17
0000080 Employee Benefits Totals	60,351	64,023	33,288	69,189	69,18
0000090 Transfers					
6009002 TRANSFER TO GRANT FUND	100,000	100,000	100,000	100,000	120,00
0000090 Transfers Totals	100,000	100,000	100,000	100,000	120,00
Totals for Dept: 36000000	513,464	518,500	291,590	533,325	553,32
al for Dept: 36000000	-173,984	0	140,190	0	

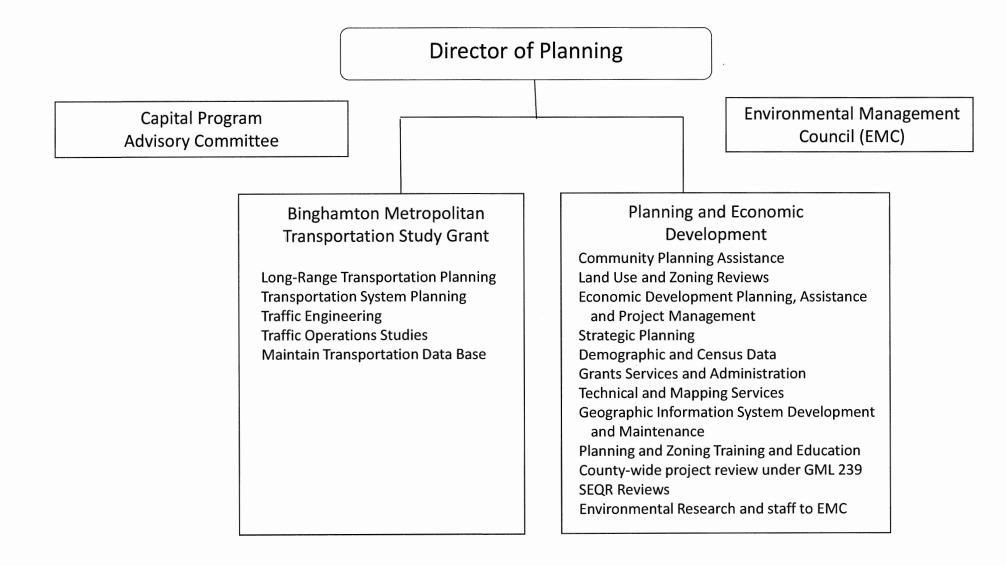
This page is intentionally left blank

HOME AND COMMUNITY SERVICES

# Home and Community Services

Department/Division	<u>Page</u>
Planning and Economic Development	356
Solid Waste Management	362

# Planning & Economic Development



## **Planning and Economic Development**

## **Mission Statement**

To enhance the sound and orderly economic, physical, and environmental development of Broome County and its constituent municipalities. Provide technical planning and environmental services and assistance to the County Executive, County Legislature and municipal jurisdictions. Implement projects and programs designed to improve the economy, environment, and physical infrastructure of the County.

## Description

The Department of Planning and Economic Development provides professional services to Broome County Government, its departments, and municipalities as well as to other public and private entities. The Department provides assistance in land-use planning, zoning, grant writing, economic development, environmental studies and recommendations, local land use reviews (GML 239), community assistance, GIS Mapping and research and infrastructure development. Advisory guidance is provided by the Environmental Management Council and BMTS Advisory Committee, the Broome County Land Bank, the Broome-Tioga Stormwater Coalition, and the NY Rising Community Reconstruction Board.

## 2018 Objectives

Comprehensive Plans, Studies and Technical Assistance:

- Complete the Town of Sanford Comprehensive Plan
- Initiate the Village of Port Dickinson Comprehensive Plan
- Initiate a Parks Marks Plan
- Update the County-Wide Comprehensive Plan action plan

- Provide support and assistance to Broome County municipalities on local comprehensive plan development
- Conduct training and workshops for municipal officials
- Work with municipal officials to coordinate 239 reviews, zoning and subdivision reviews
- Collaborate with local municipalities to carry out the Local Waterfront Revitalization Plan
- Administer the Susquehanna Heritage Area program to protect and preserve our cultural resources
- Collaborate with village centers
- > Collaborate with Broome County Land Bank

## Economic Development:

- > Work to administer the Upstate Revitalization Initiative
- > Collaborate with the Agency for economic development services
- Closely collaborate with economic development entities in the region to continue implementation of a coordinated approach to economic development
- Implementation of Innovation Districts in Binghamton, Endicott, and Johnson City

## Flood Mitigation and Storm Water Management:

- > Administer and market the Go All Out Broome site
- Participate in the NY Rising Communities Reconstruction Board
- Assist with initiating an Upper Susquehanna Watershed Study in conjunction with the NYS DEC and the Army Corps of Engineers
- Coordinate implementation of the FEMA mandated update to the Multi-Jurisdictional Hazard Mitigation Plan
- Implementation of federally mandated Storm Water Management Plan and providing education and facilitating public participation for MS4 Compliance, (Municipal Separate Storm Sewer Systems)

- Coordinate the Flood Task Force, administer flood related grant programs, and evaluate and implement new and better flood mitigation strategies
- Participate in the BC Community Organizations Around Disasters (BCCOAD)

## Grants and Grants Administration:

- Effectively manage the Hotel-Motel fund to maximize its impact by leveraging the fund with other resources
- Aggressively pursue state, federal and other grant funding to meet County goals and objectives
- Complete implementation of the CDBG funded replacement of failing communal septic system for Forest View Mobile Home Park in Windsor
- Work with the Broome County Land Bank to implement Main Street Rehabilitation Program in the Village of Windsor historic downtown

## Agriculture:

- Complete the Agriculture Economic Development Plan with the support of Hotel Motel Funds and New York State Agriculture and Markets funding
- Work with the Agriculture Task Force to support and expand farming in Broome County
- Participate in and provide support for the Ag and Farmland Protection Board

## Brownfields:

- Update database of brownfield sites and create story map
- Initiate environmental assessments of brownfield sites
- > Complete Step III of the Endicott Johnson Industrial Spine BOA.
- Monitoring program post EPA clean Up Cooperative Agreement for 312 Maple Street Remediation

## <u>GIS</u>:

> Expand the County's GIS capabilities

Continue participation on the following Boards and Committees:

- > Ag Task Force
- Aging Futures Partnership
- BCCOAD
- Binghamton Commission on Architecture and Urban Planning
- BMTS Bicycle/Pedestrian Committee
- BMTS Planning Committee
- Broome Tioga Storm Water Coalition
- Chronic Disease Leadership Team
- > Environmental Management Council
- Greenway Steering Committee
- Headwaters River Trail
- Healthy Communities Initiative
- > NYS DEC Region 7 Open Space Committee
- Regional Economic Development Council Work Groups
- Southern Tier East Regional Planning Development Board
- Susquehanna Heritage Area Commission and Advisory Board

## 2018 Budget Highlights

Complete the restructuring of Planning and GIS divisions which was initiated in 2015 to provide cost-effective services and transparent accounting

Planning & Economic Development 37000007			As of 7/5/2017		
		2016	Current	2018	2018
Title of Position	<u>Grade/Unit</u>	Actuals	<u>Authorized</u>	<u>Requested</u>	<u>Recommended</u>
Full-Time Positions					
Comm. Of Planning & Economic Development*	H Admin	1	1	1	1
Director of Planning	24 BAPA	1	1	1	1
GIS Administrator	24 BAPA	1	1	1	1
Chief Planner**	23 BAPA	1	1	1	1
Senior Planner	21 CSEA	2	2	2	2
Senior Environmental Planner***	21 CSEA	1	1	1	1
Planner	18 CSEA	1	1	1	1
Senior Account Clerk	9 CSEA	1	1	1	1
Total Full-Time Positio	ons	9	9	9	9
Part-Time Positions					
Total Part-Time Positio	ons	0	0	0	0
Total Positions		9	9	9	9

\* One position unfunded since 2016

\*\*One position unfunded since 2016

\*\*\*One position unfunded since 2011

### BROOME COUNTY GOVERNMENT REVENUE AND APPROPRIATION SUMMARY BY DEPARTMENT

### FUND: 1010 General Operating

DEPT: 37000000 Planning and Econ Development

Account	2016 Actuals	2017 Budget	2017 YTD Actuals As of 08/30/17	2018 Budget Requested	2018 Budget Recommended
0000002 Departmental Income					
5000176 RENTAL CONTRACTS	15,840	15,840	7,920	0	(
5000189 OTHER LOCAL GOVERNMENTS	0	4,000	0	8,000	8,000
5000331 CHARGEBACK TO GRANTS	784	0	0	0	(
- 0000002 Departmental Income Total	16,624	19,840	7,920	8,000	8,000
0000006 Sale of Prop and Comp for Loss					
5000513 MINOR SALES - PLANNING	2,369	2,000	3,518	2,000	2,000
0000006 Sale of Prop and Comp for Loss Tot	al 2,369	2,000	3,518	2,000	2,00
Totals for Dept: 37000000	18,993	21,840	11,438	10,000	10,00
0000010 Personnel Service					
6001000 SALARIES FULL-TIME	328.599	359,919	218.970	370.296	370.29
6001000 SALARIES FULL-TIME 6001002 SALARIES TEMPORARY	328,599 19,032	359,919 0	218,970 0	370,296 0	370,29
6001002 SALARIES TEMPORARY		-			
6001002 SALARIES TEMPORARY 0000010 Personnel Service Totals	19,032	0	0	0	
6001002 SALARIES TEMPORARY 0000010 Personnel Service Totals 0000040 Contractual Expenditures	19,032	0	0	0	370,29
6001002 SALARIES TEMPORARY 0000010 Personnel Service Totals	19,032 347,631	0	0	0	370,29
6001002 SALARIES TEMPORARY 0000010 Personnel Service Totals 0000040 Contractual Expenditures 6004010 BOOKS AND SUBSCRIPTIONS	19,032 347,631 999	0 359,919 0	0	0 370,296	370,29 1,00 2,30
6001002 SALARIES TEMPORARY 0000010 Personnel Service Totals 0000040 Contractual Expenditures 6004010 BOOKS AND SUBSCRIPTIONS 6004012 OFFICE SUPPLIES	19,032 347,631 999 2,192	0 359,919 0 3,750	0 218,970 206 1,494	0 370,296 1,000 3,800	370,29 1,00 2,30 30
6001002 SALARIES TEMPORARY 0000010 Personnel Service Totals 0000040 Contractual Expenditures 6004010 BOOKS AND SUBSCRIPTIONS 6004012 OFFICE SUPPLIES 6004100 POSTAGE AND FREIGHT	19,032 347,631 999 2,192 48	0 359,919 3,750 800	0 218,970 -206 1,494 44	0 370,296 1,000 3,800 500	370,29 1,00 2,30 30 13,40
6001002 SALARIES TEMPORARY 0000010 Personnel Service Totals 0000040 Contractual Expenditures 6004010 BOOKS AND SUBSCRIPTIONS 6004012 OFFICE SUPPLIES 6004100 POSTAGE AND FREIGHT 6004105 DUES AND MEMBERSHIPS	19,032 347,631 999 2,192 48 12,600	0 359,919 0 3,750 800 13,400	0 218,970 -206 1,494 44 12,620	0 370,296 1,000 3,800 500 13,400	370,29 1,00 2,30 30 13,40 1,00
6001002 SALARIES TEMPORARY 0000010 Personnel Service Totals 0000040 Contractual Expenditures 6004010 BOOKS AND SUBSCRIPTIONS 6004012 OFFICE SUPPLIES 6004100 POSTAGE AND FREIGHT 6004105 DUES AND MEMBERSHIPS 6004106 GENERAL OFFICE EXPENSES	19,032 347,631 999 2,192 48 12,600 0	0 359,919 0 3,750 800 13,400 1,000	0 218,970 -206 1,494 44 12,620 480	0 370,296 1,000 3,800 500 13,400 1,000	1,00 2,30 13,40 1,00 1,00
6001002 SALARIES TEMPORARY 0000010 Personnel Service Totals 00000040 Contractual Expenditures 6004010 BOOKS AND SUBSCRIPTIONS 6004012 OFFICE SUPPLIES 6004100 POSTAGE AND FREIGHT 6004105 DUES AND MEMBERSHIPS 6004106 GENERAL OFFICE EXPENSES 6004137 ADVERTISING AND PROMOTION EXPE	19,032 347,631 999 2,192 48 12,600 0 824	0 359,919 0 3,750 800 13,400 1,000 1,400	0 218,970 -206 1,494 44 12,620 480 386	0 370,296 1,000 3,800 500 13,400 1,000 1,400	1,00 2,30 30 13,40 1,00 1,00 10
6001002 SALARIES TEMPORARY 0000010 Personnel Service Totals 00000040 Contractual Expenditures 6004010 BOOKS AND SUBSCRIPTIONS 6004012 OFFICE SUPPLIES 6004100 POSTAGE AND FREIGHT 6004105 DUES AND MEMBERSHIPS 6004106 GENERAL OFFICE EXPENSES 6004137 ADVERTISING AND PROMOTION EXPE 6004160 MILEAGE AND PARKING-LOCAL	19,032 347,631 999 2,192 48 12,600 0 824 0	0 359,919 0 3,750 800 13,400 1,000 1,400 100	0 218,970 -206 1,494 44 12,620 480 386 0	0 370,296 1,000 3,800 500 13,400 1,000 1,400 100	370,29 1,00 2,30 13,40 1,00 1,00 1,00 50
6001002 SALARIES TEMPORARY 0000010 Personnel Service Totals 0000040 Contractual Expenditures 6004010 BOOKS AND SUBSCRIPTIONS 6004012 OFFICE SUPPLIES 6004102 DUES AND FREIGHT 6004105 DUES AND FREIGHT 6004105 DUES AND FREIGHT 6004106 GENERAL OFFICE EXPENSES 6004137 ADVERTISING AND PROMOTION EXPE 6004160 MILEAGE AND PARKING-LOCAL 6004161 TRAVEL HOTEL AND MEALS	19,032 347,631 999 2,192 48 12,600 0 824 0 35	0 359,919 0 3,750 800 13,400 1,000 1,400 1,000 1,100	0 218,970 -206 1,494 44 12,620 480 386 0 327	0 370,296 1,000 3,800 500 13,400 1,000 1,400 1,000 1,100	370,29 1,00 2,30 13,40 1,00 1,00 10 50 1,60
6001002 SALARIES TEMPORARY 0000010 Personnel Service Totals 00000040 Contractual Expenditures 6004010 BOOKS AND SUBSCRIPTIONS 6004012 OFFICE SUPPLIES 6004100 POSTAGE AND FREIGHT 6004105 DUES AND MEMBERSHIPS 6004106 GENERAL OFFICE EXPENSES 6004137 ADVERTISING AND PROMOTION EXPE 6004160 MILEAGE AND PARKING-LOCAL 6004161 TRAVEL HOTEL AND MEALS 6004162 EDUCATION AND TRAINING	19,032 347,631 999 2,192 48 12,600 0 824 0 35 1,115	0 359,919 0 3,750 800 13,400 1,000 1,400 1,000 1,100 2,100	0 218,970 -206 1,494 44 12,620 480 386 0 327 177	0 370,296 1,000 3,800 500 13,400 1,000 1,400 1,000 1,100 2,100	370,29 1,00 2,30 13,40 1,00 1,00 1,00 1,00 10 50 1,60 10
6001002 SALARIES TEMPORARY 0000010 Personnel Service Totals 0000040 Contractual Expenditures 6004010 BOOKS AND SUBSCRIPTIONS 6004012 OFFICE SUPPLIES 6004100 POSTAGE AND FREIGHT 6004105 DUES AND MEMBERSHIPS 6004106 GENERAL OFFICE EXPENSES 6004137 ADVERTISING AND PROMOTION EXPE 6004160 MILEAGE AND PARKING-LOCAL 6004161 TRAVEL HOTEL AND MEALS 6004162 EDUCATION AND TRAINING 6004169 DAY TRIP MEAL REIMBURSEMENT	19,032 347,631 999 2,192 48 12,600 0 824 0 35 1,115 9	0 359,919 0 3,750 800 13,400 1,000 1,400 1,400 1,100 2,100 500	0 218,970 -206 1,494 44 12,620 480 386 0 327 177 0	0 370,296 1,000 3,800 500 13,400 1,000 1,400 1,000 1,100 2,100 400	370,29 1,00 2,30 13,40 1,00 1,00 1,00 1,00 1,00 3,04
6001002 SALARIES TEMPORARY 0000010 Personnel Service Totals 0000040 Contractual Expenditures 6004010 BOOKS AND SUBSCRIPTIONS 6004012 OFFICE SUPPLIES 6004100 POSTAGE AND FREIGHT 6004105 DUES AND MEMBERSHIPS 6004106 GENERAL OFFICE EXPENSES 6004137 ADVERTISING AND PROMOTION EXPE 6004160 MILEAGE AND PARKING-LOCAL 6004161 TRAVEL HOTEL AND MEALS 6004162 EDUCATION AND TRAINING 6004169 DAY TRIP MEAL REIMBURSEMENT 6004196 COPYING MACHINE RENTALS	19,032 347,631 999 2,192 48 12,600 0 824 0 35 1,115 9 995	0 359,919 3,750 800 13,400 1,000 1,400 1,400 1,100 2,100 500 3,044	0 218,970 -206 1,494 44 12,620 480 386 0 327 177 0 663	0 370,296 1,000 3,800 500 13,400 1,000 1,400 1,100 2,100 400 3,044	

### BROOME COUNTY GOVERNMENT REVENUE AND APPROPRIATION SUMMARY BY DEPARTMENT

## FUND: 1010 General Operating

DEPT: 37000000 Planning and Econ Development

Account	2016 Actuals	2017 Budget	2017 YTD Actuals As of 08/30/17	2018 Budget Requested	2018 Budget Recommended
0000041 Chargeback Expenses					
6004602 INSURANCE PREMIUM CHARGEBACK	300	448	134	512	512
6004615 GASOLINE CHARGEBACK	230	450	4	450	450
6004616 FLEET SERVICE CHARGEBACK	969	2,156	1,078	2,250	2,250
0000041 Chargeback Expenses Totals	1,499	3,054	1,216	3,212	3,212
0000080 Employee Benefits					
6008001 STATE RETIREMENT	64,706	61,323	37,621	63,378	63,378
6008002 SOCIAL SECURITY	25,412	27,534	15,908	28,328	28,328
6008004 WORKERS COMPENSATION	2,936	4,358	1,307	4,047	4,04
6008006 LIFE INSURANCE	89	90	60	90	. 90
6008007 HEALTH INSURANCE	55,076	57,310	35,133	56,013	56,013
6008009 RETIREE HEALTH INSURANCE	42,487	45,574	22,787	45,615	45,61
6008010 DISABILITY INSURANCE	302	348	214	529	529
6008013 HEALTH INS - RETIRE INCENTIVE	3,087	0	0	0	(
0000080 Employee Benefits Totals	194,095	196,537	113,030	198,000	198,000
0000090 Transfers					
6009002 TRANSFER TO GRANT FUND	33,051	77,234	77,234	81,642	81,642
0000090 Transfers Totals	33,051	77,234	77,234	81,642	81,64
Totals for Dept: 37000000	712,177	814,408	515,509	827,964	792,464
al for Dept: 37000000	-693,184	-792,568	-504,071	-817,964	-782,464

# Solid Waste Management

Commissioner of Public Works, Parks, Recreation and Youth Services

Director of Solid Waste Management								
Recycling	Administration	Landfill						
County-wide Recycling Programs Recycling Contract Curbside and Drop-off sites Education and Outreach Technical Assistance Market Research Pilot Projects Hazardous Waste Programs Hazardous Waste Programs Hazardous Waste Hauler Contract Facility Operations Residential Program Commercial and Institutional Program Site Health and Safety Education and Outreach Battery Drop-off Medical Waste Program Grant Applications Grants Municipal Waste Reduction and Recycling Coordinator EPF Recycling Equipment Household Hazardous Waste State Assistance Program	Fiscal Management Engineering Oversight Planning and Development Landfill Design and Permitting Host Community Benefits Buffer Property Management Local Law Implementation Grant Management	Operations Landfilling and Daily Cover Scale Revenues and Billing Hauler and Customer Service Hauler Permitting and Assistance Recycling and Composting Pallet and Mulch Processing Leachate Hauling Residential Drop-off Service Groundwater Monitoring Equipment, Building and Ground Maintenance Bird Mitigation, Illegal Dumping, Nuisance Control Contract Administration Leachate Treatment Facility Landfill Gas Management and Electrical Generation Landfill Closure and Remediation						

## Solid Waste Management

## **Mission Statement**

Provide the community with an integrated program for managing solid waste in an economically sound and environmentally safe manner.

## **Description**

Since its inception in 1989, the Division of Solid Waste Management has been responsible for County solid waste operations with the cost of operations financed by user fees.

Complying with changing state and federal regulations governing the solid waste industry, the Division of Solid Waste Management has effectively contained costs and remained economically competitive.

Landfill operations focus on maximum compaction of the waste resulting in the most effective use of airspace. Recycling goals mandated by New York State in the Solid Waste Management Act of 1988 have already been exceeded.

A solid waste management system is a critical part of Broome County's infrastructure in supporting public health, safety and welfare in the County as well as providing present and future economic development potential. Safe, environmentally sound, and stable solid waste disposal is not only critical to the residents of this county, it is essential to commercial and industrial entities that would do business in our community. The Division of Solid Waste Management oversees

- Implementation of the comprehensive Broome County Solid Waste Management System.
- The county material recovery programs including reduction, reuse, recycling, and composting.
- The operations and maintenance of the county sanitary landfill and solid waste disposal facilities serving the entire county are located at the intersection of the towns of Barker, Maine, and Nanticoke.
- The implementation and management of all charges and user fees imposed by the County Legislature for solid waste disposal or handling.
- The coordination of all engineering services for solid waste management operations.
- The procurement, evaluation, and selection for the Legislature's consideration such firms as necessary to provide professional services in conjunction with county solid waste management programs.
- Public education and outreach to all county residents and businesses.
- The Eco Center featuring a community giveback program and reuse of building materials to increase waste reduction and sustainability.
- Operate and maintain a permanent household hazardous waste facility to provide proper disposal of hazardous waste and electronics from residences and Conditionally Exempt Small Quantity Generators.

## 2018 Objectives

- Administer the solid waste management system for our community.
- > Manage landfill gas collection efficiently and effectively.
- Maximize the generation of electricity from the collection of additional landfill gas.
- Increase the leaf and yard waste-composting program at the landfill and investigate food waste composting opportunities.
- Efficiently management the hazardous waste facility and leachate treatment facility.
- Manage the countywide-recycling program.
- Improve the division's comprehensive health and safety programs.
- Maximize compaction techniques in the landfill to make the most efficient use of airspace.
- > Match revenue with expense.
- Operate our leachate treatment facility as efficiently as possible and continue to maximize the amount of treated leachate discharging into the sewer system.
- Manage ongoing O&M of landfill, its properties, programs and functions so that
  - The facility continues to follow all applicable permits and regulations, and
  - To ensure the health and safety of the public, the environment, and all landfill employees.
- Investigate future grant opportunities.
- > Expand off-site battery recycling collection program.
- Maintain a free bulky rigid plastics recycling drop-off program to increase waste diversion and recycling.

## 2018 Budget Highlights

Maintain operations and established solid waste and recycling programs at a reasonable tip fee with no use of property tax funding.

Solid Waste Management 38010007, 38040007, 38050007		2016	As of 07/05/17	2010	2010
	Cura da /Ula it	2016	Current	2018	2018
Title of Position	<u>Grade/Unit</u>	<u>Actuals</u>	<u>Authorized</u>	<u>Requested</u>	<u>Recommended</u>
Full Time Positions					
Deputy Commissioner of PW - Solid Waste Management*	F Admin	1	1	0	0
Director of Solid Waste Management	27 BAPA	0	0	1	1
Materials Recovery Manager	21 CSEA	1	1	1	1
Solid Waste Management Specialist	21 CSEA	1	1	1	1
Solid and Hazardous Waste Facility Technician	19 CSEA	1	1	1	1
Sanitary Landfill Supervisor	AFSCME	1	1	1	1
Assistant Sanitary Landfill Supervisor	AFSCME	1	1	1	1
Equipment Mechanic III	AFSCME	1	1	1	1
Laborer	AFSCME	3	3	4	4
Landfill Clerk	AFSCME	3	3	3	3
Motor Equipment Operator III**	AFSCME	8	8	8	8
Motor Equipment Operator II	AFSCME	1	1	1	1
Total Full-Time Positions		22	22	23	23
Part Time Positions					
None					
Total Part-Time Positions		0	0	0	0
Total Positions		22	22	23	23

\* Unfunded since 2014, abolish in 2018

\*\*One position unfunded in 2017 to fund Assistant Sanitary Landfill Supervisor

## BROOME COUNTY GOVERNMENT REVENUE AND APPROPRIATION SUMMARY BY DEPARTMENT

### FUND: 2020 SWM Operating

Account	2016 Actuals	2017 Budget	2017 YTD Actuals As of 08/30/17	2018 Budget Requested	2018 Budget Recommended
0000002 Departmental Income					
5000189 OTHER LOCAL GOVERNMENTS	41,635	30,000	12,583	42,000	42,000
5000223 TIPPING FEES	9,751,379	8,629,895	5,190,141	8,684,350	8,684,350
5000225 DISPOSAL FEES	36,271	48,775	26,495	37,500	37,500
5000426 MISCELLANEOUS	6,284	81,175	52,998	53,500	53,500
5000431 MISCELLANEOUS	96,243	96,400	67,939	100,575	100,575
5000440 CHARGEBACK OF SERVICES PROVIDE	11,545	12,000	8,033	12,200	12,200
0000002 Departmental Income Total	9,943,357	8,898,245	5,358,189	8,930,125	8,930,125
0000003 Use of Money					
5000451 INTEREST AND EARNINGS	6,616	6,200	4,542	6,500	6,500
0000003 Use of Money Total	6,616	6,200	4,542	6,500	6,500
0000004 LIcenses and Permits					
5000481 PERMITS	20,242	24,150	19,361	21,245	21,245
0000004 LIcenses and Permits Total	20,242	24,150	19,361	21,245	21,245
0000006 Sale of Prop and Comp for Loss					
5000510 SALE OF SCRAP & EXCESS MATERIA	28,572	25,600	23,585	28,828	28,828
0000006 Sale of Prop and Comp for Loss $ extsf{To}$	tal 28,572	25,600	23,585	28,828	28,828
0000007 Misc Interfund Revenues					
5000532 PREMIUM & ACCRUED INT ON OBLIG	182,599	0	135,877	0	0
5000545 CREDIT CARD REBATES	449	0	132	0	0
5000546 Trust Account Inflows	100	0	0	0	0
5000570 EARNINGS ON TEMPORARY INVESTME	2,986	0	0	0	0
0000007 Misc Interfund Revenues Total	186,134	0	136,009	0	0
0000008 State Aid					
5000808 OTHER STATE AID	2,228,636	142,716	384,125	150,333	150,333
0000008 State Aid Total	2,228,636	142,716	384,125	150,333	150,333

### BROOME COUNTY GOVERNMENT REVENUE AND APPROPRIATION SUMMARY BY DEPARTMENT

## FUND: 2020 SWM Operating

Account	2016 Actuals	2017 Budget	2017 YTD Actuals As of 08/30/17	2018 Budget Requested	2018 Budget Recommended
0000009 Federal Aid 5000952 ARRA DEBT REIMBURSEMENT	56,559	56,494	16,266	56,434	56,434
0000009 Federal Aid Total	56,559	56,494	16,266	56,434	56,434
tev Totals for Dept: 38000000	12,470,116	9,153,405	5,942,077	9,193,465	9,193,465
0000010 Personnel Service					
6001000 SALARIES FULL-TIME	990,134	975,122	420,943	1,117,656	1,117,656
6001002 SALARIES TEMPORARY	124,203	132,801	32,201	67,127	67,127
6001003 SALARIES OVERTIME	53,487	52,534	26,198	53,858	53,858
6001004 SALARIES SHIFT DIFFERENTIAL	1,434	1,045	445	1,045	1,045
6001006 OUT OF TITLE PAY	17,784	16,968	11,154	17,340	17,340
6001009 OTHER PERSONNEL SERVICES	3,250	3,900	2,850	3,675	3,675
0000010 Personnel Service Totals	1,190,292	1,182,370	493,791	1,260,701	1,260,701
0000020 Equipment and Capital Outlay					
6002303 CONSTRUCTION MOTOR EQUIPMENT	0	400,000	318,064	450,000	450,000
6002709 OTHER OPERATIONAL EQUIPMENT	0	0	6,445	16,000	16,000
0000020 Equipment and Capital Outlay Tota	als 0	400,000	324,509	466,000	466,000
0000040 Contractual Expenditures					
6004000 MAT & SUPPLIES-SURFACE TREAT	330,804	151,240	0	51,240	51,240
6004001 MAT & SUPPLIES-SIGNS & POSTS	0	1,000	0	1,000	1,000
6004010 BOOKS AND SUBSCRIPTIONS	450	1,280	465	1,280	1,280
6004011 DUPLICATING AND PRINTING RM SU	0	1,500	0	1,500	1,500
6004012 OFFICE SUPPLIES	3,002	4,664	2,235	4,000	4,000
6004021 BLDG MAINTENANCE SUPPLIES	5,529	7,100	1,628	7,100	7,100
6004022 FUEL AND HEATING SUPPLIES	13,021	15,950	8,575	15,950	15,950
6004023 BLDG AND GROUNDS SUPPLIES	4,333	1,600	718	3,100	3,100
6004030 FOOD AND BEVERAGES	0	250	14	250	250
6004040 MOTOR EQUIPMENT SUPPLIES	119,074	187,644	62,222	175,000	175 <b>,</b> 000

#### BROOME COUNTY GOVERNMENT REVENUE AND APPROPRIATION SUMMARY BY DEPARTMENT

## FUND: 2020 SWM Operating

Account	2016 Actuals	2017 Budget	2017 YTD Actuals As of 08/30/17	2018 Budget Requested	2018 Budget Recommended
6004041 PHOTOGRAPHIC SUPPLIES	0	100	0	100	100
6004045 TRAINING AND EDUCATIONAL SUPPL	1,280	1,600	973	1,700	1,700
6004046 GAS OIL GREASE AND DIESEL FUEL	163,415	234,675	101,819	234,900	234,900
6004047 TIRES AND TUBES	24,402	21,250	10,722	25,250	25,250
6004048 MISC OPERATIONAL SUPPLIES	56,840	107,150	33,300	108,250	108,250
6004049 LEACHATE SUPPLIES	36,311	123,930	47,413	83,000	83,000
6004052 UNIFORMS	574	2,500	0	2,500	2,500
6004054 SAFETY SUPPLIES	6,629	7,100	1,948	6,600	6,600
6004055 COMPUTER SOFTWARE AND SUPPLIES	18,805	6,709	2,645	6,595	6,595
6004100 POSTAGE AND FREIGHT	857	650	187	950	950
6004105 DUES AND MEMBERSHIPS	1,538	1,613	854	1,693	1,693
6004112 BLDG GROUNDS AND EQUIP REPAIR	12,474	10,418	7,649	13,000	13,000
6004113 WATER AND SEWAGE CHARGES	32,094	59,800	16,877	60,000	60,000
6004115 ELECTRIC CURRENT	24,668	52,325	27,939	53,500	53,500
6004117 BUILDING AND GROUNDS EXPENSES	11,107	14,000	3,931	14,000	14,000
6004121 LAUNDRY AND DRY CLEANING EXPEN	3,043	3,500	1,414	4,100	4,100
6004130 MOTOR EQUIP REPAIRS AND MAINT	19,608	51,000	2,760	51,000	51,000
6004135 LONG TERM MAINT & CLOSURE COST	630,318	0	0	800,000	800,000
6004136 OPERATIONAL EQUIPMENT REPAIRS	1,446	10,000	2,906	15,000	15,000
6004137 ADVERTISING AND PROMOTION EXPE	26,430	28,000	14,634	30,000	30,000
6004138 OTHER OPERATIONAL EXPENSES	139,490	250,843	131,568	157,900	157,900
6004146 SUBCONTRACTED PROGRAM EXPENSE	548,385	667,769	327,754	678,249	678,249
6004147 OTHER PROGRAM EXPENSE	58,559	61,950	43,426	60,750	60,750
6004160 MILEAGE AND PARKING-LOCAL	6	125	20	125	125
6004161 TRAVEL HOTEL AND MEALS	3,167	4,584	2,203	4,630	4,630
6004162 EDUCATION AND TRAINING	3,590	6,880	2,490	6,980	6,980
6004168 OTHER PERSONNEL EXPENSES	300	300	300	300	300
6004191 OUTSIDE RENTALS-MACHINERY	0	50,000	0	50,000	50,000
6004196 COPYING MACHINE RENTALS	1,260	1,260	840	1,260	1,260
6004255 CONTRACTED SERVICES	3,403	4,500	1,175	. 0	0
6004504 OTHER FINANCIAL SERVICES	12,226	4,951	1,497	4,462	4,462
6004572 ENGINEERING AND ARCHITECTURAL	105,976	. 0	0	. 0	. 0
6004580 BAD DEBT EXPENSE	114	0	0	0	0
6004593 OTHER GOVERNMENTS PAYMENTS	965,611	911,288	445,305	921,271	921,271
0000040 Contractual Expenditures Totals	3,390,139	3,072,998	1,310,406	3,658,485	3,658,485
0000041 Chargeback Expenses					
6004601 INDIRECT COSTS	240,686	237,554	0	224,963	224,963
6004601 INDIRECT COSTS 6004602 INSURANCE PREMIUM CHARGEBACK	8,117	10,116	5,058	4,163	4,163
6004602 INSURANCE PREMIUM CHARGEBACK 6004604 DPW SECURITY CHARGEBACKS			2,220	4,163 3,289	4,163
	4,440	4,440			
6004605 COUNTY ATTORNEY CHARGEBACKS	53,331	53,900	26,163	53,900	53,900

### BROOME COUNTY GOVERNMENT REVENUE AND APPROPRIATION SUMMARY BY DEPARTMENT

## FUND: 2020 SWM Operating

DEPT: 38000000 Solid Waste Management

Account	2016 Actuals	2017 Budget	2017 YTD Actuals As of 08/30/17	2018 Budget Requested	2018 Budget Recommended
6004606 TELEPHONE BILLING ACCOUNT	13,707	7,680	6,658	9,164	9,164
6004609 DATA PROCESSING CHARGEBACKS	47,295	74,126	37,063	44,853	44,853
6004610 PERSONNEL SERVICES CHARGEBACKS	128,196	129,683	0	64,881	64,881
6004614 OTHER CHARGEBACK EXPENSES	864	659	550	1,589	1,589
6004615 GASOLINE CHARGEBACK	389	450	169	563	563
6004616 FLEET SERVICE CHARGEBACK	1,938	2,156	2,156	2,250	2,250
6004617 DUPLICATING/PRINTING CHARGEBAC	598	877	342	687	687
6004618 OFFICE SUPPLIES CHARGEBACK	1,294	2,568	554	1,648	1,648
6004619 BUILDING SERVICE CHARGEBACK	1,691	10,000	74	5,000	5,000
0000041 Chargeback Expenses Totals	502,546	534,209	81,007	416,950	416,950
0000042 Depreciation					
6004801 DEPRECIATION - BUILDINGS	17,701	0	0	0	0
6004803 DEPRECIATION - IMPROV O/T BLDG	2,562,116	0	0	0	0
6004804 DEPRECIATION - MOTOR VEHICLES	265,099	0	8,118	0	0
6004805 DEPRECIATION - MACHINERY & EQU	194,127	0	0	0	0
0000042 Depreciation Totals	3,039,043	0	8,118	0	0
0000060 Principal on Indebtedness					
6006000 PRINCIPAL ON SERIAL BONDS	0	2,142,595	0	1,413,554	1,413,554
6006001 PRINCIPAL ON BANS	0	555,940	0	624,208	624,208
0000060 Principal on Indebtedness Totals	0	2,698,535	0	2,037,762	2,037,762
0000070 Interest on Indebtedness					
6007000 INTEREST ON SERIAL BONDS	502,315	487,686	151,706	369,295	369,295
6007001 INTEREST ON BANS	157,556	226,977	77,732	287,631	287,631
0000070 Interest on Indebtedness Totals	659,871	714,663	229,438	656,926	656,926
0000080 Employee Benefits					
6008001 STATE RETIREMENT	41,512	196,529	105,759	201,056	201,056
6008002 SOCIAL SECURITY	85,911	91,719	34,732	96,444	96,444
6008004 WORKERS COMPENSATION	25,413	25,726	12,864	26,831	26,831
6008006 LIFE INSURANCE	315	315	186	330	330
6008007 HEALTH INSURANCE	233,909	241,964	135,358	246,836	246,836
6008008 OPEB - HEALTH INSURANCE	192,764	0	0	0	0

'n

## BROOME COUNTY GOVERNMENT REVENUE AND APPROPRIATION SUMMARY BY DEPARTMENT

## FUND: 2020 SWM Operating

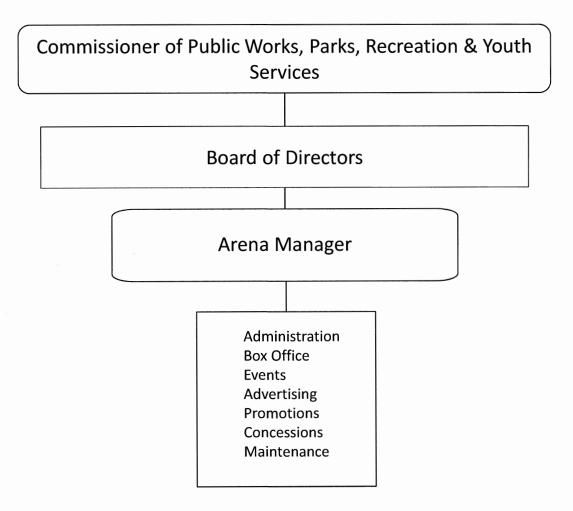
Account	2016 Actuals	2017 Budget	2017 YTD Actuals As of 08/30/17	2018 Budget Requested	2018 Budget Recommended
6008009 RETIREE HEALTH INSURANCE 6008010 DISABILITY INSURANCE	89,832 236	73,110 261	44,785 161	89,248 264	89,248 264
6008015 PENSION EXPENSE	263,413	0	0	0	0
0000080 Employee Benefits Totals	933,305	629,624	333,845	661,009	661,009
p Totals for Dept: 38000000	9,715,196	9,232,399	2,781,114	9,157,833	9,157,833
tal for Dept: 38000000	2,754,920	-78,994	3,160,963	35,632	35,632

CULTURE AND RECREATION

## **Culture and Recreation**

Department/Division	Page
Floyd L. Maines Veterans' Memorial Arena	372
Forum Performing Arts Theater	378
En-Joie Golf Course	383
Parks, Recreation & Youth Services Administration Recreation Parks	389 396 400
County Library	404

# Floyd L. Maines Veterans' Memorial Arena



# Parks, Recreation & Youth Services Floyd L. Maines Veterans' Memorial Arena

# **Mission Statement**

To provide diversified entertainment to the community and surrounding areas with the maximum possible safety, efficiency and revenue.

# **Description**

The Floyd L. Maines Veterans' Memorial Arena is accounted for as a special revenue fund.

Located conveniently in downtown Binghamton, home of the AHL Binghamton Devils, and the NYSPHSAA Boys Basketball Championships, the Floyd L. Maines Veterans' Memorial Arena continues to bring quality entertainment to Binghamton, New York. Aside from professional and scholastic sports, the Arena is also host to an array of other events, including concerts, family shows, ice shows, and trade shows. With its versatile seating of 4,910 permanent seats and 2,000 portable seats, the Arena truly is the area's premier multi-purpose venue.

# 2018 Objectives

- > Partner with the American Hockey League Binghamton Devils.
- > Contract with a concessionaire to manage concession operation.
- Increase the number of non-hockey events.
- > Provide a facility for community and scholastic events.
- Capital improvement requests to reflect our need for additional professional equipment for a more diversified use of the facility.
- Reduce utility costs through mechanical system and control upgrades.

- Bring the facility and staff into compliance with current state and federal code requirements.
- Renew a focus on preventative maintenance and system repairs to reduce system down time and emergency repair costs.
- Upgrade and improve the facility supplementing the capital program with state and federal grants when available.

- Increased marketing revenue through membership in the Fair Game Partnership.
- > Increased cost of staff due to minimum wage increase.
- Increased county support due to insurance chargebacks and debt service.
- Increased cost to service mechanical systems in order to prevent major failures during events.

39010008 Floyd L. Maines Veterans' Memorial Arena			As of 7/7/2017		
Hoyu L. Maines Veterans Memorial Arena		2016	Current	2018	2018
Title of Position	Grade/Unit	<u>Actuals</u>	Authorized	Requested	<u>Recommended</u>
Full Time Desitions					
<u>Full-Time Positions</u> Arena Manager	E Admin	1	1	1	1
Assistant Arena Manager	16 CSEA	1	1	1	1
Secretary	13 CSEA	1	1	1	1
Box Office Manager	19 BAPA	1	1	1	1
Assistant Box Office Manager	13 BAPA	1	1	1	-
Total Full-Time Position		5	5	5	5
Dart Time Decitions					
Part-Time Positions Custodial Worker	6 CSEA	2	2	2	2
Total Part-Time Position		2	2	2	2
Total Part-Time Position	3	2	L	Z	2
Total Positions		7	7	7	7

#### BROOME COUNTY GOVERNMENT REVENUE AND APPROPRIATION SUMMARY BY DEPARTMENT

#### FUND: 3110 Arena Operating DEPT: 39000000 Arena

				Requested	Recommended
0000002 Departmental Income	<u>,</u>	<u>^</u>	16 104	0	c
5000117 OTHER PUB SAFETY DEPT INCOME	0	0	16,184	0	(
5000147 FREIGHT BLDG RENTAL	130	· ·	•	•	
5000177 RENTALS & FEES	289,521	400,000	154,208	300,000	300,000
5000178 CONCESSIONS	66,846	93,000	51,515 5,000	70,000	70,000
5000179 CHARGES FOR SERVICES	8,354	15,000		10,000	10,000
5000180 CHARGES FOR EVENT STAFF	41,678	45,000	36,113	50,000	50,000
5000333 OTHER DEPARTMENTAL CHARGEBACK	0	48,887 0	24,444	40,000	40,000
5000426 MISCELLANEOUS	115	0	0	0	C
0000002 Departmental Income Total	406,644	601,887	287,464	470,000	470,000
0000003 Use of Money					
5000451 INTEREST AND EARNINGS	2	0	0	0	(
5000471 COMMISSIONS	97,596	90,000	54,852	100,000	100,000
5000472 ADVERTISING	77,500	80,000	0	90,000	90,000
0000003 Use of Money Total	175,098	170,000	54,852	190,000	190,000
0000007 Misc Interfund Revenues					
5000534 TRANSFER FROM INSURANCE RESERV	22,500	0	0	0	
5000545 CREDIT CARD REBATES	77	0	17	50	5
5000562 TRANSFER FROM GENERAL FUND	660,581	700,145	700,145	990,768	956,51
5000569 TRANSFER - DEBT SERVICE FUND	127,039	119,700	101,101	121,200	121,20
0000007 Misc Interfund Revenues Total	810,197	819,845	801,263	1,112,018	1,077,76
0000009 Federal Aid					
5000952 ARRA DEBT REIMBURSEMENT	10,580	10,580	5,284	10,569	10,56
0000009 Federal Aid Total	10,580	10,580	5,284	10,569	10,56
Totals for Dept: 39000000	1,402,519	1,602,312	1,148,863	1,782,587	1,748,33

#### 0000010 Personnel Service

#### BROOME COUNTY GOVERNMENT REVENUE AND APPROPRIATION SUMMARY BY DEPARTMENT

# FUND: 3110 Arena Operating DEPT: 39000000 Arena

Account	2016 Actuals	2017 Budget	2017 YTD Actuals As of 08/30/17	2018 Budget Requested	2018 Budget Recommended
6001000 SALARIES FULL-TIME	269,383	270,732	163,151	274,776	274,776
6001001 SALARIES PART-TIME	61,896	57,912	36,550	62,365	62,365
6001002 SALARIES TEMPORARY	149,287	167,640	108,129	180,380	180,380
6001003 SALARIES OVERTIME	4,393	3,000	1,265	5,000	5,000
6001004 SALARIES SHIFT DIFFERENTIAL	2,013	2,000	1,355	2,500	2,500
6001009 OTHER PERSONNEL SERVICES	200	845	200	500	500
0000010 Personnel Service Totals	487,172	502,129	310,650	525,521	525,521
0000040 Contractual Expenditures					
6004010 BOOKS AND SUBSCRIPTIONS	0	500	0	500	500
6004012 OFFICE SUPPLIES	806	1,250	1,174	1,000	1,000
6004021 BLDG MAINTENANCE SUPPLIES	10,629	19,391	6,250	20,000	15,000
6004022 FUEL AND HEATING SUPPLIES	65,300	80,000	27,777	75,000	65,000
6004023 BLDG AND GROUNDS SUPPLIES	20,598	24,000	25,424	24,000	21,000
6004040 MOTOR EQUIPMENT SUPPLIES	0	750	0	750	750
6004046 GAS OIL GREASE AND DIESEL FUEL	20	100	0	100	100
6004048 MISC OPERATIONAL SUPPLIES	1,367	500	15	1,500	0
6004052 UNIFORMS	0	0	2,335	1,000	1,500
6004054 SAFETY SUPPLIES	33	200	0	250	250
6004055 COMPUTER SOFTWARE AND SUPPLIES	359	0	0	0	0
6004100 POSTAGE AND FREIGHT	225	200	0	200	200
6004105 DUES AND MEMBERSHIPS	2,959	500	3,659	3,000	3,000
6004112 BLDG GROUNDS AND EQUIP REPAIR	4,039	4,000	2,656	5,000	5,000
6004113 WATER AND SEWAGE CHARGES	30,492	30,000	20,655	32,000	32,000
6004114 HEATING AND AIR COND PLANT EXP	12,888	40,000	36,218	55,000	55,000
6004115 ELECTRIC CURRENT	262,032	400,000	273,707	260,000	260,000
6004117 BUILDING AND GROUNDS EXPENSES	38,486	35,000	46,558	65,000	50,000
6004130 MOTOR EQUIP REPAIRS AND MAINT	0	1,000	0	1,000	1,000
6004131 PHOTOGRAPHIC EXPENSES	-1,200	0	0	0	0
6004133 UNIFORM AND CLOTHING ALLOWANCE	747	1,250	638	1,250	1,000
6004136 OPERATIONAL EQUIPMENT REPAIRS	108	0	0	0	0
6004137 ADVERTISING AND PROMOTION EXPE	2,749	2,500	1,563	2,500	2,500
6004138 OTHER OPERATIONAL EXPENSES	35	0	0	0	0
6004160 MILEAGE AND PARKING-LOCAL	477	0	0	500	500
6004162 EDUCATION AND TRAINING	725	1,000	240	1,000	1,000
6004196 COPYING MACHINE RENTALS	305	1,650	1,147	1,650	1,650
6004203 INSURANCE CLAIMS	22,500	0	0	0	0
6004504 OTHER FINANCIAL SERVICES	1,014	928	486	836	836
0000040 Contractual Expenditures Totals	477,693	644,719	450,502	553,036	518,786

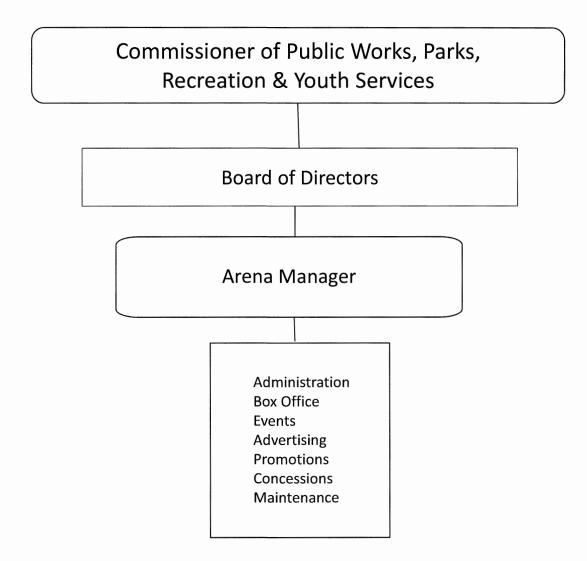
376

#### BROOME COUNTY GOVERNMENT REVENUE AND APPROPRIATION SUMMARY BY DEPARTMENT

#### FUND: 3110 Arena Operating DEPT: 39000000 Arena

Account	2016 Actuals	2017 Budget	2017 YTD Actuals As of 08/30/17	2018 Budget Requested	2018 Budget Recommended
0000041 Chargeback Expenses 6004602 INSURANCE PREMIUM CHARGEBACK	16,737	12,053	6,027	246,119	246,119
6004615 GASOLINE CHARGEBACK	487	900	255	900	900
0000041 Chargeback Expenses Totals	17,224	12,953	6,282	247,019	247,019
0000060 Principal on Indebtedness					
6006000 PRINCIPAL ON SERIAL BONDS	77,192	92,209	92,209	100,759	100,759
6006001 PRINCIPAL ON BANS	145,023	98,742	98,742	112,665	112,665
6006008 PRINCIPAL ON CAPITAL LEASE	172,615	0	0	0	0
0000060 Principal on Indebtedness Totals	394,830	190,951	190,951	213,424	213,424
0000070 Interest on Indebtedness					
6007000 INTEREST ON SERIAL BONDS	50,545	58,586	32,350	50,184	50,184
6007001 INTEREST ON BANS	32,510	25,456	25,456	31,079	31,079
6007005 INTEREST ON CAPITAL LEASE	17,525	0	0	0	0
0000070 Interest on Indebtedness Totals	100,580	84,042	57,806	81,263	81,263
0000080 Employee Benefits					
6008001 STATE RETIREMENT	64,334	56,539	34,750	52,956	52,956
6008002 SOCIAL SECURITY	35,707	38,447	22,982	40,425	40,425
6008004 WORKERS COMPENSATION	2,679	3,139	1,570	2,877	2,877
6008006 LIFE INSURANCE	106	105	70	105	105
6008007 HEALTH INSURANCE	49,762	48,047	24,054	38,357	38,357
6008009 RETIREE HEALTH INSURANCE	20,667	21,285	13,699	27,252	27,252
6008010 DISABILITY INSURANCE	290	348	154	352	352
6008013 HEALTH INS - RETIRE INCENTIVE	1,143	0	0	0	(
0000080 Employee Benefits Totals	174,688	167,910	97,279	162,324	162,324
o Totals for Dept: 39000000	1,652,187	1,602,704	1,113,470	1,782,587	1,748,337
tal for Dept: 39000000	-249,668	-392	35,393	0	0

# Forum Performing Arts Theatre



# Parks, Recreation & Youth Services Forum Performing Arts Theater

# **Mission Statement**

To provide diversified arts entertainment to Broome County and surrounding areas as safely, efficiently, and cost effective as possible.

## **Description**

The Historically Registered Forum Theatre is home to the Binghamton Philharmonic, Tri-Cities Opera, Broadway Theatre League, Binghamton Theater Organ Society and various dance groups. Located in historic Downtown Binghamton, this restored vaudeville house provides an intimate setting for these Broome County arts groups as well as other touring concerts and family shows. Built in 1919 with a seating capacity of 1,527, the Forum Theatre remains a central cultural facility for the region.

# 2018 Objectives

- Maintain a first-class arts theater.
- Market the Forum for various shows/concerts.
- Complete yearly facility inspection.
- Address equipment repairs and replacement as advised by Public Works Buildings and Grounds.
- Identify needed upgrades and improvements to the facility and develop a plan to complete the projects.

- Increased marketing revenue through membership in the Fair Game Partnership.
- > Required code and security improvements as identified.
- Maintenance and replacement of equipment reaching the end of its useful life.
- Reduction in county support.

# Forum Performing Arts Theatre

		2016	As of 7/7/2017 Current	2018	2018
Title of Position	Grade/Unit	<u>Actuals</u>	Authorized	Requested	Recommended
Full-Time Positions					
Maintenance Worker	7 CSEA	1	1	1	1
Total Full-Time Positions		1	1	1	1
Part-Time Positions None					
Total Part-Time Positions		0	0	0	0
Total Positions		1	1	1	1

#### BROOME COUNTY GOVERNMENT REVENUE AND APPROPRIATION SUMMARY BY DEPARTMENT

#### FUND: 1010 General Operating DEPT: 42000000 Forum

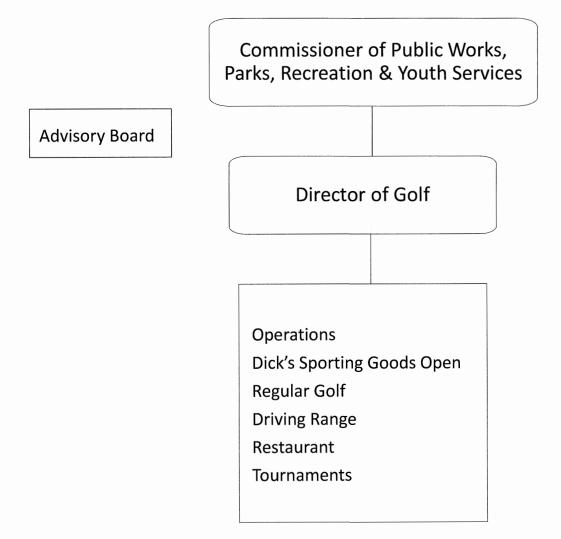
Account	2016 Actuals	2017 Budget	2017 YTD Actuals As of 08/30/17	2018 Budget Requested	2018 Budget Recommended
0000002 Departmental Income					
5000117 OTHER PUB SAFETY DEPT INCOME	0	0	250	0	0
5000117 CHIER FOB SAFETT DETT INCOME 5000177 RENTALS & FEES	40,730	76,000	46,351	62,000	62,000
5000178 CONCESSIONS	13,206	10,000	9,136	14,000	14,000
5000179 CHARGES FOR SERVICES	7,224	4,000	7,465	11,000	11,000
5000179 CHARGES FOR EVENT STAFF	10,629	7,000	13,919	16,000	16,000
0000002 Departmental Income Total	71,789	97,000	77,121	103,000	103,000
0000003 Use of Money					
5000471 COMMISSIONS	118	0	123	150	150
5000472 ADVERTISING	0	0	0	15,000	15,000
0000003 Use of Money Total	118	0	123	15,150	15,150
0000007 Misc Interfund Revenues	0	56,287	56,287	49,313	40,813
5000561 TRANSFER FROM RESERVE FUND	0	56,287	56,287	49,313	40,813
0000007 Misc Interfund Revenues Total	0	56,287	56,287	49,313	40,813
Totals for Dept: 42000000	71,907	153,287	133,531	167,463	158,963
0000010 Personnel Service 6001000 SALARIES FULL-TIME	41,892	42,642	25,195	43,421	43,421
6001000 SALARIES FOLL-TIME 6001003 SALARIES OVERTIME	632	2,000	23,193	1,000	1,000
6001009 OTHER PERSONNEL SERVICES	200	200	200	200	200
0000010 Personnel Service Totals	42,724	44,842	25,395	44,621	44,621
0000040 Contractual Expenditures					
6004012 OFFICE SUPPLIES	0	500	185	250	250
6004021 BLDG MAINTENANCE SUPPLIES	2,580	4,000	761	3,000	3,000
6004022 FUEL AND HEATING SUPPLIES	29,939	31,000	14,413	32,000	32,000
	3,028	5,000	2,208	4,000	4,000
6004023 BLDG AND GROUNDS SUPPLIES	3,020	5,000	2,200	4,000	4,000

#### BROOME COUNTY GOVERNMENT REVENUE AND APPROPRIATION SUMMARY BY DEPARTMENT

#### FUND: 1010 General Operating DEPT: 42000000 Forum

Account	2016 Actuals	2017 Budget	2017 YTD Actuals As of 08/30/17	2018 Budget Requested	2018 Budget Recommended
6004051 OPERATIONAL SUPPLIES	6	0	0	0	0
6004100 POSTAGE AND FREIGHT	76	0	0	0	0
6004112 BLDG GROUNDS AND EQUIP REPAIR	1,380	5,000	3,922	15,000	15,000
6004113 WATER AND SEWAGE CHARGES	2,094	2,500	1,440	2,500	2,000
6004114 HEATING AND AIR COND PLANT EXP	4,623	4,000	1,985	5,000	4,500
6004115 ELECTRIC CURRENT	24,603	31,000	13,415	30,000	25,000
6004117 BUILDING AND GROUNDS EXPENSES	2,467	5,000	1,844	10,000	7,500
6004133 UNIFORM AND CLOTHING ALLOWANCE	0	160	0	250	250
6004138 OTHER OPERATIONAL EXPENSES	0	500	0	500	500
0000040 Contractual Expenditures Totals	70,803	89,160	40,173	103,000	94,500
6004602 INSURANCE PREMIUM CHARGEBACK 0000041 Chargeback Expenses Totals	2,130	2,125	1,063	2,257	2,257
0000080 Employee Benefits 6008001 STATE RETIREMENT	7,924	7,546	4,392	8,007	8,007
6008001 STALE RETIREMENT 6008002 SOCIAL SECURITY	3,151	3,415	1,870	3,400	3,400
6008002 SOCIAL SECONITI 6008006 LIFE INSURANCE	15	15	10	15	15
6008000 HEALTH INSURANCE	6,122	6,097	3,811	6,075	6,075
6008010 DISABILITY INSURANCE	79	87	54	88	88
0000080 Employee Benefits Totals	17,291	17,160	10,137	17,585	17,585
Totals for Dept: 42000000	132,948	153,287	76,768	167,463	158,963
al for Dept: 42000000	-61,041	0	56,763	0	0

# En-Joie Golf Course



### **En-Joie Golf Course**

### **Mission Statement**

The En-Joie Golf Course provides its members and non-member patrons with a very high quality golfing experience.

### **Description**

En-Joie Golf Club is a championship golf course nestled along the Susquehanna River in Endicott. En-Joie has been the focal point of golf in the Southern Tier and has a storied history within the golf community.

The golf course features over fifty sand bunkers, numerous water hazards, bent grass greens and narrow tree-lined fairways that are sure to challenge any golfer. The facility includes a practice driving range, large putting green, full-service snack bar and grill room, men's and women's locker rooms, and a professionally run golf shop.

En-Joie offers annual membership and is also open to the public. The golf course is open from early-April through late-November based upon weather.

The golf course hosts an annual event on the PGA Tour of Champions, the Dick's Sporting Goods Open, which draws visitors to the area for the week and thousands of viewers from all over the country.

### 2018 Objectives

- Provide an extremely relaxing and enjoyable environment for the game of golf.
- Promote the game of golf.
- > Provide superior customer service to all members and guests.
- > Provide innovative and technically sound golf instruction.
- > Offer new and appealing merchandise to the public.
- Maintain the best conditioned and manicured championship golf course in the County.
- > Host member, charity, corporate, and municipal outings.
- > Improve goodwill and faith within the surrounding community.

#### 2018 Budget Highlights

No tax support.

Public Works, Parks, Recreation & You En-Joie Golf Course	th Services 410	10008	As of 7/5/2017		
		2016	Current	2018	2018
<u>Title of Position</u>	<u>Grade/Unit</u>	<u>Actuals</u>	<u>Authorized</u>	Requested	<u>Recommended</u>
Full-Time Positions					
Director of Golf	NA	1	1	1	1
Superintendent of Golf	NA	1	1	1	1
Assistant Superintendent of Golf	NA	1	1	1	1
Total Full-Time Position	IS	3	3	3	3
Part-time Positions None					
Total Part-Time Position	IS	0	0	0	0
Total Positions		3	3	3	3

#### BROOME COUNTY GOVERNMENT REVENUE AND APPROPRIATION SUMMARY BY DEPARTMENT

#### FUND: 3140 EnJoie Operating DEPT: 41000000 En Joie Golf Course

Account	2016 Actuals	2017 Budget	2017 YTD Actuals As of 08/30/17	2018 Budget Requested	201 Budge Recommende
0000002 Departmental Income					
5000177 RENTALS & FEES	0	2,000	0	2,000	2,00
5000234 DRIVING RANGE FEES	30,223	36,000	28,575	36,000	36,00
5000235 GREENS FEES	432,219	429,000	217,389	437,000	437,00
5000236 ANNUAL MEMBERSHIP	205,003	195,000	221,390	222,000	222,00
5000237 GOLF CART RENTALS	164,143	160,000	101,967	165,000	165,00
5000426 MISCELLANEOUS	4,090	4,000	4,265	4,000	4,00
5000434 MERCHANDISE SALES	52,521	45,000	36,370	54,000	54,00
- D000002 Departmental Income Total	888,199	871,000	609,956	920,000	920,00
0000003 Use of Money					
5000465 TOURNAMENT RENTALS	108,775	111,000	0	121,000	121,00
5000467 RESTAURANT RENTAL	7,675	15,000	7,761	13,000	13,00
0000003 Use of Money Total	116,450	126,000	7,761	134,000	134,00
0000007 Misc Interfund Revenues					
5000534 TRANSFER FROM INSURANCE RESERV	32,218	0	0	0	
5000562 TRANSFER FROM GENERAL FUND	32,975	0	0	0	
0000007 Misc Interfund Revenues Total	65,193	0	0	0	
0000009 Federal Aid					
5000952 ARRA DEBT REIMBURSEMENT	951	950	475	949	94
5000990 FEMA REVENUE	0	0	52,180	0	
0000009 Federal Aid Total	951	950	52,655	949	94
Totals for Dept: 41000000	1,070,793	997,950	670,372	1,054,949	1,054,94
0000010 Personnel Service 6001000 SALARIES FULL-TIME 6001002 SALARIES TEMPORARY	153,235 267,276	163,195 280,000	100,428 173,652	163,195 308,000	163,19 308,00

#### BROOME COUNTY GOVERNMENT REVENUE AND APPROPRIATION SUMMARY BY DEPARTMENT

#### FUND: 3140 EnJoie Operating DEPT: 41000000 En Joie Golf Course

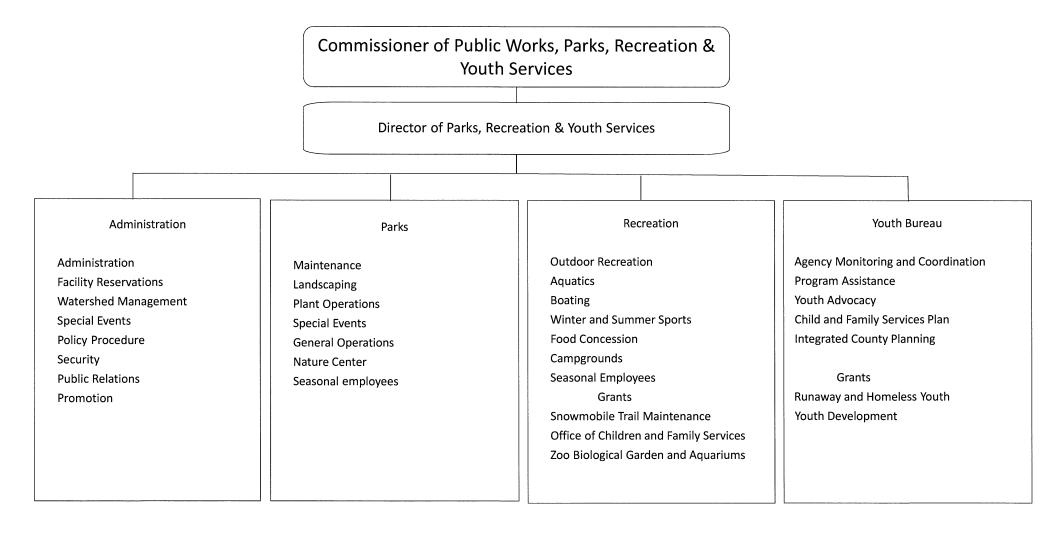
Account	2016 Actuals	2017 Budget	2017 YTD Actuals As of 08/30/17	2018 Budget Requested	2018 Budget Recommended
0000010 Personnel Service Totals	420,511	443,195	274,080	471,195	471,195
0000040 Contractual Expenditures					
6004012 OFFICE SUPPLIES	183	500	233	500	500
6004021 BLDG MAINTENANCE SUPPLIES	4,171	2,500	4,087	4,000	4,000
6004022 FUEL AND HEATING SUPPLIES	7,043	6,200	4,008	6,500	6,500
6004023 BLDG AND GROUNDS SUPPLIES	57,312	68,000	41,423	68,000	68,000
6004040 MOTOR EQUIPMENT SUPPLIES	5,756	11,000	5,192	10,000	10,000
6004046 GAS OIL GREASE AND DIESEL FUEL	11,535	18,000	8,563	18,000	18,000
6004047 TIRES AND TUBES	921	1,000	697	1,000	1,000
6004048 MISC OPERATIONAL SUPPLIES	32,890	15,000	17,865	15,000	15,000
6004053 RECREATIONAL AND ACTIVITY SUPP	31,556	30,000	38,539	34,000	34,000
6004054 SAFETY SUPPLIES	0	500	0	500	500
6004100 POSTAGE AND FREIGHT	0	50	30	50	50
6004101 TELEPHONE	0	50	0	50	50
6004105 DUES AND MEMBERSHIPS	4,914	2,700	3,274	2,700	2,700
6004103 BLDG GROUNDS AND EQUIP REPAIR	2,213	3,000	0	3,000	3,000
6004112 BEDG GROONDS AND LOOT REFINIT	40,151	29,000	9,945	34,000	34,000
6004115 ELECTRIC CURRENT	38,120	42,000	20,836	39,000	39,000
6004117 BUILDING AND GROUNDS EXPENSES	20,411	16,000	5,291	15,000	15,000
6004117 BOILDING AND GROONDS ENTENDED 6004130 MOTOR EQUIP REPAIRS AND MAINT	570	2,000	0	2,000	2,000
6004137 ADVERTISING AND PROMOTION EXPE	7,652	12,000	7,073	12,000	12,000
6004137 ADVERTISING AND FROMOTION EXTE 6004138 OTHER OPERATIONAL EXPENSES	13,455	5,000	1,896	6,000	6,000
6004138 OTHER OPERATIONAL EXPENSES	110,147	110,000	99,587	110,000	110,000
6004190 COUNTE RENTALS-MACHINERT 6004192 SOFTWARE MAINTENANCE	1,400	110,000	1,400	1,400	1,400
6004192 SOFTWARE MAINTENANCE 6004200 PROPERTY LOSS	32,218	0	1,400	1,400	1,400
6004200 PROPERTY LOSS 6004504 OTHER FINANCIAL SERVICES	9,471	9,084	5,711	9,576	9,576
0000040 Contractual Expenditures Totals	432,089	383,584	275,650	392,276	392,276
0000041 Chargeback Expenses					
6004602 INSURANCE PREMIUM CHARGEBACK	15,525	10,092	5,046	29,102	29,102
6004609 DATA PROCESSING CHARGEBACKS	8,725	12,270	6,135	11,899	11,899
6004614 OTHER CHARGEBACK EXPENSES	0	28	0,100	15	15
6004617 DUPLICATING/PRINTING CHARGEBAC	114	65	52	156	156
6004618 OFFICE SUPPLIES CHARGEBACK	23	66	0	28	28
6004619 BUILDING SERVICE CHARGEBACK	0	5,000	0	5,000	5,000
6004619 BULLDING SERVICE CHARGEBACK 6004634 Indirect Costs - Excess of Bud	32,975	0	0	0	0
0000041 Chargeback Expenses Totals	57,362	27,521	11,233	46,200	46,200

#### BROOME COUNTY GOVERNMENT REVENUE AND APPROPRIATION SUMMARY BY DEPARTMENT

#### FUND: 3140 EnJoie Operating DEPT: 41000000 En Joie Golf Course

Account	2016 Actuals	2017 Budget	2017 YTD Actuals As of 08/30/17	2018 Budget Requested	2018 Budget Recommended
0000060 Principal on Indebtedness					
6006000 PRINCIPAL ON SERIAL BONDS	6,935	7,288	7,288	7,663	7,663
0000060 Principal on Indebtedness Totals	6,935	7,288	7,288	7,663	7,663
0000070 Interest on Indebtedness					
6007000 INTEREST ON SERIAL BONDS	4,541	4,186	2,184	3,812	3,812
0000070 Interest on Indebtedness Totals	4,541	4,186	2,184	3,812	3,812
0000080 Employee Benefits					
6008001 STATE RETIREMENT	24,452	22,327	13,518	22,625	22,62
6008002 SOCIAL SECURITY	31,513	33,904	20,466	34,000	34,00
6008004 WORKERS COMPENSATION	2,038	2,293	1,147	2,375	2,37
6008006 LIFE INSURANCE	11	0	10	15	1
6008007 HEALTH INSURANCE	33,626	34,960	21,850	34,833	34,83
6008011 UNEMPLOYMENT INSURANCE	35,671	30,000	30,367	36,000	36,00
0000080 Employee Benefits Totals	127,311	123,484	87,358	129,848	129,84
Totals for Dept: 41000000	1,048,749	989,258	657,793	1,050,994	1,050,994
al for Dept: 41000000	22,044	8,692	12,579	3,955	3,95

# Parks, Recreation & Youth Services



# PARKS, RECREATION & YOUTH SERVICES Administration

# **Mission Statement**

The Administrative Division of the Parks and Recreation Department provides support services for the entire department and interfaces with the County Executive, Legislature, Law Department, State, Federal agencies and the community.

# **Description**

Article XI provides for a Department of Parks and Recreation. It is a regionally based parks and recreation system serving a population of roughly 195,000 people. This park system consists of: Nathaniel Cole (317 acres) on County Route 63 in the Town of Colesville; Dorchester (1142 acres) in the Town of Triangle; Greenwood (415 acres) on County Route 320 in the Town of Nanticoke; Grippen and Roundtop (46 acres) in the Village of Endicott; Hawkins Pond (307 acres) in the Town of Windsor; and Otsiningo (150 acres) in the Town of Dickinson. This system also includes three beaches, a campground, cross-country skiing, swimming, boating, a BMX track and many other leisure activities. Annually, approximately two million people use this system.

The department is also responsible for Aqua-Terra (466 undeveloped acres) in the Town of Binghamton, the BAGSAI Complex (softball fields) and the Community Garden Plots both in the Town of Dickinson.

The Administrative Division is also responsible for the Broome County Youth Bureau including interaction with numerous community based groups, agencies, municipalities and individuals. The Division works with the Youth Bureau Advisory Board and its various committees to support the youth of Broome County.

# 2018 Objectives

- > Provide quality facilities to the residents of Broome County.
- Maintain adequate level of service to the residents of Broome County.
- Increase funding through application of grants.
- Develop community partnerships through outreach to provide quality programming to Broome County.
- Develop streamlined processes to create more efficiency in the department.
- > Develop new revenue streams to offset County support.
- Utilize Adopt-a-Park Volunteers to assist in Parks.
- > Develop a master plan for future vision and efficiencies.
- Administer the following grants
  - NYS Snowmobile Trail Maintenance
  - NYS Zoo, Botanical Gardens and Aquariums

- Maintain present level of service.
- > Implement Online Reservation system process.
- Increase community park use through updated fees.

# PARKS, RECREATION & YOUTH SERVICES Youth Bureau

# **Mission Statement**

The Broome County Youth Bureau's mission is to promote and encourage the development of a comprehensive system of services to youth and their families through planning, funding, coordination, evaluation and advocacy.

# **Description**

The Broome County Youth Bureau was established by a resolution adopted by the Broome County Legislature on July 6, 1971. The Youth Bureau is responsible for distributing Office of Children & Family Services funds to local agencies that provide services for youth in accordance with the Broome County Child & Family Services Plan. Local agencies apply to the County (Youth Bureau) for funds. Applications are evaluated by the Youth Bureau Advisory Board and approved by the County Legislature and County Executive. The Youth Bureau then applies to the NYS Office of Children and Family Services and/or other sources for program funding and enters into contracts with the agencies. The Youth Bureau also leads the efforts in planning for services for youth throughout Broome County.

# 2018 Objectives

- Conduct a comprehensive needs assessment for youth.
- Work with the Department of Social Services to strengthen the continuum of services and activities for children, youth and families identified in our Child and Family Services Plan.

- Lead the effort to define goals, gather data and develop a comprehensive continuum for runaway and homeless youth, including the implementation of a program for runaway/homeless youth under age 21.
- Monitor and evaluate all residential services provided for runaway and homeless youth under age of 21.
- Educate the community regarding youth issues, needs and problems and advocate for the adoption of strong legislation to better serve our youth.
- Act as lead entity in planning efforts for youth in Broome County including the assessment of local youth needs and the development of strategies to address those needs.
- Reevaluate the funding priorities to better match the needs of the youth of Broome County.
- Work with various committees through-out the county to address pressing issues facing youth ie: teen pregnancy, child abuse, and suicide and drug abuse.
- Provide assistance to youth serving agencies through training, expert advice and coordination.
- Increase efficiencies using park staff and procedures

- Maintain Youth Services Program costs to state aid support level without any funding cost to Broome County.
- Increase support to programs using advisory board and interns are mentors

Public Works, Parks, Recreation & Youth Services Administration	43010008		As of 7/5/2017		
<u>Title of Position</u>	<u>Grade/Unit</u>	2016 <u>Actuals</u>	Current <u>Authorized</u>	2018 <u>Requested</u>	2018 <u>Recommended</u>
Full-Time Positions					
Director of Parks, Recreation & Youth Services	B Admin	1	1	1	1
Secretary	13 CSEA	1	1	1	1
Total Full-Time Position	ns —	2	2	2	2
Part-Time Positions None					
Total Part-Time Position		0	0	0	0
Total Positions		2	2	2	2

#### BROOME COUNTY GOVERNMENT REVENUE AND APPROPRIATION SUMMARY BY DEPARTMENT AND DIVISION

#### FUND: 1010 General Operating DEPT: 43000000 Parks and Recreation DIV: 01 Parks & Rec-Admin

Account	2016 Actuals	2017 Budget	2017 YTD Actuals As of 08/30/17	2018 Budget Requested	2018 Budget Recommended
43000000 Parks and Recreation					
0000002 Departmental Income					
5000165 MISCELLANEOUS	8,342	11,000	300	11,000	11,000
5000196 GROUND RENTALS	16,433	15,500	4,000	15,500	15,500
0000002 Departmental Income Totals	24,775	26,500	4,300	26,500	26,500
0000003 Use of Money					
5000451 INTEREST AND EARNINGS	14	0	8	0	0
0000003 Use of Money Totals	14	0	8	0	0
0000006 Sale of Prop and Comp for Loss					
5000518 SALE OF EQUIPMENT	6,524	8,000	0	0	0
0000006 Sale of Prop and Comp for Loss Tot	<b>als</b> 6,524	8,000	0	0	0
0000007 Misc Interfund Revenues					
5000534 TRANSFER FROM INSURANCE RESERV	529	0	352	0	0
5000545 CREDIT CARD REBATES	7	0	5	0	0
5000546 Trust Account Inflows	82,903	0	0	0	0
0000007 Misc Interfund Revenues Totals	83,439	0	357	0	0
0000008 State Aid					
5000873 YOUTH BUREAU	30,000	30,000	0	33,907	33,907
5000875 YOUTH SERVICE PROGRAMS	-20,545	206,755	168,879	223,000	223,000
0000008 State Aid Totals	9,455	236,755	168,879	256,907	256,907
Rev Total for Div: 4301	124,207	271,255	173,544	283,407	283,407
0000010 Personnel Service					
6001000 SALARIES FULL-TIME	127,147	112,778	67,918	113,116	113,116

#### BROOME COUNTY GOVERNMENT REVENUE AND APPROPRIATION SUMMARY BY DEPARTMENT AND DIVISION

### FUND: 1010 General Operating

#### DEPT: 43000000 Parks and Recreation

DIV: 01 Parks & Rec-Admin

Account	2016 Actuals	2017 Budget	2017 YTD Actuals As of 08/30/17	2018 Budget Requested	2018 Budget Recommended
0000010 Personnel Service Totals	127,147	112,778	67,918	113,116	113,116
0000040 Contractual Expenditures					
6004010 BOOKS AND SUBSCRIPTIONS	0	400	0	400	400
6004012 OFFICE SUPPLIES	1,243	2,064	241	2,064	1,500
6004021 BLDG MAINTENANCE SUPPLIES	188	312	0	0	_, 0
6004030 FOOD AND BEVERAGES	0	25	0	25	25
6004048 MISC OPERATIONAL SUPPLIES	0	50	1	50	50
6004100 POSTAGE AND FREIGHT	0	25	0	25	25
6004105 DUES AND MEMBERSHIPS	602	602	0	602	602
6004106 GENERAL OFFICE EXPENSES	267	500	267	500	500
6004137 ADVERTISING AND PROMOTION EXPE	200	250	200	500	500
6004139 Trust Account Outflows	56,978	0	0	0	0
6004141 YOUTH SERVICE PROGRAMS	303,379	202,848	-7,184	191,982	191,982
6004147 OTHER PROGRAM EXPENSE	3,850	4,000	15,900	4,000	4,000
6004161 TRAVEL HOTEL AND MEALS	. 0	250	5	250	250
6004162 EDUCATION AND TRAINING	0	50	0	50	50
6004165 ADVISORY BD/TRUSTEES EXPENSES	90	150	0	150	150
6004200 PROPERTY LOSS	125	0	352	0	0
6004203 INSURANCE CLAIMS	404	0	0	0	0
0000040 Contractual Expenditures Totals	367,326	211,526	9,782	200,598	200,034
0000041 Chargeback Expenses					
6004602 INSURANCE PREMIUM CHARGEBACK	20,092	15,981	7,991	15,365	15,365
6004610 PERSONNEL SERVICES CHARGEBACKS	0	3,907	0	3,907	3,907
0000041 Chargeback Expenses Totals	20,092	19,888	7,991	19,272	19,272
0000080 Employee Benefits					
6008001 STATE RETIREMENT	18,202	17,975	8,681	15,554	15,554
6008002 SOCIAL SECURITY	8,951	8,628	5,063	8,653	8,653
6008004 WORKERS COMPENSATION	70,559	63,189	31,595	49,963	49,963
6008006 LIFE INSURANCE	30	30	20	30	30
6008007 HEALTH INSURANCE	31,688	32,923	6,269	11,651	11,651
6008009 RETIREE HEALTH INSURANCE	83,331	87,741	47,556	92,472	92,472
6008010 DISABILITY INSURANCE	79	87	54	, 88	, 88
0000010 DISVDITILI INSOLVNCE					
6008011 UNEMPLOYMENT INSURANCE	0	0	9,460	0	0

#### BROOME COUNTY GOVERNMENT REVENUE AND APPROPRIATION SUMMARY BY DEPARTMENT AND DIVISION

#### FUND: 1010 General Operating DEPT: 43000000 Parks and Recreation DIV: 01 Parks & Rec-Admin

2017 2018 2018 2016 2017 YTD Actuals Budget Budget Actuals As of 08/30/17 Recommended Budget Requested Account 216,132 210,573 108,698 178,411 178,411 0000080 Employee Benefits Totals 730,697 554,765 194,389 511,397 510,833 Exp Total for Div: 4301 Total for Div: 43000000 -606,490 -283,510 -20,845 -227,990 -227,426

# PARKS, RECREATION & YOUTH SERVICES Recreation

## **Mission Statement**

To provide a safe and varied recreational experience that is family oriented yet can meet the needs of youth, senior citizens, and the disabled on a regional basis.

# **Description**

Article XI provides for a Department of Parks and Recreation. It is a regionally based parks and recreation system serving a population of roughly 185,000 people. This park system consists of: Nathaniel Cole (317 acres) on County Route 63 in the Town of Colesville; Dorchester (1142 acres) in the Town of Triangle; Greenwood (415 acres) on County Route 320 in the Town of Nanticoke; Grippen and Roundtop (46 acres) in the Village of Endicott; Hawkins Pond (307 acres) in the Town of Windsor; and Otsiningo (150 acres) in the Town of Dickinson. This system also includes three beaches, a campground, cross-country skiing, swimming, boating, a BMX track and many other leisure activities. Annually, approximately two million people use this system.

The department is also responsible for Aqua-Terra (466 undeveloped acres) in the Town of Binghamton, the BAGSAI Complex (softball fields) and the Community Garden Plots both in the Town of Dickinson, and the property surrounding the Nature Center at Finch Hollow.

## 2018 Objectives

- Increase use of Social Media to promote Parks.
- > Work with YMCA on aquatics programming and staffing.

- Conduct the following special events
  - Crappie Derby
  - Relay for Life and other fundraising walks and runs
  - Broome Bands Together Concert Series
  - Spiedie Fest and Balloon Rally
  - Broome County Parks Triathlon
  - Movies in the Parks
- Develop partnerships in the community with groups such as: Whitney Point Youth Association, CYO, Harpursville Youth, YMCA, Town of Chenango Parks Department, Otsiningo Farmers Market and Grippen Park BMX.
- Provide access to soccer, volleyball, bocce and softball fields.
- Look to provide education for staff for training within the department to develop added efficiencies.
- Search for new partnerships for additional special events throughout the community
- Develop new marketing avenues and leisure entertainment activities for families.
- Utilize Adopt-a-Park Volunteers to assist in Parks.

- > Allocate staff for maintenance of the Arena and Forum.
- Develop innovative lifeguard schedule to save costs and relieve labor from boat tenders and attendants.
- > Increase 2018 levels of advertising for department.

Public Works, Parks, Recreation & Youth Services 4 Recreation	Public Works, Parks, Recreation & Youth Services 43020008 Recreation		As of 7/5/2017		
<u>Title of Position</u>	<u>Grade/Unit</u>	2016 <u>Actuals</u>	Current <u>Authorized</u>	2018 <u>Requested</u>	2018 <u>Recommended</u>
Full-Time Positions					
Recreation & Youth Services Coordinator	15 BAPA	1	1	1	1
Assistant Recreation Facility Manager	16 CSEA	0	0	1	0
Total Full-Time Positions	_	1	1	2	1
Part-Time Positions					
Total Part-Time Positions	-	0	0	0	0
Total Positions	_	1	1	2	1

#### BROOME COUNTY GOVERNMENT REVENUE AND APPROPRIATION SUMMARY BY DEPARTMENT AND DIVISION

.

#### FUND: 1010 General Operating DEPT: 43000000 Parks and Recreation

DIV: 02 Parks & Rec-Recreation

Account	2016 Actuals	2017 Budget	2017 YTD Actuals As of 08/30/17	2018 Budget Requested	2018 Budget Recommended
0000002 Departmental Income					
5000165 MISCELLANEOUS	45,020	4,000	35,103	4,000	4,000
5000168 FOOD CONCESSION	33,425	42,000	22,855	42,000	42,000
5000169 BOAT CONCESSION	50,887	45,000	34,563	45,000	45,000
5000170 CAMPING	35,774	40,000	24,239	41,000	41,000
5000171 SHELTER RENTAL	48,455	45,000	42,965	50,000	50,000
5000172 SKI CONCESSION	0	9,000	2,530	3,000	3,000
5000196 GROUND RENTALS	6,293	2,000	3,020	5,000	5,000
5000202 SWIMMING LESSONS	28	50	0	0	0
5000207 UNIFORM SALES	20	50	115	50	50
0000002 Departmental Income Totals	219,902	187,100	165,390	190,050	190,050
0000008 State Aid					
5000835 STATE AID	0	35,000	0	35,000	35,000
0000008 State Aid Totals	0	35,000	0	35,000	35,000
7 Total for Div: 4302	219,902	222,100	165,390	225,050	225,050
0000010 Personnel Service					
6001000 SALARIES FULL-TIME	55,884	54,884	32,856	96,332	55,948
6001002 SALARIES TEMPORARY	191,302	242,000	171,197	169,652	169,652
6001003 SALARIES OVERTIME	12,790	4,000	8,946	10,000	10,000
6001006 OUT OF TITLE PAY	11	0	0	0	(
6001009 OTHER PERSONNEL SERVICES	1,000	1,000	1,050	1,000	1,000
0000010 Personnel Service Totals	260,987	301,884	214,049	276,984	236,600
anality and the start and the start					
0000040 Contractual Expenditures	0	845	0	0	C
6004021 BLDG MAINTENANCE SUPPLIES 6004022 FUEL AND HEATING SUPPLIES	0	9,854	0	0	(
6004022 FUEL AND HEATING SUPPLIES 6004023 BLDG AND GROUNDS SUPPLIES	0	1,970	0	0	
6004023 BLDG AND GROUNDS SUPPLIES 6004030 FOOD AND BEVERAGES	16,696	17,048	12,700	17,048	17,04
	10,090	2,128	12,700	17,048	17,04
6004040 MOTOR EQUIPMENT SUPPLIES 6004046 GAS OIL GREASE AND DIESEL FUEL	0	2,128	0	0	(
0004040 GAS OIL GREASE AND DIESEL FUEL	0	2,004	0	0	

#### BROOME COUNTY GOVERNMENT REVENUE AND APPROPRIATION SUMMARY BY DEPARTMENT AND DIVISION

#### FUND: 1010 General Operating DEPT: 43000000 Parks and Recreation

DIV: 02 Parks & Rec-Recreation

Account	2016 Actuals	2017 Budget	2017 YTD Actuals As of 08/30/17	2018 Budget Requested	2018 Budget Recommended
6004047 TIRES AND TUBES	0	888	0	0	0
6004048 MISC OPERATIONAL SUPPLIES	3,027	5,556	889	5,556	5,556
6004053 RECREATIONAL AND ACTIVITY SUPP	1,148	4,375	1,203	12,000	7,000
6004126 RECREATIONAL AND ACTIVITY EXPE	0	500	100	500	500
0000040 Contractual Expenditures Totals	20,871	45,168	14,892	35,104	30,104
0000041 Chargeback Expenses					
6004614 OTHER CHARGEBACK EXPENSES	0	35,000	35,000	35,000	35,000
0000041 Chargeback Expenses Totals	0	35,000	35,000	35,000	35,000
0000080 Employee Benefits					
6008001 STATE RETIREMENT	14,612	9,723	8,157	14,411	10,082
6008002 SOCIAL SECURITY	19,514	21,123	16,075	20,347	17,258
6008006 LIFE INSURANCE	15	15	10	30	15
6008007 HEALTH INSURANCE	17,147	16,461	10,288	25,958	16,402
6008009 RETIREE HEALTH INSURANCE	0	0	0	17,386	17,386
0000080 Employee Benefits Totals	51,288	47,322	34,530	78,132	61,143
Total for Div: 4302	333,146	429,374	298,471	425,220	362,847
al for Div: 43000000	-113,244	-207,274	-133,081	-200,170	-137,797

# PARKS, RECREATION & YOUTH SERVICES Parks

# **Mission Statement**

To provide the skilled support services that maintain the various buildings and grounds in the Parks & Recreation Department using the most efficient and cost-effective methods available while providing for the safety and health of the patron.

# **Description**

Article XI provides for a Department of Parks and Recreation. It is a regionally based parks and recreation system serving a population of roughly 185,000 people. This park system consists of: Nathaniel Cole (317 acres) on County Route 63 in the Town of Colesville; Dorchester (1142 acres) in the Town of Triangle; Greenwood (415 acres) on County Route 320 in the Town of Nanticoke; Grippen and Roundtop (46 acres) in the Village of Endicott; Hawkins Pond (307 acres) in the Town of Windsor; and Otsiningo (150 acres) in the Town of Dickinson. This system also includes three beaches, a campground, cross-country skiing, swimming, boating, a BMX track and many other leisure activities. Annually, approximately two million people use this system.

The department is also responsible for Aqua-Terra (466 undeveloped acres) in the Town of Binghamton, the BAGSAI Complex (softball fields) and the Community Garden Plots both in the Town of Dickinson.

# 2018 Objectives

Raise the visibility of the department through: promotional literature, public service announcements, participation by department personnel in public forums relevant to our mission, outreach to, and cooperation with, current and potential parks user groups, and whatever other cost-effective means are at our disposal.

- Facilitate maintenance of facilities through regular park inspections and consultation with Risk Manager
- > Maintain roadway improvement program
- > Develop and implementation of capital projects
- Enhance efficiency and promote cost-savings by forming partnerships with recreation groups, local municipalities and other County departments
- Maintain a comprehensive schedule of special events, ranging from established events such as the Spiedie Fest and Balloon Rally and the Broome County Parks Triathlon.
- > Utilize Adopt-a-Park Volunteers to assist in Parks.

- Purchase necessary equipment
- > Allocate resources for maintenance of the Arena and the Forum
- Capital improvement request for parks construction projects, surface rehabilitation, equipment replacement, repairs and renovations
- Increase in seasonal worker costs due to increase in New York State minimum wage
- > Develop efficiency change in seasonal tasks and labor

Public Works, Parks, Recreation & Youth Services 4 Parks	3030008		As of 7/5/2017		
		2016	Current	2018	2018
Title of Position	Grade/Unit	<u>Actuals</u>	Authorized	<b>Requested</b>	Recommended
Full-Time Positions					
Assistant Recreation Facility Manager	16 CSEA	1	1	1	1
Park Manager	AFSCME	2	2	2	2
Assistant Park Manager	AFSCME	3	3	3	3
Park Equipment Maintenance Mechanic	AFSCME	1	1	1	1
Park Technician	AFSCME	5	5	5	5
Senior Park Technician	AFSCME	3	3	3	3
Total Full-Time Positions		15	15	15	15
Part-Time Positions					
None					
Total Part-Time Positions		0	0	0	0
Total Positions		15	15	15	15

#### BROOME COUNTY GOVERNMENT REVENUE AND APPROPRIATION SUMMARY BY DEPARTMENT AND DIVISION

#### FUND: 1010 General Operating DEPT: 43000000 Parks and Recreation

DIV: 03 Parks & Rec-Parks

Account	2016 Actuals	2017 Budget	2017 YTD Actuals As of 08/30/17	2018 Budget Requested	2018 Budget Recommended
0000010 Personnel Service					
6001000 SALARIES FULL-TIME	743,663	744,365	445,968	752,523	752 <b>,</b> 523
6001002 SALARIES TEMPORARY	75 <b>,</b> 374	92,276	67,116	90,000	90,000
6001003 SALARIES OVERTIME	25,698	13,000	23,878	19,161	19,161
6001004 SALARIES SHIFT DIFFERENTIAL	1,988	2,000	1,158	2,184	2,184
6001009 OTHER PERSONNEL SERVICES	5,970	7,000	3,325	7,000	7,000
- 0000010 Personnel Service Totals	852,693	858,641	541,445	870,868	870,868
0000040 Contractual Expenditures					
6004021 BLDG MAINTENANCE SUPPLIES	21,456	30,000	9,811	33,245	33,245
6004022 FUEL AND HEATING SUPPLIES	11,194	22,000	2,870	26,174	26,174
6004023 BLDG AND GROUNDS SUPPLIES	26,802	32,000	22,297	26,607	26,607
6004040 MOTOR EQUIPMENT SUPPLIES	18,204	30,000	9,203	23,128	23,128
6004046 GAS OIL GREASE AND DIESEL FUEL	10,068	20,000	7,374	17,864	17,864
6004047 TIRES AND TUBES	2,899	8,000	2,975	8,888	8,888
6004048 MISC OPERATIONAL SUPPLIES	4,421	5,000	1,864	5,100	5,100
6004053 RECREATIONAL AND ACTIVITY SUPP	296	1,000	8	3,018	3,018
6004106 GENERAL OFFICE EXPENSES	0	100	0	100	100
6004112 BLDG GROUNDS AND EQUIP REPAIR	0	850	0	500	500
6004113 WATER AND SEWAGE CHARGES	5,987	8,500	5,067	8,500	8,500
6004115 ELECTRIC CURRENT	31,534	30,000	16,491	30,000	30,000
6004117 BUILDING AND GROUNDS EXPENSES	21,929	23,000	13,878	17,500	17,500
6004130 MOTOR EQUIP REPAIRS AND MAINT	0	1,000	0	1,000	1,000
6004133 UNIFORM AND CLOTHING ALLOWANCE	3,994	3,400	2,062	4,040	4,040
6004138 OTHER OPERATIONAL EXPENSES	2,577	1,500	369	2,500	2,500
6004162 EDUCATION AND TRAINING	350	3,500	0	752	752
0000040 Contractual Expenditures Totals	161,711	219,850	94,269	208,916	208,916
0000041 Chargeback Expenses					
6004614 OTHER CHARGEBACK EXPENSES	7,238	7,000	5,425	7,300	7,300
6004615 GASOLINE CHARGEBACK	11,295	19,350	5,722	18,900	18,900
6004616 FLEET SERVICE CHARGEBACK	0	0	0	2,250	2,250
0000041 Chargeback Expenses Totals	18,533	26,350	11,147	28,450	28,450

0000080 Employee Benefits

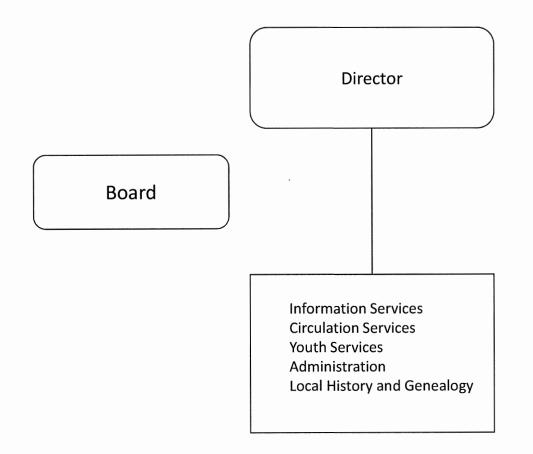
#### BROOME COUNTY GOVERNMENT REVENUE AND APPROPRIATION SUMMARY BY DEPARTMENT AND DIVISION

#### FUND: 1010 General Operating DEPT: 43000000 Parks and Recreation

#### DIV: 03 Parks & Rec-Parks

Account	2016 Actuals	2017 Budget	2017 YTD Actuals As of 08/30/17	2018 Budget Requested	2018 Budget Recommended
6008001 STATE RETIREMENT	141,676 61,036	133,067 65,629	78,641 38,885	125,941 62,406	125,941 62,406
6008002 SOCIAL SECURITY 6008006 LIFE INSURANCE	225	225	146	225	225
6008007 HEALTH INSURANCE	190,905	192,070	110,723	167,510	167,510
6008009 RETIREE HEALTH INSURANCE	218,690	215,434	109,629	243,818	243,818
6008010 DISABILITY INSURANCE	80	87	54	88	88
0000080 Employee Benefits Totals	612,612	606,512	338,078	599,988	599,988
p Total for Div: 4303	1,645,549	1,711,353	984,939	1,708,222	1,708,222
tal for Div: 43000000	-1,645,549	-1,711,353	-984,939	-1,708,222	-1,708,222
tal for Dept: 43000000	-2,365,283	-2,202,137	-1,138,865	-2,136,382	-2,073,445

# Library



# **County Library**

## **Mission Statement**

To provide materials and services to ensure community residents meet their personal, educational, professional and recreational information needs.

# **Description**

The Library provides information for economic development within the community. Materials in various formats are provided to assist individuals and businesses in effectively responding to the changing marketplace. Special attention is devoted to currency of small business materials.

The Library serves as the gateway to reading and early literacy for children and young adults. Consideration is given to stimulating interest and appreciation of reading through programming and collection development.

The Library is the source of free recreational reading and life long learning for community residents. Emphasis is placed on providing a broad range of current fiction, non-fiction, and informational support in a variety of formats for all ages and reading levels. Programming classes and collection development tools are employed to meet the needs of this diverse community.

The Library houses a unique group of local history and genealogy materials, joining collections of the Library, Broome County Historical Society, Broome County Historian and City of Binghamton Historian. This allows researchers access to a wide range of materials on the history of the local Broome County area and family histories. The Library is comprised of two defined service areas. As part of county government, the Library serves the citizens residing within the political jurisdiction of Broome County. According to the 2010 federal census, this encompasses a geographical area of 707 square miles and a population of 200,600 from ages newborn to over 100. In addition, since Broome County also serves as the Central Library for the Four County Library System, its service area effectively includes the residents of Chenango, Delaware and Otsego Counties, an additional 3,343 square miles and 161,132 residents.

To meet the needs of this diverse patron base, the Library features the following service areas.

## **Information Services**

- Broad based one-on-one or group research assistance
- Accommodation of all ages and reading levels
- Extensive research collection
- Electronic online resources
- Business files/research tools
- Approachable and knowledgeable staff
- Clear signage
- Adequate phone lines
- Accessible shelving
- Adequate casual seating
- Adequate bandwidth and Wi-Fi capability
- Classes and workshops for adults covering a variety of interests, including basic computer classes

# **Youth Services**

- Variety of materials and formats
- Multiple copies of popular titles
- Youth-friendly staff
- Easy accessibility
- Ample and inviting space
- Variety of early literacy classes and programs for ages 0-14
- Summer reading series to enhance school instruction throughout the year

# Popular Materials

- > Current and popular materials in a variety of formats
- Sufficient multiple copies to meet demand
- > Monthly Community Book Club featuring library materials
- Reader's advisory service
- Browsing encouraged
- Attractive monthly displays of materials

# Local History and Genealogy Center

- Cooperative materials collection
- Extensive primary source documents, photographic, digital and archival materials
- Regional focus for genealogical and migration materials
- > Educational programs for local groups and schools
- Periodical collection dealing with genealogy and history
- Digitization projects for rare and archival materials
- Indexing and abstracting of original materials for database
- Microfilm copies of newspapers and census documents

# 2018 Objectives

- Provide valuable research assistance, encourage reading in the community, materials searching support and youth literacy services to Broome County and the Four County Region.
- Provide quality services to the 41 libraries in the Four County Library System as well as the Central Library.
- Educate the public in the variety of electronic resources available in the Library.
- > Update Library collection for currency and relevancy.
- Maximize use of the Ahearn Business Resource Center.
- Collaborate with SUNY Broome on holding classes in the library.
- Automate the local history index to an online database and add to Library database and website.
- Create the platform for a digitization project for the 170,000obituary file collection.
- Provide workshops and educational programs for school service groups, and summer reading programs for children.

- Staffing levels remain at 2017 levels.
- Continued resource sharing with the 41 libraries in the Four County Library System.
- > Expansion of electronic resource materials.
- Maintained costs at 2017 levels.

County Library 40000008			As of 7/5/2017		
		2016	Current	2018	2018
Title of Position	<u>Grade/Unit</u>	<u>Actuals</u>	<u>Authorized</u>	<u>Requested</u>	<u>Recommended</u>
Full-Time Positions					
Library Director III	F Admin	1	1	1	1
Librarian III	20 CSEA	1	1	1	1
Librarian II	18 CSEA	2	2	2	2
Librarian I	16 CSEA	2	2	2	2
Library Assistant	13 CSEA	1	1	1	1
Principal Library Clerk	12 CSEA	1	1	1	1
Senior Library Clerk	8 CSEA	2	2	2	2
Library Clerk	6 CSEA	3	3	3	3
Page	5 CSEA	1	1	1	1
Total Full-Time Position	s –	14	14	14	14
Part-Time Positions					
Senior Account Clerk	9 CSEA	1	0	0	0
Custodial Worker	6 CSEA	3	3	3	3
Library Clerk	6 CSEA	5	5	5	5
County Historian	NA	1	1	1	1
Deputy County Historian*	NA	1	1	1	1
Total Part-Time Position	s —	11	10	10	10
Total Positions		25	24	24	24

\*One position unfunded since 2015

#### BROOME COUNTY GOVERNMENT REVENUE AND APPROPRIATION SUMMARY BY DEPARTMENT

#### FUND: 3150 Library Operating DEPT: 40000000 County Library

Account	2016 Actuals	2017 Budget	2017 YTD Actuals As of 08/30/17	2018 Budget Requested	2018 Budget Recommended
0000002 Departmental Income					
5000100 LIBRARY COPY FEES	8,224	8,000	6,001	8,000	8,000
5000102 COMMISSIONER OF FINANCE	159	. 0	0	0	0
5000177 RENTALS & FEES	13,948	10,000	7,473	10,000	12,000
5000189 OTHER LOCAL GOVERNMENTS	698,320	705,303	528,978	717,998	717,998
5000312 RENTAL CHARGEBACKS	15,000	15,000	0	15,000	15,000
5000426 MISCELLANEOUS	35,311	41,000	23,340	40,000	40,000
0000002 Departmental Income Total	770,962	779,303	565,792	790,998	792,998
000003 Use of Money					
5000451 INTEREST AND EARNINGS	458	200	304	700	700
5000470 VENDING MACHINE	389	500	265	500	500
5000471 COMMISSIONS	1,070	500	669	500	500
0000003 Use of Money Total	1,917	1,200	1,238	1,700	1,700
0000007 Misc Interfund Revenues 5000531 GIFTS AND DONATIONS	1 400	500	454	500	500
5000531 GIFIS AND DONATIONS 5000545 CREDIT CARD REBATES	1,483 113	500	454 59	500	500
5000545 CREDIT CARD REBAILS 5000546 Trust Account Inflows	7,875	0	0	0	0
5000548 THUSE ACCOUNT THITOWS 5000562 TRANSFER FROM GENERAL FUND	1,032,041	1,153,561	1,153,561	1,124,397	1,102,397
0000007 Misc Interfund Revenues Total	1,041,512	1,154,061	1,154,074	1,124,897	1,102,897
0000008 State Aid					
5000808 OTHER STATE AID	86,641	40,000	55,604	40,000	40,000
0000008 State Aid Total	86,641	40,000	55,604	40,000	40,000
0000009 Federal Aid					
5000952 ARRA DEBT REIMBURSEMENT	654	654	327	653	653
0000009 Federal Aid Total	654	654	327	653	653
Totals for Dept: 40000000	1,901,686	1,975,218	1,777,035	1,958,248	1,938,248

#### BROOME COUNTY GOVERNMENT REVENUE AND APPROPRIATION SUMMARY BY DEPARTMENT

### FUND: 3150 Library Operating DEPT: 40000000 County Library

Account			2017 YTD Actuals As of 08/30/17	2018 Budget Requested	2018 Budget Recommended	
0000010 Personnel Service						
6001000 SALARIES FULL-TIME	600,963	611,382	368,788	623,937	623,93	
6001001 SALARIES PART-TIME	58,800	59,633	35,318	67,346	67,34	
	659,763	671,015	404,106	691,283	691,28	
0000040 Contractual Expenditures						
6004010 BOOKS AND SUBSCRIPTIONS	0	0	4,551	0		
6004012 OFFICE SUPPLIES	5,756	12,500	7,178	12,500	10,00	
6004021 BLDG MAINTENANCE SUPPLIES	182	1,800	0	1,800	8	
6004022 FUEL AND HEATING SUPPLIES 6004023 BLDG AND GROUNDS SUPPLIES	24,922 1,929	16,000 7,416	14,985	25,000	25,0	
6004023 BLDG AND GROUNDS SUPPLIES 6004048 MISC OPERATIONAL SUPPLIES	1,929	7,418	2,984 1,508	7,000	4,0	
6004055 COMPUTER SOFTWARE AND SUPPLIES	57,172	59,000	54,908	60,641	60,6	
6004056 COMPUTER EOUIPMENT (NON CAPITAL	5,131	0	330	3,000	1,5	
6004070 BOOKS ADULT SERVICES	82,666	66,094	20,857	65,274	65,2	
6004071 JUVENILE BOOKS	19,692	56,569	19,849	47,263	47,2	
6004073 SUBSCRIPTIONS	598	5,000	1,328	6,500	5,0	
6004074 AUDIOVISUAL MATERIALS	19,632	34,000	14,277	30,000	25,0	
6004075 ELECTRONIC ACCESS MATERIALS	15,741	25,040	10,920	15,040	15,0	
6004100 POSTAGE AND FREIGHT	183	500	47	300	3	
6004105 DUES AND MEMBERSHIPS	1,221	1,268	765	1,268	1,2	
6004106 GENERAL OFFICE EXPENSES	5,290	5,535	5,290	5,235	5,2	
6004112 BLDG GROUNDS AND EQUIP REPAIR	937	2,000	235	2,000	1,5	
6004113 WATER AND SEWAGE CHARGES 6004115 ELECTRIC CURRENT	2,474 58,846	2,500 50,750	1,737 30,016	2,600 60,000	2,6 59,0	
6004115 ELECTRIC CORRENT 6004117 BUILDING AND GROUNDS EXPENSES	24,018	28,500	10,691	28,750	24,7	
6004117 BUILDING AND GROUNDS EXTENSES 6004137 ADVERTISING AND PROMOTION EXPE	75	28,500	10,051	28,750	21,1.	
6004162 EDUCATION AND TRAINING	10	0	0	0		
6004165 ADVISORY BD/TRUSTEES EXPENSES	225	0	0	0		
6004196 COPYING MACHINE RENTALS	2,760	3,646	2,403	3,646	3,64	
6004504 OTHER FINANCIAL SERVICES	63	58	30	52	!	
6004573 OTHER FEES FOR SERVICES	10,520	10,770	5,060	10,770	10,7	
	340,043	388,946	209,949	388,639	368,63	

0000041 Chargeback Expenses

#### BROOME COUNTY GOVERNMENT REVENUE AND APPROPRIATION SUMMARY BY DEPARTMENT

\_

### FUND: 3150 Library Operating DEPT: 40000000 County Library

Account	2016 Actuals		2017 YTD Actuals As of 08/30/17	2018 Budget Requested	2018 Budget Recommended	
					6,17	
6004602 INSURANCE PREMIUM CHARGEBACK	6,165	6,240	3,120	6,178		
6004604 DPW SECURITY CHARGEBACKS	101,000	100,541	50,271	101,109	101,109	
6004606 TELEPHONE BILLING ACCOUNT	6,132	4,508	4,173	4,553	4,553	
6004609 DATA PROCESSING CHARGEBACKS	76,685	114,698	57,349	103,993	103,993	
6004614 OTHER CHARGEBACK EXPENSES	46	55	0	37	31	
6004617 DUPLICATING/PRINTING CHARGEBAC	404	2,194	354	432	432	
6004618 OFFICE SUPPLIES CHARGEBACK	1,979	3,435	1,106	2,434	2,434	
6004619 BUILDING SERVICE CHARGEBACK	9,870	30,620	12,618	36,637	36,637	
6004634 Indirect Costs - Excess of Bud	228,480	0	0	0	C	
0000041 Chargeback Expenses Totals	430,761	262,291	128,991	255,373	255,373	
0000060 Principal on Indebtedness						
6006000 PRINCIPAL ON SERIAL BONDS	8,546	8,940	8,940	5,275	5,275	
- 0000060 Principal on Indebtedness Totals	8,546	8,940	8,940	5,275	5,275	
0000070 Interest on Indebtedness						
6007000 INTEREST ON SERIAL BONDS	3,339	2,960	1,582	2,624	2,624	
 0000070 Interest on Indebtedness Totals	3,339	2,960	1,582	2,624	2,624	
0000080 Employee Benefits						
6008001 STATE RETIREMENT	108,160	101,839	60,283	104,939	104,939	
6008002 SOCIAL SECURITY	48,150	51,333	29,378	52,883	52,88	
6008004 WORKERS COMPENSATION	5,482	5,280	2,640	4,476	4,47	
6008006 LIFE INSURANCE	205	210	140	210	21	
6008007 HEALTH INSURANCE	123,782	142,982	74,571	117,724	117,72	
6008009 RETIREE HEALTH INSURANCE	324,536	330,578	166,318	331,322	331,32	
6008011 UNEMPLOYMENT INSURANCE	0	4,260	0	0		
6008012 EMPLOYEE TUITION REIMBURSEMENT	705	5,000	0	3,500	3,50	
6008013 HEALTH INS - RETIRE INCENTIVE	8,101	0	0	0		
	619,121	641,482	333,330	615,054	615,05	
Totals for Dept: 40000000	2,061,573	1,975,634	1,086,898	1,958,248	1,938,24	

410

#### BROOME COUNTY GOVERNMENT REVENUE AND APPROPRIATION SUMMARY BY DEPARTMENT

FUND: 3150 Library Operating DEPT: 40000000 County Library

Account	2016 Actuals	2017 Budget	2017 YTD Actuals As of 08/30/17	2018 Budget Requested	2018 Budget Recommended
Total for Dept: 40000000	-159,887	-416	690,137	0	0

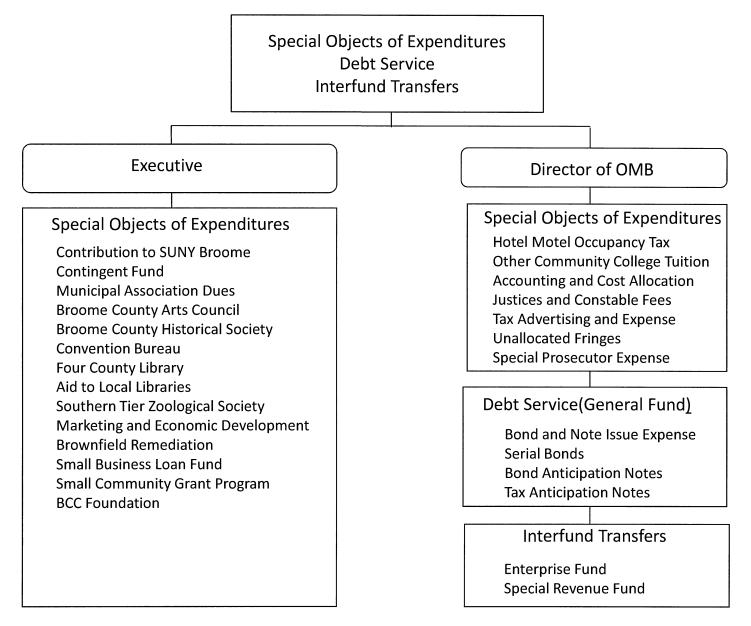
This page is intentionally left blank

UNALLOCATED ITEMS

### **Unallocated Items**

Department/Division	<u>Page</u>
Special Objects of Expense	414
Debt Service	419
Interfund Transfers	422

# Unallocated Items



#### **Special Objects of Expenditures**

Special Objects are general estimated revenue and appropriation items not presented in a specific department. The components are special objects of expenditure, debt service and inter-fund transfers.

#### Estimated Revenue

Hotel/Motel Occupancy Tax (5000011) records the estimated revenue to be received from the 3% occupancy tax on room rentals.

Occupancy Tax Economic Development (5000012) records the estimated revenue to be received from the 2% occupancy tax on room rentals.

Charges for Tax Advertising (5000103) are fees assessed on properties which are published as delinquent.

#### Appropriations

Discretionary Salary Savings (6001011) offsets salary appropriations in operating departments by an amount typically unexpended due to attrition.

Other Community College Tuition (6004182) is the cost of county residents attending other New York State Community colleges.

Contribution to Broome Community College (SUNY Broome) (6004183) is the county share of college operating costs. This is a transfer of resources to balance the Community College budget. The County Legislature adopts the college budget in June specifying the county's local sponsor share.

Accounting and Cost Allocation Services (6004500) are the unallocated costs associated with the annual cost allocation plan.

Justices and Constable Fees (6004535) are costs incurred by town courts operating outside of normal County Court hours. This account is administered by the Law Department.

The Contingent Fund (6004581) account is defined in Article VI, Section 604, B, (2) of the Broome County Charter and Section 609 of the Administrative Code. It is a provision for expected expenditures which may arise during the year.

Tax Advertising and Expense (6004585) is the cost of publishing tax delinquency.

Municipal Association Dues (6004586) are for membership in the New York State Association of Counties and New York State County Executive Association.

The Broome County Arts Council (6005000) is a private non-profit service organization funded by local contributors. It awards 90% of it's funding to local arts and cultural institutions, organizations and individual artists in Broome County. Other services include public advocacy for the arts, grants seminars, board trainings, arts promotion for economic development, educations and community building, public clearinghouse for events, grant and artist opportunities and referrals. This appropriation is funded by the county occupancy tax.

The Broome County Historical Society (6005015) promotes research of local history and genealogy through publications, exhibitions and educational programs. This appropriation is funded by the county occupancy tax. The Convention Bureau (6005022) is part of the Broome County Chamber of Commerce. It attracts meetings, conferences, trade shows and visitors to Broome County. This appropriation is funded by the county occupancy tax.

The Four County Library System (6005023) provides bookmobile service to thirteen communities, nursing homes and correctional facilities. It also provides delivery service to public libraries in the service area, allowing enhanced and efficient service. This appropriation is funded by the county occupancy tax.

The Aid to Local Libraries (6005024) appropriation funds non-resident expense of local libraries. This appropriation is funded by the county occupancy tax.

The Southern Tier Zoological Society, Inc. (Ross Park Zoo) (6005025) provides a wide variety of exhibits, an outreach program via a Zoomobile, guided and non-guided tours, educational programs, picnic facilities, a free carousel and special events. Opened in 1875, it is the nation's fifth oldest zoo. This appropriation is funded by the county occupancy tax.

Marketing/Economic Development (6005026) appropriations provide funding for various economic initiatives.

Brownfield Remediation (6005035) provides funding for clean-up of contaminated properties.

Small Business Loan Fund (6005040) facilitates economic development through a revolving loan fund administered by the IDA.

Small Community Grant Program (6005041) facilitates economic development growth outside Community Development Block Grant fund eligible areas.

BCC Foundation (5005042) promotes literacy beginning at infancy for children in Broome County.

Unallocated Employee Benefits includes certain retiree health insurance (6008009) and unemployment costs (6008011).

#### BROOME COUNTY GOVERNMENT REVENUE AND APPROPRIATION SUMMARY BY DEPARTMENT

#### FUND: 1010 General Operating DEPT: 9**90**000000 Special Objects

1,060,807 707,205 1,768,012	1,110,000 740,000 1,850,000	489,421 326,281 815,702	1,110,000 740,000	1,110,000 740,000
-			740,000	740,000
1,768,012	1,850,000	015 700		
		010,102	1,850,000	1,850,000
13,081	14,000	581	13,000	13,000
13,081	14,000	581	13,000	13,000
0	0	-109,870	450,000	450,000
0	0	-109,870	450,000	450,000
1,781,093	1,864,000	706,413	2,313,000	2,313,000
0	-2,896,754	0	-2,896,754	-2,896,754
0	-2,896,754	0	-2,896,754	-2,896,754
-140	10,000	-26	0	0
0	0	0	40,813	40,813
		376,903	850,000	850,000
				7,261,431
				2,900
				10,000
-	-			200,000
				100,000
•			•	10,000
•		•		27,500 73,220
	0 0 1,781,093 0 0 -140	0 0 0 0 1,781,093 1,864,000 1,781,093 1,864,000 0 -2,896,754 0 -2,896,754 0 -2,896,754 0 -2,896,754 0 794,170 850,000 7,118,352 7,189,536 2,900 4,500 8,790 10,000 8,790 10,000 0 0 0 100,000 8,352 0 25,460 27,000	$\begin{array}{c ccccccccccccccccccccccccccccccccccc$	$\begin{array}{c ccccccccccccccccccccccccccccccccccc$

#### BROOME COUNTY GOVERNMENT REVENUE AND APPROPRIATION SUMMARY BY DEPARTMENT

#### FUND: 1010 General Operating DEPT: 90000000 Special Objects

Account	2016 Actuals	2017 Budget	2017 YTD Actuals As of 08/30/17	2018 Budget Requested	2018 Budget Recommended	
6005000 BROOME COUNTY ARTS COUNCIL	78,794	78,794	59,096	78,794	78,794	
6005015 BROOME COUNTY HISTORICAL SOCIE	17,510	17,510	8,755	17,510	17,510	
6005022 CONVENTION BUREAU	208,034	253,148	189,861	253,148	253,148	
6005023 FOUR COUNTY LIBRARY SYSTEM	17,510	10,000	10,000	10,000	10,000	
6005024 AID TO LOCAL LIBRARIES	93,307	48,857	18,792	1,141	1,141	
6005025 SO TIER ZOOLOGICAL SOC	258,542	258,542	193,907	258,542	258,542	
6005026 MARKETING/ECONOMIC DEVELOPMENT	319,924	579,517	228,142	520,000	520,000	
6005035 BROWNFIELD REMEDIATION MUNICIP	34,480	220,000	91,524	220,000	220,000	
6005040 SMALL BUSINESS LOAN FUND	0	0	0	300,000	300,000	
6005041 SMALL COMMUNITY GRANT PROGRAM	0	0	0	150,000	150,000	
6005042 BCC FOUNDATION	0	0	0	25,000	25,000	
0000040 Contractual Expenditures Totals	8,985,985	9,667,434	8,400,007	10,409,999	10,409,999	
0000080 Employee Benefits						
6008001 STATE RETIREMENT	0	-776,178	0	-863,142	-863,142	
6008009 RETIREE HEALTH INSURANCE	79,379	82,702	45,499	98,794	98,794	
6008011 UNEMPLOYMENT INSURANCE	0	50,000	9	50,000	50,000	
6008013 HEALTH INS - RETIRE INCENTIVE	3,734	0	0	0	0	
0000080 Employee Benefits Totals	83,113	-643,476	45,499	-714,348	-714,348	
Totals for Dept: 90000000	9,069,098	6,127,204	8,445,506	6,798,897	6,798,897	
al for Dept: 90000000	-7,288,005	-4,263,204	-7,739,093	-4,485,897	-4,485,897	

Debt Service (General Fund)

#### **Definition**

This unit presents appropriations to allow the payment of principal and interest costs on debt issued to benefit activities accounted for in the General Fund. It includes debt service for Broome Community College. Debt service related to projects undertaken for the New York State Courts System is a county responsibility and included here.

Bond and Note Issue Expense appropriates the costs associated with issuing debt for the entire county. These include bond counsel legal advice, financial advisor services, advertising and printing costs.

Principal and interest amounts for serial bonds, bond anticipation notes, and tax anticipation notes are presented separately.

Other Financial Services are MBBA costs associated with a 2010 borrowing and ARRA Debt Reimbursement is federal aid revenue that is associated with the same issuance.

#### BROOME COUNTY GOVERNMENT REVENUE AND APPROPRIATION SUMMARY BY DEPARTMENT

#### FUND: 1010 General Operating

DEPT: 91000000 Debt Service (General Fund)

Account	2016 Actuals	2017 Budget	2017 YTD Actuals As of 08/30/17	2018 Budget Requested	2018 Budget Recommended	
0000007 Misc Interfund Revenues						
5000563 TRANSFER FROM CAPITAL FUND	327	0	0	0	0	
5000569 TRANSFER - DEBT SERVICE FUND	776,412	584,800	559,454	600,300	600,300	
0000007 Misc Interfund Revenues Total	776,739	584,800	559,454	600,300	600,300	
0000009 Federal Aid						
5000952 ARRA DEBT REIMBURSEMENT	136,016	136,015	67,935	135,869	135,869	
0000009 Federal Aid Total	136,016	136,015	67,935	135,869	135,869	
Totals for Dept: 91000000	912,755	720,815	627,389	736,169	736,169	
0000040 Contractual Expenditures 6004137 ADVERTISING AND PROMOTION EXPE 6004502 BOND AND NOTE ISSUE EXPENSE 6004504 OTHER FINANCIAL SERVICES	1,217 108,416 13,038	0 120,000 11,919	0 42,117 6,246	0 120,000 10,743	0 120,000 10,743	
0000040 Contractual Expenditures Totals	122,671	131,919	48,363	130,743	130,743	
0000060 Principal on Indebtedness 6006000 PRINCIPAL ON SERIAL BONDS 6006001 PRINCIPAL ON BANS	2,058,275 3,253,449	3,042,029 2,856,704	3,042,029 2,941,704	2,636,132 3,660,481	2,636,132 3,660,481	
0000060 Principal on Indebtedness Totals	5,311,724	5,898,733	5,983,733	6,296,613	6,296,613	
0000070 Interest on Indebtedness						
6007000 INTEREST ON SERIAL BONDS	638,249	1,073,141	658,879	842,554	842,554	
6007001 INTEREST ON BANS	451,783	464,468	464,467	834,825	834,825	
6007008 INTEREST ON TANS	18,233	50,000	50,000	75,000	75,000	
000/000 INIBIDOI ON INNO						

#### BROOME COUNTY GOVERNMENT REVENUE AND APPROPRIATION SUMMARY BY DEPARTMENT

#### FUND: 1010 General Operating DEPT: 91000000 Debt Service (General Fund)

Account	2016 Actuals	2017 Budget	2017 YTD Actuals As of 08/30/17	2018 Budget Requested	2018 Budget Recommended
Exp Totals for Dept: 91000000	6,542,660	7,618,261	7,205,442	8,179,735	8,179,735
Total for Dept: 91000000	-5,629,905	-6,897,446	-6,578,053	-7,443,566	-7,443,566

Inter-fund Transfers (General Fund)

#### Definition

This unit presents the resources to be transferred from the General Fund to support operations in other funds.

Government operating fund budgets must be balanced, with estimated revenues equal to appropriations. Transfers to make the funds balanced appear as required tax support in the Summary by Fund.

Inter-fund transfers are appropriations in the General Fund and estimated revenues in the funds to which resources are to be transferred. Because of this doubling effect on both appropriations and estimated revenues inter-fund transfers are not included when calculating the total of the county operating budget.

#### BROOME COUNTY GOVERNMENT REVENUE AND APPROPRIATION SUMMARY BY DEPARTMENT

#### FUND: 1010 General Operating DEPT: 92000000 Interfund Transfers

Account	2016 Actuals	2017 Budget	2017 YTD Actuals As of 08/30/17	2018 Budget Requested	2018 Budget Recommended
0000007 Misc Interfund Revenues 5000581 UNUSED GRANT 0000007 Misc Interfund Revenues Total	-1,888	0	0	0	0
Rev Totals for Dept: 92000000	-1,888	0	0	0	0
0000090 Transfers 6009002 TRANSFER TO GRANT FUND 6009003 TRANSFER TO ENTERPRISE FUND 6009004 CONTB TO COMM COLLEGE 6009006 TRANSFER TO SPECIAL REV FUND 0000090 Transfers Totals	-1,696,589 2,608,715 1,565,193 9,857,746 12,335,065	0 2,529,066 0 10,623,256 13,152,322	0 2,529,066 0 10,623,256 13,152,322	0 2,241,533 0 10,841,249 13,082,782	0 2,241,533 0 10,841,249 13,082,782
Exp Totals for Dept: 92000000	12,335,065	13,152,322	13,152,322	13,082,782	13,082,782
Total for Dept: 92000000	-12,336,953	-13,152,322	-13,152,322	-13,082,782	-13,082,78

This page is intentionally left blank

**CAPITAL BUDGET** 

### Capital Budget

Department/Division	Page
2018 Capital Program	427
Summary of Debt	437
History of Debt Service	438
Serial Bonds	439
Bond Anticipation Notes	466
Statement of Authorized Unissued Debt	470
Authorized Capital Projects	473
Debt Statement Summary	479
Community College Debt Liability and Payment History	480

# Capital Budget

	timated ject Cost		Funding S	Sources		Bond Authority	Annual Added To	YPU	LFL Sect 11	Percent Increas
Project Title and Description	jeci Cosi	Federal	State	County	Fees/Other		Aadea 10 Taxes		Sect 11	Taxes
AVIATION										
DESIGN AND CONSTRUCT GENERAL TERMINAL Design and construction general terminal	\$16,400,000	\$0	16,400,000	\$0	\$0	\$16,400,000	\$0	30	15	0.0000 %
BO # 2652										
DESIGN AND CONSTRUCT PARKING REVENUE CONTROL UPGRADE The design and construction of a parking revenue cont upgrade	\$1,000,000 rol	\$0	\$900,000	\$0	\$100,000	\$1,000,000	\$O	10	14	0.0000 %
<i>BO</i> # 2508										
REPLACEMENT OF AIRPORT SNOW REMOVAL EQUIPMENT Replacement of snow removal requipment	\$650,000	\$585,000	\$32,500	\$0	\$32,500	\$650,000	\$0	10	28	0.0000 %
BO # 2644										
AVIATION 2018 Total	\$18,050,000	\$585,000	\$17,332,500	\$0	\$132,500	\$18,050,000	\$0			0.0000 %
BCC										
CRITICAL CORE CAMPUS REHABILITATION Rehabilitation of core campus, in conformance with campus master plan. This phase will concentrate on renovating the old science building. BO # 2483	\$2,800,000	\$0	\$1,400,000	\$1,400,000	\$0	\$2,800,000	\$119,404	15	12 (a) (2)	0.1645 %
BCC 2018 Total	\$2,800,000	\$0	\$1,400,000	\$1,400,000	\$0	\$2,800,000	\$119,404			0.1645 %

Estin Projec			Funding S	Sources		Bond Authority	Annual Added To	YPU	LFL Sect 11	Percent Increas
Project Title and Description		Federal	State	County	Fees/Other	•	Taxes			Taxes
DPW - ENGINEERING										
COUNTY REGULATORY/ENVIRONMENTAL COMPLIANCE/MAINTENANCE To address environmental issues of County properties including watersheds. Compliance with State and Federal regulations. BO # 2391	\$125,000	\$0	\$0	\$125,000	\$0	\$125,000	\$27,489	5	35	0.0379 %
DPW - ENGINEERING 2018 Total	\$125,000	\$0	\$0	\$125,000	\$0	\$125,000	\$27,489	1		0.0379 %
DPW - ENGINEERING B&G										
COUNTY BUILDING RENOVATIONS Repairs and modifications to County buildings related to code compliance, office renovations, structural features and material failures. BO # 2405	\$200,000	\$0	\$0	\$200,000	\$0	\$200,000	\$43,983	5	35	0.0606 %
ROOF REPAIRS OF COUNTY FACILITIES Replacement and repair of county facility roofs.	\$250,000	\$0	\$0	\$250,000	\$0	\$250,000	\$21,322	15	12(a)(2)	0.0294 %
<i>BO</i> # 1854										
TRIPARTITE FACADE REPAIR Facade repair of governmental plaza buildings. Tripartite agreement provides that the County shares the costs equally with the state and the city. BO # 2527	\$100,000	\$0	\$33,333	\$33,333	\$33,333	\$100,000	\$7,331	5	35	0.0101 %
DPW - ENGINEERING B&G 2018 Total	\$550,000	\$0	\$33,333	\$483,333	\$33,333	\$550,000	\$72,636			0.1001 %
DPW - FLEET MANAGEMENT										
FLEET REPLACEMENT County fleet vehicle replacement pursuant to county policy.	\$250,000	\$0	\$0	\$250,000	\$0	\$250,000	\$88,808	3	77	0.1223 %
<i>BO</i> # 1855										
DPW - FLEET MANAGEMENT 2018 Total	\$250,000	\$0	\$0	\$250,000	\$0	\$250,000	\$88,808			0.1223 %

Estimated Project Cost		Funding	Sources		Bond Authority	Annual Added To	YPU	LFL Sect 11	Percent Increase
Project Title and Description	Federal	State	County	Fees/Other	e	Taxes		50011	Taxes
DPW - HIGHWAYS         HIGHWAY RECONSTRUCTION/REHABILITATION         \$2,500,00         Reconstruction and rehabilitation of county highways         based on pavement conditions, sufficiency and priority.         BO # 1856	0 \$0	\$0	\$2,500,000	\$0	\$2,500,000	\$213,221	15	20(c )	0.2937 %
DPW - HIGHWAYS 2018 Total \$2,500,0	0 \$0	\$0	\$2,500,000	\$0	\$2,500,000	\$213,221			0.2937 %

Estima Project			Funding S	Sources		Bond Authority	Annual Added To	YPU	LFL Sect 11	Percent Increase
Project Title and Description		Federal	State	County	Fees/Other	Authority	Taxes		Sect 11	Taxes
DPW - HIGHWAYS/ENGINEERING/BRIDGES										
COLESVILLE ROAD BRIDGE- DESIGN \$1 (BIN3360040) Design phase for replacement of Colesville Rd over Duell Creek bridge (BIN3360040) (80/20 federal-local cost sharing). BO # 2408	182,000	\$145,600	\$0	\$36,400	\$0	\$182,000	\$8,005	5	62a	0.0110 %
COUNTY BRIDGE AND CULVERT REPAIRS \$4 Repair and/or replacement of County bridges and culverts to address structural and/or safety flags resulting from NYSDOT biennial inspection of bridges and County DPW inspection of culverts with 5 foot and over span. BO # 1857	400,000	\$0	\$0	\$400,000	\$0	\$400,000	\$27,512	20	10	0.0379 %
FARM TO MARKET ADA SIDEWALK UPGRADES \$5 CONSTRUCTION Farm to Market sidewalk upgrades to become ADA compliant	501,000	\$400,800	\$0	\$82,200	\$18,000	\$501,000	\$9,760	10	24	0.0134 %
BO # 2654					· · · · · · · · · · · · · · · · · · ·					
NANTICOKE DRIVE AND TWIST RUN ROAD\$5CULVERT REPLACE-DESIGNDesign phase for four (4) large consecutive culverts. One (1) on Nanticoke Drive and Three (3) on Twist Run Road Bridge - NY Award 100/0 state/local cost shareBO # 2558	569,000	\$0	\$569,000	\$0	\$0	\$569,000	\$0	5	62a	0.0000 %
OLD ROUTE 17 BRIDGE REHAB DESIGN (BIN3349620)       \$2         Design phase for rehabilitation of Old Route 17 (CR 28) over Oquaga Creek Bridge - based on NYSDOT biennial inspections and bridge ratings. (80/20 Federal-local cost sharing).         BO # 2409	228,000	\$0	\$0	\$228,000	\$0	\$228,000	\$50,141	5	62a	0.0691 %
UPPER LISLE ROAD BRIDGE CONSTRUCTION \$9 (BIN3349680) Painting and minor bridge repair (80/20 federal-local cost sharing).	955,000	\$764,000	\$0	\$191,000	\$0	\$955,000	\$13,137	20	10	0.0181 %
<i>BO</i> # 2410						1		I		1

2018 Recommended	Capital Program
------------------	-----------------

-	Estimated Project Cost		Funding S	Sources		Bond Authority	Annual Added To	YPU	LFL Sect 11	Percent Increase
Project Title and Description	rojeci Cosi	Federal	State	County	Fees/Other	Auinoruy	Added 10 Taxes		Seci 11	Taxes
DPW - HIGHWAYS/ENGINEERING/BRIDGES 2018 Total	\$2,835,000	\$1,310,400	\$569,000	\$937,600	\$18,000	\$2,835,000	\$103,653			0.1428 %
DPW - HIGHWAYS/ROAD MACHINERY										
2018 HIGHWAY EQUIPMENT REPLACEMENT Replacement of construction and snow removal equipment	\$890,000	\$0	\$0	\$890,000	\$0	\$890,000	\$75,907	15	28	0.1046 %
BO # 1865										
DPW - HIGHWAYS/ROAD MACHINERY 2018 Total	\$890,000	\$0	\$0	\$890,000	\$0	\$890,000	\$75,907			0.1046 %
ELECTIONS										
VOTING MACHINE REPLACEMENTS Replacement of voting machines	\$220,000	\$0	\$0	\$220,000	\$0	\$220,000	\$26,121	10	31	0.0360 %
BO # 2546										
ELECTIONS 2018 Total	\$220,000	\$0	\$0	\$220,000	\$0	\$220,000	\$26,121			0.0360 %
EMERGENCY SERVICES										
EMERGENCY SERVICES RESPONSE BUILDING Improvements for the Emergency Services Respons Building located at Wayne Street, Endwell.	\$75,000 se	\$0	\$0	\$75,000	\$0	\$75,000	\$5,158	20	11 (1)(b)	0.0071 %
BO # 2565										
VEHICLE REPLACEMENT Replace 2006 Chevrolet 3/4 ton Suburban currently by Fire Coordinator.	\$50,000 used	\$0	\$0	\$50,000	\$0	\$50,000	\$17,762	3	77	0.0245 %
BO # 2534										
EMERGENCY SERVICES 2018 Total	\$125,000	\$0	\$0	\$125,000	\$0	\$125,000	\$22,920			0.0316 %

	timated iect Cost		Funding S	Sources		Bond Authority	Annual Added To	YPU	LFL Sect 11	Percent 1 Increase
Project Title and Description	eci Cosi	Federal	State	County	Fees/Other	Aunoruy	Aadea 10 Taxes		Sect 11	Taxes
INFORMATION TECHNOLOGY										
COMPUTER EQUIPMENT REPLACEMENT/UPDATE TECHNOLOGY Implement, maintain and increase efficiences of enterprise level technologies. Focus on critical infrastructure equipment and software. BO # 1866	\$950,000	\$0	\$0	\$950,000	\$0	\$950,000	\$208,920	5	32	0.2878 %
INFORMATION TECHNOLOGY 2018 Total	\$950,000	\$0	\$0	\$950,000	\$0	\$950,000	\$208,920			0.2878 %
PARKS & RECREATION										
DORCHESTER PARK GATEWAY Reconstruct park entranceway, project Funding 80/20 Federal/ County cost share	\$572,000	\$457,600	\$0	\$114,400	\$0	\$572,000	\$9,757	15	10	0.0134 %
BO # 2617										
PARKS FACILITIES REPAIRS AND RENOVATION Repairs, renovations and maintenance at County parks	\$100,000	\$0	\$0	\$100,000	\$0	\$100,000	\$8,529	15	19(c )	0.0117 %
<i>BO</i> # 1871										
PARKS SURFACE REHABILITATION Replace asphalt and/or oil and stone overlays for roads parking lots at walkways at the County parks.	\$138,000 ,	\$0	\$0	\$138,000	\$0	\$138,000	\$11,770	15	19(c )	0.0162 %
BO # 1872										
PARKS VEHICLE REPLACEMENT Replacing parks equipment	\$75,000	\$0	\$0	\$75,000	\$0	\$75,000	\$26,642	3	77	0.0367 %
BO # 1870							1.000			
PARKS & RECREATION 2018 Total	\$885,000	\$457,600	\$0	\$427,400	\$0	\$885,000	\$56,698			0.0781 %

				-	0					
	Estimated Project Cost		Funding S	Sources		Bond Authority	Annual Added To	YPU	LFL Sect 11	
<b>Project Title and Description</b>	<b>y</b>	Federal	State	County	Fees/Other		Taxes			Taxes
PARKS & RECREATION/ARENA										
ARENA IMPROVEMENTS Upgrades to Arenas	\$85,000	\$0	\$0	\$85,000	\$0	\$85,000	\$10,092	10	13	0.0139 %
BO # 2614										
PARKS & RECREATION/ARENA 2018 Total	\$85,000	\$0	\$0	\$85,000	\$0	\$85,000	\$10,092			0.0139 %
PARKS & RECREATION/FORUM										
FORUM IMPROVEMENTS Upgrades to Forum	\$75,000	\$0	\$0	\$75,000	\$0	\$75,000	\$8,905	10	13	0.0123 %
<i>BO</i> # 2600										
PARKS & RECREATION/FORUM 2018 Total	\$75,000	\$0	\$0	\$75,000	\$0	\$75,000	\$8,905			0.0123 %
PUBLIC TRANSPORTATION (Transit)										
PURCHASE FOUR CLEAN DIESEL TRANSIT BU To purchase four clean diesel transit buses.	ISES \$1,780,000	\$555,833	\$1,110,080	\$114,087	\$0	\$1,780,000	\$13,546	10	29-a	0.0187 %
<i>BO</i> # 2060										
PUBLIC TRANSPORTATION (Transit) 2018 Total	\$1,780,000	\$555,833	\$1,110,080	\$114,087	\$0	\$1,780,000	\$13,546			0.0187 %
SHERIFF - CORRECTIONS										
JAIL RADIO REPLACEMENT Replacement of Public Safety radios	\$50,000	\$0	\$0	\$50,000	\$0	\$50,000	\$10,996	5	25	0.0151 %
<i>BO</i> # 2590										
SHERIFF - CORRECTIONS 2018 Total	\$50,000	\$0	\$0	\$50,000	\$0	\$50,000	\$10,996			0.0151 %

Estimated Project Cost		Funding S	Sources		Bond Authority	Annual Added To	YPU	LFL Sect 11	Percent Increase
Project Title and Description	Federal	State	County	Fees/Other	Aunoruy	Aaaea 10 Taxes		Seci 11	Taxes
SHERIFF-ROAD PATROL									
IN-CAR CAMERA REPLACEMENT \$100,000 Replacement outdated and video storage systems in Highway Patrol vehicles.	\$0	\$0	\$100,000	\$0	\$100,000	\$21,992	5	25	0.0303 %
BO # 2588									
VEHICLE REPLACEMENT \$225,000 Replacement of Sheriff's road patrol and other police vehicles.	\$0	\$0	\$225,000	\$0	\$225,000	\$79,927	3	77	0.1101 %
BO # 1891									
SHERIFF-ROAD PATROL 2018 Total \$325,000	\$0	\$0	\$325,000	\$0	\$325,000	\$101,919			0.1404 %
SOLID WASTE MANAGEMENT									
COLESVILLE LANDFILL REMEDIATION \$50,000	\$0	\$0	\$0	\$50,000	\$50,000	\$0	25	6	0.0000 %
Operational and maintenance of the groundwater treatment system, monitoring and testing of groundwater contaminant levels at the hazardous waste landfill, in accordance with the 1991 US Environmental Protection Agency's Record of Decision and the NYSDEC Consent Agreement as amended BO # 2285									
SECTION V PHASE I MATERIAL RELOCATION \$4,850,000 CONSTRUCTION	\$0	\$0	\$0	\$4,850,000	\$4,850,000	\$0	10	6	0.0000 %
Construction of Section V Phase I in the area of material relocaton									
BO # 2583			1				1		1
SOLID WASTE MANAGEMENT 2018 Total \$4,900,000	\$0	\$0	\$0	\$4,900,000	\$4,900,000	\$0			0.0000 %

					0					
	Estimated Project Cost		Funding	Sources		Bond Authority	Annual Added To	YPU	LFL Sect 11	Percen Increas
<b>Project Title and Description</b>	5	Federal	State	County	Fees/Other		Taxes			Taxes
VPNH										
BETTERMENTS & IMPROVEMENTS Room Renovation Improvement Resident Room Renovation	\$495,500	\$0	\$0	\$495,500	\$0	\$495,500	\$42,260	15	35	0.0582 %
BO # 2445										
EXTERIOR FAÇADE AND ENTRANCE REPAIR PROJECT	\$150,000	\$0	\$0	\$150,000	\$0	\$150,000	\$10,317	20	35	0.0142 %
Replace of front entrace of front entrance, alternate entrance, hand rails and handicap ramp replaceme										
BO # 2576		I					I	1	l	1
HVAC UPGRADE & IMPROVEMENTS Replacing boilers, air handlers, condensing units, G heat piping, dampers, controls and air balancing	\$250,000 ilycol	\$0	\$0	\$250,000	\$0	\$250,000	\$21,322	15	13	0.0294 %
BO # 2444										
ROOFING REPLACEMENT	\$400,000	\$0	\$0	\$400,000	\$0	\$400,000	\$34,115	15	12(a)(2)	0.0470 %
Roof replacement										
BO # 2447										
WPNH 2018 Total	\$1,295,500	\$0	\$0	\$1,295,500	\$0	\$1,295,500	\$108,015			0.1488 %
2018 CAPITAL PROGRAM GRAND TOTAL	\$38,690,500	\$2,908,833	\$20,444,913	\$10,252,920	\$5,083,833	\$38,690,500	\$1,274,149			1.7552 %

# Summary of Debt

### Summary of Debt as of December 31, 2017

	Bond Anticipation Notes				Total Debt	Percent of Total
General Fund						
Community College	\$	18,576,414	\$	3,091,717	\$ 21,668,131	16.62%
All Other General Fund		14,816,561		20,139,725	34,956,286	26.81%
Total General Fund	\$	33,392,975	\$	23,231,442	\$ 56,624,417	43.43%
Aviation		3,607,223		2,349,059	5,956,282	4.57%
Central Foods		-		297,557	297,557	0.23%
County Road		16,139,486		14,792,257	30,931,743	23.72%
En-Joie Golf Course		-		72,078	72,078	0.05%
Fleet Management		280,000		157,389	437,389	0.34%
Library		-		49,618	49,618	0.04%
Road Machinery		3,515,161		2,522,742	6,037,903	4.63%
Solid Waste		11,505,238		10,515,139	22,020,377	16.89%
Transit		372,498		2,022,997	2,395,495	1.84%
Veterans' Arena		1,243,131		1,136,650	2,379,781	1.82%
Willow Point Nursing Facility		2,238,288		938,072	3,176,360	2.44%
Total Fund	\$ 38,901,025		\$	34,853,558	\$ 73,754,583	56.57%
Total	\$	72,294,000	\$	58,085,000	\$ 130,379,000	100.00%

		2014		2015		2016		2017		2018	
		Actual		Actual		Actual		Budget		Budget	
		Payments		Payments		Payments		Adopted	Re	commended	
General Fund											
Community College	\$	1,052,771	\$	1,531,194	\$	1,565,194	\$	1,544,474	\$	2,289,235	
All Other General Fund		3,838,877		5,612,382		6,401,756		5,891,868		5,684,757	
Total General Fund	\$	4,891,648	\$	7,143,576	\$	7,966,950	\$	7,436,342	\$	7,973,992	
Arena		223,529		290,676		305,272		274,993		294,687	
Aviation		596,093	723,148		653,834		765,242			688,364	
Central Food and Nutrition Servic	es	96,291		96,059		95,567		64,129		47,369	
County Road		3,688,746		3,345,936		3,970,707		3,879,217		4,068,778	
En-Joie Golf Course		11,510		11,510		11,476		11,474		11,475	
Fleet Management		224,476		311,304		397,873		443,082		213,723	
Library		11,876		11,930		11,886		11,900		7,899	
Road Machinery		680,835		766,781		880,017		903,760		829,300	
Solid Waste		3,427,498		3,797,692		4,785,585		3,413,198		2,694,688	
Transit		298,084	454,466			389,035		404,702		391,714	
Willow Point Nursing Facility		529,721	466,781			517,211	536,097			592,158	
Total	\$	14,680,307	\$	17,419,859	\$	19,985,413	\$	18,144,136	\$	17,814,147	

### History of Debt Service

\* In the Proprietary funds principal charges, included here for comparison, reduce liabilities and are not an expense.

### Serial Bonds

	20	2018 Principal Principal			Interest	ents	2018 Principal		
Summary of Serial Bond Issues	Beg	inning Balance		Payment	First		Second	End	ling Balance
General Fund									
Community College	\$	3,091,717	\$	506,668	\$ 66,447	\$	57,477	\$	2,585,049
All Other General Fund		20,139,725		2,129,464	 378,183		340,446		18,010,261
Total General Fund		23,231,442		2,636,132	444,630		397,923		20,595,310
Aviation		2,349,059		242,203	62,088		56,219		2,106,856
Central Food and Nutrition Services		297,557		31,633	8,263		7,472		265,924
County Road		14,792,257		1,764,672	332,538		297,356		13,027,585
En-Joie Golf Course		72,078		7,663	2,002		1,810		64,415
Fleet Management		157,389		16,732	4,371		3,952		140,657
Library		49,618		5,275	1,378		1,246		44,343
Road Machinery		2,522,742		272,480	53,168		47,863		2,250,262
Solid Waste Management		10,515,139		1,413,554	196,517		172,777		9,101,585
Transit		2,022,997		189,810	49,132		44,708		1,833,187
Veterans' Arena		1,136,650		100,759	26,235		23,948		1,035,891
Willow Point Nursing Facility		938,072		134,087	24,859		22,000		803,985
Total	\$	58,085,000	\$	6,815,000	\$ 1,205,181	\$	1,077,276	\$	51,270,000
Total 2018 Serial Bond Principal Payment	\$	6,815,000							
Total 2018 Serial Bond Interest Payment		2,282,457							
2018 Serial Bonds Grand Total	\$	9,097,457							

### Serial Bonds 2010 Tax Exempt Issue (Matures 2021)

	2018		Principal	Interest	Paym	ents	2018	
	Begin	ning Balance	 Payment	First		Second	Endi	ng Balance
General Fund								
Community College								
Technology Initiative	\$	8,963	\$ 2,806	\$ 224	\$	154	\$	6,157
Update Master Plan		1,478	463	37		25		1,015
Wales Building Renovation		28,336	8,871	708		487		19,465
Original Boiler Replacement Phase II		103,487	32,397	2,587		1,777		71,090
Feasibility Study		6,013	1,882	150		103		4,131
Energy Management Improvements		24,894	7,793	622		428		17,101
Roof Replacement - Phase II		123,664	38,713	3,092		2,124		84,951
West Gym Bleachers		31,267	9,788	782		537		21,479
Roadway & Lot Upgrades		15,333	4,800	383		263		10,533
Roof Replacement III		57,924	18,133	1,448		995		39,791
Science Building		59,840	18,733	1,496		1,028		41,107
Alms Building Demo & Site Restoration		53,716	16,816	1,343		923		36,900
Direct Digital Control		40,086	12,549	1,002		688		27,537
Natural Gas Piping Replacement		50,107	15,686	1,253		861		34,421
Total Community College	\$	605,108	\$ 189,430	\$ 15,127	\$	10,393	\$	415,678

2010 1			tures	2021) Continued			_				
	2018		Principal				t Payments		2018		
	Beginn	Beginning Balance		Payment		First		Second		Ending Balance	
All Other General Fund											
COB - Parking Area Repairs - Design Phase	\$	26,160	\$	8,189	\$	654	\$	449	\$	17,971	
Grippen Ice Rink Rehabilitation		59,407		18,597		1,485		1,020		40,810	
Watershed Annual Maintenance		9,020		2,824		225		155		6,196	
County Buildings Renovations		24,052		7,530		601		413		16,522	
County Office Building Carpet		444		139		11		8		305	
Public Safety Facility		12,003		3,758		300		206		8,245	
Systematic Roof Replacement At County		44,094		13,804		1,102		757		30,290	
Electronic Voting Machines		12,115		3,793		303		208		8,322	
Fire Radio System Replacement Phase I		60,128		18,823		1,503		1,033		41,305	
Regional Public Safety Training Facility		8,684		2,719		217		149		5,965	
Parks Equipment Replacement		10,824		3,388		271		186		7,436	
Parks Surface Rehabilitation		3,995		1,251		100		69		2,744	
Forum Repairs/Renovations		3,608		1,129		90		62		2,479	
Equipment Replacement (FEMA 06/06 Flood)		132,951		41,621		3,324		2,283		91,330	
Parks Equipment Replacement (FEMA 06/06 Flood)		419		131		10		7		288	
Watershed Annual Maintenance		11,458		3,587		286		197		7,871	
County Buildings Renovations		15,277		4,782		382		262		10,495	
County Office Building - Parking Area		917,358		287,180		22,934		15,754		630,178	
Petroleum Storage Reg. Compliance		9,621		3,012		241		165		6,609	
Public Safety Facility Repairs/Renovations		8,475		2,653		212		146		5,822	
Computer Equipment Replacement & Update Technology	/	32,069		10,039		802		551		22,030	
Voice Mail System Replacement - Unified		7,523		2,355		188		129		5,168	
Parks Equipment Replacement		2,806		878		70		48		1,928	
Black Creek Security Update At Jail		23,902		7,483		598		410		16,419	
Watershed Regulatory Compliance Part 1		16,034		5,019		401		275		11,015	
County Buildings Renovations		18,039		5,647		451		310		12,392	
Petroleum Bulk Storage		6,013		1,882		150		103		4,131	
Public Safety Facility Repairs/Renovations		9,020		2,824		225		155		6,196	
Systematic Roof Replacement At County		17,370		5,438		434		298		11,932	
Network Switches & PC Replacement		96,807		30,306		2,420		1,663		66,501	
Parks Equipment Replacement		9,020		2,824		225		155		6,196	
Portable Radio Replacement		4,798		1,502		120		82		3,296	
Replace Financial, HR/Payroll Systems (Software)		223,341		69,917		5,584		3,836		153,424	
Replace Financial, HR/Payroll Systems (Hardware)		32,069		10,039		802		551		22,030	
Parks Upgrade		9,353		2,928		234		161		6,425	
ERP System Phase II		658,405		206,114		16,460		11,307		452,291	
Replace Oil-Water Separator at Fleet		12,627		3,953		316		217		8,674	
External Building Repairs - Front Street Dog Shelter		9,020		2,824		225		155		6,196	

### 2010 Tax Exempt Issue (Matures 2021) Continued

	2010 Tax Ex	empt Issue (Ma	tures 2	021) Continued						
		2018		Principal		Interest Payments			2018	
	Begi	nning Balance		Payment		First		Second	End	ding Balance
Parks Facilities Repairs & Renovations		6,414		2,008		160		110		4,406
Sheriff's Vehicle Replacement		26,724		8,366		668		459		18,358
Security at GHJB		12,186		3,815		305		209		8,371
Employee Timekeeper System/Scheduler		33,070		10,353		827		568		22,717
System Upgrades and Network Management		72,155		22,588		1,804		1,239		49,567
Tape Library and Computer Equipment		15,232		4,768		381		262		10,464
Hazardous Materials Response Vehicle		30,064		9,412		752		516		20,652
Vehicle Replacement		40,086		12,549		1,002		688		27,537
Forum Repairs/Renovations		18,039		5,647		451		310		12,392
Forum Seating		50,107		15,686		1,253		861		34,421
Parks Surface Rehabilitation		15,032		4,706		376		258		10,326
Parks Facilities Repairs and Renovations		10,021		3,137		251		172		6,884
Parks Vehicle Replacement		10,021		3,137		251		172		6,884
Total Other General Fund	\$	2,897,460	\$	907,054	\$	72,437	\$	49,759	\$	1,990,406
Total General Fund	\$	3,502,568	\$	1,096,484	\$	87,564	\$	60,152	\$	2,406,084
County Road										
Highway Reconstruction	\$	22,586	\$	7,071	\$	565	\$	388	\$	15,515
Colesville Rd./South St. Bridge Replace./RehabDesign	1	6,354		1,989		159		109		4,365
Highway Reconstruction		293,962		92,025		7,349		5,048		201,937
Bevier St. Bridge Reconstruction		232,951		72,926		5,824		4,001		160,025
South Street Bridge		41,489		12,988		1,037		713		28,501
Bridge Reconstruction		44,980		14,081		1,125		772		30,899
Road Reconstruction (FEMA - 06/06 Flood)		12,284		3,846		307		211		8,438
Bridge Reconstruction (FEMA - 11/06 Flood)		81,975		25,662		2,049		1,408		56,313
Highway Reconstruction/Repair		265,488		83,111		6,637		4,559		182,377
Repair Highway Culverts & Bridges		76,385		23,912		1,910		1,312		52,473
Highway Fire Alarm Suppression System		4,238		1,327		106		73		2,911
Highway Reconstruction/Rehabilitation		303,016		94,860		7,575		5,204		208,156
Colesville Rd. Bridge Replacement		187,857		58,809		4,696		3,226		129,048
Unanticipated Bridge Repairs		45,097		14,118		1,127		774		30,979
2nd Street, Deposit, Drainage		121,594		38,065		3,040		2,088		83,529
Highway Reconstruction/Rehabilitation		407,969		127,715		10,199		7,006		280,254
Nanticoke Drive Bridge Reconstruction		106,728		33,411		2,668		1,833		73,317
Highway Building Renovations		8,017		2,510		200		138		5,507
Vestal-Endicott Bridge Painting		526,650		164,869		13,166		9,045		361,781
Unanticipated Bridge/Culvert Repairs		60,128		18,823		1,503		1,033		41,305
Highway Reconstruction/Rehabilitation		445,952		139,606		11,149		7,659		306,346
Total County Roads	\$	3,295,700	\$	1,031,724	\$	82,391	\$	56,600	\$	2,263,976

#### Serial Bonds 2010 Tax Exempt Issue (Matures 2021) Continued

	Begin	2018 ning Balance		Principal Payment		Interes First	•	ents econd	End	2018 ing Balance
Road Machinery	<u>,</u>	44,000	<u> </u>	12.024	~	4.022	~	700	*	20.250
Highway Equipment Replacement	\$	41,283	\$	12,924	\$	1,032	\$	709	\$	28,359
Highway Equipment Replacement		56,120		17,568		1,403		964		38,552
Highway Equipment Replacement		158,939		49,756		3,973		2,730 527		109,183
Highway Vehicles Replacement		30,666		9,600		767				21,066
Highway Equipment Replacement	- <u>-</u>	201,431	<u> </u>	63,058		5,036	<u> </u>	3,459	<u> </u>	138,373
Total Road Machinery	\$	488,439	\$	152,906	\$	12,211	\$	8,389	\$	335,533
Library										
Computer Replacement - Public - Phase I	\$	1,964	\$	615	\$	49	\$	34	\$	1,349
Computer Replacement - Staff - Phase I		701		219		18		12		482
Computer Replacement - Staff - Phase II		957		300		24		16		657
Parking Lot Surface Treatment		1,322		414		33		23		908
Replacement of Decker Room Carpet		2,044		640		51		35		1,404
Security Cameras		448		140		11		8		308
Library Improvements & Renovations		9,412		2,947		235		162		6,465
Total Library	\$	16,848	\$	5,275	\$	421	\$	290	\$	11,573
Veterans' Arena										
Arena Primary Electric Repairs	\$	9,020	\$	2,824	\$	225	\$	155	\$	6,196
Arena Repairs/Renovations		4,007		1,255		100		69		2,752
Arena Repairs/Renovations		9,621		3,012		241		165		6,609
Arena Window Replacement - Wall At North End		84,853		26,563		2,121		1,457		58,290
Arena Repairs/Renovations		12,026		3,765		301		207		8,261
Arena Roof Systems Repair/Resurfacing		24,053		7,529		601		413		16,524
Arena Spotlights		3,608		1,129		90		62		2,479
Arena (Safety) Improvements		80,171		25,098		2,004		1,377		55,073
Arena Bathroom Renovations for ADA		15,032		4,706		376		258		10,326
Arena Repairs/Renovations		30,063		9,411		752		516		20,652
Total Veterans' Arena	\$	272,454	\$	85,292	\$	6,811	\$	4,679	\$	187,162
En-Joie Golf Course										
Golf Course Reconstruction	\$	24,477	\$	7,663	\$	612	\$	420	\$	16,814
Total En-Joie Golf Course	\$	24,477	\$	7,663	\$	612	\$	420	\$	16,814

#### Serial Bonds 2010 Tax Exempt Issue (Matures 2021) Continued

.

	2018		I	Principal	Interest	ents	2018		
	Begir	nning Balance	F	Payment	First	S	econd	Endi	ng Balance
Transit									
Intermodal Transit Terminal	\$	402,638	\$	126,046	\$ 10,066	\$	6,915	\$	276,592
5 - 24 Passenger Buses		106,011		33,187	2,650		1,821		72,824
Transit Building Renovations		28,060		8,784	 702		482		19,276
Total Transit	\$	536,709	\$	168,017	\$ 13,418	\$	9,218	\$	368,692
Willow Point									
WPNH Room Renovations	\$	58,191	\$	18,217	\$ 1,455	\$	999	\$	39,974
New 380 Bed Facility		104,222		32,627	2,606		1,790		71,595
New Electrical Beds		14,364		4,497	359		247		9,867
WPNH Resident Contained Smoking Area		12,026		3,765	301		207		8,261
HVAC Repairs		20,043		6,274	501		344		13,769
Kiosk Stations		9,621		3,012	241		165		6,609
Resident Furniture & Room Care Equipment		4,810		1,506	120		83		3,304
WPNH Renovations And Repairs		23,450		7,341	586		403		16,109
HVAC Replacement/Repairs		22,548		7,059	564		387		15,489
Therapy Module - Software & Hardware		4,318		1,352	108		74		2,966
WPNH Building Improvements		14,751		4,618	369		253		10,133
Total Willow Point	\$	288,344	\$	90,268	\$ 7,210	\$	4,952	\$	198,076
Solid Waste									
Landfill Construction	\$	14,701	\$	4,602	\$ 368	\$	252	\$	10,099
Leachate Treatment Plant Outfall		212,582		66,549	5,315		3,651		146,033
SEIS Options For Section IV Access		18,410		5,763	460		316		12,647
Colesville Landfill Remediation (Part 2)		42,652		13,352	1,066		733		29,300
Colesville Landfill Remediation (Part 2)		19,241		6,023	481		330		13,218
Design Section III Closure		51,109		16,000	1,278		878		35,109
Landfill Rain Cap Section IV		38,081		11,921	952		654		26,160
Scale House Road And Facility		373,398		116,893	9,335		6,413		256,505
Solid Waste Management Plan Update		30,064		9,412	752		516		20,652
Landfill Road Reconstruction		467,664		146,403	11,692		8,032		321,261
Colesville Landfill Remediation (Part 2)		40,587		12,706	1,015		697		27,881
Construction of Section II & III Closure		96,205		30,117	2,405		1,652		66,088
Colesville Landfill Remediation		50,107		15,686	1,253		861		34,421
Total Solid Waste	\$	1,454,801	\$	455,427	\$ 36,372	\$	24,985	\$	999,374

#### Serial Bonds 2010 Tax Exempt Issue (Matures 2021) Continued

		2018	Principal	Interest	t Paym	ents		2018
	Begi	nning Balance	Payment	First		Second	End	ling Balance
Aviation								
Airport Parking Lot Rehabilitation	\$	171,875	\$ 53 <i>,</i> 806	\$ 4,297	\$	4,297	\$	118,069
Airport Corporate Hangar Improvements		89,298	27,955	2,232		2,232		61,343
Terminal Building Rehab.		18,039	5,647	451		451		12,392
Snow Removal Equipment		2,994	937	75		75		2,057
Terminal Building Improvements		72,155	22,588	1,804		1,804		49,567
T-Hangar Improvements		150,322	47,059	3,758		3,758		103,263
North Apron Rehabilitation Phase I		100,214	31,372	2,505		2,505		68,842
Main Apron Rehabilitation-Reconstruction		125,268	 39,215	3,132		3,132		86,053
Total Aviation	\$	730,165	\$ 228,579	\$ 18,253	\$	12,540	\$	501,586
Fleet Management								
Fleet Replacement	\$	17,340	\$ 3,978	\$ 434	\$	334	\$	9,179
Fleet Replacement		52,020	 11,934	 1,301		1,002		27,537
Total Fleet Management	\$	53,448	\$ 16,732	\$ 1,735	\$	918	\$	36,716
Central Foods								
Central Foods Building Renovations	\$	110,713	\$ 25,400	\$ 2,768	\$	2,133	\$	58,606
Reconstruction of Central Foods		20,418	 4,684	510		393		10,808
Total Central Foods	\$	101,047	\$ 31,633	\$ 2,526	\$	1,735	\$	69,414
Total 2010 Tax Exempt Issue	\$	10,765,000	\$ 3,370,000	\$ 269,524	\$	184,879	\$	7,395,000

Serial Bonds 2010 Federally Taxable Issue - Build America Bonds (BABs) (Matures 2025)

		2018	Principal		Interest	Paymo	ents		2018
	Begin	ning Balance	Payment		First		Second	Endi	ng Balance
General Fund									
Community College									
Technology Initiative	\$	14,533	\$	-	\$ 424	\$	424	\$	14,533
Update Master Plan		2,396		-	70		70		2,396
Wales Building Renovation		45,945		-	1,341		1,341		45,945
Original Boiler Replacement Phase II		167,801		-	4,899		4,899		167,801
Feasibility Study		9,749		-	285		285		9,749
Energy Management Improvements		40,363		-	1,178		1,178		40,363
Roof Replacement - Phase II		200,516		-	5,854		5,854		200,516
West Gym Bleachers		50,697		-	1,480		1,480		50,697
Roadway & Lot Upgrades		24,861		-	726		726		24,861
Roof Replacement III		93,921		-	2,742		2,742		93,921
Science Building		97,028		-	2,833		2,833		97,028
Alms Building Demo & Site Restoration		87,097		-	2,543		2,543		87,097
Direct Digital Control		64,998		-	1,898		1,898		64,998
Natural Gas Piping Replacement		81,247		-	2,372		2,372		81,247
Total Community College	\$	981,152	\$ -		\$ 28,645	\$	28,645	\$	981,152

		2018	18 Principal		 Interest	ents	2018		
	Begin	ning Balance		Payment	First	•	econd	Ending Balance	
All Other General Fund									
COB - Parking Area Repairs - Design Phase	\$	42,417	\$	-	\$ 1,238	\$	1,238	\$	42,417
Grippen Ice Rink Rehabilitation		96,324		-	2,812		2,812		96,324
Watershed Annual Maintenance		14,624		-	427		427		14,624
County Buildings Renovations		38,998		-	1,139		1,139		38,998
County Office Building Carpet		720		-	21		21		720
Public Safety Facility		19,462		-	568		568		19,462
Systematic Roof Replacement At County		71,497		-	2,087		2,087		71,497
Electronic Voting Machines		19,644		-	573		573		19,644
Fire Radio System Replacement Phase I		97,496		-	2,846		2,846		97,496
Regional Public Safety Training Facility		14,082		-	411		411		14,082
Parks Equipment Replacement		17,549		-	512		512		17,549
Parks Surface Rehabilitation		6,478		-	189		189		6,478
Forum Repairs/Renovations		5,850		-	171		171		5,850
Equipment Replacement (FEMA 06/06 Flood)		215,574		-	6,294		6,294		215,574
Parks Equipment Replacement (FEMA 06/06 Flood)		680		-	20		20		680
Watershed Annual Maintenance		18,578		-	542		542		18,578
County Buildings Renovations		24,771		-	723		723		24,771
County Office Building - Parking Area		1,487,461		-	43,425		43,425		1,487,461
Petroleum Storage Reg. Compliance		15,599		-	455		455		15,599
Public Safety Facility Repairs/Renovations		13,742		-	401		401		13,742
Computer Equipment Replacement & Update Technology	/	51,997		-	1,518		1,518		51,997
Voice Mail System Replacement - Unified		12,198		-	356		356		12,198
Parks Equipment Replacement		4,550		-	133		133		4,550
Black Creek Security Update At Jail		38,755		-	1,131		1,131		38,755
Watershed Regulatory Compliance Part 1		25,999		-	759		759		25,999
County Buildings Renovations		29,249		-	854		854		29,249
Petroleum Bulk Storage		9,749		-	285		285		9,749
Public Safety Facility Repairs/Renovations		14,624		-	427		427		14,624
Systematic Roof Replacement At County		28,167		-	822		822		28,167
Network Switches & PC Replacement		156,968		-	4,583		4,583		156,968
Parks Equipment Replacement		14,624		-	427		427		14,624
Portable Radio Replacement		7,782		-	227		227		7,782
Replace Financial, HR/Payroll Systems (Software)		362,139		-	10,572		10,572		362,139
Replace Financial, HR/Payroll Systems (Hardware)		51,997		-	1,518		1,518		51,997
Parks Upgrade		15,166		-	443		443		15,166
ERP System Phase II		1,067,579		-	31,167		31,167		1,067,579
Replace Oil-Water Separator at Fleet		20,474		-	598		598		20,474
External Building Repairs - Front Street Dog Shelter		14,624		-	427		427		14,624

	. and bie	2018		Principal		Interest	: Paym	ents		2018
	Begiı	nning Balance		Payment		First		Second	Enc	ling Balance
Parks Facilities Repairs & Renovations		10,400		-		304		304		10,400
Sheriff's Vehicle Replacement		43,331		-		1,265		1,265		43,331
Security at GHJB		19,760		-		577		577		19,760
Employee Timekeeper System/Scheduler		53,622		-		1,565		1,565		53,622
System Upgrades and Network Management		116,995		-		3,416		3,416		116,995
Tape Library and Computer Equipment		24,699		-		721		721		24,699
Hazardous Materials Response Vehicle		48,748		-		1,423		1,423		48,748
Vehicle Replacement		64,998		-		1,898		1,898		64,998
Forum Repairs/Renovations		29,249		-		854		854		29,249
Forum Seating		81,246		-		2,372		2,372		81,246
Parks Surface Rehabilitation		24,374		-		712		712		24,374
Parks Facilities Repairs and Renovations		16,249		-		474		474		16,249
Parks Vehicle Replacement		16,249		-		474		474		16,249
Total Other General Fund	\$	4,698,107	\$	-	\$	137,156	\$	137,156	\$	4,698,107
Total General Fund	\$	5,679,259	\$		\$	165,801	\$	165,801	\$	5,679,259
County Road	Ŷ	3,073,233	Ŷ		Ŷ	100,001	Ŷ	100,001	Ŷ	0,0,0,200
Highway Reconstruction	\$	36,623	\$	-	\$	1,069	\$	1,069	\$	36,623
Colesville Rd./South St. Bridge Replace./RehabDesign	+	10,304	. 7	-	T	301		301		10,304
Highway Reconstruction		476,647		-		13,915		13,915		476,647
Bevier St. Bridge Reconstruction		377,720		-		11,027		11,027		377,720
South Street Bridge		67,272		-		1,964		1,964		67,272
Bridge Reconstruction		72,935		-		2,129		2,129		72,935
Road Reconstruction (FEMA - 06/06 Flood)		19,918		-		581		581		19,918
Bridge Reconstruction (FEMA - 11/06 Flood)		132,919		-		3,880		3,880		132,919
Highway Reconstruction/Repair		430,478		-		12,567		12,567		430,478
Repair Highway Culverts & Bridges		123,856		-		3,616		3,616		123,856
Highway Fire Alarm Suppression System		6,872		-		201		201		6,872
Highway Reconstruction/Rehabilitation		491,327		-		14,344		14,344		491,327
Colesville Rd. Bridge Replacement		304,601		-		8,893		8,893		304,601
Unanticipated Bridge Repairs		73,122		-		2,135		2,135		73,122
2nd Street, Deposit, Drainage		197,159		-		5,756		5,756		197,159
Highway Reconstruction/Rehabilitation		661,507		-		19,312		19,312		661,507
Nanticoke Drive Bridge Reconstruction		173,055		-		5,052		5,052		173,055
Highway Building Renovations		12,999		-		380		380		12,999
Vestal-Endicott Bridge Painting		853,943		-		24,930		24,930		853,943
Unanticipated Bridge/Culvert Repairs		97,496		-		2,846		2,846		97,496
Highway Reconstruction/Rehabilitation		723,094		-		21,110		21,110		723,094
Total County Roads	\$	5,343,847	\$	-	\$	156,008	\$	156,008	\$	5,343,847

	Begin	2018 ning Balance		Principal Payment		Interes First	•	ents Second	Fnd	2018 ing Balance
Road Machinery	DeBill	ing building		rayment						
Highway Equipment Replacement	\$	66,938	\$	-	\$	1,954	\$	1,954	\$	66,938
Highway Equipment Replacement	-	90,996	-	-		2,657	-	2,657		90,996
Highway Equipment Replacement		257,714		-		7,524		7,524		257,714
Highway Vehicles Replacement		49,723		-		1,452		1,452		49,723
Highway Equipment Replacement		326,612		-		9,535		9,535		326,612
Total Road Machinery	\$	791,983	\$	-	\$	23,122	\$	23,122	\$	791,983
Library										
Computer Replacement - Public - Phase I	\$	3,185	\$	-	\$	93	\$	93	\$	3,185
Computer Replacement - Staff - Phase I		1,137		-		33		33		1,137
Computer Replacement - Staff - Phase II		1,552		-		45		45		1,552
Parking Lot Surface Treatment		2,145		-		63		63		2,145
Replacement of Decker Room Carpet		3,315		-		97		97		3,315
Security Cameras		726		-		21		21		726
Library Improvements & Renovations		15,262		-		446		446	<u></u>	15,262
Total Library	\$	27,322	\$	-	\$	798	\$	798	\$	27,322
Veterans' Arena										
Arena Primary Electric Repairs	\$	14,624	\$	-	\$	427	\$	427	\$	14,624
Arena Repairs/Renovations		6,500		-		190		190		6,500
Arena Repairs/Renovations		15,599		-		455		455		15,599
Arena Window Replacement - Wall At North End		137,586		-		4,017		4,017		137,586
Arena Repairs/Renovations		19,499		-		569		569		19,499
Arena Roof Systems Repair/Resurfacing		38,998		-		1,139		1,139		38,998
Arena Spotlights		5,850		-		171		171		5,850
Arena (Safety) Improvements		129,994		-		3,795		3,795		129,994
Arena Bathroom Renovations for ADA		24,374		-		712		712		24,374
Arena Repairs/Renovations		48,748		-		1,423		1,423		48,748
Total Veterans' Arena	\$	441,772	\$	-	\$	12,898	\$	12,898	\$	441,772
En-Joie Golf Course										
Golf Course Reconstruction	\$	39,688	\$	-	\$\$\$\$	1,159	<u>Ş</u>	1,159	<u>Ş</u>	39,688
Total En-Joie Golf Course	\$	39,688	\$	-	Ş	1,159	\$	1,159	\$	39,688

		2018	Principal		Interest	Paymo	ents		2018
	Begir	ning Balance	Payment		First		econd	End	ing Balance
Transit									
Intermodal Transit Terminal	\$	652,859	\$ -	\$	19,060	\$	19,060	\$	652,859
5 - 24 Passenger Buses		171,894	-		5,018		5,018		171,894
Transit Building Renovations		45,498	-	-	1,328		1,328		45,498
Total Transit	\$	870,251	\$ -	\$	25,406	\$	25,406	\$	870,251
Willow Point									
WPNH Room Renovations	\$	94,355	\$ -	\$	2,755	\$	2,755	\$	94,355
New 380 Bed Facility		168,993	-		4,934		4,934		168,993
New Electrical Beds		23,291	-		680		680		23,291
WPNH Resident Contained Smoking Area		19,499	-		569		569		19,499
HVAC Repairs		32,499	-		949		949		32,499
Kiosk Stations		15,599	-		455		455		15,599
Resident Furniture & Room Care Equipment		7,800	-		228		228		7,800
WPNH Renovations And Repairs		38,023	-		1,110		1,110		38,023
HVAC Replacement/Repairs		36,560	-		1,067		1,067		36,560
Therapy Module - Software & Hardware		7,001	-		204		204		7,001
WPNH Building Improvements		23,919	 -		698		698		23,919
Total Willow Point	\$	467,539	\$ -	\$	13,649	\$	13,649	\$	467,539
Solid Waste									
Landfill Construction	\$	23,837	\$ -	\$	696	\$	696	\$	23,837
Leachate Treatment Plant Outfall		344,693	-		10,063		10,063		344,693
SEIS Options For Section IV Access		29,851	-		871		871		29,851
Colesville Landfill Remediation (Part 2)		69,157	-		2,019		2,019		69,157
Colesville Landfill Remediation (Part 2)		31,199	-		911		911		31,199
Design Section III Closure		82,871	-		2,419		2,419		82,871
Landfill Rain Cap Section IV		61,747	-		1,803		1,803		61,747
Scale House Road And Facility		605,449	-		17,676		17,676		605,449
Solid Waste Management Plan Update		48,748	-		1,423		1,423		48,748
Landfill Road Reconstruction		758,301	-		22,138		22,138		758,301
Colesville Landfill Remediation (Part 2)		65,810	-		1,921		1,921		65,810
Construction of Section II & III Closure		155,994	-		4,554		4,554		155,994
Colesville Landfill Remediation		81,246	 -		2,372		2,372		81,246
Total Solid Waste	\$	2,358,903	\$ -	\$	68,866	\$	68,866	\$	2,358,903

		2018	Principal	Interest	t Paym	ents		2018
	Begiı	nning Balance	Payment	First		Second	Enc	ling Balance
Aviation								
Airport Parking Lot Rehabilitation	\$	278,687	\$ -	\$ 8,136	\$	8,136	\$	278,687
Airport Corporate Hangar Improvements		144,793	-	4,227		4,227		144,793
Terminal Building Rehab.		29,249	-	854		854		29,249
Snow Removal Equipment		4,855	-	142		142		4,855
Terminal Building Improvements		116,995	-	3,416		3,416		116,995
T-Hangar Improvements		243,740	-	7,116		7,116		243,740
North Apron Rehabilitation Phase I		162,493	-	4,744		4,744		162,493
Main Apron Rehabilitation-Reconstruction		203,116	-	5,930		5,930		203,116
Total Aviation	\$	1,183,928	\$ -	\$ 34,565	\$	34,565	\$	1,183,928
Fleet Management								
Fleet Replacement	\$	21,665	\$ -	\$ 633	\$	633	\$	21,665
Fleet Replacement		64,998	-	1,898		1,898		64,998
Total Fleet Management	\$	86,663	\$ -	\$ 2,531	\$	2,531	\$	86,663
Central Foods								
Central Foods Building Renovations	\$	138,334	\$ -	\$ 4,039	\$	4,039	\$	138,334
Reconstruction of Central Foods		25,511	-	745		745		25,511
Total Central Foods	\$	163,845	\$ -	\$ 4,784	\$	4,784	\$	163,845
Total 2010 Federally Taxable Issue - BABs	\$	17,455,000	\$ -	\$ 509,587	\$	509,587	\$	17,455,000

Serial Bonds 2010 Federally Taxable Issue - Recovery Zone Economic Development Bonds (RZEDBs) (Matures 2025)

		2018	Principal	Interest	Payme	ents		2018
	Beginr	ning Balance	 Payment	First	S	econd	Endi	ng Balance
General Fund								
Community College								
Technology Initiative	\$	2,897	\$ -	\$ 85	\$	85	\$	2,897
Update Master Plan		478	-	14		14		478
Wales Building Renovation		9,160	-	267		267		9,160
Original Boiler Replacement Phase II		33,455	-	977		977		33,455
Feasibility Study		1,944	-	57		57		1,944
Energy Management Improvements		8,047	-	235		235		8,047
Roof Replacement - Phase II		39,977	-	1,167		1,167		39,977
West Gym Bleachers		10,108	-	295		295		10,108
Roadway & Lot Upgrades		4,957	-	145		145		4,957
Roof Replacement III		18,725	-	547		547		18,725
Science Building		19,344	-	565		565		19,344
Alms Building Demo & Site Restoration		17,364	-	507		507		17,364
Direct Digital Control		12,958	-	378		378		12,958
Natural Gas Piping Replacement		16,198	-	473		473		16,198
Total Community College	\$	195,612	\$ -	\$ 5,712	\$	5,712	\$	195,612

	2018 Principal		Interest		2018		
	Begin	ning Balance	Payment	First	Second		Ending Balance
All Other General Fund							
COB - Parking Area Repairs - Design Phase	\$	8,457	\$ -	\$ 247	\$ 247	,	\$ 8,457
Grippen Ice Rink Rehabilitation		19,204	-	561	563		19,204
Watershed Annual Maintenance		2,916	-	85	85	;	2,916
County Buildings Renovations		7,775	-	227	227	,	7,775
County Office Building Carpet		144	-	4	2	Ļ	144
Public Safety Facility		3,881	-	113	113	;	3,881
Systematic Roof Replacement At County		14,254	-	416	416	5	14,254
Electronic Voting Machines		3,916	-	114	114	Ļ	3,916
Fire Radio System Replacement Phase I		19,438	-	567	567	,	19,438
Regional Public Safety Training Facility		2,808	-	82	82	2	2,808
Parks Equipment Replacement		3,499	-	102	102	2	3,499
Parks Surface Rehabilitation		1,292	-	38	38	3	1,292
Forum Repairs/Renovations		1,166	-	34	34	ļ	1,166
Equipment Replacement (FEMA 06/06 Flood)		42,979	-	1,255	1,255	5	42,979
Parks Equipment Replacement (FEMA 06/06 Flood)		136	-	4	4	ļ	136
Watershed Annual Maintenance		3,704	-	108	108	3	3,704
County Buildings Renovations		4,939	-	144	144	ļ	4,939
County Office Building - Parking Area		296,555	-	8,658	8,658	3	296,555
Petroleum Storage Reg. Compliance		3,110	-	91	93		3,110
Public Safety Facility Repairs/Renovations		2,740	-	80	80	)	2,740
Computer Equipment Replacement & Update Technology	/	10,367	-	303	303	}	10,367
Voice Mail System Replacement - Unified		2,432	-	71	7:	-	2,432
Parks Equipment Replacement		907	-	26	20	5	907
Black Creek Security Update At Jail		7,727	-	226	220	5	7,727
Watershed Regulatory Compliance Part 1		5,183	-	151	15:	-	5,183
County Buildings Renovations		5,831	-	170	170	)	5,831
Petroleum Bulk Storage		1,944	-	57	5	7	1,944
Public Safety Facility Repairs/Renovations		2,916	-	85	8	5	2,916
Systematic Roof Replacement At County		5,615	-	164	164		5,615
Network Switches & PC Replacement		31,295	-	914	914		31,295
Parks Equipment Replacement		2,916	-	85	8		2,916
Portable Radio Replacement		1,551	-	45	4		1,551
Replace Financial, HR/Payroll Systems (Software)		72,199	-	2,108	2,108		72,199
Replace Financial, HR/Payroll Systems (Hardware)		10,367	-	303	303		10,367
Parks Upgrade		3,024	-	88	88		3,024
ERP System Phase II		212,843	-	6,214	6,214		212,843
Replace Oil-Water Separator at Fleet		4,082	-	119	119		4,082
External Building Repairs - Front Street Dog Shelter		2,916	-	85	8	5	2,916

Serial Bonds 2010 Federally	Taxable Issue	<ul> <li>Build America Bonds</li> </ul>	(BABs) (Matures 2	2025) Continued

		2018	Principal	Interest	t Paym	ents		2018
	Begi	nning Balance	Payment	 First	9	Second	Enc	ding Balance
Parks Facilities Repairs & Renovations		2,073	-	61		61		2,073
Sheriff's Vehicle Replacement		8,639	-	252		252		8,639
Security at GHJB		3,939	-	115		115		3,939
Employee Timekeeper System/Scheduler		10,691	-	312		312		10,691
System Upgrades and Network Management		23,325	-	681		681		23,325
Tape Library and Computer Equipment		4,924	-	144		144		4,924
Hazardous Materials Response Vehicle		9,719	-	284		284		9,719
Vehicle Replacement		12,958	-	378		378		12,958
Forum Repairs/Renovations		5,831	-	170		170		5,831
Forum Seating		16,198	-	473		473		16,198
Parks Surface Rehabilitation		4,859	-	142		142		4,859
Parks Facilities Repairs and Renovations		3,240	-	95		95		3,240
Parks Vehicle Replacement		3,240	-	95		95		3,240
Total Other General Fund	\$	936,664	\$ -	\$ 27,346	\$	27,346	\$	936,664
Total General Fund	\$	1,132,276	\$ -	\$ 33,058	\$	33,058	\$	1,132,276
County Road								
Highway Reconstruction	\$	7,302	\$ -	\$ 213	\$	213	\$	7,302
Colesville Rd./South St. Bridge Replace./RehabDesign		2,054	-	60		60		2,054
Highway Reconstruction		95,029	-	2,774		2,774		95,029
Bevier St. Bridge Reconstruction		75,306	-	2,199		2,199		75,306
South Street Bridge		13,412	-	392		392		13,412
Bridge Reconstruction		14,541	-	425		425		14,541
Road Reconstruction (FEMA - 06/06 Flood)		3,971	-	116		116		3,971
Bridge Reconstruction (FEMA - 11/06 Flood)		26,500	-	774		774		26,500
Highway Reconstruction/Repair		85,824	-	2,506		2,506		85,824
Repair Highway Culverts & Bridges		24,693	-	721		721		24,693
Highway Fire Alarm Suppression System		1,370	-	40		40		1,370
Highway Reconstruction/Rehabilitation		97,956	-	2,860		2,860		97,956
Colesville Rd. Bridge Replacement		60,728	-	1,773		1,773		60,728
Unanticipated Bridge Repairs		14,578	-	426		426		14,578
2nd Street, Deposit, Drainage		39,307	-	1,148		1,148		39,307
Highway Reconstruction/Rehabilitation		131,885	-	3,850		3,850		131,885
Nanticoke Drive Bridge Reconstruction		34,502	-	1,007		1,007		34,502
Highway Building Renovations		2,592	-	76		76		2,592
Vestal-Endicott Bridge Painting		170,250	-	4,970		4,970		170,250
Unanticipated Bridge/Culvert Repairs		19,438	-	567		567		19,438
Highway Reconstruction/Rehabilitation		144,163	 -	4,209		4,209		144,163
Total County Roads	\$	1,065,401	\$ -	\$ 31,106	\$	31,106	\$	1,065,401

	Begin	2018 ning Balance		Principal Payment		Interest First	ents econd	End	2018 ing Balance
Road Machinery									
Highway Equipment Replacement	\$	13,346	\$	-	\$	390	\$ 390	\$	13,346
Highway Equipment Replacement		18,142		-		530	530		18,142
Highway Equipment Replacement		51,380		-		1,500	1,500		51,380
Highway Vehicles Replacement		9,913		-		289	289		9,913
Highway Equipment Replacement		65,116		-		1,901	1,901		65,116
Total Road Machinery	\$	157,897	\$	-	\$	4,610	\$ 4,610	\$	157,897
Library									
Computer Replacement - Public - Phase I	\$	635	\$	-	\$	19	\$ 19	\$	635
Computer Replacement - Staff - Phase I		227		-		7	7		227
Computer Replacement - Staff - Phase II		309		-		9	9		309
Parking Lot Surface Treatment		428		-		12	12		428
Replacement of Decker Room Carpet		661		-		19	19		661
Security Cameras		145		-		4	4		145
Library Improvements & Renovations		3,043		-		89	89		3,043
Total Library	\$	5,448	\$	-	\$	159	\$ 159	\$	5,448
Veterans' Arena									
Arena Primary Electric Repairs	\$	2,916	\$	-	\$	85	\$ 85	\$	2,916
Arena Repairs/Renovations		1,296		-		38	38		1,296
Arena Repairs/Renovations		3,110		-		91	91		3,110
Arena Window Replacement - Wall At North End		27,431		-		801	801		27,431
Arena Repairs/Renovations		3,888		-		113	113		3,888
Arena Roof Systems Repair/Resurfacing		7,775		-		227	227		7,775
Arena Spotlights		1,166		-		34	34		1,166
Arena (Safety) Improvements		25,917		-		757	757		25,917
Arena Bathroom Renovations for ADA		4,859		-		142	142		4,859
Arena Repairs/Renovations		9,719		-		284	284		9,719
Total Veterans' Arena	\$	88,077	\$	-	\$	2,572	\$ 2,572	\$	88,077
En-Joie Golf Course									
Golf Course Reconstruction	\$	7,913	<u>\$</u> \$	_	\$ \$	231	\$ 231	\$	7,913
Total En-Joie Golf Course	\$	7,913	\$	-	\$	231	\$ 231	\$	7,913

		2018	Pr	rincipal	Interes	t Payme	ents		2018
	Begin	ning Balance	Pa	ayment	First	S	econd	Endi	ng Balance
Transit									
Intermodal Transit Terminal	\$	130,161	\$	-	\$ 3,800	\$	3,800	\$	130,161
5 - 24 Passenger Buses		34,270		-	1,000		1,000		34,270
Transit Building Renovations		9,071		-	265		265		9,071
Total Transit	\$	173,502	\$	-	\$ 5,065	\$	5,065	\$	173,502
Willow Point									
WPNH Room Renovations	\$	18,811	\$	-	\$ 549	\$	549	\$	18,811
New 380 Bed Facility		33,692		-	984		984		33,692
New Electrical Beds		4,643		-	136		136		4,643
WPNH Resident Contained Smoking Area		3,888		-	113		113		3,888
HVAC Repairs		6,479		-	189		189		6,479
Kiosk Stations		3,110		-	91		91		3,110
Resident Furniture & Room Care Equipment		1,555		-	45		45		1,555
WPNH Renovations And Repairs		7,581		-	221		221		7,581
HVAC Replacement/Repairs		7,289		-	213		213		7,289
Therapy Module - Software & Hardware		1,396		-	41		41		1,396
WPNH Building Improvements		4,769		-	139		139		4,769
Total Willow Point	\$	93,213	\$	-	\$ 2,721	\$	2,721	\$	93,213
Solid Waste									
Landfill Construction	\$	4,752	\$	-	\$ 139	\$	139	\$	4,752
Leachate Treatment Plant Outfall		68,721		-	2,006		2,006		68,721
SEIS Options For Section IV Access		5,951		-	174		174		5,951
Colesville Landfill Remediation (Part 2)		13,788		-	403		403		13,788
Colesville Landfill Remediation (Part 2)		6,220		-	182		182		6,220
Design Section III Closure		16,522		-	482		482		16,522
Landfill Rain Cap Section IV		12,311		-	359		359		12,311
Scale House Road And Facility		120,708		-	3,524		3,524		120,708
Solid Waste Management Plan Update		9,719		-	284		284		9,719
Landfill Road Reconstruction		151,182		-	4,414		4,414		151,182
Colesville Landfill Remediation (Part 2)		13,120		-	383		383		13,120
Construction of Section II & III Closure		31,100		-	908		908		31,100
Colesville Landfill Remediation		16,198		-	473		473		16,198
Total Solid Waste	\$	470,292	\$	-	\$ 13,731	\$	13,731	\$	470,292

		2018	Principal	Interest	t Paym	ents		2018
	Begir	nning Balance	Payment	First		Second	Enc	ling Balance
Aviation								
Airport Parking Lot Rehabilitation	\$	55,562	\$ -	\$ 1,622	\$	1,622	\$	55,562
Airport Corporate Hangar Improvements		28,867	-	843		843		28,867
Terminal Building Rehab.		5,831	-	170		170		5,831
Snow Removal Equipment		968	-	28		28		968
Terminal Building Improvements		23,325	-	681		681		23,325
T-Hangar Improvements		48,594	-	1,419		1,419		48,594
North Apron Rehabilitation Phase I		32,396	-	946		946		32,396
Main Apron Rehabilitation-Reconstruction		40,495	-	 1,182		1,182		40,495
Total Aviation		236,038	 -	 6,891		6,891		236,038
Fleet Management								
Fleet Replacement	\$	4,320	\$ -	\$ 126	\$	126	\$	4,320
Fleet Replacement		12,958	-	378		378		12,958
Total Fleet Management	\$	17,278	\$ -	\$ 504	\$	504	\$	17,278
Central Foods								
Central Foods Building Renovations	\$	27,579	\$ -	\$ 805	\$	805	\$	27,579
Reconstruction of Central Foods		5,086	 -	148		148		5,086
Total Central Foods	\$	32,665	\$ -	\$ 953	\$	953	\$	32,665
Total 2010 Federally Taxable Issue - RZEDBs	\$	3,480,000	\$ -	\$ 101,601	\$	101,601	\$	3,480,000

## Serial Bonds 2011 Issue (Matures 2019)

		2018	Principal	Interes	t Payme	ents		2018
	Begir	nning Balance	Payment	First	5	Second	Enc	ling Balance
General Fund								
Community College								
Student Activities/Athletic Facility	\$	852,057	\$ 276,904	\$ 11,879	\$	8,273	\$	291,903
All Other General Fund								
Public Safety Facility	\$	100,264	\$ 32,584	\$ 1,398	\$	974	\$	34,349
GHJB Reno/Construct Annex		1,581,524	513,969	22,048		15,356		541,808
Reconstruct Gov't Plaza Deck		213,809	69,484	2,981		2,076		73,248
Network Upgrade & Equipment Replace		24,954	8,110	348		242		8,549
DMV Building Acquisition		38,582	12,538	538		375		13,218
COB Elevator Upgrade		41,889	13,613	584		407		14,351
COB Fire Alarm System Replacement		62,834	20,420	876		610		21,526
Forum Roof System Replacement		211,774	 68,823	 2,952		2,056	_	72,551
Total Other General Fund	\$	1,536,089	\$ 756,489	\$ 22,096	\$	11,694	\$	779,600
Total General Fund	\$	2,111,242	\$ 1,039,739	\$ 30,369	\$	16,072	\$	1,071,503
County Road								
Highway Reconstruction/Rehabilitation	\$	411	\$ 134	\$ 6	\$	4	\$	141
Highway Reconstruction/Rehabilitation		31,505	10,239	439		306		10,793
Bridge Cleaning & Painting		21,146	6,872	295		205		7,244
Bridge Reconstruction/Rehabilitation		75,657	24,587	1,055		735		25,919
Highway Reconstruction		62,592	20,341	873		608		21,443
Highway Reconstruction/Rehabilitation		334,370	108,665	4,662		3,247		114,551
Highway Reconstruction/Rehabilitation		372,350	121,007	5,191		3,615		127,562
Federal Bridge Aid Program		335,117	108,907	4,672		3,254		114,807
Highway Reconstruction/Rehabilitation		418,893	136,133	5,840		4,067		143,507
Total County Roads	\$	1,115,156	\$ 549,189	\$ 16,042	\$	8,490	\$	565,967
Road Machinery					•			
Highway Maintenance Facility	\$	83,586	\$ 27,164	\$ 1,165	\$	812	\$	28,635
Highway Equipment Replacement		34,658	11,263	483		337		11,873
Highway Equipment Replacement		112,186	36,459	1,564		1,089		38,433
Total Road Machinery	\$	155,544	\$ 76,603	\$ 2,237	\$	1,184	\$	78,941

#### Serial Bonds 2011 Issue (Matures 2019) Continued

		2018	Principal	Interes			_	2018
	Begir	ning Balance	Payment	 First		Second	Enc	ling Balance
Transit								
Transit Coach Replacement	\$	4,384	\$ 1,425	\$ 61	<u></u> \$	43	<u></u>	1,502
Total Transit	\$	4,384	\$ 1,457	\$ 43	\$	23	\$	1,502
Willow Point								
Parking Lot Construction	\$	88,684	\$ 28,821	\$ 1,236	\$	861	\$	30,382
Resident Lift Program Equipment		18,617	6,050	260		181		6,378
WPNH Building Feasibility Study		24,512	7,966	342		238		8,397
Total Willow Point	\$	131,813	\$ 43,819	\$ 1,280	\$	677	\$	45,157
Solid Waste								
Leachate Treatment Facility	\$	10,734	\$ 3,488	\$ 150	\$	104	\$	3,678
Landfill Gas Recovery System		36,706	11,929	512		356		12,575
Leachate Storage Tank Design		5,244	1,704	73		51		1,797
Landfill Water Supply		1,358,911	441,623	18,945		13,195		465,544
Landfill Public Sewer System		110,542	35,924	1,541		1,073		37,870
Salt/Sand Storage Facility		30,480	9,906	425		296		10,442
Landfill Equipment		229,182	74,480	3,195		2,225		78,515
Landfill New Construction		442,166	143,697	 6,164		4,293		151,480
Total Solid Waste	\$	2,223,965	\$ 739,313	\$ 21,594	\$	11,428	\$	761,901
Aviation								
Airport Utility Enhancement	\$	14,680	\$ 4,771	\$ 205	\$	143	\$	5,029
Total Aviation	\$	14,680	\$ 4,880	\$ 143	\$	75	\$	5,029
Total 2011 Issue	\$	5,756,784	\$ 2,455,000	\$ 71,706	\$	37,952	\$	2,530,000

#### Serial Bonds 2013 Issue (Matures 2017)

	<b>D</b>	2018		Principal			t Paymer			018
General Fund	Begin	ning Balance		Payment		First	Se	econd	Ending	g Balance
Community College	ć	22.120	ć	22.120	ć	662	ć		~	
Student Activities/Athletic Facility	\$	33,136	\$	33,136	\$	663	\$	-	\$	-
Roof Replacement Phase I		34,063		34,063		681		-		-
Original Boiler Replacement Phase I		21,723		21,723		434		-		-
Total Community College	\$	88,922	\$	88,922	\$	1,778	\$	-	\$	-
All Other General Fund	*	40 747	*	40 7 47		0.75				
COB Elevator Controls Upgrade	\$	13,747	\$	13,747	\$	275	\$	-	\$	-
COB Fire Alarm System Replacement		21,733		21,733		435		-		-
Communications Van Replacement		4,668		4,668		93		-		-
Parks Equipment Replacement		15,444		15,444		309		-		-
Federal EPA Oil Spill Plan Compliance		14,632		14,632		293		-		-
County Buildings Renovations		23,515		23,515		470		-		-
Microwave System Replacement		58,529		58,529		1,171		-		-
Computer Equipment Replacement Phase IV		39,715		39,715		794		-		-
Watershed Reconstruction Repair		7,838		7,838		157		-		-
County Buildings Renovations		26,128		26,128		523		-		-
COB - Parking Area Repairs - Design Phase		18,079		18,079		362		-		-
Systematic Roof Replacement At County Facilities		62,707		62,707		1,254		-		-
Vehicle Locator System		36,416		36,416		728		-		-
Computer Equipment Replacement & Update Technology		79,953		79,953		1,599		-		-
Grippen Ice Rink Rehabilitation		10,452		10,452		209		-		-
Parks Equipment Replacement		19,335		19,335		387		-		-
Parks Playground Equipment and Shelters		15,677		15,677		314		-		-
Parks Surface Rehabilitation		17,768		17,768		355		-		-
Emergency Surveillance Equipment Improvements		5,354		5,354		107		-		-
Electronic Document Mgt. System - DSS		25,051		25,051		501		-		-
County Buildings Renovations Equipment		6,271		6,271		125		-		-
Western Broome Senior Citizen Center		12,332		12,332		247	-	-		-
Total Other General Fund	\$	535,344	\$	535,344	\$	10,708	\$	-	\$	-
Total General Fund	\$	624,266	\$	624,266	\$	12,486	\$	-	\$	-

#### Serial Bonds 2013 Issue (Matures 2017) Continued

	2018 Beginning Balance		·	Principal	Interes	Interest Payments			018
	Begin	ning Balance		Payment	First	Se	cond	Ending	g Balance
County Road									
Highway Recon./Rehab. Caldwell Hill Rd.	\$	15,503	\$	15,503	\$ 310	\$	-	\$	-
Road Reconstruction/Rehabilitation		14,523		14,523	290		-		-
Highway Reconstruction		95,114		95,114	1,902		-		-
Highway Reconstruction		6,124		6,124	122		-		-
Bridge Repair and Culvert Replacement/Recon.		3,933		3,933	79		-		-
Colesville Rd./South St. Bridge Replace./Rehab Design		5,281		5,281	106		-		-
Total County Roads	\$	140,478	\$	140,478	\$ 2,809	\$	-	\$	-
Road Machinery									
Highway Equipment Replacement	\$	5,258	\$	5,258	\$ 105	\$	-	\$	-
Highway Equipment Replacement		41,099		41,099	822		-		-
Highway Equipment Replacement		23,451		23,451	469		-		-
Highway Equipment Replacement		96,003		96,003	1,920		-		-
Total Road Machinery	\$	165,811	\$	165,811	\$ 3,316	\$	-	\$	-
Library									
DYNIX Upgrade	\$	3,923	\$	3,923	\$ 78	\$	-	\$	-
Total Library	\$	3,923	\$	3,923	\$ 78	\$	-	\$	-
Transit									
Electronic Fare Box Replacement	\$	12,820	\$	12,820	\$ 256	\$	-	\$	-
Total Transit	\$	12,820	\$	12,820	\$ 256	\$	-	\$	-

#### Serial Bonds 2013 Issue (Matures 2017) Continued

	Bogir	2018 Ining Balance	Principal Payment	Interest First	: Paymen	its cond		018 ; Balance
Willow Point	Degi	Ining Dalance	 rayment	 11130			Linding	balance
Parking Lot Construction	\$	261	\$ 261	\$ 5	\$	-	\$	-
Replacement of Chillers and Cooling Towers		3,202	3,202	64		-		-
Generator Replacement		687	687	14		-		-
Nurses Stations Renovations		1,038	1,038	21		-		-
WPNH Med Room Renovation		3,431	3,431	69		-		-
Total Willow Point	\$	8,619	\$ 8,619	\$ 173	\$	-	\$	-
Solid Waste								
Landfill Gas Recovery Facility	\$	64,334	\$ 64,334	\$ 1,287	\$	-	\$	-
Landfill Public Water Supply		254,111	254,111	5,082		-		-
Landfill Public Sewer System		9,291	9,291	186		-		-
Landfill Construction		302,092	302,092	6,042		-		-
Partial Landfill Closure		197,323	197,323	3,946		-		-
Landfill Property Acquisition		2,634	2,634	53		-		-
Total Solid Waste	\$	829,785	\$ 829,785	\$ 16,596	\$	-	\$	-
Aviation								
Airport Utility Enhancement	\$	26,910	\$ 26,910	\$ 538	\$	-	\$	-
Airport Utility Enhancement Project, Phase II		28,925	28,925	 579		-		-
Total Aviation	\$	55,835	\$ 55,835	\$ 1,117	\$	-	\$	-
Fleet Management								
Fleet Replacement	\$	20,939	\$ 20,939	\$ 419	\$	-	\$	-
Fleet Replacement		71,087	 71,087	1,422		-		-
Total Fleet Management	\$	92,026	\$ 92,026	\$ 1,841	\$	-	\$	-
Central Foods								
Renovations For Structural Improvements	\$	16,437	\$ 16,437	\$ 329	\$	-	\$	-
Total Central Foods	\$	16,437	\$ 16,437	\$ 329	\$	-	\$	-
Total 2013 Issue	\$	1,950,000	\$ 1,950,000	\$ 39,001	\$	-	\$	-

#### Serial Bonds 2016 Issue (Matures 2035)

	2018		Principal		Interes	t Paym	ents	2018		
	Begi	nning Balance	F	Payment	First		Second	En	ding Balance	
General Fund										
Community College										
Science Building	\$	530,044	\$	17,021	\$ 12,340	\$	6,069	\$	513,023	
Wales Building Upgrades		145,564		4,674	3,389		1,667		140,890	
Roofs Replacement IV		83,459		2,680	1,943		956		80,779	
Total Community College	\$	759,067	\$	24,375	\$ 17,672	\$	8,692	\$	734,692	
All Other General Fund										
COPS Advance Refunding	\$	9,305,000	\$	298,804	\$ 216,634	\$	106,546	\$	9,006,196	
Watershed Regulatory Compliance		112,000		3,597	2,608		1,282		108,403	
Courthouse Air Handler Replacement		136,675		4,389	3,182		1,565		132,286	
Systematic Roof Replacement at County		65,826		2,114	1,533		754		63,712	
Watershed Annual Maintenance		36,972		1,187	861		423		35,785	
Courthouse Steps		50,000		1,606	1,164		573		48,394	
Spill Prevention/Petroleum Bulk Storage		39,286		1,262	915		450		38,024	
Watershed Annual Maintenance		44,799		1,439	1,043		513		43,360	
Watershed Regulatory Compliance		135,000		4,335	3,143		1,546		130,665	
County Buildings Renovations		149,711		4,807	3,486		1,714		144,904	
Systematic Roof Replacement - County Buildings		73,332		2,355	1,707		840		70,977	
County Building Renovations		3,884		125	90		44		3,759	
Forum Repairs/Renovations		150,000		4,817	3,492		1,718		145,183	
Otsiningo Bathroom		65,316		2,097	1,521		748		63,219	
Parks Facilities Repairs & Renovations		37,750		1,212	879		432		36,538	
Total Other General Fund	\$	10,405,551	\$	334,146	\$ 242,258	\$	119,148	\$	10,071,405	
Total General Fund	\$	11,164,618	\$	358,521	\$ 259,930	\$	127,840	\$	10,806,097	

## Serial Bonds 2016 Issue (Matures 2035) Continued

		2018	F	Principal	Interest	Paym	ents		2018
	Begir	ning Balance	F	Payment	First	9	Second	Enc	ling Balance
County Road									
Highway Reconstruction/Rehabilitation	\$	3,105	\$	100	\$ 72	\$	36	\$	3,005
Highway Reconstruction/Rehabilitation		1,476,742		47,421	34,381		16,909		1,429,321
Killawog Rd & Oregon Hill Rd Bridges		407,614		13,089	9,490		4,667		394,525
Unanticipated Bridge/Culvert Repairs		220,801		7,090	5,141		2,528		213,711
West Hill Rd Bridge Rehabilitation/Scour		134,934		4,333	3,141		1,545		130,601
Highway Reconstruction/Rehabilitation		1,631,662		52,396	37,988		18,683		1,579,266
Unanticipated Bridge/Culvert Repairs		229,080		7,356	5,333		2,623		221,724
Total County Roads	\$	4,103,938	\$	131,785	\$ 95,545	\$	46,991	\$	3,972,153
Road Machinery									
Highway Equipment Replacement	\$	21,824	\$	701	\$ 508	\$	250	\$	21,123
Highway Equipment Replacement		332,883		10,690	7,750		3,812		322,193
Highway Equipment Replacement		604,991		19,428	14,085		6,927		585,563
Total Road Machinery	\$	959,698	\$	30,819	\$ 22,343	\$	10,989	\$	928,879
Vet Veterans' Arena									
Arena Repairs/Renovations	\$	89,582	\$	2,877	\$ 2,086	\$	1,026	\$	86,705
Repair/Replace Arena HVAC Equipment		255,858		8,216	5,957		2,930		247,642
Total Veterans' Arena	\$	345,440	\$	11,093	\$ 8,043	\$	3,956	\$	334,347
Transit									
Intermodal Transit Terminal	\$	454,160	\$	14,584	\$ 10,574	\$	5,200	\$	439,576
Total Transit	\$	454,160	\$	14,584	\$ 10,574	\$	5,200	\$	439,576

#### Serial Bonds 2016 Issue (Matures 2035) Continued

	2018		Principal		Interest Payme			yments		2018	
	Begi	inning Balance		Payment		First		Second	En	ding Balance	
Solid Waste											
Scale House Road And Facility	\$	22,140	\$	711	\$	515	\$	254	\$	21,429	
Landfill Road Reconstruction		82,972		2,664		1,932		950		80,308	
Construction of Section II & III Closure		1,187,973		38,148		27,658		13,603		1,149,825	
Landfill Equipment		121,822		3,912		2,836		1,395		117,910	
Design/Construction Review for Section IV Cells II & III		306,744		9,850		7,141		3,512		296,894	
Colesville Landfill Remediation		382,371		12,279		8,902		4,378		370,092	
Construction Section IV Cell II		2,452,296		78,748		57,093		28,080		2,373,548	
Design & Construction Review Section IV Cells III & IV		88,488		2,842		2,060		1,013		85,646	
Landfill Groundwater Remediation Feasibility Study		242,050		7,773		5,635		2,772		234,277	
Total Solid Waste	\$	4,886,856	\$	156,927	\$	113,772	\$	55,957	\$	4,729,929	
Aviation											
Hangar Improvements	\$	27,881	\$	895	\$	649	\$	319	\$	26,986	
Rental Car Service Facility Replacement		167,409		5,376		3,898		1,917		162,033	
Total Aviation	\$	195,290	\$	6,271	\$	4,547	\$	2,236	\$	189,019	
Total 2016 Issue	\$	22,110,000	\$	710,000	\$	514,754	\$	253,169	\$	21,400,000	

#### Bond Anticipation Notes Issue Date 5/4/17 Maturity Date 5/4/18

		nount standing		Amount Outstandir
ll Other General Fund			All Other General Fund - Continued	Outstandin
14 Digitize Permanent Records	\$	67,000	17 Replace Civil Division System	\$ 105,0
17 Voting Machine Replacements	*	220,000	17 Vehicle Replacement	225,0
13 Computer Equipment Replacement/Update Technology		190,930	15 Forum Repairs/Renovations	15,0
14 Computer Equipment Replacement/Update Technology		495,490	12 Parks Surface Rehabilitation	53,7
15 Computer Hardware & Software Replace/Update		556,000	14 Farmers Market Construction	692,1
15 Dark Fiber Installation		716,667	14 Parks Equipment (Bobcat)	35,9
16 Computer Equipment Replacement/Update Technology		512,000	14 Parks Equipment Replacement	49,6
17 Computer Equipment Replacement/Update Technology		450,000	14 Parks Equipment Repairs & Renovations	19,9
11 Spill Prevention/Petroleum Bulk Storage		96,000	15 Otsiningo Pond Loop Trail Project	43,3
12 County Buildings Energy Efficiency		45,381	15 Parks Facilities Repairs & Renovations	21,6
13 Watershed Hazard Mitigation Studies		40,000	15 Parks Surface Rehabilitation	21,6
13 Watershed Annual Maintenance		52,650	15 Parks Vehicle Replacement	33,7
13 County Building Renovations		97,262	16 Parks Facilities Repair & Renovation	81,0
14 Watershed Annual Maintenance		45,500	16 Parks Mower Replacement	72,0
14 Watershed Annual Mannehance		157,740	16 Parks Surface Rehabilitation	72,0
14 County Building Renovations 14 Systematic Roof Replacement at County Facilities		120,000	17 Parks Facility Repairs & Renovation	75,0
14 South Otsiningo Trail		69,126	12 Update Tax Receivable Database	18,6
15 Watershed Annual Maintenance		52,000	14 Stormwater Infrastructure	62,9
		418,500	Total All Other General Fund	\$ 14,816,5
15 Resurface Public Safety Facility Parking Lot 15 Senior Centers Parking Lot Repairs		120,000	Total All Other General Fund	Ş 14,010,5
<b>U</b> .		120,000	Community College (BCC)	
15 Systematic Roof Replacement at County Facilities		67,500	09 Science Building	\$ 5,964,4
16 Watershed Annual Maintenance			09 Roof Replacement III	
16 Construction Equipment Replacement		205,333	11 Hazardous Materials	17,6 113,3
16 County & Family Court Annex Repairs/Renovations		166,564		
16 Renovations County Buildings		160,000	11 Wales Building Upgrades	1,126,3
16 Systematic Roof Repairs at County Facilities		393,998	12 Electrical Infrastructure	155,8
16 Public Safety Facility Electric		191,445	12 HVAC Upgrades/Replacement	208,7
17 County Regulatory/Environmental Compliance/Maintenance		130,000	12 Roofs Replacement IV	8,8
17 Watershed Site 9A Compliance Upgrade Design/Permit		230,000	12 Water & Sewer Renovations/Upgrades	217,9
17 County Building Renovations		150,000	13 Sidewalks, Roadways, & Other Parking Lots	36,3
17 Public Safety Facility Repairs/Renovation		150,000	14 HVAC & Roof Critical Replacements	183,4
17 Systematic Roof Repairs at County Facilities		400,000	14 Master Plan Update	60,0
14 Uninterruptible Power Supply (UPS) Replacement - 911		48,000	13 Music Suite Renovations	223,8
15 OES Land Purchase		186,666	15 Downtown Campus Phase I	2,410,7
15 OES Tower Site Land Preparation		160,000	15 Electrical Infrastructure II	140,0
16 Public Safety Communications System Upgrade		600,000	15 Simulated Clean Room and Equipment	803,0
14 Conversion of Gym to Dormitory		1,381,810	16 Downtown Campus Phase II	2,588,0
14 Sheriff Medical Addition		3,502,726	16 Core Building Rehab Phase I	3,927,3
15 Road Patrol In-Car IT Upgrades		27,524	17 Geothermal Heating & Cooling	390,4
15 Vehicle Replacement		83,333	Total Community College	\$ 18,576,4
16 Vehicle Replacement		155,000	Table Concertifiers 1	¢
17 Body Armor Vests		78,000	Total General Fund	\$ 33,392,9

#### Bond Anticipation Notes Issue Date 5/4/17 Maturity Date 5/4/18

	Amount utstanding		Amount utstanding
Aviation	 0	Solid Waste	 0_
03 Airport Utility Enhancement Project, Phase II	\$ 320,337	11 Colesville Landfill Remediation	\$ 57,000
10 Hangar Improvements	101,700	12 Design & Construction Review Section IV Cells III & IV	665,971
12 Rental Car Service Facility Replacement	2,144,363	12 Landfill Groundwater Remediation Feasibility Study	51,619
13 West Apron Rehab Construction	162,272	14 Construction of Section IV Cell III	3,220,000
13 North Apron Rehab Phase 2 Design	6,000	14 Construction of Sewer Line	5,713,014
13 Geothermal Project	159,736	14 Landfill Equipment	626,375
14 Security Improvements	32,850	14 Landfill Gas Collection System	187,217
15 North Apron Rehab-Phase II-Construction	35,165	15 Colesville Landfill Remediation	84,042
15 Taxiway H & K Rehab/Extension Design	5,000	17 Excavation of Section IV, Cell IV	500,000.0
16 Snow Removal Equipment Replacement	35,000	17 Leachate Plant Modification	100,000.0
16 Runway 16 Rehab/Construction	599,000	17 Section V Plan & Permit Modification	300,000.0
17 Master Plan Update	5,800	Total Solid Waste Fund	\$ 11,505,238
Total Aviation Fund	\$ 3,607,223		
		Road Machinery	
Veteran's Arena		13 Highway Equipment Replacement	\$ 486,574
12 Repair/Replace Arena HVAC Equipment	\$ 6,811	14 Highway Equipment Replacement	517,372
13 Arena Seating	14,384	15 Highway Equipment Replacement	711,215
14 Arena Efficiency Project	878,131	16 Highway Equipment Replacement	840,000
14 Arena Improvement Project	273,805	17 Highway Equipment Replacement	960,000
16 Arena Security Upgrades	70,000	Total Road Machinery Fund	\$ 3,515,161
Total Veteran's Arena Fund	\$ 1,243,131		
· · · · · · · · · · · · · · · · · · ·		Fleet Management	
Transit		15 DPW - Fleet Replacement	\$ 83,333
13 Transit Coach Replacement	\$ 119,779	16 DPW - Fleet Replacement	196,667
14 Purchase of Service Vehicle	27,719	Total Fleet Management Fund	\$ 280,000
16 Parking Lot Pavement/Expansion	225,000		
Total Transit Fund	\$ 372,498		

#### Bond Anticipation Notes Issue Date 5/4/17 Maturity Date 5/4/18

Amount	Amount
Outstanding	Outstanding

County Road		Willow Point Nursing Home	
11 Killawog Rd & Oregon Hill Rd Bridges	\$ 14,000	13 Betterment & Improvements	\$ 23,812
12 Airport Road Reconstruction - Design	131,429	13 Sprinkler System	812,743
12 East Windsor Rd. Bridge	155,966	14 Betterment & Improvements	81,600
13 Highway Reconstruction/Rehabilitation	1,648,675	15 Nurse Call System	135,000
13 Killawog Rd Bridge Replacement	488,074	16 Betterments & Improvements	99,000
13 River Rd Bridge Replacement Design	130,228	16 Equipment & Furnishings Replacement	10400
13 Unanticipated Bridge/Culvert Repairs	179,841	16 Portable Oxygen Concentrators	40,400
14 Highway Reconstruction/Rehabilitation	1,800,000	16 Roofing Replacement	70,000
14 Hooper Rd Bridge Rehab - Construction	20,971	16 Therapy Room	65,333
14 Unanticipated Bridge/Culvert Repairs	340,000	17 HVAC Upgrades & Improvements	500,000
14 East Windsor Rd. Bridge	722,683	17 Roofing Replacements	400,000
15 Highway Reconstruction/Rehabilitation	1,950,198	Total Willow Point Nursing Home	\$ 2,238,288
15 County Bridge and Culvert Flag Repairs	359,969		
15 Ganoungton Rd. Culvert Replacement	272,550		
15 River Rd. Bridge Rehab. (Construction)	86,053		
15 Bridge Structural Steel Cleaning/Painting - Design	78,114		
16 Highway Reconstruction/Rehabilitation	3,156,333		
16 Airport Rd Four Lane Road Rehab/Construction	560,000		
16 Bridge Structural Steel Cleaning/Painting	256,500		
16 County Bridge & Culvert Flag Repairs	380,000		
17 Highway Reconstruction/Rehabilitation	2,776,902		
17 County Bridge & Culvert Flag Repairs	380,000		
17 Old Route 17 Bridge (BIN 3349850) Design	120,000		
17 Upper Lisle Rd. Bridge Design (BIN 3349680)	31,000		
17 Oregon Hill Rd. Bridge (BIN 3349520)	 100,000		
Total County Road	\$ 16,139,486		

Total Bond Anticipation Notes

\$ 72,294,000

# Bond Anticipation Notes Payment Schedule

					Principal Paydown	Interest Due	
Project Title	Fund	Department		5/4/2017		5/4/2018	5/4/2018
General	1010	91000099	\$	14,816,561	\$	2,466,249	\$ 370,414
General BCC	1010	91000099		18,576,414		1,194,232	464,410
Total General Fund			\$	33,392,975	\$	3,660,481	\$ 834,824
Arena	3110	39020008		1,243,131		112,665	31,078
County Road	3120	29010505		16,139,486		1,270,723	403,487
Road Machinery	3160	30020305		3,515,161		367,908	87,879
Aviation	2010	28040005		3,607,223		237,673	90,181
Solid Waste	2020	38020007		11,505,238		624,208	287,631
Transit	2040	31010505		372,498		98,750	9,313
Willow Point NH	2050	27040004		2,238,288		355,253	55,957
Fleet Management	2070	09020001		280,000		181,667	7,000
Total All Funds			\$	72,294,000	\$	6,909,328	\$ 1,807,350

469

#### Statement of Authorized Unissued Debt For Current Capital Projects

Carriel Dan da	Resolution	Debt Authorized		Debt nborrowed
Serial Bonds Arena/Forum	Resolution	 Authonzeu	0	nborroweu
Arena Security Upgrades	17-116	\$ 75,000	\$	5,000
Aviation				
Airport Utility Enhancement Project, Phase II	03-179, 14-122	\$ 850,000	\$	84
North Apron Rehab-Phase II-Design	13-569	237,500		39,988
Geothermal Energy Improvement Project	13-569	350,000		5,400
Security Improvements	15-73	1,066,356		141,738
Sustainable Management Plan	15-73	130,000		12,560
Environmental for MPU Project - EA	14-558	150,000		150,000
North Apron Rehab-Phase II-Construction	14-558	2,404,570		260,278
Taxiway H & K Rehab/Extension Design	14-558	350,000		345,000
Airport Wildlife Hazard Assessment Study	16-76	75,000		75,000
Snow Removal Equipment Replacement	15-403	650,000		650,000
Taxiway H&K Rehab/Ext - Design	15-403	350,000		315,000
Aviation SRE Equipment Replacement	17-116	11,388,054		7,483,882
Master Plan Update	16-425	650,000		650,000
	16-425	800,000		794,200
Broome Community College				
Science Building	08-744, 11-543	\$ 21,942,696	\$	882,265
Electrical Infrastructure	11-549	500,000		82,713
Sidewalks, Roadways & Other Parking Lots	12-568	500,000		276,757
HVAC & Roof Critical Replacements	13-570	500,000		8,169
Music Suite Renovations	13-569	500,000		58,883
Downtown Campus Phase I	14-558	6,175,000		3,202,204
Electrical Infrastructure II	14-558	350,000		175,000
Simulated Clean Room and Equipment	14-558	2,813,000		2,000,000
Downtown Campus Phase II	15-403	8,675,000		6,087,000
Core Building Rehab Phase I	17-116	7,300,000		3,204,153
Geothermal Heating & Cooling	16-425	780,875		390,437
County Clerk				
Digitize Permanent Records	13-570	\$ 200,000	\$	13,000
Digitize Permanent Records	14-558	50,000		30,000
Digitize Permanent Records	16-425	25,000		25,000

#### Statement of Authorized Unissued Debt For Current Capital Projects

			Debt		Debt
Serial Bonds	Resolution		Authorized	U	Inborrowed
County Road	13-570	\$		\$	111 000
Hooper Rd Bridge Rehab - Construction South Street Bridge Rehab - Construction	13-570	Ş	1,892,854 1,400,000	Ş	111,888
River Rd. Bridge Rehab. (Construction)	13-570		2,217,000		247,596 903,665
Airport Rd Four Lane Road Rehab/Construction	14-558 15-403, 16-77		8,700,000		1,997,219
•	15-403, 16-77		1,385,000		629,636
Bridge Structural Steel Cleaning/Painting	16-425		2,777,000		98
Highway Reconstruction/Rehabilitation County Bridge & Culvert Flag Repairs	16-425		450,000		70,000
Old Route Bridge (BIN 3349850) Design	16-425		283,000		163,000
Upper Lisle Rd. Bridge Design (BIN 3349680)	16-425		79,000		48,000
Oregon Hill Rd. Bridge (BIN 3349520)	16-425		1,400,000		1,300,000
Juneberry Rd. Bridge (BIN 3349740) Design	*		290,000		290,000
Julieberry Na. Bridge (Bird 3343740) Design			250,000		250,000
DPW-Fleet					
DPW - Fleet Replacement	16-425	\$	250,000	\$	250,000
Emergency Services					
Public Safety Communications System Upgrade	17-116	\$	2,000,000	\$	1,400,000
Information Technology					
Computer Equipment Replacement/Update	11-549	\$	650,000	\$	9,501
Dark Fiber Installation	16-76		1,175,000		175,000
Computer Equipment Replacement/Update	15-403		1,000,000		360,000
Computer Equipment Replacement/Update	16-425		1,000,000		550,000
Parks and Recreation					
Otsiningo Stage Construction	16-425		200,000		200,000
PW-Buildings & Grounds					
Systematic Roof Repairs at County Facilities	15-403, 17-116	\$	450,000	\$	32,825
Stormwater Infrastructure	14-45		1,120,100.00		364,889
Public Safety Facility Electric	17-116		200,000.00		8,555
County Regulatory/Environmental Compliance/Maintenance	16-425		150,000.00		20,000
Watershed Site 9A Compliance Upgrade Design/Permit	16-425		400,000.00		170,000

#### Statement of Authorized Unissued Debt For Current Capital Projects

Serial Bonds	Resolution		Debt Authorized		Debt nborrowed
Public Transportation					
Purchase of Four (4) Clean Diesel Transit Buses	14-558, 16-76	\$	1,752,000	\$	1,752,000
Parking Lot Pavement/Expansion	15-403 & 17-116		355,000		105,000
Purchase of Two (2) Clean Diesel Transit Buses	15-403, 17-116		1,314,000		1,314,000
Purchase of Three (3) Clean Diesel Transit Buses	16-425		1,320,000		1,320,000
Solid Waste					
Construction of Sewer Line	13-570, 15-119	\$	10,550,000	\$	497,000
Landfill Gas Collection System	14-45		2,500,000		1,829,486
Colesville Landfill Remediation	14-558		100,000		9,000
Colesville Landfill Remediation	15-403		100,000		100,000
Landfill Equipment	16-425		500,000		500,000
Leachate Plant Modification	16-425		450,000		350,000
Willow Point Nursing Home					
Sprinkler System	12-568, 13-115	\$	1,600,000	\$	233,397
WPNH Software Conversion	13-570		60,000.00		20,000.00
Asphalt Concrete Resurfacing Project	15-403		100,000.00		90,000.00
Betterments & Improvements	15-403		120,000.00		3,000.00
Equipment & Furnishings Replacement	15-403		63,000.00		40,000.00
Portable Oxygen Concentrators	15-403		50,000		500
Asphalt Concrete Resurfacing Project	16-425		90,000		90,000
Total		\$	120,331,005	\$	44,918,965

\* Pending legislative approval.

		Total			Available
	CIP Year	Ар	Appropriations		propriations
Arena/Forum					
Forum Repairs/Renovations	2015	\$	25,000	\$	6,645
Arena Security Upgrades	2016		75,000		62,070
		\$	100,000	\$	68,715
Aviation					
Utility Enhancement, Phase II	2003	\$	850,000	\$	35,551
Runway 34 Safety Area Improvements	2011, 2011a, 2012a		13,410,000		133,723
Employee Protective Equipment	2012		40,000		10,907
N. Apron Rehab - Phase II - Design	2013		237,700		4,700
Geothermal Energy Improvement Project	2013		350,000		1,593
Hangar 1 Improvements	2013		100,000		100,000
Airport Security Upgrades	2014, 2014a		1,066,356		78,998
Sustainable Management Plan	2014		130,000		4,986
Environmental for MPU Project - EA	2015		150,000		150,000
North Apron Rehab-Phase II-Construction	2015, 2015a		2,404,570		260,196
Taxiway H & K Rehab/Extension Design	2015		350,000		350,000
Wildlife Hazard Assessment	2015		75,000		75,000
Snow Removal Equipment	2016		650,000		650,000
Taxiway H & K Rehab/Extension Design	2016		350,000		350,000
Runway 16 Rehabilitation - Construction	2016		11,388,054		5,954,730
Aviation SRE Equipment Replacement	2017		650,000		650,000
Master Plan Update	2017		800,000		800,000
		\$	33,001,680	\$	9,610,384

			Total		Available	
	CIP Year	Appropriations		Appropriations		
Broome Community College						
Energy Management Improvements	2008	\$	207,000	\$	2,190	
Science Building	2009, 2013a		21,942,696		1,008,336	
Direct Digital Control	2010		465,000		5,080	
Electrical Infrastructure	2012		500,000		119,969	
HVAC Upgrades/Replacement	2012		700,000		19,087	
Sidewalk, Roadways & Parks	2013		500,000		271,043	
Student Center Improvements	2013, 2013a		610,000		1,535	
Music Suite Renovations	2013		500,000		467,766	
HVAC & Roof Critical Replacements	2014		500,000		26,738	
Downtown Campus Phase I	2015		6,175,000		4,595,577	
Electrical Infrastructure II	2015		350,000		350,000	
Simulated Clean Room and Equipment	2015		2,813,000		2,813,000	
Downtown Campus Phase II	2016		8,675,000		8,675,000	
Core Building Rehab Phase I	2016		7,300,000		6,630,667	
Geothermal Heating & Cooling	2017		780,875		780,875	
		\$	52,018,571	\$	25,766,863	
County Clerk - Records Management						
Digitize Permanent Records	2014	\$	200,000	\$	38,656	
Digitize Permanent Records	2015		50,000		50 <i>,</i> 000	
Digitize Permanent Records	2017		25,000		25,000	
		\$	275,000	\$	113,656	
DPW-Fleet						
Fleet Replacement	2015	\$	250,000	\$	12,986	
Fleet Replacement	2016, 2016a		318,261		9,653	
Fleet Replacement	2017		250,000		188,687	
		\$	818,261	\$	211,326	

		Total		Available		
	CIP Year	Appropriations		Ap	propriations	
Elections						
Voting Machine Replacements	2017	\$	220,000	\$	220,000	
		\$	220,000	\$	220,000	
Emergency Services						
State Road Radio Tower	2004	\$	65,000	\$	6,383	
Vehicle Locator System	2005		350,000		17,873	
Fire Radio System replacement Phase I	2006		500,000		13,487	
Uninterruptible Power Supply (UPS) Replacement - 911	2014		120,000		15,447	
OES Land Purchase	2015		200,000		54,049	
OES Tower Site Land Preparation	2015		200,000		20,908	
Public Safety Communications System Upgrade	2016		2,000,000		1,524,231	
		\$	3,435,000	\$	1,652,378	
Information Technology						
Computer Equipment Replacement/Update	2012		650,000		23,500	
Dark Fiber Installation	2016		1,175,000		425,000	
Computer Equipment Replacement/Update	2016		1,000,000		584,823	
Computer Equipment Replacement/Update	2017		1,000,000		900,360	
		\$	3,825,000	\$	1,933,683	
Highways/Bridges						
Hooper Rd Bridge Rehab - Construction	2014 <i>,</i> 2015a		1,892,854		118,400	
South Street Bridge Rehab - Construction	2014		1,400,000		336,787	
River Rd. Bridge Rehab. (Construction)	2015		2,217,000		864,379	
Bridge Structural Steel Cleaning/Painting	2016		1,385,000		419,462	
County Bridge & Culvert Flag Repairs	2016		400,000		24,859	
County Bridge & Culvert Flag Repairs	2017		450,000		425,965	
Old Route Bridge (BIN 3349850) Design	2017		283,000		283,000	
Upper Lisle Rd. Bridge Design (BIN 3349680)	2017		79,000		74,726	
Oregon Hill Rd. Bridge (BIN 3349520)	2017		1,400,000		1,400,000	
Juneberry Rd. Bridge (BIN 3349740) Design	2017		290,000		290,000	
		\$	9,796,854	\$	4,237,578	

			Total		Available
	CIP Year	Appropriations		Ap	propriations
Highways/Roads					
Highway Reconstruction/Rehabilitation	2016, 2016a		3,323,000		250,443
Airport Rd Four Lane Road Rehab/Construction	2016, 2015a		8,700,000		1,904,345
Highway Reconstruction/Rehabilitation	2017		2,777,000		2,777,000
		\$	14,800,000	\$	4,931,788
Office of Management and Budget					
Update Tax Receivable Database Project	2012	\$	93,940	\$	27,695
		\$	93,940	\$	27,695
Parks & Recreation					
Farmers Market Construction	2014, 2015a, 2016a	\$	1,982,340	\$	49,022
Otsiningo Pond Loop Trail Project	2015		50,000		6,040
Parks Facilities Repairs & Renovations	2015		25,000		716
Parks Facilities Repair & Renovation	2016		85,000		50,718
Parks Surface Rehabilitation	2016		75,000		44,501
Otsiningo Stage Construction	2017		200,000		200,000
Parks Facility Repairs & Renovation	2017		75,000		75,000
		\$	2,492,340	\$	425,997
Public Transportation					
Purchase of Four (4) Clean Diesel Transit Buses	2015, 2015a	\$	1,752,000	\$	1,752,000
Parking Lot Pavement/Expansion	2016, 2016a		355,000		3,281
Purchase of Two (2) Clean Diesel Transit Buses	2016, 2016a		1,314,000		1,314,000
Purchase of Three (3) Clean Diesel Transit Buses	2017	-	1,320,000		1,320,000
		\$	4,741,000	\$	4,389,281

		Total		Available	
	CIP Year	Appropriations		Appropriations	
Public Works					
Petroleum Bulk Storage	2008	\$	250,000	\$	6,362
County Building Renovations	2014, 2014a, 2015a		454,800		22,374
Stormwater Infrastructure	2014		1,120,100		31,554
Resurface Public Safety Facility Parking Lot	2015		450,000		131,939
Watershed Annual Maintenance	2016		75,000		22,596
Construction Equipment Replacement	2016		220,000		2,261
Renovations County Buildings	2016		200,000		297
Systematic Roof Repairs at County Facilities	2016, 2016a		450,000		69,556
Public Safety Facility Electric	2017		200,000		29,326
County Regulatory/Environmental Compliance/Maintenance	2017		150,000		110,266
Watershed Site 9A Compliance Upgrade Design/Permit	2017		400,000		397,445
County Building Renovations	2017		150,000		150,000
Public Safety Facility Repairs/Renovation	2017		150,000		135,438
Systematic Roof Repairs at County Facilities	2017		400,000		386,930
		\$	4,669,900	\$	1,496,344
Road Machinery					
Highway Equipment Replacement	2016		900,000		130,019
Highway Equipment Replacement	2017		960,000		960,000
		\$	1,860,000	\$	1,090,019
Social Services					
Electronic Document Management System	2005	\$	470,000	\$ \$	4,988
		\$	470,000	\$	4,988
Sheriff					
Conversion of Gym to Dormitory	2014	\$	1,634,000		28,247
Sheriff Medical Addition	2014		4,142,000		58,103
Black Creek System Upgrade - Jail	2014		632,500		25,874
Road Patrol In-Car IT Upgrades	2015		100,000		10,048
Vehicle Replacement	2016		232,500		5,475
Body Armor Vests	2017		78,000		78,000
Replace Civil Division System	2017		105,000		105,000
Vehicle Replacement	2017		225,000		163,787
		\$	7,149,000	\$	474,534

			Total		Available	
	CIP Year	Ap	Appropriations		Appropriations	
Solid Waste						
Design & Construction Review Section IV Cells III & IV	2012	\$	1,000,000	\$	89,519	
Landfill Groundwater Remediation Feasibility Study	2012		350,000		45,252	
Landfill Excavation of Section IV, Cell III	2013		1,500,000		94,811	
Landfill Final Plans & Bid Documents for Sect IV, Cells III % IV	2013		200,000		182,425	
Construction of Sewer Line	2014, 2015a		10,550,000		814,072	
Landfill Equipment	2014		1,000,000		73,626	
Landfill Gas Collection & Control System I	2014		2,500,000		1,930,853	
Colesville Landfill Remediation	2015		100,000		53,791	
Colesville Landfill Remediation	2016		100,000		100,000	
Excavation of Section IV, Cell IV	2017		500,000		500,000	
Landfill Equipment	2017		500,000		500,000	
Leachate Plant Modification	2017		450,000		450,000	
Section V Plan & Permit Modification	2017		300,000		300,000	
		\$	19,050,000	\$	5,134,349	
Willow Point Nursing Facility						
WPNH Med Room Renovation	2005	\$	150,000	\$	118,219	
New 380 Bed Facility	2006		55,933,113		55,455,184	
Sprinkler System	2013, 2013a		1,600,000		207,004	
Betterment & Improvements	2014		170,000		50,870	
WPNH Software Conversion	2014		60,000		39 <i>,</i> 387	
Nurse Call System	2015, 2016a		246,500		10,502	
Asphalt Concrete Resurfacing Project	2016		100,000		100,000	
Betterments & Improvements	2016, 2016a		190,000		66,381	
Equipment & Furnishings Replacement	2016, 2016a		134,972		69 <i>,</i> 708	
Portable Oxygen Concentrators	2016, *		118,625		69,125	
Roofing Replacement	2016		75,000		75 <i>,</i> 000	
Therapy Room	2016		70,000		17,128	
Asphalt Concrete Resurfacing Project	2017		90,000		90,000	
HVAC Upgrades & Improvements	2017		500,000		498,970	
Roofing Replacements	2017		400,000		400,000	
		\$	59,838,210	\$	57,267,478	
"a" signifies a hudget amendment						

"a" signifies a budget amendment.

## Debt Statement Summary

Summary of Indebtedness, Debt Limit and Net Debt - Contracting Margin, as of 10/01/17

Five-Year Average Full Valuation		\$ 9,527,999,646
Debt Limit - 7% thereof		666,959,975
Bonds	26,385,000	
MBBA Bonds	31,700,000	
Bond Anticipation Notes	72,294,000	
Total Net Indebtedness Subject to Debt Limit		130,379,000
Net Debt-Contracting Margin		\$ 536,580,975
The percent of debt contracting power exhausted is		19.55%

2017		lanuary 1 Begin Liab Prin Bal		Pay Date Principal Payment	 Pay Date 1st Int Pay	 Pay Date 2nd Int Pay	ecember 31 End Liab Prin Bal
2017							
2010 Issue (Matures 2021)				04/15	04/15	10/15	
Technology Initiative	\$	11,631	\$	2,668	\$ 291	\$ 224	\$ 8,963
Update Master Plan		1,918		440	48	37	1,478
Wales Building Renovation		36,772		8,436	919	708	28,336
Original Boiler Replacement Phase II		134,298		30,811	3,357	2,587	103,487
Feasibility Study		7,803		1,790	195	150	6,013
Energy Management Improvements		32,305		7,411	808	622	24,894
Roof Replacement Phase II		160,482		36,818	4,012	3,092	123,664
West Gym Bleachers		40,576		9,309	1,014	782	31,267
Roadway and Lot Upgrades		19,898		4,565	497	383	15,333
Roof Replacement III		75,169		17,245	1,879	1,448	57,924
Science Building		77,656		17,816	1,941	1,496	59,840
09 Alms Building Demo & Site Restoration		69,708		15,992	1,743	1,343	53,716
10 Direct Digital Control		52,020		11,934	1,301	1,002	40,086
10 Natural Gas Piping Replacement		65,025		14,918	1,626	 1,253	 50,108
Total 2010 Issue	\$	785,261	\$	180,153	\$ 19,631	\$ 15,127	\$ 605,108
2010 Issue (Matures 2025)				04/15	04/15	10/15	
Technology Initiative	\$	17,429	Ś	-	\$ 509	\$ 509	\$ 17,429
Update Master Plan	·	2,874	·	-	84	84	2,874
Wales Building Renovation		55,105		-	1,609	1,609	55,105
Original Boiler Replacement Phase II		201,256		-	5,876	5,876	201,256
Feasibility Study		11,693		-	341	341	11,693
Energy Management Improvements		48,411		-	1,413	1,413	48,411
Roof Replacement Phase II		240,493		-	7,021	7,021	240,493
West Gym Bleachers		60,805		-	1,775	1,775	60,805
Roadway and Lot Upgrades		29,818		-	871	871	29,818
Roof Replacement III		112,646			3,289	3,289	112,646
Science Building		116,372		-	3,397	3,397	116,372
09 Alms Building Demo & Site Restoration		104,461		- 1	3,050	3,050	104,461
10 Direct Digital Control		77,956		-	2,276	2,276	77,956
10 Natural Gas Piping Replacement		97,445		-	 2,845	2,845	97,445
Total 2010 Issue	\$	1,176,764	\$	-	\$ 34,356	\$ 34,356	\$ 1,176,764
2011 Refunding Issue (Matures 2019)				02/15	02/15	08/15	
Student Activities/Athletic Facility	\$	852,057	\$	276,904	\$ 11,879	\$ 8,273	\$ 575,153
Total 2011 Issue	Ś	852,057	\$	276,904	\$ 11,879	\$ 8,273	\$ 575,153
	,	,	,	,			

	January 1 Begin Liab Prin Bal	F	Pay Date Principal Payment		Pay Date 1st Int Pay	 Pay Date 2nd Int Pay	De	ecember 31 End Liab Prin Bal
2017 Continued								
2013 Issue (Matures 2017)			04/15		04/15	 10/15		
Student Activities/Athletic Facility	\$ 33,136	\$	33,136	\$	663	\$ -	\$	-
Roof Replacement Phase I	34,063		34,063		681	-		-
Original Boiler Replacement Phase I	 21,723		21,723		434	 -		-
Total 2013 Issue	\$ 88,922	\$	88,922	\$	1,778	\$ -	\$	-
2016 Issue (Matures 2035)			05/01		05/01	11/01		
Science Building	\$ 530,044	\$	17,021	\$	12,340	\$ 6,069	\$	513,023
Wales Building Upgrades	145,564		4,674		3,389	1,667		140,890
Roofs Replacement IV	83,459		2,680		1,943	956		80,779
Total 2016 Issue	\$ 759,067	\$	24,375	\$	17,672	\$ 8,692	\$	734,692
Total Serial Bonds	\$ 3,662,071	\$	570,354	\$	85,316	\$ 66,448	\$	3,091,717
05/16 Bond Anticipation Note (Matures 05/17)			05/05		05/05			
Science Building	\$ 6,315,345	\$	350,853	\$	126,307	-	\$	5,964,492
Roof Replacement III	19,832		2,204		397	-		17,628
Hazardous Materials	143,722		28,744		2,874	-		114,978
Wales Building Upgrades	1,247,468		59,403		24,949	-		1,188,065
Electrical Infrastructure	186,964		31,161		3,739	-		155,803
HVAC Upgrades/Replacement	250,558		41,760		5,011	-		208,798
Roofs Replacement IV	9,700		882		194	-		8,818
Water & Sewer Renovations/Upgrades	226,648		8,717		4,533	-		217,931
Sidewalks, Roadways, & Other Parking Lots	31,250		4,464		625	-		26,786
HVAC & Roof Critical Replacements	209,644		26,206		4,193	-		183,438
Master Plan Update	90,000		30,000		1,800	-		60,000
Downtown Campus Phase I	192,000		8,000		3,840	-		184,000
Electrical Infrastructure II	175,000		35,000		3,500	-		140,000
Simulated Clean Room and Equipment	 150,000		10,000		3,000	 -		140,000
Total Bond Anticipation Notes	\$ 9,248,131	\$	637,394	*\$	184,962	\$ -	\$	8,610,737
Total Serial Bonds and Bond	 					 		
Anticipation Notes	\$ 12,910,202	\$	1,207,748	\$	270,277	\$ 66,448	\$	11,702,454

\* Principal payment is comprised of budgeted principal payments, plus unbudgeted paydowns, plus remaining BAN proceeds reissued as serial bonds.

	January 1 Begin Liab Prin Bal		Pay Date Principal Payment		Pay Date 1st Int Pay		Pay Date 2nd Int Pay	De	ecember 31 End Liab Prin Bal
2018									
2010 Issue (Matures 2021)			04/15		04/15		10/15		
Technology Initiative	\$ 8,963	\$	2,806	\$	224	\$	154	\$	6,157
Update Master Plan	1,478	·	463	•	37	·	25	•	1,015
Wales Building Renovation	28,336		8,871		708		487		19,465
Original Boiler Replacement Phase II	103,487		32,397		2,587		1,777		71,090
Feasibility Study	6,013		1,882		150		103		4,131
Energy Management Improvements	24,894		7,793		622		428		17,101
Roof Replacement Phase II	123,664		38,713		3,092		2,124		84,951
West Gym Bleachers	31,267		9,788		782		537		21,479
Roadway and Lot Upgrades	15,333		4,800		383		263		10,533
Roof Replacement III	57,924		18,133		1,448		995		39,791
Science Building	59,840		18,733		1,496		1,028		41,107
09 Alms Building Demo & Site Restoration	53,716		16,816		1,343		923		36,900
10 Direct Digital Control	40,086		12,549		1,002		688		27,537
10 Natural Gas Piping Replacement	50,107		15,686		1,253		861		34,422
Total 2010 Issue	\$ 605,108	\$	189,430	\$	15,127	\$	10,393	\$	415,678
2010 Issue (Matures 2025)			04/15		04/15		10/15		
Technology Initiative	\$ 17,429	Ś	-	\$	509	Ś	509	\$	17,429
Update Master Plan	2,874	•	-		84		84	•	2,874
Wales Building Renovation	55,105		-		1,609		1,609		55,105
Original Boiler Replacement Phase II	201,256		-		5,876		5,876		201,256
Feasibility Study	11,693		-		341		341		11,693
Energy Management Improvements	48,411		-		1,413		1,413		48,411
Roof Replacement Phase II	240,493		-		7,021		7,021		240,493
West Gym Bleachers	60,805		-		1,775		1,775		60,805
Roadway and Lot Upgrades	29,818		-		871		871		29,818
Roof Replacement III	112,646				3,289		3,289		112,646
Science Building	116,372		-		3,397		3,397		116,372
09 Alms Building Demo & Site Restoration	104,461		-		3,050		3,050		104,461
10 Direct Digital Control	77,956		-		2,276		2,276		77,956
10 Natural Gas Piping Replacement	 97,445		-		2,845		2,845		97,445
Total 2010 Issue	\$ 1,176,764	\$	-	\$	34,356	\$	34,356	\$	1,176,764
2011 Refunding Issue (Matures 2019)			02/15		02/15		08/15		
Student Activities/Athletic Facility	\$ 575,153	\$	283,250	\$	8,273	\$	4,379	\$	291,903
Total 2011 Issue	\$ 575,153	Ś	283,250	\$	8,273	\$	4,379	\$	291,903
	,	,	,		-,				

	January 1 Begin Liab Prin Bal	Pay Date Principal Payment		Pay Date 1st Int Pay	ay Date 2nd Int Pay	De	ecember 31 End Liab Prin Bal
2018 Continued							
2016 Issue (Matures 2035)		 05/01		05/01	11/01		
Science Building	\$ 513,023	\$ 23,733	\$	6,069	\$ 5,832	\$	489,290
Wales Building Upgrades	140,890	6,518		1,667	1,602		134,372
Roofs Replacement IV	80,779	3,737		956	918		77,042
Total 2016 Issue	\$ 734,692	\$ 33,988	\$	8,692	\$ 8,352	\$	700,704
Total Serial Bonds	\$ 3,091,717	\$ 506,668	\$	66,448	\$ 57,480	\$	2,585,049
05/17 Bond Anticipation Note (Matures 05/18)		05/04		05/04			
Science Building	\$ 5,964,492	\$ 350,852	\$	149,112	-	\$	5,613,640
Roof Replacement III	17,628	2,204		441	-		15,424
Hazardous Materials	113,378	28,345		2,834	-		85,033
Wales Building Upgrades	1,126,397	56,320		28,160	-		1,070,077
Electrical Infrastructure	155,803	31,161		3,895	-		124,642
HVAC Upgrades/Replacement	208,798	41,760		5,220			167,038
Roofs Replacement IV	8,818	882		220	-		7,936
Water & Sewer Renovations/Upgrades	217,931	8,717		5,448	-		209,214
Sidewalks, Roadways, & Other Parking Lots	36,301	6,050		908	-		30,251
HVAC & Roof Critical Replacements	183,438	26,205		4,586	-		157,233
Master Plan Update	60,000	30,000		1,500	-		30,000
Music Suite Renovations	223,883	10,177		5,597	-		213,706
Downtown Campus Phase I	2,410,796	104,817		60,270	-		2,305,979
Electrical Infrastructure II	140,000	35,000		3,500	-		105,000
Simulated Clean Room and Equipment	803,000	57,357		20,075	-		745,643
Downtown Campus Phase II	2,588,000	103,520		64,700	-		2,484,480
Core Building Rehab Phase I	3,927,313	261,821		98,183	-		3,665,492
Geothermal Heating & Cooling	390,438	 39,044		9,761	 -		351,394
Total Bond Anticipation Notes	\$ 18,576,414	\$ 1,194,232	*\$	464,410	\$ -	\$	17,382,182
Total Serial Bonds and Bond							
Anticipation Notes	\$ 21,668,131	\$ 1,700,900	\$	530,858	\$ 57,480	\$	19,967,231

\* Principal payment is comprised of budgeted principal payments, plus unbudgeted paydowns, plus remaining BAN proceeds reissued as serial bonds.

### Community College Debt Liability and Payment Schedule By Fiscal Year, Issue and Project

BCC Fiscal Year: September 1 - August 31

		eptember 1 Begin Liab Prin Bal		Pay Date St Int Pay	1	Pay Date Principal Payment		ay Date d Int Pay		August 31 End Liab Prin Bal
2016-2017										
2010 Issue (Matures 2021)				10/15		04/15		04/15		
Technology Initiative	\$	11,631	\$	291	\$	2,668	\$	291	\$	8,963
Update Master Plan	Ļ	1,918	Ŷ	48	Ļ	440	Ŷ	48	Ļ	1,478
Wales Building Renovation		36,772		919		8,436		919		28,336
Original Boiler Replacement Phase II		134,298		3,357		30,811		3,357		103,487
Feasibility Study		7,803		195		1,790		195		6,013
Energy Management Improvements		32,305		808		7,411		808		24,894
Roof Replacement Phase II		160,482		4,012		36,818		4,012		123,664
West Gym Bleachers		40,576		1,012		9,309		1,012		31,267
Roadway and Lot Upgrades		19,898		497		4,565		497		15,333
Roof Replacement III		75,169		1,879		17,245		1,879		57,924
Science Building		77,656		1,941		17,816		1,941		59,840
09 Alms Building Demo & Site Restoration		69,708		1,743		15,992		1,743		53,716
10 Direct Digital Control		52,020		1,743		11,934		1,743		40,086
10 Natural Gas Piping Replacement		65,025		1,626		14,918		1,626		40,080 50,107
Total 2010 Issue	\$	785,261	\$	19,631	\$	180,153	\$	19,631	\$	605,108
Total 2010 Issue	Ş	785,201	Ş	19,031	ç	180,155	ç	19,031	Ļ	005,108
				10/15		04/15		04/15		
2010 Issue (Matures 2025)										
Technology Initiative	\$	17,429	\$	509	\$	-	\$	509	\$	17,429
Update Master Plan		2,874		84		-		84		2,874
Wales Building Renovation		55,105		1,609		-		1,609		55,105
Original Boiler Replacement Phase II		201,256		5,876		-		5,876		201,256
Feasibility Study		11,693		341		-		341		11,693
Energy Management Improvements		48,411		1,413		-		1,413		48,411
Roof Replacement Phase II		240,493		7,021		-		7,021		240,493
West Gym Bleachers		60,805		1,775		-		1,775		60,805
Roadway and Lot Upgrades		29,818		871		-		871		29,818
Roof Replacement III		112,646		3,289		-		3,289		112,646
Science Building		116,372		3,397		-		3,397		116,372
09 Alms Building Demo & Site Restoration		104,461		3,050		-		3,050		104,461
10 Direct Digital Control		77,956		2,276		-		2,276		77,956
10 Natural Gas Piping Replacement		97,445		2,845		-		2,845		97,446
Total 2010 Issue	\$	1,176,764	\$	34,356	\$	-	\$	34,356	\$	1,176,764

### Community College Debt Liability and Payment Schedule By Fiscal Year, Issue and Project

BCC Fiscal Year: September 1 - August 31

		eptember 1 Begin Liab Prin Bal		ay Date : Int Pay		Pay Date Principal Payment		Pay Date nd Int Pay		August 31 End Liab Prin Bal
2016-2017 Continued										
			(	02/15		02/15		08/15		
2011 Refunding Issue (Matures 2019)										
Student Activities/Athletic Facility	\$	852,057	\$	11,879	\$	276,904	\$	8,273	\$	575,153
Total 2011 Issue	\$	852,057	\$	11,879	\$	276,904	\$	8,273	\$	575,153
				10/15		04/15		04/15		
2013 Issue (Matures 2017)				-0/10		0.1/20		01/20		
Student Activities/Athletic Facility	\$	33,136	\$	663	\$	33,136	\$	663	\$	-
Roof Replacement Phase I		34,063	+	681	•	34,063	*	681	Ŧ	-
Original Boiler Replacement Phase I		21,723		434		21,723		434		-
Total 2013 Issue	\$	88,922	\$	1,779	\$	88,922	\$	1,779	\$	-
				11/01		05/01		05/01		
2016 Issue (Matures 2035)			·	11/01		05/01		05/01		
Science Building	\$	530,044	\$		\$	17,021	\$	12,340	\$	513,023
Wales Building Upgrades	Ş	145,564	Ş	-	Ş	4,674	Ş	3,389	Ş	140,890
Roofs Replacement IV		83,459		-		2,680		3,389 1,943		80,779
Total 2016 Issue	\$		\$		\$		\$		\$	
Total 2016 Issue	Ş	759,067	Ş	-	Ş	24,375	Ş	17,673	Ş	734,692
Total Serial Bonds	\$	3,662,071	\$	67,645	\$	570,354	\$	81,713	\$	3,091,717
05/16 Bond Anticipation Note (Matures 05/17) *						05/05		05/05		
Science Building	\$	6,315,345			\$	350,853	\$	126,307	\$	5,964,492
Roof Replacement III		19,832				2,204		397		17,628
Hazardous Materials		143,722				28,744		2,874		114,978
Wales Building Upgrades		1,247,468				59,403		24,949		1,188,065
Electrical Infrastructure		186,964				31,161		3,739		155,803
HVAC Upgrades/Replacement		250,558				41,760		5,011		208,798
Roofs Replacement IV		9,700				882		194		8,818
Water & Sewer Renovations/Upgrades		226,648				8,717		4,533		217,931
Sidewalks, Roadways, & Other Parking Lots		31,250				4,464		625		26,786
HVAC & Roof Critical Replacements		209,644				26,206		4,193		183,438
Master Plan Update		90,000				30,000		1,800		60,000
Downtown Campus Phase I		192,000				8,000		3,840		184,000
Electrical Infrastructure II		175,000				35,000		3,500		140,000
Simulated Clean Room and Equipment		150,000				10,000		3,000		140,000
Total Bond Anticipation Notes	\$	9,248,131	\$	-	\$	637,394	\$	184,963	\$	8,610,737
Total Serial Bonds and Bond										
Anticipation Notes	\$	12,910,202	\$	67,645	\$	1,207,748	\$	266,676	\$	11,702,454

\*May 2016 BAN amounts represent current short-term borrowing.

There is no estimate made of additional need for borrowing, for these or other projects.

### Community College Debt Liability and Payment Schedule By Fiscal Year, Issue and Project

BCC Fiscal Year: September 1 - August 31

		eptember 1 Begin Liab Prin Bal		Pay Date st Int Pay		Pay Date Principal Payment		Pay Date nd Int Pay	,	August 31 End Liab Prin Bal
2017-2018										
2010 Janua (Maturas 2021)				10/15		04/15		04/15		
2010 Issue (Matures 2021) Technology Initiative	\$	8.002	ć	224	ć	2 800	ć	224	~	6 457
	Ş	8,963	\$	224	\$	2,806	\$	224	\$	6,157
Update Master Plan		1,478		37		463		37		1,015
Wales Building Renovation		28,336		708		8,871		708		19,465
Original Boiler Replacement Phase II		103,487		2,587		32,397		2,587		71,090
Feasibility Study		6,013		150		1,882		150		4,131
Energy Management Improvements		24,894		622		7,793		622		17,101
Roof Replacement Phase II		123,664		3,092		38,713		3,092		84,951
West Gym Bleachers		31,267		782		9,788		782		21,479
Roadway and Lot Upgrades		15,333		383		4,800		383		10,533
Roof Replacement III		57,924		1,448		18,133		1,448		39,791
Science Building		59,840		1,496		18,733		1,496		41,107
09 Alms Building Demo & Site Restoration		53,716		1,343		16,816		1,343		36,900
10 Direct Digital Control		40,086		1,002		12,549		1,002		27,537
10 Natural Gas Piping Replacement		50,107		1,253		15,686		1,253		34,421
Total 2010 Issue	\$	605,108	\$	15,127	\$	189,430	\$	15,127	\$	415,678
				10/15		04/15		04/15		
2010 Issue (Matures 2025)										
Technology Initiative	\$	17,429	\$	509	\$	-	\$	509	\$	17,429
Update Master Plan		2,874		84		-		84		2,874
Wales Building Renovation		55,105		1,609		-		1,609		55,105
Original Boiler Replacement Phase II		201,256		5 <i>,</i> 876		-		5,876		201,256
Feasibility Study		11,693		341		-		341		11,693
Energy Management Improvements		48,411		1,413		-		1,413		48,411
Roof Replacement Phase II		240,493		7,021		-		7,021		240,493
West Gym Bleachers		60,805		1,775		-		1,775		60,805
Roadway and Lot Upgrades		29,818		871		-		871		29,818
Roof Replacement III		112,646		3,289		-		3,289		112,646
Science Building		116,372		3,397		-		3,397		116,372
09 Alms Building Demo & Site Restoration		104,461		3,050		-		3,050		104,461
10 Direct Digital Control		77,956		2,276		-		2,276		77,956
10 Natural Gas Piping Replacement		97,445		2,845		-		2,845		97,446
Total 2010 Issue	\$	1,176,764	\$	34,356	\$	-	\$	34,356	\$	1,176,764
2016-2017 Continued						aa (15		00/15		
2011 Defineding lange (Matures 2010)				02/15		02/15		08/15		
2011 Refunding Issue (Matures 2019)	ć	575,153	\$	8,273	\$	283,250	ć	4,379	\$	201 002
Student Activities/Athletic Facility Total 2011 Issue	\$\$	575,153	\$ \$	8,273	\$	283,250	\$	4,379	\$	291,903 291,903
	*	0,0,200	Ŷ	0,210	٣	200,200	Ŧ	.,0.0	Ŷ	202,000

### Community College Debt Liability and Payment Schedule By Fiscal Year, Issue and Project

BCC Fiscal Year: September 1 - August 31

	ptember 1 Begin Liab Prin Bal	1st	y Date Int Pay 1/01	Pay Date Principal Payment 05/01	Pay Date nd Int Pay 05/01	 August 31 End Liab Prin Bal
2016 Issue (Matures 2035)						
Science Building	\$ 513,023	\$	6,069	\$ 23,733	\$ 6,069	\$ 489,290
Wales Building Upgrades	140,890		1,667	6,518	1,667	134,372
Roofs Replacement IV	 80,779		956	 3,737	956	 77,042
Total 2016 Issue	\$ 734,692	\$	8,692	\$ 33,988	\$ 8,692	\$ 700,704
Total Serial Bonds	\$ 3,091,717	\$	66,448	\$ 506,668	\$ 62,554	\$ 2,585,049
05/17 Bond Anticipation Note (Matures 05/18) *				05/04	05/04	
Science Building	\$ 5,964,492			\$ 350,852	\$ 149,112	\$ 5,613,640
Roof Replacement III	17,628			2,204	441	15,424
Hazardous Materials	113,378			28,345	2,834	85,033
Wales Building Upgrades	1,126,397			56,320	28,160	1,070,077
Electrical Infrastructure	155,803			31,161	3,895	124,642
HVAC Upgrades/Replacement	208,798			41,760	5,220	167,038
Roofs Replacement IV	8,818			882	220	7,936
Water & Sewer Renovations/Upgrades	217,931			8,717	5,448	209,214
Sidewalks, Roadways, & Other Parking Lots	36,301			6,050	908	30,251
HVAC & Roof Critical Replacements	183,438			26,205	4,586	157,233
Master Plan Update	60,000			30,000	1,500	30,000
Music Suite Renovations	223,883			10,177	5,597	213,706
Downtown Campus Phase I	2,410,796			104,817	60,270	2,305,979
Electrical Infrastructure II	140,000			35,000	3,500	105,000
Simulated Clean Room and Equipment	803,000			57,357	20,075	745,643
Downtown Campus Phase II	2,588,000			103,520	64,700	2,484,480
Core Building Rehab Phase I	3,927,313			261,821	98,183	3,665,492
Geothermal Heating & Cooling	390,438			39,044	9,761	351,394
Total Bond Anticipation Notes	\$ 18,576,414	\$	-	\$ 1,194,232	\$ 464,410	\$ 17,382,182
Total Serial Bonds and Bond				 	 	 
Anticipation Notes	\$ 21,668,131	\$	66,448	\$ 1,700,900	\$ 526,964	\$ 19,967,231

\*May 2017 BAN amounts represent current short-term borrowing.

There is no estimate made of additional need for borrowing, for these or other projects.

## Statement of Community College Authorized Unissued Debt For Community College projects as of June 2, 2017

## Serial Bonds and Bond Anticipation Notes

	Authorizing Resolution	Total Debt Authorized	Debt Unborrowed
Science Building	08-744, 11-543 \$	21,942,696	\$ 882,265
Electrical Infrastructure	11-549	500,000	82,713
Sidewalks, Roadways & Other Parking Lots	12-568	500,000	276,757
HVAC & Roof Critical Replacements	13-570	500,000	8,169
Music Suite Renovations	13-569	500,000	58 <i>,</i> 883
Downtown Campus Phase I	14-558	6,175,000	3,202,204
Electrical Infrastructure II	14-558	350,000	175,000
Simulated Clean Room and Equipment	14-558	2,813,000	2,000,000
Downtown Campus Phase II	15-403	8,675,000	6,087,000
Core Building Rehab Phase I	17-116	7,300,000	3,204,153
Geothermal Heating & Cooling	16-425	780,875	390,437
	\$	50,036,571	\$ 16,367,581

## Community College Authorized Capital Projects As of June 2, 2017

.. . .

			Available
	CIP	Total	Appropriations
	Year	Appropriations	as of 05/30/17
Energy Management Improvements		207,000	2,190
Science Building		21,942,696	1,008,336
Direct Digital Control		465,000	5,080
Electrical Infrastructure		500,000	119,969
HVAC Upgrades/Replacement		700,000	19,087
Sidewalk, Roadways & Parks		500,000	271,043
Student Center Improvements		610,000	1,535
Music Suite Renovations		500,000	467,766
HVAC & Roof Critical Replacements		500,000	26,738
Downtown Campus Phase I		6,175,000	4,595,577
Electrical Infrastructure II		350,000	350,000
Simulated Clean Room and Equipment		2,813,000	2,813,000
Downtown Campus Phase II		8,675,000	8,675,000
Core Building Rehab Phase I		7,300,000	6,630,667
Geothermal Heating & Cooling		780,875	780,875
Total		\$ 52,018,571	\$ 25,766,863

This page is intentionally left blank

SUPPLEMENTARY INFORMATION

# Supplementary Information

Department/Division	Page	<b>Department/Division</b>	Page
Personnel Changes	493	County Fees	
		Arena	513
Personnel Summary	495	Forum	514
		Parks	515
Financial Summaries	498	En-Joie Golf	516
		Tax Collection	517
Historical Tax Levy/Rate	507	County Clerk	518
		Motor Vehicles	520
Property Tax Levy By Municipality	509	Health Department	521
		Landfill	523
Property Tax Exemption Summary	511	Office For Aging	524
		Planning	525

rorum	714
Parks	515
En-Joie Golf	516
Tax Collection	517
County Clerk	518
Motor Vehicles	520
Health Department	521
Landfill	523
Office For Aging	524
Planning	525
Sheriff	527
Weights and Measures	528
Miscellaneous	529
Greater Binghamton Airpor	t
Willow Point Nursing Home	
Dog Shelter	
Taxicab	
Civil Service Exam	
Legislature	
Real Property	
911 Emergency Services	,
Public Transportation	
Public Defender	
Library	

# Personnel Changes

# 2018 Recommended Personnel Changes

No.	Department	Dept Code	Account	No.	Title	Grade Union	Action	Reason	Cost
1	Aviation	28010005	6001000	1 Airport Parking Manager		9 BAPA	Unfund	Efficiencies	(46,795)
2	Aviation	28010005	6001000	1 Airport Custodial Worker		7 CSEA	Unfund	Efficiencies	(36,256)
3	Central Kitchen	02010001	6001000	1 Director of Central Food & Nu	utrition Services	24 Admin	Abolish	Reorganization	-
4	County Attorney	11010001	6001000	1 Assistant County Attorney		AT-1	Create on September 2018	Raise the Age Legislation	23,578
5	County Road	29010205	6001000	1 Deputy Commissioner of Pub	lic Works,Parks, Recreation/High	F Admin	Salary Adjustment	Efficiencies	4,721
6	District Attorney	06000001	6001000	1 Senior Assistant District Attor	ney	AT3	Upgrade from ADA II AT 2	Efficiencies	19,247
7	District Attorney	0600001	6001000	1 Assistant District Attorney II		AT 2	Create	Efficiencies	87,144
8	District Attorney	0600001	6001000	1 Add Secretary to DA		14 Admin	Create	Efficiencies	49,479
9	District Attorney	0600001	6001000	1 Community Relations Directo	r	25 Admin	Upgrade from Assistant to DA 22 Admin	Efficiencies	12,921
10	District Attorney	0600001	6001000	1 Secretary to DA		14 Admin	Raise The Age Legislation	Efficiencies	24,739
11	District Attorney	0600001	6001000	1 Assistant District Attorney II		AT 2	Raise The Age Legislation	Efficiencies	43,572
12	District Attorney	0600001	6001000	1 Keyboard Specialist		8 CSEA	Abolish	Efficiencies	(52,451)
13	Emergency Services	20020003	6001000	1 Senior Emergency Services D	ispatcher	18 BAPA	Create	Efficiencies	81,229
14	Health	25060004	6001001	1 Keyboard Specialist		8 CSEA	Unfunded	Efficiencies	(16,519)
15	Health	25010004	6001001	1 Account Clerk		7 CSEA	Unfunded	Efficiencies	(25,900)
16	Health	25020004	6001000	1 Supervising Public Health Nur	se	20 BAPA	Unfunded	Efficiencies	(68,225)
17	Health	25020004	6001000	1 Secretary		13 CSEA	Unfunded	Efficiencies	(48,357)
18	Health	25010004	6001001	1 Assistant County Attorney Pa	rt Time	AT-1	Abolish	Efficiencies	(28,655)
19	Health	25010004	6001002	1 Deputy Director of Public Hea	alth	D Admin	Unfunded	Efficiencies	(58,788)
20	Office for the Aging	34010006	6001000	1 Keyboard Specialist		8 CSEA	Unfunded in 2017, Abolish in 2018	Efficiencies	-
21	Office of Management and Budget	45010001	6001000	1 Deputy Director of OMB-Acc	ounting	Admin II G	Abolish	Reorganization	(97,575)
22	Office of Management and Budget	45010001	6001000	1 Deputy Director of OMB-Bud	get	Admin II F	Upgrade to Deputy Director of OMB Admin II G	Reorganization	8,665
23	Office of Management and Budget	45010001	6001000	1 Treasury Manager		23 BAPA	Upgrade to 26 BAPA	Reorganization	3,428
24	Office of Management and Budget	45010001	6001000	1 Senior Financial Analyst		21 BAPA	Upgrade to 24 BAPA	Reorganization	1,432
25	Office of Management and Budget	45010001	6001000	1 Treasury Associate		19 BAPA	Upgrade to 20 BAPA	Reorganization	301
25	Office of Management and Budget	45010001	6001000	1 Payroll Supervisor		18 BAPA	Upgrade to 20 BAPA	Reorganization	5,737
26	Probation	21010003	6001000	1 Probation Officer		17/16 CSEA	Create, July 1 due to Raise the Age	Raise the Age Legislation	27,838
27	Public Transportation	31010105	6001000	1 Custodial Worker		6 CSEA	Temporary to Permanent	Reorganization	-
28	Public Transportation	31010105	6001000	2 Coach Operator Full Time		ATU	Temporary to Permanent	Reorganization	-
29	Public Works- Engineering	15030001	6001000	1 Deputy Commissioner of Pub	lic Works, Parks, Recreation	H Admin	Unfund	Reorganization	(108,899)
30	Public Works- Engineering	15030001	6001000	1 Engineer III		28 BAPA	Unfund	Reorganization	(96,429)
31	Public Works- Engineering	15030001	6001000	1 Engineer II		24 CSEA	Upgrade from Engineer I	Reorganization	5,028
32	Public Works- Engineering	15030001	6001000	1 Engineer l		21 CSEA	Fund	Reorganization	67,571
33	Risk Management	18020001	6001000	1 Health Insurance Analyst		18 Admin	Upgrade to 22 Admin	Efficiencies	6,954
34	Sheriff Administration	23020403	6001001	1 Keyboard Specialist Part Time	2	8 CSEA	Create	Efficiencies	15,356
35	Sheriff Corrections	23010003	6001000	4 Corrections Officer		AFSCME	Create on September 2018	Efficiencies/Raise the Age	76,748
36	Social Services	35050006	6001000	1 Intensive Case Manager Full	Time	18 CSEA	Upgraded from Intensive Case Manager Part-Time	Efficiencies	8,469
37	Social Services	35030006	6001000	1 Human Services Coordinator		20 CSEA	Create	Efficiencies	(21,674)
38	Social Services	35030006	6001000	1 Drug Abuse Counselor		14 CSEA	Create	Efficiencies	(42,439)
39	Solid Waste Management	38010007	6001000	1 Deputy Commissioner of PW		F Admin	Abolish unfunded position	Reorganization	-
40	Solid Waste Management	38010007	6001000	1 Director of Solid Waste Man		27 BAPA	Create	Reorganization	97,589
41	Solid Waste Management	38010007	6001000	1 Laborer		AFSCME	Create	Reorganization	44,304
42	Willow Point Nursing Home	27010304		1 Account Clerk Typist		7 CSEA	Abolish	Efficiencies	(14,213)
43	Willow Point Nursing Home	27050104	6001000	1 Food Service Director		20 BAPA	Transfer from Central Kitchen 02010001	Efficiencies	-
44	Willow Point Nursing Home	27060304	6001000	6 Certified Nursing Assistant		6 CSEA	Unfund	Efficiencies	(248,166)
	0	27060304	6001001			15 CSEA	Unfund	Efficincies	(75,624)
.5									

(370,915)

Personnel Summary

### Summary of Authorized Positions by Department Full-time and Part-time

				rrent Through				
		Actuals		2017	2018 Re	quested	2018 Recc	mmended
	Full-time	Part-time	Full-time	Part-time	Full-time	Part-time	Full-time	Part-time
General Fund								
Legislature	4	15	5	15	5	15	5	15
County Executive	7	0	7	0	7	0	7	0
County Clerk	25	7	25	7	25	7	25	7
District Attorney	30	1	30	1	34	1	33	1
Audit and Control	9	1	9	1	9	1	9	1
Coroners	0	4	0	4	0	4	0	4
Elections	6	6	6	4	6	4	6	4
Office of Management and Budget	14	0	15	0	14	0	14	0
Information Technology	31	2	30	2	30	2	30	2
Law(County Attorney)	21	0	21	0	22	0	22	0
Personnel	10	1	10	1	10	1	10	1
Public Defender	21	0	21	0	21	0	21	0
Public Works(including Security)	96	0	92	0	92	0	92	0
Purchasing	3	0	3	0	3	0	3	0
Real Property Tax Services	10	0	10	0	10	0	10	0
Sheriff	245	2	249	3	261	4	253	4
Emergency Services	50	1	50	1	52	1	51	1
Probation	43	0	44	0	45	0	45	0
STOP DWI	2	0	2	0	2	0	2	0
Health	48	20	45	21	45	20	45	20
Mental Health	4	0	3	0	3	0	3	0
Office for the Aging	6	2	6	2	5	2	5	2
Social Services	277	3	280	3	283	2	283	2
Veterans Services	2	1	2	2	2	2	2	2
Planning and Economic Development	9	0	9	0	9	0	9	0
Parks, Recreation and Youth Services	19	0	19	0	20	0	19	0
General Fund Total	992	66	993	67	1015	66	1004	66

### Summary of Authorized Positions by Department Full-time and Part-time

			Current Through					
	2016 /	Actuals		2017	2018 Requested		2018 Reco	mmended
	Full-time	Part-time	Full-time	Part-time	Full-time	Part-time	Full-time	Part-time
Enterprise Fund Type	20							_
Aviation	20	2	20	2	20	2	20	2
Public Transportation(Transit)	69	26	69	25	71	26	71	26
Solid Waste Management	22	0	22	0	23	0	23	0
Willow Point Nursing Home	269	101	270	99	271	98	271	98
Enterprise Fund Type Total	380	129	381	126	385	126	385	126
Internal Service Fund Type								
Central Food and Nutrition Services	2	0	2	0	0	0	0	0
Fleet Management	3	0	3	0	3	0	3	0
Risk & Insurance	6	0	6	0	6	0	6	0
had a second from the second transformed to the								
Internal Services Fund Type Total	11	0	11	0	9	0	9	0
Special Revenue Fund Type								
Library	14	11	14	10	14	10	14	10
County Highway	72	0	69	0	69	0	69	0
Floyd L. Maines Veterans' Memorial Arena	5	2	5	2	5	2	5	2
Enjoie Golf Course	3	0	3	0	3	0	3	0
Special Revenue Fund Type Total	94	13	91	12	91	12	91	12
special nevenue rund rype rotar				12		<u> </u>		<u> </u>
Total Positions - Full-time Part-time by Year	1,477	208	1,476	205	1,500	204	1,489	204
Total Positions by Year	<u>1,6</u>	<u>585</u>	<u>1,6</u>	<u>81</u>	<u>1,7</u>	04	<u>1,6</u>	93

# **Financial Summaries**

# Appropriation by Character

Report: BP060

Type: EXPENSE

Budget Yr: 2018

Character	Character Title	2016 Actuals	2017 Budget	2017 Actuals as of 8/30/2017	2018 Budget Requested	2018 Budget Recommended
0000010	Personnel Service	80,888,964	81,072,861	47,781,137	82,469,800	81,624,727
0000020	Equipment and Capital Outlay	238,653	713,024	454,846	637,105	625,405
0000040	Contractual Expenditures	303,264,403	205,547,154	83,647,670	207,382,180	207,305,916
0000041	Chargeback Expenses	15,426,049	15,320,664	6,632,408	15,222,059	15,221,609
0000042	Depreciation	10,066,318	0	128,199	0	0
0000060	Principal on Indebtedness	9,961,794	14,129,401	9,757,194	13,724,328	13,724,328
0000070	Interest on Indebtedness	3,718,173	4,064,735	2,491,710	4,164,819	4,164,819
0800000	Employee Benefits	51,407,695	49,533,913	27,104,502	49,910,368	49,540,668
0000090	Transfers	14,034,314	15,625,085	15,088,681	15,616,139	15,616,139
Grand Totals		489,006,363	386,006,837	193,086,347	389,126,798	387,823,611

# Broome County Government

# Revenue by Character

Report: BP160

Type: REVENUE

Budget Yr: 2018

Character	Character Title	2016 Actuals	2017 Budget	2017 Actuals as of 8/30/2017	2018 Budget Requested	2018 Budget Recommended
0000001	Tax Items	200,449,507	157,610,308	73,344,505	160,988,812	160,988,812
0000002	Departmental Income	109,481,006	109,849,447	65,294,592	111,230,441	111,269,537
000003	Use of Money	550,282	558,331	282,927	616,379	616,379
0000004	Licenses and Permits	142,528	151,650	80,706	119,745	119,745
0000005	Fines and Forfeitures	331,544	268,000	139,078	253,500	253,500
000006	Sale of Prop and Comp for Loss	182,522	123,200	96,282	124,478	124,478
0000007	Misc Interfund Revenues	27,171,606	22,190,411	18,313,772	22,557,176	22,402,926
800000	State Aid	38,402,319	34,823,362	18,483,004	35,993,403	35,989,825
0000009	Federal Aid	114,510,268	52,165,660	29,684,690	52,346,776	52,346,776
Grand Totals		491,221,582	377,740,369	205,719,556	384,230,710	384,111,978

Report ID: BCBP064

Budget Yr: 2018

#### Broome County Government APPROPRIATION SUMMARY BY DEPARTMENT

DEPARTMEI		2016 ACTUALS	2017 BUDGET	2017 YTD ACTUALS AS OF 08/30/2017	2018 BUDGET REQUESTED	2018 BUDGET RECOMMENDED
01	Audit and Control	3,707,311	3,272,113	1,937,742	3,290,212	3,783,114
02	Central Foods	5,308,258	5,312,900	2,917,319	5,307,890	5,307,890
03	Coroners	595,645	512,271	317,793	562,545	562,545
04	County Clerk	2,000,723	2,118,114	1,211,064	2,128,371	2,125,421
05	County Executive	684,211	672 <b>,</b> 853	385,952	692,804	692,804
06	District Attorney	4,538,905	3,612,604	2,197,388	3,747,666	3,660,522
07	Elections	1,492,372	1,199,298	406,157	1,463,360	1,405,839
09	Fleet Management	1,070,351	1,301,240	425,515	1,031,454	1,031,454
10	Information Technology	6,510,406	6,801,486	3,787,099	6,866,366	6,857,791
11	Law	2,241,866	2,320,277	1,290,182	2,314,868	2,302,531
12	Legislative	701,070	843,718	465,790	870 <b>,</b> 997	870 <b>,</b> 997
13	Personnel	852,495	842,687	481,458	844,170	844,170
14	Public Defender	1,833,505	1,997,618	1,084,911	1,965,963	1,964,963
15	Public Works	7,312,023	7,173,803	4,250,784	7,250,261	7,108,202
16	Purchasing	302,989	304,561	168,550	296,549	296,049
17	Real Property Tax Services	956,529	998,824	577,101	988,116	972,616
18	Risk and Insurance	53,447,728	55,381,072		57,838,109	57,838,109
20	Emergency Services	4,692,925	4,998,071	3,016,994	5,330,037	5,120,861
21	Probation	3,858,197	3,949,879	2,204,187	4,019,754	4,006,754
22	Security	3,342,551	3,653,261	2,084,049	3,580,475	3,547,650
23	Sheriff	34,933,311	37,567,595	21,202,275	38,670,083	37,740,107
24	STOP DWI	371,159	279,684		281,100	281,100
25	Health	15,685,545	13,693,797	7,178,188	13,612,111	13,600,372
26	Mental Health	1,136,773	1,259,118	600,772	1,230,916	1,220,816
27	Willow Point	32,192,586	31,150,063	15,323,820	30,973,592	30,906,592
28	Aviation	8,335,752	3,725,519	1,545,088	3,569,427	3,569,427
29	Highway	10,591,609	10,271,806	7,646,598	10,389,820	10,389,820
30	Road Machinery	2,672,148	2,667,684		2,610,138	2,610,138
31	Public Transportation	12,945,164	11,950,412	6,511,830	11,893,279	11,893,279
33	Employment & Training	190,940	0		0	0
34	Office for Aging	1,686,453	1,736,016		1,706,066	1,686,066
35	Social Services	171,090,856	118,345,495		116,499,865	116,466,365
36	Veterans Services	513,464	518,500	-	533,325	553,325
37	Planning and Econ Development	712,177	814,408		827,964	792,464
38	Solid Waste Management	9,715,196	9,232,399		9,157,833	9,157,833
39	Arena	1,652,187	1,602,704		1,782,587	1,748,337
40	County Library	2,061,573	1,975,634		1,958,248	1,938,248
41	En Joie Golf Course	1,048,749	989 <b>,</b> 258		1,050,994	1,050,994
42	Forum	132,948	153,287		167,463	158,963
43	Parks and Recreation	2,709,392	2,695,492		2,644,839	2,581,902
45	Office of Management & Budget	45,231,498	1,213,529		1,115,767	1,115,767
90	Special Objects	9,069,098	6,127,204		6,798,897	6,798,897
91	Debt Service (General Fund)	6,542,660	7,618,261		8,179,735	8,179,735
92	Interfund Transfers	12,335,065	13,152,322	13,152,322	13,082,782	13,082,782
		489,006,363	386,006,837		389,126,798	387,823,611

Report ID: BCBP164 Budget Yr: 2018

#### Broome County Government REVENUE SUMMARY BY DEPARTMENT

DEPARTME		2016 ACTUALS	2017 BUDGET	2017 YTD ACTUALS AS OF 08/30/2017	2018 BUDGET REQUESTED	2018 BUDGET RECOMMENDED
01	Audit and Control	53,481	55,000	28,425	55,000	55,000
02	Central Foods	5,114,472	5,337,586	2,810,113	5,307,890	5,307,890
04	County Clerk	3,757,291	3,865,521	2,420,796	3,875,275	3,875,275
05	County Executive	2,914,358	1,575,422		1,547,075	1,547,075
06	District Attorney	1,795,065	211,689	15,550	260,500	260,500
07	Elections	511,588	511,567	511,567	511,567	535,000
09	Fleet Management	945,019	1,081,901	812,662	1,131,099	1,131,099
10	Information Technology	2,618,147	2,807,696	1,473,389	3,029,505	3,029,505
11	Law	1,315,031	1,363,986	579,447	1,441,121	1,434,784
12	Legislative	670	600	370	600	600
13	Personnel	108,224	90,373	6,215	94,747	94,747
14	Public Defender	27,508	27,012	25,479	23,000	23,000
15	Public Works	1,124,273	1,340,425	787,612	1,242,659	1,242,659
16	Purchasing	809	0	3	0	0
17	Real Property Tax Services	1,658,820	1,781,000		1,842,000	1,842,000
18	Risk and Insurance	52,546,763	52,784,046		53,987,244	53,987,244
20	Emergency Services	885,796	951,006		1,008,197	997 <b>,</b> 197
21	Probation	513,939	499,585		510,394	510,394
22	Security	2,686,155	2,733,799		2,758,585	2,747,085
23	Sheriff	1,288,398	1,083,877		1,152,599	1,152,599
24	STOP DWI	464,606	279,300		281,100	281,100
25	Health	9,452,421	6,912,362		6,948,987	6,945,409
26	Mental Health	307,224	282,170		285,023	285,023
27	Willow Point	33,783,016	30,952,440		30,973,592	30,906,592
28	Aviation	7,383,599	3,723,326		3,569,427	3,569,427
29	Highway	10,185,784	10,264,937		10,389,820	10,389,820
30	Road Machinery	2,510,990	2,667,684		2,610,138	2,610,138
31	Public Transportation	13,324,216	11,950,412		11,893,279	11,893,279
33	Employment & Training	191,474	0		0	0
34	Office for Aging	1,260,100	1,200,865		1,199,019	
35	Social Services	109,695,824	56,285,151		55,883,443	55,883,443
36	Veterans Services	339,480	518,500		533,325	553,325
37	Planning and Econ Development	18,993	21,840		10,000	10,000
38 39	Solid Waste Management Arena	12,470,116	9,153,405		9,193,465	9,193,465
39 40		1,402,519	1,602,312		1,782,587	1,748,337
40	County Library En Joie Golf Course	1,901,686 1,070,793	1,975,218 997,950		1,958,248 1,054,949	1,938,248 1,054,949
41	Forum	71,907	153,287		167,463	158,963
42	Parks and Recreation		493,355		508,457	508,457
43 45	Office of Management & Budget	344,109 202,484,958	493,355		162,160,162	
45 90	Special Objects	1,781,093	1,864,000		2,313,000	. ,
90 91	Debt Service (General Fund)	912,755	720,815		736,169	736,169
92	Interfund Transfers	-1,888	,20,013	027,309	, 30, 109	/30,109
52	Incertain Itanolelo					
		491,221,582			384,230,710	384,111,978

# Broome County Government Appropriation by Subfund

Report: BP042 Type: EXPENSE

Budget Yr : 2018

Subfund Title 2016 Actuals Subfund 2017 Budget 2017 Actuals as of 2018 Requested 2018 Recommended 8/30/2017 1010 **General Operating** 347,774,122 250,446,146 116,551,205 251,563,427 250,381,490 2010 Aviation Operating 8,335,752 3,725,519 1,545,088 3,569,427 3,569,427 9,232,399 2020 SWM Operating 9,715,196 2,781,114 9,157,833 9,157,833 2040 **Transit Operating** 12,945,164 11,950,412 6,511,830 11,893,279 11,893,279 2050 WPNH Operating 32,192,586 15,323,820 30,973,592 30,906,592 31,150,063 5,307,890 2060 Central Kitchen Operating 5,308,258 5,312,900 2,917,319 5,307,890 2070 Fleet Operating 1,070,351 425,515 1,031,454 1,301,240 1,031,454 2080 Health Insurance Operating 47,378,619 49,445,237 32,239,981 51,679,229 51,679,229 2090 2,615,968 627,200 2,291,803 Self Insurance Operating 2,124,085 2,291,803 2100 Workers Comp Operating 3,247,618 3,811,750 1,797,265 3,867,077 3,867,077 2110 0 0 0 0 Unemplyment Insurance Oper. 205,523 3110 Arena Operating 1,652,187 1,602,704 1,113,470 1,782,587 1,748,337 3120 10,591,609 7,646,598 10,389,820 10,389,820 County Road Operating 10,271,806 3130 190,940 0 0 0 0 **Employment & Training Operatin** 657,793 1,050,994 1,050,994 3140 EnJoie Operating 1,048,749 989,258 3150 2.061.573 1,086,898 1,958,248 1,938,248 Library Operating 1,975,634 3160 Road Machinery Operating 2,672,148 2,667,684 1,861,251 2,610,138 2,610,138 193,086,347 389,126,798 387,823,611 Grand Totals 489,006,363 386,006,837

# Broome County Government

Revenue by Subfund

Report: BP142 Type: REVENUE

Budget Yr : 2018

Subfund	Subfund Title	2016 Actuals	2017 Budget	2017 Actuals as of 8/30/2017	2018 Requested	2018 Recommended
1010	General Operating	348,391,135	245,249,152	123,301,578	250,378,972	250,381,490
2010	Aviation Operating	7,383,599	3,723,326	2,667,236	3,569,427	3,569,427
2020	SWM Operating	12,470,116	9,153,405	5,942,077	9,193,465	9,193,465
2040	Transit Operating	13,324,216	11,950,412	6,191,313	11,893,279	11,893,279
2050	WPNH Operating	33,783,016	30,952,440	17,535,195	30,973,592	30,906,592
2060	Central Kitchen Operating	5,114,472	5,337,586	2,810,113	5,307,890	5,307,890
2070	Fleet Operating	945,019	1,081,901	812,662	1,131,099	1,131,099
2080	Health Insurance Operating	46,909,570	46,848,211	29,768,774	47,828,364	47,828,364
2090	Self Insurance Operating	1,679,400	2,124,085	1,121,802	2,291,803	2,291,803
2100	Workers Comp Operating	3,752,176	3,811,750	2,071,298	3,867,077	3,867,077
2110	Unemplyment Insurance Oper.	205,617	0	0	0	0
3110	Arena Operating	1,402,519	1,602,312	1,148,863	1,782,587	1,748,337
3120	County Road Operating	10,185,784	10,264,937	7,270,401	10,389,820	10,389,820
3130	Employment & Training Operatin	191,474	0	340	0	0
3140	EnJoie Operating	1,070,793	997,950	670,372	1,054,949	1,054,949
3150	Library Operating	1,901,686	1,975,218	1,777,035	1,958,248	1,938,248
3160	Road Machinery Operating	2,510,990	2,667,684	2,630,497	2,610,138	2,610,138
Grand Totals		491,221,582	377,740,369	205,719,556	384,230,710	384,111,978

504

Report ID: BCBP070 Budget Yr: 2018

#### Broome County Government APPROPRIATION SUMMARY BY FUNCTION

FUNCTION	FUNCTION TITLE	2016 ACTUALS	2017 BUDGET	2017 YTD ACTUALS AS OF 08/30/2017	2018 BUDGET REQUESTED	2018 BUDGET RECOMMENDED
00000001	General Government Function	138,620,724	95,815,845	12,944,277	98,499,454	98,664,920
00000002	Education Function	15,997,427	16,477,261	12,148,533	16,594,901	16,593,901
0000003	Public Safety Function	47,206,933	50,458,490	28,633,093	51,891,449	50,706,472
00000004	Health Function	40,929,999	37,665,253	18,520,686	37,333,149	37,245,310
00000005	Transportation Function	34,544,673	28,615,421	17,564,767	28,462,664	28,462,664
00000006	Economic Assistance and Opp	174,239,532	121,857,299	74,871,827	119,938,818	119,905,168
00000007	Home and Community Svcs	10,427,373	10,046,807	3,296,623	9,985,797	9,950,297
0000008	Culture and Community Services	8,070,512	7,830,078	4,703,278	7,970,118	7,844,431
00000099	Unallocated Function	18,969,190	17,240,383	20,403,263	18,450,448	18,450,448
		489,006,363	386,006,837	193,086,347	389,126,798	387,823,611

Report ID: BCBP170 Budget Yr: 2018

#### Broome County Government REVENUE SUMMARY BY FUNCTION

FUNCTION	FUNCTION TITLE	2016 ACTUALS	2017 BUDGET	2017 YTD ACTUALS AS OF 08/30/2017	2018 BUDGET REQUESTED	2018 BUDGET RECOMMENDED
00000001	General Government Function	276,936,098	230,411,773	117,015,700	236,467,444	236,484,540
00000002	Education Function	4,893,827	4,968,842	3,323,023	5,042,191	5,042,155
0000003	Public Safety Function	5,838,894	5,547,567	2,699,402	5,710,875	5,688,375
0000004	Health Function	38,648,834	33,178,130	18,910,321	33,165,411	33,094,869
00000005	Transportation Function	33,404,589	28,606,359	18,759,447	28,462,664	28,462,664
00000006	Economic Assistance and Opp	112,601,145	59,169,516	34,145,613	58,780,787	58,800,787
00000007	Home and Community Svcs	12,489,109	9,175,245	5,953,515	9,203,465	9,203,465
0000008	Culture and Community Services	4,791,014	5,222,122	4,068,735	5,471,704	5,408,954
00000099	Unallocated Function	1,618,072	1,460,815	843,800	1,926,169	1,926,169
		491,221,582	377,740,369	205,719,556	384,230,710	384,111,978

• •

Historical Tax Levy

Historical Ta	ix Levies	and	Rates
---------------	-----------	-----	-------

			Full Value	County Taxable	Taxable Assessed
Year	County Tax Levy	Full Assessed Value	Tax Rate	Assessed Value	Tax Rate
2009	60,340,186	9,256,213,918	6.51888	3,676,914,823	16.410548
2010	64,331,918	9,997,585,275	6.43475	5,474,666,923	11.750837
2011	67,918,995	10,001,025,665	6.79120	5,485,197,941	12.382232
2012	67,906,109	9,732,723,098	6.97709	5,511,599,459	12.320581
2013	67,906,109	9,374,314,876	7.24385	5,549,707,486	12.235980
2014	69,110,223	9,526,116,510	7.25482	5,641,855,640	12.249555
2015	70,833,114	9,527,423,490	7.43466	5,639,939,495	12.559197
2016	72,164,775	9,762,207,432	7.39226	5,654,743,735	12.761812
2017	72,617,173	9,612,985,607	7.55407	5,684,578,950	12.774415
2018	73,950,646	9,714,700,357	7.61224	5,710,025,088	12.951019

# Property Tax Levy by Municipality

Municpality	2017 Equalization Rate	County Taxable Assessed Adjusted Distributed	2017 Full Assessed Value	Full Assessed Value (as %)	County Property Tax Levy	County Taxable Assessed Value	2018 Property Tax Rate (per \$1000 of assessment)
Binghamton (City)	84	1,229,591,015	1,463,798,827	15.067873%	11,142,790	1,229,555,365	9.062455
Barker	100	140,896,471	140,896,471	1.450343%	1,072,538	140,893,921	7.612379
Binghamton	68	220,183,069	323,798,631	3.333079%	2,464,833	220,177,169	11.194772
Chenango	70	484,385,988	691,979,983	7.123019%	5,267,519	484,357,788	10.875263
Colesville	8.36	19,850,917	237,451,160	2.444246%	1,807,536	19,823,717	91.180453
Conklin	69	171,618,451	248,722,393	2.560268%	1,893,335	171,612,551	11.032613
Dickinson	75	156,874,545	209,166,060	2.153088%	1,592,222	156,864,695	10.150292
Fenton	65	196,454,149	302,237,152	3.111132%	2,300,702	196,448,149	11.711498
Kirkwood	78	275,878,628	353,690,549	3.640777%	2,692,378	275,877,808	9.759313
Lisle	100	103,326,363	103,326,363	1.063608%	786,545	103,326,363	7.612241
Maine	65	161,154,558	247,930,089	2.552112%	1,887,304	161,138,058	11.712339
Nanticoke	58	41,128,517	70,911,236	0.729937%	539,793	41,127,017	13.125032
Sanford	60	163,051,369	271,752,282	2.797330%	2,068,644	163,037,845	12.688121
Triangle	100	133,907,747	133,907,747	1.378403%	1,019,338	133,906,247	7.612326
Union	4.32	117,367,176	2,716,832,778	27.966201%	20,681,186	116,650,286	177.292205
Vestal	100	1,836,751,679	1,836,751,679	18.906930%	13,981,797	1,836,729,179	7.612334
Windsor	71.5	258,506,432	361,547,457	3.721653%	2,752,186	258,498,932	10.646800
2018 Totals		5,710,927,074	9,714,700,857	100.000000%	73,950,646	5,710,025,090	12.951019

### Broome County 2018 Recommended Tax Levy By Municipality

Property Tax Exemption Summary

		Broome County		otal Assessed V	-		
				2017			
		Total Equalized	Payment in			Total Equalized	Payment
Exemption		Value of	Lieu of	Exemption		Value of	Lieu of
Code	Exemption Name	Exemptions	Taxes	Code	Exemption Name	Exemptions	Taxes
12100	NYS-Generally	970,757,783		41112	Vet Pro Rata Ful Value Assmt	2,836	
13100	County-Generally	176,096,431		41121	Alt Vet ex -War period non-combat	44,035,820	
13230	County Outside Limits-Specified Uses	104,524		41122	Alt Vet Ex-War Period Non-Combat	593,110	
13350	City-Generally	56,765,214		41131	Alt Vet Ex-War Period Non-Combat	53,074,081	
13440	City Outside-Limits - Sewer or Water	87,445,600		41132	Alt Vet Ex-War Period Combat	1,063,026	
13500	Town-Generally	53,572,929		41141	Alt Vet Ex-War Period-Disability	20,099,661	
13510	Town-Cemetary Land	137,070		41142	Alt Vet Ex-War Period-Disability	81,770	
13650	Village-Generally	47,353,505		41151	Cold War Veterans(10%)	762,469	
13740	Village Outside Limits- Sewer or Water	1,126,394		41152	Cold War Veterans(10%)	581,512	
13800	School District	484,493,846		41171	Cold war Veterans(Disabled)	6,000	
13850	BOCES	17,476,400		41172	Cold War Veterans(Disabled)	103,982	
13870	Spec Dist used for Purposes Estab	37,011,551		41300	Paraplegic Vets	114,278	
13890	Public Authority - Local	690,952		41400	Clergy	1,281,268	
14100	USA-Generally	6,872,299		41700	Agricultural Building	806,852	
14110	USA-Specified Uses	19,775,876		41720	Agricultural District	1,610,410	
17650	Facilities Development Corp	653,200		41730	Agric Land=Indiv Not in Ag District	29,234,805	
18020	Municipal Industrial Dev Agency	280,227,850	1,200,000	41800	Persons Age 65 or Over	2,396,463	
18060	Urban Ren Owner -Mun Urb Ren Agency	3,077,619		41801	Persons Age 65 or Over	39,615,383	
18080	Mun Hsg Auth-Federal/Mun Aided	21,537,381		41802	Persons Age 65 or Over	11,755,751	
21600	Res of Clergy-Relig Corp Owner	7,164,291		41805	Persons Age 65 or Over	66,030,928	
25110	NonProfit Corp-Relig(Const Prot)	336,710,261		41822	Living Quarters for Parents and Grand	6,590,636	
25120	NonProfit Corp-Educl(Const Prot)	27,204,516		41930	Disabilities and Limited Incomes	134,154	
25130	NonProfit Corp-Char(Const Prot)	37,085,050		41931	Disabilities and Limited Incomes	1,442,095	
25210	NonProfit Corp-Hospital	189,692,181		41932	Disabilities and Limited Incomes	878,050	
25220	NonProfit Corp-Cemetary	231		41935	Disabilities and Limited Incomes	5,792,070	
25230	NonProfit Corp-Moral/Mental Imp	14,652,934		42100	Silos Manure Storage Tanks	259,886	
25300	NonProfit Corp-Specified Uses	211,390,578		42120	Temporary Greenhouses	34,965	
25400	Fraternal Organization	399,231		44210	Home Improvements	201,442	
25600	Non Profit Health Maintenance Org	4,922,890		44211	Home Improvements	686,713	
26050	Agricultural Society	8,986,184		47460	Forest Land Certified After 8/74	71,060	
26100	Veterans Organization	6,933,197		47610	Business Investment Property Post 8/5	7,425,994	
26250	Historical Society	203,103		47670	Property Improvement on Empire Zone	44,443	
26400	Inc Volunteer Fire Co or Dept	19,868,889		47900	Fair Pollution Control Facility	240,655	
27200	Railroad Wholly Exempt	601		49500	Solar or Wind Energy System	13,952,183	
27350	Privately Owned Cemetary Land	24,896,920		50000	System Code	1,967,593	
28550	Not for Profit Hous-Co-Sr Cits Ctr	2,294,798		50002	System Code	282,060	
29150	Opera House	1,046,119				40,098,549	
29300	Hosp Corp for Benefit of City	74,119,048					
32252	NYS Owned Reforestation Land	7,345,709		Total Exempt	ions Exclusive of System Exemptions:	3,580,925,858	
32301	NYS Land Taxable for School Only	657,692		Total System	Exemptions:	40,098,549	
41001	Veterans Exemption Incr/Decr in	10,577,506				3,621,024,407	
41101	Vets Ex Based on Eligible Funds	16,324,101		Total:			

Values have been equalized using the uniform percentage of value.

The exempt amounts do not take into consideration, payments in lieu of taxes or other payments for municipal services

Consolidated County Fees

Facilities Rental Fees	<u>January - N</u>			<u>October - December</u>	Ticketed Events (concert) 1 Day Event Attendance Rent	al Fe	es
Flat Daily Rate	\$	3,500	\$ 3,000	\$ 3,500	0 - 3,500	\$	4,000
Move-in/ Rehearsal		2,000	1,500	2,000	3,501 - 4,000		5,000
Concourse/Floor only		1,700	1,500	1,700	4,001 - 4,500		6,000
Multi-day Rate					4,501 +		7,000
Monday - Thursday							
Day 1		2,500	2,000	2,500			
Day 2		2,000	1,500	2,000			
Day 3 + (add'l per da	ay)	1,500	1,000	1,500			
Friday - Sunday							
Day 1		3,500	2,500	3,500			
Day 2		3,000	2,000	3,000			
Day 3 + (add'l per da	іу)	2,500	1,500	2,500			
<u>Video System Fees</u>					Box Office Fees		
Additional copies	each		\$10		Usage (per seller)	\$	850
Audio	Hourly		63		Day of show (per seller)		100
Camera Operator	Hourly		63		Ticket Master charges (per ticket)		
Director	Hourly		63		Box Office		0.08
Graphics Coordinator	Hourly		63		Remotes*		0.15
Instant Replay Operator	Hourly		63		Phone*		3.25%
Producer	Hourly		90		Box Office Window (plus expenses)		4%
Record Fee	(2 Copies)		50		Group Sales (gross sales + expenses)		10%
Usage Fee	Flat Fee		425		*subject to inter-bank rate changes		
User Fees					Public Safety Fees		
Basketball Court Rental	Hourly		\$150		Uniformed Police Officers (hourly)		\$30
Exhibitor Elec. Drops	Day per Drop		35		Medical/Ambulance Personnel (hourly)		150
Forklift	Daily		150		Ununiformed Security Officer (hourly)		22
Head Usher	Hourly		15.00		Ununiformed Security Officer Supervisor (hourly)		30
Ice Time Rental	Hourly		200				
Internet	Flat Fee		125				
Legal Fee	Flat Fee		100		Concessions		
Legal Notice			Press & Sun Rate		Food Consultants Inc.		
Pipe and Drape	Per linear foot		3		American Food & Vending		
Pyrotechnics Permit	per show		City Clerk Rate		Local I.A.T.S.E. #54		
Spotlights	each		. 125		Building setups		
Street Permit	1st Day		30		Show move-in/move-out		
	2+ (Daily)		15		Show setup		
	()/				Performances		
Tables	each		5				
Telephone	per line		50				
Ushers	Hourly		12.50				

### 2018 Floyd L. Maines Veterans' Memorial Arena

# 2018 Broome County Forum

Facilities Rental Fees		Box Office Fees		
Move-in/ Rehearsal		Usage (per seller)	per seller	\$ 300
Up to 5 Hours	\$ 250	Day of show (per seller)	per seller	100
5+ Hours (per hour)	75	Ticket Master charges (per ticket)	per ticket	
Multi-day Rate		Box Office		0.08
Monday - Thursday		Remotes*		0.15
Day 1	1,500	Telephone*		3.25%
Day 2	1,000	Box Office Window (plus expenses)		4%
Day 3 + (add'l per day)	700	*subject to inter-bank rate changes		
Friday - Sunday				
Day 1	1,500	Public Safety Fees		
Day 2	1,300	Uniformed Police Officers (hourly)	hourly	\$30
Day 3 + (add'l per day)	1,000	Ununiformed Security Officer (hourly)	hourly	22
Two Shows in one day	700	Ununiformed Security Officer Supervisor (hourly)	hourly	30
Non-Profit Facility Rental Fees		<u>User Fees</u>		
Day 1	\$ 1,000	Head Usher	Hourly	15.00
Day 2	500	Internet	flat fee	125
		Forklift	daily	150
		Legal Fee	flat fee	100
Concessions		Legal Notice		Press & Sun Rate
Food Consultants Inc.		Parking Permit	1st Day	30
American Food & Vending			2+ Day	15
Local I.A.T.S.E. #54		Pipe and Drape	per linear foot	3
Building setups		Pyrotechnic Permit	City C	lerk Rate
Show move-in/move-out		Spotlights	each per show	125
Show setup		Tables	each, per event	5
Performances		Telephone	per line	50
		Ushers	Hourly	12.50

Five or more performances will have the fee for second show of day waived

# 2018 Parks and Recreation Fees

Greenwood Park			
<u>Camping</u>	4		
Off Season rate (Before Memorial Day, After Labour Day)	\$15		
In Season Rate			
All Campsites Non-Electric	20		
All Campsite Electric	25		
Reservation Fee (1 time per site/per stay*)	5		
Seasonal Rate (Memorial Day-Labor Day), Limit 5 sites/season **	1,900		
Shelters			
Weekdays	\$30		
Weekends/Holidays	90		
		Hourly	Daily
Boat Rentals ****	Deposit***	Rate	Rate
Canoes, Rowboats	\$10	\$5	\$20
Paddleboats, Kayaks	10	8	n/a
Sailboats	10	8	30
Senior Citizen (62+ yrs) and Veteran Discount Rowboats (M-F, no holidays)	5	3	10
Cross Country Skiing ****			
Rental per hour (skis & snowshoes)	\$5		
Trail fee per day (non-renters)	5		
Season pass	35		
	Hourly	Daily	
Ground Rentals ^	Rate	Rate	
Softball, Baseball or Soccer	N/A	\$15	
Volleyball	\$10	N/A	
Memorial Day (Fri-Mon), Independence Day (July 2nd-July 6th), La	bor Day (Fri-Sun)		
*Per Stay is defined as per financial transaction			
**Rate defined as residency/reservations for 75 days	or more		
***Or provide Credit Card & Drivers License			

\*\*\*Or provide Credit Card & Drivers License \*\*\*\*Renter pays for all damages to rentals ^Park Manager will assign field numbers based on lining availability

Membership
------------

Adult Membership	\$1,550				
Husband and Wife	2,250				
Seniors – over 62	1,400				
Seniors: Husband/Wife over 62	2,100				
Intermediate (19-24)	1,100				
Junior (under 18)	600				
Daily Fees	Adult	Senior	Junior*	Twilight	
Monday thru Thursday	\$34	\$31	\$25	\$-	
Monday thru Thursday with cart	49	46	40		
Monday-Friday after 4:00 pm				40	
Friday with cart	58	55	45	0	
Sat, Sun & Holiday with cart	66	66	49		
Sat, Sun & Holidays after 3:00 pm				46	
*Drivers License Required					
<u>Miscellaneous</u>				Frequent Play	/ Cards 8 (e
Cart per person – daily	\$15			Weekdays ca	rt NOT inclu
Club Storage	50			Adult or Senio	ors- Weeker
Handicaps	25			Seniors - We	ekdays cart
Locker Fee	50				

Frequent Play Cards 8 (eight) rounds	
Weekdays cart NOT included	\$245
Adult or Seniors- Weekends	450
Seniors - Weekdays cart NOT included	225

Tee Time may be made seven (7) days in advance.

Riding carts mandatory Friday, Saturday, Sunday and Holidays until 12:00 pm. (noon)

Pre-paid discount Cart Cards will be made available to Members at a reduced rate! 9 hole rates available

# 2018 Office of Management and Budget Town and County Unpaid Taxes

Property Taxes-Town and County			
Interest	monthly	1%	February 1 and later
Handling Charge	each unpaid tax parcel	\$1	April
Late Charge	amount of unpaid tax	5%	April
Advertising Fee	each tax parcel published as unpaid	\$7	August
Title Search Fee	each tax parcel researched for foreclosure	\$150	November
Redemption Fee	each parcel filed as in the foreclosure action	\$1	November
Property Taxes-Town and County-School Tax Relevy Relevy Fee	amount of original tax and school district late fee	7%	
Property Taxes-Town and County-Village Tax Relevy			
Relevy Fee	amount of original tax and school district late fee	7%	
Handling Charge	each unpaid tax parcel	\$1	
Tax Search Certificates		\$20	
NSF Fee		\$20	

## 2018 County Clerk Fee Schedule

Business Certificates (Partnership or Individual)		Real Estate		<u>Searches</u>	
Form	\$ 1	Leases, Easements, Power of Attorney		Each two year period	<b>\$</b> 5
File certificate	25	Release of lien of estate tax:		Per name/Per category	
File amended certificate	25	Record	\$45	Ex. Deed, mortgage, DBA	
File discontinuance no fee		Plus \$5.00/per printed side of each page			
Certify a prepared copy	5	Plus \$.50 per notation			
		Transfer Tax Affidavit (TP584)			
Liens		One original One copy	10	Certification of Document	
Attachment (notice of) –		Real Property Transfer Report (RP5217)		Other than cover by special law	\$5
File and record	\$20	Residential	125		
Cancel no fee		All others	250	Fax Documents	
Building and Loan Agreement		Small Claims assessment review	30	Per page	\$ 1
File original or amendment	25	Miscellaneous filing	5		
Discharge no fee					
Common Charge Lien, filing	5	Uniform Commercial Code		Passports	
Crime Victim Lien no fee		UCC-1 Original Financing Statement with Adder	ndur \$40	Passport	\$ 25
State Tax Lien no fee		UCC-3 Amendment – Continue, Assign or Termi	inate	Photos (service available in Clerk's Office)	10
Federal Tax Lien	40	with Addendum	40		
Hospital Lien no fee		UCC-11		Copies	
Lis Pendens	45	Written search request	25	Recorded and filed documents (to file no fe	e)
Plus \$.50 per notation		Copies/per document	5	\$.65/page. Minimum of \$1.30	
Mechanics Lien				To prepare and certify a copy	
Filing	15			\$1.25/page. Minimum of \$5.00	
Discharge no fee				Maps	\$ <b>5</b>
Affidavit of service	5			Certified copies are additional	5
Notice of Lending Filing	15				

## 2018 County Clerk Fee Schedule

<u>Civil Action</u>		<u>Mortgages</u>		Wage Assignments		
Issuance of index number	\$210	Record (including recording page)	\$45	Filing		\$5
Request for judicial intervention	95	Plus 5.00/per page		Satisfaction no fee		
Note of Issue	30	Plus .50/per notation		Satisfaction or cancel no fee		
Jury demand	65	Assignment (including recording page)	45			
Notice of Appeal	65	Plus 5.00/per page		Notice of lending, filing		15
Dissolution of Marriage Certificate	5	Plus .50/per notation		Public welfare lien no fee		
Separation Agreements	5	Plus 3.50 each additional mortgage		Surety Bond		5
Motion/cross motion/Order to show caus	45	Consolidation extension, modification				
Stipulation of settlement or		Subordination, corrections, etc.	45			
voluntary discontinuance	35	Plus 5.00/per page50 per notation				
Certificate of Divorce	5	Affidavits filed with mortgage	5			
		Discharge (Including recording page)	45			
Judgments/Executions		Plus 5.00/per page50/per notation		Survey Maps		
Docket and enter, taxing costs	\$45	Plus 13.50/each additional mortgage		Filing		\$10
Satisfaction of judgment no fee		Release part of mortgaged premises		Requirements: Linen or Mylar original		
Transcript of judgment:		(Including recording page)	45	8 ½ x 11 minimum		
Filing	10	Plus 5.00/per page50/per notation		34 x 44 maximum		
		Estoppel Certificate (including recording		Subdivision with five or more lots require he	ealth dep	ot
Issue a transcript	5	page)	45	seal		
Certificate of:		Plus 5.00/per page50/per notation		Copies		\$5
Disposition, cancellation or assignment				Certified Copy additional		5.2
To issue or file	5					
Exemplified Judgment	15					
Other Deal Estate Taylor		Other		Notary Public		
<u>Other Real Estate Taxes</u> Mortgage Tax		Remote Access Fee Per Annum	\$250/month	File Certificate of Appointment	Ś	60
1% of the amount of the mortgage		Credit Card Fees + Internet fee	\$2.50,1101111	File Certificate of Official Character	Ŷ	5
1% of the amount of the moltgage		credit Card rees + internet ree	Ş1.50	Issue Certificate of Appointment		5
				Certificate Authenticating Notary		3
If a bank, credit union, or lending				certificate Autochticating Notary		5
agency is involved, they pay 1/4%						
and the borrower pays 3/4%						
Transfer Tax		Oath of Office	No fee			
5 per \$1,000		Oath for Commissioner of Deeds	\$1			

### 2018 Department of Motor Vehicles Fees

Registration Fees (2 Years)

Civil Penalty (insurance lapse) Fees*			Passenger	· Vehicles	-		Com	mercia	al Vehicles	
First 30 days	\$8 per day	Weight (lbs.)	Fee	Weight (lbs.)	Fee	Weight(lbs.)		Fee	Weight (lbs.)	Fee
31 - 60 days	\$10/day + \$240	0000 - 1650	\$ 26.00	4351 - 4450	\$ 78.50	000 - 500	\$	7.00	9,001 - 9,500	\$ 137.00
61 - 90 days	\$12/day + \$540	1651 - 1750	27.50	4451 - 4550	81.00	501 - 1,000		14.50	9,501 - 10,000	144.00
		1751 - 1850	29.00	4551 - 4650	83.50	1,001 - 1,500		21.50	10,001 - 10,500	151.00
License, Permit, or ID Fees*		1851 - 1950	31.00	4651 - 4750	85.50	1,501 - 2,000		29.00	10,501 - 11,000	158.50
Original Licenses/Permits Fees*	\$ 64.25/120	1951 - 2050	32.50	4751 - 4850	88.00	2,001 - 2,500		36.00	11,001 - 11,500	165.50
License Renewal		2051 - 2150	34.00	4851 - 4950	90.50	2,501 - 3,000		43.00	11,501 - 12,000	173.00
CDL**	164.50	2151 - 2250	35.50	4951 - 5050	93.00	3,001 - 3,500		50.50	12,001 - 12,500	180.00
Class D, DJ **	64.50/80.50	2251 - 2350	37.50	5051 - 5150	95.50	3,501 - 4,000		57.50	12,501 - 13,000	187.00
Class A, B or C**	164.50/180.50	2351 - 2450	39.00	5151 - 5250	98.00	4,001 - 4,500		65.00	13,001 - 13,500	194.50
Class E**	112.50/128.50	2451 - 2550	40.50	5251 - 5350	100.50	4,501 - 5,000		72.00	13,501 - 14,000	201.50
Class EM	120.50	2551 - 2650	42.00	5351 - 5450	102.50	5,001 - 5,500		79.00	14,001 - 14,500	209.00
Class M, MJ, DM or DJMJ*	72.50/88.50	2651 - 2750	43.50	5451 - 5550	105.00	5,501 - 6,000		86.50	14,501 - 15,000	216.00
Non Driver ID		2751 - 2850	45.50	5551 - 5650	107.50	6,001 - 6,500		93.50	15,001 - 15,500	223.00
4 year/8 year	9/13	2851 - 2950	47.00	5651 - 5750	110.00	6,501 - 7,000		01.00	15,501 - 16,000	230.50
10 yr-62 or older or SSI Recip.	6.50	2951 - 3050	48.50	5751 - 5850	112.50	7,001 - 7,500	1	08.00	16,001 - 16,500	237.50
		3051 - 3150	50.00	5851 - 5950	115.00	7,501 - 8,000		15.00	16,501 - 17,000	245.00
<u>Other</u>		3151 - 3250	52.00	5951 - 6050	117.00	8,001 - 8,500	1	22.50	17,001 - 17,500	252.00
In-Transit Permit Fees	\$12.50	3251 - 3350	53.50	6051 - 6150	119.50	8,501 - 9,000	1	29.50	17,501 - 18,000	259.00
Plate (General)	25.00	3351 - 3450	55.00	6151 - 6250	122.00					
Title	50.00	3451 - 3550	56.50	6251 - 6350	124.50	* Based on gross w	eight (/	Annual	= \$3.60/500 lbs)	
Plate Surrender (Co. Fee)	1.00	3551 - 3650	59.00	6351 - 6450	127.00					
Registration		3651 - 3750	61.50	6451 - 6550	129.50					
Boats - based on size	22.50/93.75	3751 - 3850	64.00	6551 - 6650	131.50					
ATV***	12.50	3851 - 3950	66.50	6651 - 6750	134.00	Vehicle Use Taxes	for Con	nmercia	al Vehicles	
Snowmobile***	100.00	3951 - 4050	69.00	6751 - 6850	136.50	for All Original Reg	istratio	ns and	Renewals	
Trailer	Based on weight	4051 - 4150	71.00	6851 - 6950	139.00					
	0	4151 - 4250	73.50	6951 or more	140.00	Broome - \$20 for	two ye	ars (\$1	0/year)	
		4251 - 4350	76.00							

\*See <u>www.NYSDMV.com</u> public website for more details.

\*Fees based on gross weight (Annual = \$.81/100 lbs)

\*\*If also Class DM, e.g., add \$8 to renewal fee \*\*\*Fees vary based on membership in trail

### Broome County Health Department 2018 Fee Schedule

### Environmental Health Services Division

<u>Permits</u>	Fee	Plan Review	Fee
Food Service		Food Service	\$ 50
High Risk Food	\$ 300	Pools/Beaches	250
High Risk Food (Seasonal)	150	Spa	200
Medium Risk Food	200	Hotels/Motels/Per Room	15
Medium Risk Food (Seasonal)	100	Traver Trailer Camp/Per Site	10
Low Risk Food	100	Mobile Home Parks/Per Site	25
Low Risk Food (Seasonal)	50	Children's Camps	400
Temporary Food	50	Mass Gatherings	26,000
Pools/Beaches			
Bathers 100	\$ 155	Sewage/Disposal	
Bathers more than 100	309	New Construction	\$ 50
Hotels/Motels		Existing Construction	190
Base Fee	\$ 203	Commercial Engineering Plan	75
Room Fee (20 or more)	15		
Mobile Home Parks (Base Fee) based on sites			
1 - 20	\$ 215	Land Development/Per Site	
21 - 40	285	Private Water/Private Sewer	\$ 40
41 - 75	835	Private Sewer/Public Water	30
76 and above	1075	Private Water/Public Sewer	20
Private Water (Surcharge) based on sites		Proposed Public Water/Sewer	15
41-75	\$ 60	Existing Public Water/Sewer	12.50
76 and above	120		
Private Sewage (Surcharge) based on sites		Community Water	
41-75	\$ 60	New Source	\$ 500
76 and above	120	Distribution	\$ 250
Travel Trailer			
Base Fee	\$ 60	Miscellaneous	
Per Site	1	Record Search/Per Page	\$ 0.25
Children's Camps	\$ 100		

### 2018 Fee Schedule Maternal Child Health and Development Division

Medication Administration Training	Fee		
Classroom Full Day Training	\$	100	
Independent Study		70	

Service	Fee	<u>Service</u>	F	ee
Comprehensive Pre-Employment Physical Examination	\$ 160	Additional Charges		
Comprehensive STD Screen	160	Urinalysis Dip		\$5
TB MD Initial Visit	110	Vision Screen		10
STD Screen	110	Hearing Screen		30
Pre-Employment Physical Examination	105	Pulmonary Function Test with Interpretation		50
TB Repeat MD Visit	50	Mantoux Test		10
EKG Evaluation	50	Mantoux Assessment		10
HIV Post-Test Counseling - Positive or Reactive	50	Flu Vaccine	:	18.16
Limited Visit	75	Fluzone High Dose		44
TB History or Medication Refills (Nurse/Directly Observed Therapy)	50	MMR		75
Home Visit DOT	60	Td		26
Education and Counseling	35	Tdap		37
HIV Counseling	35	Pneumovax	5	89.95
HIV Rapid Test	35	Hepatitis A		35
Lead Screening	25	Hepatitis B		40
Health Assessment (Employee Health)	25	Hepatitis A&B		59
STD Screen Partial	50	HPV		135
Brief Visit/Followup	50	Varicella		125
Wart Treatment Penis	130	Meningococcal Vaccine		118
Wart Treatment Vulva	130	Rabies		300
Wart Treatment Vagina	115	Venipuncture		10
Wart Treatment Anal	240			
Wart Treatment Other	110	Vaccine Administration		
Hepatitus C Antibody Testing	35	Single Dose (VFC)	\$	17
Minimal visit	25	Single Dose ( Non VFC)		25
		Multiple dose (Non VFC)		15
		Mass Flu		25

Clinic Division

Sliding fee scale for all clients, except travel and out-of-county clients, which are full fee. Rates are based on Medicare Physician Fee Schedule.

Vaccines that are not state supplied are charged at full cost of vaccine and may be subject to change.

Vaccine and administration rates are determined based on actual costs. Medicare and provider rates and may be subject to change.

Laboratory costs are based on contracted services and laboratory costs may change with contract renewals.

# 2018 Landfill Fee Schedule

<u>Material Tip Fee</u>		Fee
Asbestos (residential)	А	\$ 100
Asbestos Bulk (commercial)	AB	60
Auto Fluff	AF	15
Residential Aggregates	AG	45
Ash (Coal)	ASH	17
Animal Waste	AW	100
Burried Aggregates	BAG	45
Construction & Demo Debris	С	45
Non-Friable Asbestos	CA	45
Contaminated Debris	CD	45
Contaminated Soil	CS	27
Contaminated Soil Bury	CSB	45
Contaminated Commercial Garbage	CX	45
Glass Aggregate	GLAG	10
Municipal Cleanup Construction	MCC	45
Municipal Cleanup Garbage	MCX	45
Pallets	Р	45
Grit and Sludge	S	45
Stabilized Sludge and Grit	SG	40
Tree Stumps	ST	45
Tires	Т	155
Commercial Garbage	Х	45
Leaf and Yard Waste	Y	20

Miscellaneous Charges		Fee
Compost Bin	BIN	\$ 45
Freon Unit	F	10
Municipal Cleanup Individual Tire	MCT1	2.50
Blue Recycling Bin	RBIN	14
Car Tire	T1	2.50
Safety Vest	V	5
Yellow Recycling Bin	YB	3.07

Contracted volume based pricing may vary

# Broome County Office for Aging 2018 Fees and Suggested Contributions Update

		2017	2018	2017	2018
		Fee	Fee	Suggested	Suggested
				Contribution	Contribution
Adult Day Care	Daily	n/a	n/a	\$20.00	\$20.00
Adult Day Care - MLTC	Daily	\$45.00 - \$60.00	\$45.00 - \$60.00	n/a	n/a
Adult Day Care - Private Pay	Half Day	\$24.00	\$24.00	n/a	n/a
Adult Day Care - Private Pay	Daily	\$45.00	\$45.00	n/a	n/a
Caregiver Respite Service	4 hours	n/a	n/a	\$15-\$52/day	\$15-\$52/day
Congregate Meals at Senior Center		n/a	n/a	\$3.25	\$3.25
EISEP (Contribution)	Hourly	n/a	n/a	\$2.75-\$6.50	\$2.75-\$6.50
EISEP (Cost share)	Hourly	Varies by client income	Varies by client income	n/a	n/a
Home Delivered Meals		n/a	n/a	\$3.25	\$3.25
MLTC Clients Home Delivered Meals		\$5.35 - \$8.00	\$5.35 - \$8.00	n/a	n/a
MLTC Congregate Meals at Senior Center		\$6.00 - \$6.50	\$6.00 - \$6.50	n/a	n/a
Senior News Advertisements		Varies by ad size/number	No change planned	n/a	n/a
Senior News Subscription	Annual	n/a	n/a	\$10.00	\$10.00
Transportation	One way	n/a	n/a	\$1.50	\$1.50
Transportation - MLTC	One way	\$11.00 - \$15.00	\$11.00 - \$15.00	n/a	n/a

These fees and suggested contributions are ALL subject to change based on actual allocations that we receive from our grantors.

### 2018 Broome County Planning Fee Schedule for Services and Data

#### Private Fees

<u>Prints</u>			
	Existing Map Project	Tax Parcel Sheet Map	Single Historic Photo Tile
Size			(or portion)
8.5″x11″	\$0.50	\$0.50	\$0.50
11"x17"	1.00	1.00	1.00
17"x22"	2.00	2.00	2.00
22"x34"	4.00	4.00	4.00
34"x44"	8.00	8.00	8.00
Custom >44" (per foot)	2.00	2.00	2.00

Existing map projects, photo tiles, and tax parcel sheet maps exist in digital format and require no alteration

Copies	8.5"x11"	11"x17"	Large
Existing paper maps or documents:	\$0.50	\$1.00	\$8.00

## New Map Projects

Under One Half (1/2) Hour	\$12.00
Over One Half (1/2) Hour	25.00 per hour

New map projects generally include the following:

Adding GIS layers and/or imagery, labeling of features, selection, categorization of features by attributes or location layout setup(map extent, title, north arrow, scale bar, etc.) exporting to PDF. Fee does not include prints. Alterations to an existing map project is considered a new project.

#### Data Manipulation

Joining, geocoding, creation from tabular data	\$10.00
Other manipulation not listed above	25.00 per hour

Source data includes existing County or user-supplied data in digital format. Preferred formats include Txt, Excel, or DBF. User Supplied data must be formatted properly and will not be reformatted by the County. Output data provided in ESRI shapefile and/or tabular format A list of un-joined non-geocoded records provided for no fee if requested. Fee is for data manipulation and resulting digital data only Map projects and prints supplied at the rates above. Additional fees apply to joining County GIS data with an fee in this schedule

### 2018 Broome County Planning Fee Schedule for Services and Data (Continued)

GIS Data, Imagery and Other Data	
No fee for GIS data except:	
Parcels:	
All County parcels with attributes	\$2,500.00
Yearly updates	500.00
All County parcels boundaries only	\$250.00
Yearly updates	50.00
Individual Parcel: \$ .03 per parcel record (minimum \$25)	
DEMs or any DEM-derived product	\$100.00
Aerial Photos	
(1937, 1944, 1965, 1973, 1981, 1989, 1999)	All Images for a single year: \$ 500.00 (geo-referenced or non-geo-referenced)
Individual Image: \$5 (non-geo-referenced)	
Municipal Fees	
Prints or copies:	
No charge for up to five(5) copies or prints of a par	ticular map or document.
Over five(5) copies or prints one half $(1/2)$ the fee v	will be charged.
Tax map prints	
One quarter (1/4) the fee charged.	
PDF files provided at no cost.	
Map updates provided to local assessors at no cost	; per State law.
New map projects	
No charge for projects taking up to two (2) hours to	o complete.
Projects requiring more than two (2) hours will be	determined on a case by case basis.
GIS Data and Imagery only: no charge	
Educational (Student) Fees	
No charge for GIS data. One half (1/2) charge for al	ll else.

Digital products or files created constitute a public record. Data used in their creation (including user-supplied data) are also subject to FOIL Prior notification or consent of the original requestor is not required. The County is not obligated to create records and may not honor all requests.(FOIL)

### 2018 Broome County Sheriff's Office Fees

Records Money		
Accident report(per page)		\$ 0.25
Other Public Safety Income:		
5th Avoidable Alarm		25.00
6th and up		50.00
Sheriff ID Fees		10.00
Pistol Permits (County share per Penal Law)		48.50
State Ready Inmates (daily, per Corrections Law Article 22, Section 601-C)		100.00
Other Local Governments		
Base rate per day inmate housing		85.00
Medical per day inmate housing		300.00
Special housing per day		150.00
US Marshal Jail Facility (daily)		97.00
Sheriff Fees (not including mileage, if applicable) Income Execution		
First Stage		\$ 50.00
5		\$ 50.00 50.00
Second Stage		50.00
Second Stage only		50.00
Property Execution Levy	*	90.00
		350.00
Sale Deposit		550.00
Real Property Deposit	*	15.00
Postings of notice of sale Summons with Complaint, Notice and Petition	*	15.00
Information Subpoena	*	45.00
Subpeona (Duces Tecum)	*	43.00 15.00
Citation	*	15.00
3 or 30 day notice to tenant	*	22.00
Show Cause Order	*	45.00
Notice of Motion	*	45.00
Writ of Habeas Corpus(Contempt Order)	*	45.00
Order/Warrant of Arrest	*	45.00 65.00
Other Mandate orders	*	45.00
Order of Seizure	*	90.00
Additional Defendant Served		40.00
With Summons and Complaint		15.00
Each Additional Service		15.00
Order of Attachment	*	85.00
Additional Levy		40.00
With Summons and Complaint		15.00
Each Additional Service		15.00
Notice of Appeal	*	30.00
Notice of Petition/Petition to Recover	*	47.00
Additional Tenant		15.00
Warrant of Eviction	*	112.00
Additional Tenant		30.00
		30.00

Mileage Chart			
Airport	\$ 17.00	Lisle	\$ 28.00
Binghamton City	6.00	Maine	20.00
Castle Creek	14.00	Marathon	35.00
Center Village	26.00	McClure	30.50
Chenango Bridge	8.50	Murphy Road	12.00
Chenango Forks	16.00	Nanticoke	26.00
City of Binghamton	6.00	Nineveh	28.00
Colesville Road	16.50	North Sanford	33.00
Conklin	12.00	Port Crane	13.00
Conklin Forks	14.00	Port Dickinson	6.00
Corbettsville	16.50	Pierce Creek Road	12.00
Damascus	29.00	Richford	30.50
Deposit	34.00	Ross Corners	14.00
East Maine	20.00	Sanitaria Springs	16.00
Endicott	12.00	Tracey Creek Road	16.50
Endwell	9.50	Triangle	29.00
Glen Aubrey	23.50	Tunnel Road	23.50
Glendale	14.00	Union Center	15.50
Harpursville	24.50	Vestal Center	19.50
Hawleyton	12.00	Vestal	14.00
Johnson City	7.00	West Corners	13.00
Kattelville Road	13.00	Whitney Point	26.00
Killawog	30.50	Windsor	26.00
Kirkwood	13.00		

### 2018 Audit and Control Fee Schedule Weights and Measures

<u>Scales</u>	
Up to and including 15 kg (33 lb) capacity:	
for each of the first five scales per establishment	\$20
for each scale per establishment after the first five	10
15 kg (33 lb) - 300 kg (661 lb) capacity	40
301 kg (661 lb) - 1,500 kg (3,307 lb) capacity	100
1,501 kg (3,307 lb) - 7,000 kg (15,432 lb) capacity	140
7,001 kg (15,432 lb) - 23,000 kg (50,706 lb) capacity	160
23,001 kg (50,706 lb) capacity	200
Tank, batch and crane scales	200
Vehicles	
Metering systems 300 L/min (79 gpm) or less	\$100
"Re-seal" - adopted by the Broome County Legislature 11/20/03	25
Metering systems over 300 L/min (79 gpm)	120
Compartment capacity calibration:	
3,000 L (793 gal) or less	\$40
3,000+ L (793 gal) - 6,000 L (1,585 gal)	80
6,000+ L (1,585 gal) -12,000 L (3,170 gal)	120
12,000 L (3,170 gal) or more	240
Bulk milk tanks capacity	
3,000 L (793 gal) or less	\$40
3,000+ L (793 gal) - 6,000 L (1,585 gal)	80
6,000+ L (1,585 gal) -12,000 L (3,170 gal)	120
12,000 L (3,170 gal) or more	240
Timing devices	
All commercially used devices where time is a basis for charge	\$4

Devices owned or operated by governmental agencies are exempt

Linear field measures	
1 m (39 in) or less	\$4
1+ m (39 in) - 16 m (52 ft)	8
16+ m (52 ft) - 31 m (102 ft)	12
31+ m (102 ft)	20
Fabric measuring devices	20
Wire and cordage measuring devices	40
Taxi meters	
Any taxi meter used to calculate the value of a measured ride	\$40
Stationary petroleum metering systems	
400 L/min (106 gpm) or less	\$100
400+ L/min (106 gpm) - 2,000 L/min (528 gpm)	120
2,000+ L/min (528 gpm) - 4,000 L/min (1,057 gpm)	140
4,000 L/min (1,057 gpm) or more	160
Liquid measures and devices	
Liquid measures 20 L (5 gal) or less	\$8
Liquid pump (hand-operated) 20 L (5 gal) or less	20
<u>Weights - field standard (Class F)</u>	
3 kg (7 lb) or less	\$8
3 + kg (7 lb) - 30 kg (66 lb)	16
30 + kg (66 lb) - 300 kg (661 lb)	32
300 + kg (661 lb) - 1,200 kg (2,646 lb)	60
Petroleum dispensing and measuring devices	
Single dispensing pump	\$20
Dual dispensing pump	40
Blend dispensing pump	40

Grease and oil pump

# 2018 Broome County Fee Schedule

Greater Binghamton Airport			Front Street Dog Shelter				
Short Term Parking Rates			Adoption Fee	\$225			
First Fifteen Minutes		Free					
16-60 Minutes		\$1		Impoundment	it		
Second - Fifth Hour	Hourly	2.25	Redemption Fees:	First Second	Third		
Maximum Daily	Daily	11.00	0-24 hours	\$50 \$60	\$70		
Maximum Weekly	Weekly	77.00	Each Additional Day (begins next business day)	10 10	10		
Long Term Rates			Accepting Unwanted Dogs Pet Sign overs	50			
First and Second Hour	Hourly	\$1	Bath Fee	30			
After Three Hours	Hourly	2.00	Dog adopted from shelter less than 30 days	No fee			
Maximum Daily	Daily	8.00	Owner Requested Euthanasia	90			
Maximum Weekly	Weekly	56.00	Prearranged or Emergency Boarding Vaccination Fee (certificate provided)	\$25/day per dog 30			
Willow Point Nursing Home			Security				
Semi-private Room Daily Rate		\$335.00	Taxicab Fees				
Plus: New York State Assessment (6%)		20.10	Business License (annual)	\$250	\$250		
Total		\$355.10	Driver's License	120			
		\$345.00	New Applicant	120			
-	Private Room Daily Rate		Re-issuing	150			
	Plus: New York State Assessment (6%)		Renewal	60			
Total		\$365.70	Replace	25			
Cable Television	Monthly	\$6.00	Vehicle License(annual)				
Phone Service per room	Monthly	6.25	Hybrid	\$100			
			Non-hybrid	300			
Guest Meals		\$7.00	Replace	25			
			Transfer	25			
Hair Care Price List:							
Haircut - Men's		\$ 8.50	Vehicle Inspection				
Haircut - Women's		10.25	Inspection	\$25			
Shampoo, Cut and Set		18.25	Replacement	25			
Shampoo and Set		10.50	Re-inspect	25			
Permanent		28.00					
Conditioner		2.00	Events Parking Fee	\$4			
Tint or Six Week Color		22.00	Pre Employment Screening	50			
Shampoo		3.50	Non-Employee Identification renewal	10			
Color Rinse		1.50	Non-Employee Identification replacement	10			
			Employee Photo Identification Replacement	10			
			Employee Parking Identification Replacement	10			

# 2018 Broome County Fee Schedule

Civil Service Exams		
Open-competitive	\$	20
Promotional		10
Uniformed OC		30
Uniformed Prom		20
*Unemployed DSS recipients who are primarily responsible		
for their household may receive waivers		
Legislature		0.25
Freedom of Information Request (per page)		\$0.25 2.00
FOI CD		2.00
FOI Photograph (Polaroid)		2.00 0.28
FOI Digital Photograph (Standard Paper)		0.20
FOI Digital Photograph (photographic paper)		0.00
Budget Book (hard copy)		2.00
Budget Book (CD)		3.50
Capital Improvement Program		5.50
Real Property Tax Services		
Small Maps	\$	3
Large Maps		5
Planametric Map:		
Small Maps		3
Large Maps		5
Full County Maps-Disk		500
Title Search Fee		150
Full Sheet Aerial Maps		20
Tax Receipt (pick up)		1
Tax Receipt (mail or fax)		2
Copies		0.25

Broome County Library			
Overdues (per day/item)			
Adult materials	Ş	50.10	
Print		0.10	
CDs		0.10	
Books on tape		0.10	
Interlibrary loan (ILL)		0.50	
VC/DVD		1.00	
Children's materials		0.10	
Print		0.10	
CDs		0.10	
VC/DVD		1.00	
Maximum fines			
Hardcover books and AV	\$	10	
VC/DVD		20	
Paperbacks and periodicals		5	
Youth Services hardcover books		5	
Interlibrary loan (ILL)		No Limit	
Repair for recirculation		Varies	
Processing fees		10	
Lost card		1.50	
Returned check fee		20	
Photocopies (public machines)		/copy	
Microfilm Prints		/copy	
Computer paper (for public computers)		.15/sheet	
Room Rental (May include additional charges)			
Broome County Government		Free	
City of Binghamton	Free		
All other agencies or groups	\$30	/hour	
,			

911 Emergency Services		
Wireline phones (per month)	\$	0.35
Wireless phones (per month)		0.30
Public Defender (Court Ordered Hourly Revenue)		
Misdemeanors		\$60
Felonies		75
Parole Matters		75
Real Property Tax Bill Processing Charges		
Maintenance	\$	0.85
Paper		0.06
Folding		0.05
Stuffing		0.07
Sealing		0.07
Printing		0.09
Additional Insert		0.07
Public Transportation (Bus Fees)		
Regular	\$	2
Transfers		ree
Seniors, Disabled, Veterans (All Day)		1
One Day Unlimited Ride Pass		5
One Week Unlimited Ride Pass		25
31-day Unlimited Ride Pass		70
31-day Student Pass		44
31-day Srs., Disabled, Veterans Pass		44
BC Country		3
BC Country Seniors & Disabled		2
BC Lift		3.00