Broome County SUNY BROOME

Recommended
BUDGET
FY 2023 - 2024

SUNY Broome 2023-24 Budget Proposed and Recommended Table of Contents

2023-2024 Officials	4
SUNY Broome Organizational Structure	
Broome County Legislative Budget Resolution	
County Executive Budget Message	8
2023-2024 Proposed and Recommended Operating Budget	10
SUNY Broome Proposed Budget Highlights	12
Full-Time Positions Authorized by SUNY Broome Board	16

2023-2024 Officials

SUNY Broome Officials

Dr. Kevin E. Drumm President

Dr. Penny Kelly Vice President for Academic Affairs

Michael J. Sullivan Vice President for Administrative & Financial Affairs

Dr. Carol A. Ross-Scott Vice President for Student Development &

Chief Diversity Officer

Jesse Wells Executive Enrollment Management Officer

Dr Kimberly B. McLain Associate Vice President and Dean of Health Sciences and

Institutional Effectiveness

Laura Hodel Assistant Vice President Human Resources and Student

Finance

SUNY Broome Board of Trustees

Kathy Connerton Chairperson
Barbara Fiala Vice-Chairperson

Jason Andrews
Tina Fernandez
Margaret M. Coffey
Marc Newman
James Orband
Anthony Paniccia
James Testani

Yelyzaveta Yatsuk Student Trustee

Broome County Executive Jason T. Garnar

Broome County Legislature

Steven J. Flagg	1 st District	Matthew J. Hilderbran	it 9 th District
Scott D. Baker	2 nd District	Erin V. Micha	10 th District
Kelly F. Wildoner	3 rd District	Susan V. Ryan	11 th District
Kim Myers	4 th District	Louis P. Augostini	12 th District
Daniel J. Reynolds	5 th District, Chairman	Bob Weslar	13 th District
Greg W. Baldwin	6 th District	Mary A. Kaminsky	14 th District
Matthew J. Pasquale	7 th District	Mark R. Whalen	15 th District
Jason E. Shaw	8 th District		

SUNY Broome Community College Organizational Chart

SUNY Broome Board of Trustees Diversity College President Shared Governance Councils

Academic

Science, Technologies, Engineering, and Mathematics (STEM)

Biology

Chemistry

Computer Sciences

Engineering Technologies

Engineering Science and Physics

Mathematics

Physical Sciences

Liberal Arts

Art and Design

Communication and Media Arts

English

Foreign Language, Speech and ESL

History, Philosophy and Social Sciences

Liberal Arts/Individual Studies

Performing Arts & Theater

Physical Education & Sports Studies

Psychology and Human Services

Teacher/Early Childhood Education

Health Sciences

Clinical Laboratory Technologies

Dental Hygiene

Health Information Technology

Medical Assisting/Individual Studies

Physical Therapist Assistant

Radiologic Technology

Business and Public Services

Accounting

Business Administration

Business Information Technology

Casino Management

Criminal Justice

FMT/Paramedic

Event Management

Financial Services

Fire Protection Technology

Homeland Security

Hotel/Restaurant Management

International Business

Marketing Management Sales

Office Administration

Paralegal

Sports Management

Academic Support

Academic Advising

Applied Learning & Careers

Bachelor Partnership

Career Transfer Services

Continuing Education

Associate Vice President and Deans

Distance Education

Educational Opportunity Program

Executive VP / CAO Office

Learning Assistance

Library

Outreach sites

Professional Development

Registrar

Workforce Development

Governance, Finance, Facilities, & Support

Governance

Board of Trustees

President's Office

Shared Governance

Strategic Planning

Finances

Accounts Payable

Budget

Copy Center

Finance Financial Aid

Fixed Asset & Inventory Management

Payroll

Purchasing

Student Accounts

Sponsored Programs

VPAFA Office

Facilities

Capital Project Management

Custodial Services

Facilities Planning

Facilities Improvement

Ice Center

Plant operation and maintenance

Utilities

Support

Alumni Affairs

Employee Wellness

General Institutional Expenses

Human Resources

Mail Room

Purchasing Retiree benefits

Institutional Effectiveness

Institutional Assessment **Teaching Resource Center**

Enrollment Management

Enrollment Planning

Fast Forward (High School Programming)

Early College

Marketing & Communications

- -Web Development
- -Social Media Coordination
- -Media Relations
- -Graphic Design
- -Video and Event Production

Enrollment Services

- -Placement Assessment
- -Enrollment Processing

Admissions

- -Recruiting
- -Admissions Counseling
- -International Admissions/Education
- -Study Abroad

Information Technology

Academic Computing

Technology Services

-Instructional Technology Support Network/Telecommunications

5

Student and Economic Development

Child Care Services Dean of Students

Athletics

Student Activities

Student housing

Counselina

Educational Opportunity Health and Safety

Public Safety

Records Management

Student Health Services

RESOLUTION ADOPTING THE BUDGET FOR SUNY BROOME FOR - 2023-2024

WHEREAS, the Broome County Legislature is required to approve the College's annual unrestricted operating budget, and

WHEREAS, such approval must state the total unrestricted appropriations, sponsor contribution and fiscal year for which the operating budget is approved, and

WHEREAS, the Finance Committee of the County Legislature recommends approval of the total budget and sponsor contribution as presented, now, therefore, be it

RESOLVED, that the unrestricted operating budget for SUNY Broome for the college fiscal year September 1, 2023 through August 31, 2024, in the sum of \$53,962,049 be approved, and be it

FURTHER RESOLVED, that the Sponsor Contribution for SUNY Broome for the College fiscal year September 1, 2023 through August 31, 2024, in the sum of \$7,556,274 be approved, and be it

FURTHER RESOLVED, that SUNY Broome's operating budget be submitted to the State University Board of Trustee's for approval.

Office of the Broome County Executive Jason T. Garnar, County Executive

May 25, 2023

Honorable Members Broome County Legislature Governmental Plaza Binghamton, New York 13902

Ladies and Gentlemen:

I respectfully submit the recommended 2023-24 SUNY Broome budget for your review.

SUNY Broome Community College plays an important role in our efforts to train and prepare students for their careers. I appreciate the efforts of the College and am recommending County support of \$7,556,274.

The SUNY Broome budget for 2023-24 includes an increase from the previous year's approved County sponsor support of \$74,815.

This recommended budget is necessary to maintain the quality of education, retain and facilitate student success, and allow facility maintenance at the College.

I would like to thank the Board of Trustees and the Administration at SUNY Broome for their work in developing a budget that invests in the education of our students and is responsible to local taxpayers.

Thank you.

Sincerely,

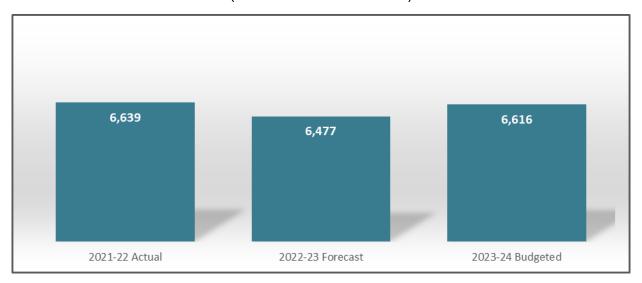
Jason T. Garnar County Executive

2023-24 SUNY Broome Community College proposed and recommended operating budget

	2022-23 Adopted Budget	,, Iq	2023-2024 changes proposed by College	pre	2023-24 budget proposed by College	ad ad ch	2023-24 additional changes recommended	rec	2023-24 budget recommended		
ASSUMPTIONS:											
Student enrollment FTE budget	t 3,250		(12)		3,238		•		3,238	%0	
EXPENSES:										% change	% budget
Personnel	\$ 28,868,007	↔	(103,834) \$		28,764,173		1	↔	28,764,173	-0.4%	53.3%
Fringe benefits	\$ 14,978,175	↔	(20,805)	↔	14,957,370		ı	↔	14,957,370	-0.1%	27.7%
Contractual expenses	\$ 6,714,249	↔	3,176,257	↔	9,890,506		1	↔	9,890,506	47.3%	18.3%
Repairs & Renovations	\$ 1,070,000	↔	(720,000)	\$	350,000			↔	350,000	-67.3%	%9.0
Total expenses	\$51,630,431		\$2,331,618	Ö	\$53,962,049	s			\$53,962,049	4.5%	100.0%
REVENUES:											
Tuition	\$ 15,360,018	↔	544,800	↔	544,800 \$ 15,904,818	↔	1	↔	15,904,818	3.5%	29.5%
Out of state tuition	\$ 1,354,206	↔	(5,553)	↔	1,348,653	↔	ı	↔	1,348,653	-0.4%	2.5%
State aid	\$ 13,009,779	↔	(10,073)	↔	12,999,706	↔	ı	↔	12,999,706	-0.1%	24.1%
Broome County (sponsor)	\$ 7,481,459	↔	149,629	↔	7,631,088	↔	(74,815)	↔	7,556,274	1.0%	14.0%
Fees & Out of County	\$ 11,924,371	↔	1,757,551	↔	13,681,922	↔	74,815	↔	13,756,737	15.4%	25.5%
Fund balance appropriation/Stimulus	\$ 2,500,598	↔	(104,736)	\$	2,395,862	\$	ı	\$	2,395,862	-4.2%	4.4%
Total revenues	\$51,630,431		\$2,331,618	\$	53,962,049		\$0		\$53,962,049	4.5%	100.0%

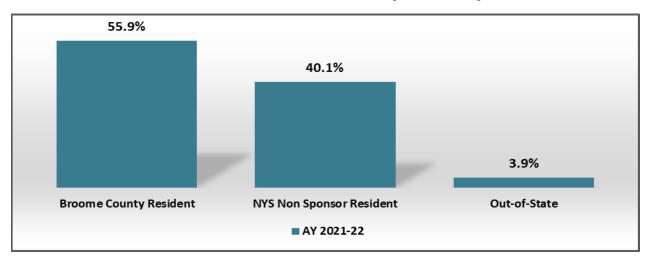
Total Student Enrollment Trends

(Full-Time and Part-Time)



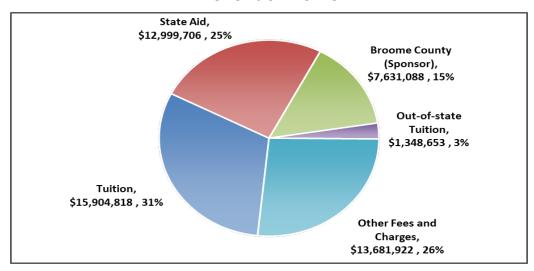
The 2023-24 Budget includes an estimated 2.1% increase in total student enrollment for a total of 6,616 students compared to the 2022-23 enrollment forecast of 6,477 students. Local high school graduates for the 2022-23 academic year are estimated to be flat compared to the prior year. A restructured student advising model is in place for better retention, and an increase of 50 students to the Binghamton Advantage Program are all factors in the 2023-24 enrollment assumptions incorporated into the budget.

Profile of Student Enrollment by Residency



Approximately 56% of the students enrolled at the College are Broome County residents and another 40% of enrolled students are residents within New York State, exclusive of Broome County. Only about 4% of enrolled students reside out-of-state and pay double the tuition rate.

Revenue Profile



Revenue Highlights:

- Student Tuition represents 31% of the total 2023-24 operating revenue
- State Aid represents 25% of the total 2023-24 operating revenue
- Approximately \$2.4M of HEERF (Federal Stimulus) funding will be needed to balance the budget

Tuition Increase of 3.6%; \$96 per Semester; \$192 Fall & Spring Semesters

The 2023-24 tuition increase is 3.6% or \$96 per semester.

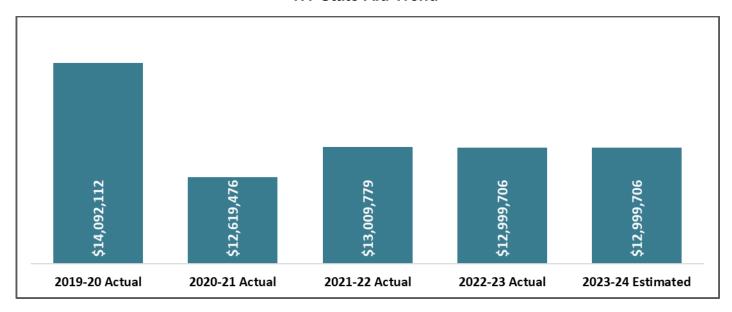
Tuition and fees are set by the SUNY Broome Board of Trustees and approved by the SUNY Board of Trustees.

Tuition Trend



For the past four years, the student tuition increase averages 2.67%

NY State Aid Trend



NY State Aid Annual Funding Level Estimated to Remain Flat

Broome County Operating Budget Support

State aid is estimated to remain flat at approximately \$13M for the 2023-24 proposed budget. The state's executive budget has proposed a flat \$2,997 per FTE rate or a floor base that is equal to 100% of the prior year's base state aid funding. SUNY Broome's per FTE base would result in a larger reduction in base state aid and therefore the 100% floor will be utilized in the 2023-24 budget. The five-year comparison period reflects an average annual decrease of 7.8%.

Broome County Sponsor Share

The 2023-24 proposed operating budget includes a request for a 2% increase in funding for the Broome County sponsor share.

	ome county of	h a. a. a	or emphore		210011100	bant, capit	a. cappe. t	Total
Fiscal Year	Amount	Increase	% Change	% Budget Funded by Broome County	Debt Service Payments	Less: Capital Chargeback Revenues	Net Broome County Capital Support	Amount
2020-21 Actual	6,850,000	(557,385)	-8%	14.5%	2,117,140	(366,193)	1,750,947	8,600,947
2021-22 Actual	7,407,385	557,385	8%	14.9%	2,049,169	(324,938)	1,724,231	9,131,616
2022-23 Actual	7,481,459	74,074	1%	15.3%	2,009,676	(324,938)	1,684,738	9,166,197
2023-24 Proposed	7,631,088	149,629	2%	14.8%	989,001	(324,938)	664,063	8,295,151

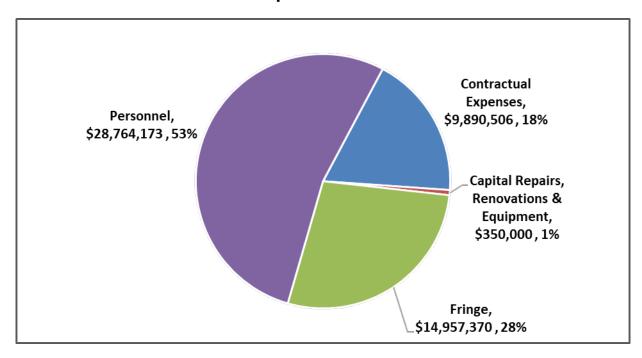
Broome County Capital Support

Total

Miscellaneous Revenues & Fees

Miscellaneous revenues, inclusive of sponsor chargebacks to other counties and student fees, are estimated to increase by approximately 12.9% for FY 2023-24.

Expense Profile



Expense Highlights:

- SUNY Broome Community College 2023-24 Budget reflects a 2.5% increase in total expenses compared to the 2022-23 forecast
- Capital Repairs, Renovations and Equipment is budgeted for \$350,000, which is approximately 0.3% of total fixed assets of approximately \$127M
- Contractual Expenses, inclusive of utilities, professional services, supplies and other
 institutional expenses, are estimated to increase by 14% compared to the 2022-23 forecast,
 which is due to an approximate 50% increase in utility costs and the fact that buildings are
 being fully utilized post the pandemic time period
- Personnel and Fringe Benefits are approximately 81% of the 2023-24 operating budget and are budgeted to increase slightly compared to the 2022-23 forecast

SUNY Broome Peer Community College Ranking

SUNY Broome spending continues to be student-focused, with approximately 43 percent of the annual operating costs invested directly into Instruction. Instructional costs include personnel/wages, fringe benefits, contractual expenses, and equipment. As a percentage of operating costs, SUNY Broome invests more in the instructional areas than two-thirds of all other SUNY community colleges, ranking 10th highest in spending. For General Administration costs, the College ranks 24th in spending, or 6th lowest out of 30 community colleges, which is very efficient.

Spending Level	Instruction
High	49%
SUNY Broome	43%
Rank/30	10th Highest
Average	40%
Low	28%

Spending Level	General Administration
High	29%
SUNY Broome	8%
Rank/30	6th Lowest
Average	11%
Low	7%

Title	Unit	Grade*	2020-21	2021-22	2022-23	2023-24
Counselor - 12	Faculty	8A	0	1	1	1
Counselor - 10	Faculty	8	1	1	1	1
Librarian	Faculty	8	0	1	1	1
Professor	Faculty	8	61	75	80	80
Applied Learning & Career Specialist	Faculty	7A	1	0	0	0
Programmer Analyst II	Faculty	7A	4	5	4	4
Systems Analyst	Faculty	7A	2	2	2	2
Web Developer	Faculty	7A	1	1	1	1
Senior Instructional Designer	Faculty	7	1	1	1	1
Associate Counselor - 12	Faculty	6A	1	1	1	1
Associate Librarian -12	Faculty	6A	1	1	3	3
Senior Accessibility Specialist	Faculty	6A	1	1	1	1
Senior Learning Specialist - 12	Faculty	6A	1	1	1	1
Senior Network/Telecomm Specialist	Faculty	6A	1	1	1	1
Associate Professor	Faculty	6	51	48	45	45
Senior Learning Specialist - 10	Faculty	6	2	2	2	2
Clinical Radiologic Tech Instructional Specialist	Faculty	5A	3	2	2	2
Instructional Designer	Faculty	5A	3	3	3	3
Network Telecommunications Specialist	Faculty	5A	1	2	2	2
Staff Associate -12	Faculty	5A	9	8	8	8
Staff Associate for Video & Photography	Faculty	5A	1	1	1	1
Accessibility Specialist	Faculty	5	1	1	1	1
Learning Specialist - 10	Faculty	5	1	1	1	1
Assistant Counselor -12	Faculty	4A	2	2	1	1
Assistant Librarian -12	Faculty	4A	3	2	1	1
Assistant Librarian - 10	Faculty	4	1	0	0	0
Clinical Nursing Skills Center Instructional Spec I	Faculty	4	1	1	1	1
Assistant Professor	Faculty	4	40	28	28	28
Academic Advisor	Faculty	ЗА	7	10	10	10
Instructor	Faculty	3	3	3	2	2
Technical Assistant IIA -12	Faculty	2A	13	13	14	14
Technical Assistant II	Faculty	2	2	2	2	2
Technical Assistant IA - 12	Faculty	1A	1	1	0	0
Director of Enrollment Service	Guild	12	1	0	0	0
Director of Facilities Management	Guild	12	1	1	1	1
Director of Information Technology	Guild	12	1	1	1	1
Director Continuing Ed & Worforce Development	Guild	11	1	1	1	1
Director of Financial Aid	Guild	11	1	0	0	0

Title	Unit	Grade*	2020-21	2021-22	2022-23	2023-24
Director of Financial Services	Guild	11	1	1	0	0
Director of Health & Safety	Guild	11	1	0	0	0
Director of LRC and LAD	Guild	10	1	1	1	1
Director of Campus Operations & Ice Center	Guild	10	0	1	1	1
Director of Admissions	Guild	10	1	1	1	1
Director of Athletics	Guild	9	1	1	1	1
Director of Campus Safety and Security	Guild	9	0	1	1	1
Director of Ice Center	Guild	9	1	0	0	0
Director of Student Activities	Guild	9	1	1	1	1
Registrar	Guild	9	-	1	1	1
Director of Marketing & Communications	Guild	9	1	1	1	1
Assistant Controller II	Guild	8	3	3	3	3
Assistant Controller I	Guild	7	0	0	1	1
Assistant Dir Administrative Information Systems	Guild	8	1	1	1	1
Assistant Director of Security & Health	Guild	8	1	1	1	1
Assistant Director Technology Services	Guild	8	1	1	1	1
Director of International Education	Guild	8	1	0	0	0
Director of Sponsored Programs	Guild	8	1	1	1	1
Director of Educational Opportunity Program	Guild	7	1	1	1	1
Assistant Registrar	Guild	7	1	1	1	1
Asst. to Dir. of Facilities Mgmt. for Capital Project Dev., Space Utitlization & Energy Mgmt.	Guild	7	1	1	1	1
Bursar	Guild	7	0	0	1	1
Asst to Director of Facilities Mgmt Cap Projects	Guild	7	0	1	1	1
Institutional Research Analyst	Guild	7	0	0	1	1
Assistant Director of Network/Telecommunications	Guild	6	1	1	1	1
Asst to Director of Campus Oper for Custodial Services	Guild	6	1	1	1	1
Asst to Director of Campus Oper for Physical Plant	Guild	6	1	1	1	1
Asst to Director of Campus Oper for Technical Services	Guild	6	1	0	0	0
Assistant Director of Student Financial Services	Guild	6	0	1	1	1
Assistant Director of Financial Aid - Operations	Guild	6	1	1	1	1
Assistant Director of Financial Aid - Veteran's Affairs	Guild	6	1	0	0	0
Environmental Health & Safety Coordinator	Guild	6	1	1	1	1
Resource/Compliance Officer	Guild	6	1	1	1	1
Special Events Coordinator	Guild	6	1	1	1	1
Student Rights & Responsibilites Coordinator	Guild	6	1	1	1	1
Assistant Director Ice Center	Guild	5	1	1	1	1
Assistant Bursar	Guild	5	1	1	0	0

Title	Unit	Grade*	2020-21	2021-22	2022-23	2023-24
Assistant Director of Athletics	Guild	5	1	1	1	1
Asst Dir of Admissions/International Student Services	Guild	4	1	1	1	1
Sr. Staff Assistant - Research Analyst	Guild	3	0	0	0	0
Sr. Staff Assistant	Guild	3	7	7	7	7
Staff Assistant	Guild	2	9	9	8	8
President	Mgmt Conf	15	1	1	1	1
VP for Academic Affairs	Mgmt Conf	14	1	1	1	1
VP for Administrative and Financial Affairs	Mgmt Conf	14	1	1	1	1
VP Student Development & Chief Diversity Officer	Mgmt Conf	14	1	1	1	1
Associate VP & Controller	Mgmt Conf	12	1	1	1	1
Associate VP and Dean	Mgmt Conf	12	4	2	2	2
Dean of Students	Mgmt Conf	11	1	1	1	1
Dean of Institutional Effectiveness & Enrollment Planning	Mgmt Conf	11	1	1	0	0
Assistant VP for Human Resources & Student Finance	Mgmt Conf	10	0	0	1	1
Executive Enrollment Mgmt. Officer	Mgmt Conf	10	1	1	1	1
Associate Dean - Nursing	Mgmt Conf	9	0	1	1	1
Human Resources Officer	Mgmt Conf	7	1	1	0	0
Assistant Dean - Academic Services	Mgmt Conf	7	0	1	1	1
Assistant Dean for Distance Learning & Prof Develop	Mgmt Conf	7	0	1	1	1
Human Resources Specialist	Mgmt Conf	6	1	1	1	1
Sr. Associate to the EVP & CAO	Mgmt Conf	6	1	1	1	1
Payroll Administrative Officer	Mgmt Conf	6	1	1	1	1
Budget & Institutional Effectivness Specialist	Mgmt Conf	5	1	1	1	1
Personnel Specialist	Mgmt Conf	5	0	0	0	0
Human Resources Assistant	Mgmt Conf	5	2	2	2	2
Assistant to the President	Mgmt Conf	4	1	1	1	1
Benefits Assistant	Conf Clerical	16	0	0	0	0
Secretary	Conf Clerical	15	2	2	2	2
Secretary	Conf Clerical	14	1	1	1	1
Personnel Assistant	Conf Clerical	11	1	1	1	1
Sr. Clerk	Conf Clerical	9	1	1	1	1
Electrician	ESPA	23	1	1	1	1
Plumber	ESPA	23	1	1	1	1
Purchasing Agent	ESPA	20	1	1	1	1
Campus Peace Officer	ESPA	19A	10	10	10	10
Senior Accountant	ESPA	18	1	0	0	0
Payroll Supervisor	ESPA	17	1	1	1	1
Accountant	ESPA	16	2	2	2	2
			•			

Title	Unit	Grade*	2020-21	2021-22	2022-23	2023-24
Office Manager	ESPA	16	4	4	5	5
Carpenter	ESPA	16	1	1	1	1
HVAC Systems Technician III	ESPA	14	1	1	1	1
Campus Safety Officer	ESPA	13	2	2	2	2
Principal Account Clerk	ESPA	13	1	1	1	1
Secretary	ESPA	13	16	16	18	18
Senior Duplicating Center Worker	ESPA	13	1	1	1	1
Stenographic Secretary	ESPA	13	3	2	2	2
Student Accounts Specialist	ESPA	13	4	4	4	4
Sr Maintenance Mechanic	ESPA	13	0	2	2	2
Custodial Supervisor	ESPA	11	1	1	1	1
Senior Recorder	ESPA	11	1	0	0	0
Maintenance Mechanic	ESPA	10	5	4	4	4
Painter	ESPA	10	1	2	1	1
Courier	ESPA	9	2	2	2	2
Recorder	ESPA	9	1	1	1	1
Senior Account Clerk	ESPA	9	10	10	9	9
Student Records Specialist	ESPA	9	8	8	8	8
Keyboard Specialist	ESPA	8	2	2	2	2
Senior Clerk	ESPA	8	4	4	4	4
Senior Clerk - 10 mth	ESPA	8	1	1	1	1
Duplicating Center Worker	ESPA	7	2	2	2	2
Maintenance Worker	ESPA	7	5	4	4	4
Clerk	ESPA	6	0	1	1	1
Custodial Worker	ESPA	6	27	29	29	29
Library Clerk	ESPA	6	3	3	3	3
Total full-time positions			423	423	423	423
*"A" Denotes 12-Month Position in Faculty						